2005 Connecticut

This booklet contains forms and instructions for the following taxes:

- Income
- Corporation
- Withholding
- Business Entity
- Trusts and Estates
- Partnership/ **S** Corporation Composite
- Group Income
- Gift
- Sales and Use
- Miscellaneous



Package X

2005 Tax Forms and Instructions

Forms may also be downloaded from our Web site at www.ct.gov/DRS

Department of Revenue Services walk-in locations and telephone numbers are listed on the back cover.

-			FOR DRS JSE ONLY	20		20 CT-1					
		Complete return in blue or black ink only.	Taxpayers must sign declaration on reverse side.								
For	the ye	ear January 1 - December 31, 2005, or other taxable year beginnin		005 and end			,				
1	Fil	ing Status Single Married filing jointly or qualified widow(er) with dependent child Married separ	ed filing ately (Enter spouse full nam	ne here only a	nd SSN below.)		ad of isehold				
HERE	You		Number Check if deceased e ne (If two last names, insert a ne (If two last names, insert a				ffix (Jr./Sr.)				
				a space betwe	een names.)	Su	IIIX (JI./JI.)				
PLACEJLABELHERE		ling Address (number and street, apartment number, suite number, PO Bo	x) State ZIP Code								
	sent	k here if you do not want forms to you next year. (This does not re you of your responsibility to file.) Check here if you filed Form CT-2210 and cl any boxes on Part 1.	hecked	-8379 CT-1040C	Check here following a RC to the from	nd attach	the form				
•		Federal adjusted gross income (From federal Form 1040			Whole Dol						
2		Form 1040A, Line 21; or Form 1040EZ, Line 4)	,,	1.			. 00				
+	2.	Additions to federal adjusted gross income (From Sched	<i>ule 1</i> , Line 39)	2.			. 00				
ple	3.	Add Line 1 and Line 2.		3.			. 00				
not staple.)	4.	Subtractions from federal adjusted gross income (From	Schedule 1, Line 50)	4.			. 00				
	5.	Connecticut Adjusted Gross Income (Subtract Line 4 fro	om Line 3.)	5.			. 00				
0		Income Tax (From Tax Tables or Tax Calculation Schedule. Se	e instructions, Page 15.)	6.			. 00				
ře.	5 7.	Credit for income taxes paid to qualifying jurisdictions (Fro	m Schedule 2, Line 59)	7.			. 00				
ي م م) 8.	Subtract Line 7 from Line 6. (If Line 7 is greater than Line	6, enter "0.")	8.			00				
srde	9.	Connecticut Alternative Minimum Tax (From Form CT-625	1)	9.			00				
e S S S S S S S S S S S S S S S S S S S	1 0.	Add Line 8 and Line 9.		10.			00				
or money order here	11.	Credit for property taxes paid on your primary residence, (From <i>Schedule 3</i> , Line 68)	motor vehicle, or both	11.			. 00				
×C SF) 12.	Subtract Line 11 from Line 10. (If less than zero, enter "0.	")	12.			. 00				
hed N	2 13.	Subtract Line 11 from Line 10. (If less than zero, enter "0. Adjusted Net Connecticut Minimum Tax Credit (From For	m CT-8801)	13.			00				
Clip c		Connecticut Income Tax (Subtract Line 13 from Line 12. If le		14.			. 00				
ວ €		Individual Use Tax (From Schedule 4, Line 69. If no tax is		15.			. 00				
-		Add Line 14 and Line 15.	·	16.			00				

Due date: April 15, 2006 - Attach a copy of all applicable schedules and forms to this return. Webfile or e-file your return for faster refund, see Page 4 of booklet.

				F	orm	CT-1	040	- Pag	e 2					ur Social Number	•			-	-			
	17. E	nter	amo	ount f	rom	ı Line	9 16.							17.		1						00
3					D No.	from E		of W-2, or 1099		Со			nn B ages, Tips, etc.		Conr	iectic		umn come	C Tax W	/ithhel	d	
W-2, W-2G,	18a.		_	-			, .			•			. 00	18a.		1						00
and 1099 Federal	18b.			-						•			- 00			_,] [-	00
Identification										•			. 00			_,] [.,∟ 		-	
Information (Only enter	18c.									•											-	00
information from your W-2, W-2										•			. 00	18d.		<u>, </u>			,			00
and 1099 forms if Connecticut										•			· 00	18e.								00
income tax wa	^s 18f.		_	-						•			- 00	18f.								00
withheld.)	18g.			-						•			. 00	18a							1	00
	-		tor or		t fro		un n l n	mont		bodulo	OT 101	214									-	00
	1011.	EU	ler ar	noun	t Iro	m SL	ippie	meme	ai Sci	neaule	<i>CI-104</i> (<i>JN</i>	/H, Line 3.	18h.							-	
								•					and enter here.) e disallowed.	18.		,			,			00
		•									•					1						00
19. All 20	05 esti	mat	ed ta	х рау	/mer	nts ar	nd ar	ny ove	erpayı	ments	applied	fro	om a prior year	19.],[I, 1		-	
20. Paym	ents m	ade	with	Forr	n C	Г-104	0 E>	KT (Re	eque	st for	extensio	n c	of time to file)	20.		_,			,			00
21. Total	al Payments (Add Lines 18, 19, and 20.)											21.								00		
4 22. Overp	avmei	nt (If	Line	21 i	s ma	ore th	nan I	ine 1	7 su	btract	l ine 17	frc	om Line 21.)	22.							٦.	00
	-	-														1					1	00
23. Amou			-					-						23.							•	00
							•			ities (F	From Sch	iec	<i>dule 5</i> , Line 70)	24.		_,						00
25. Refur For fa										na Lin	es 25a. 2	25	b, and 25c.	25.								00
25a. Type: chec			. Rou							•	25c. Acco Nun	SUI	nt									
5 26. Tax D	ue (If	Line	e 17 i	s mo	re th	าan L	ine 2	21. sul	btract	t Line	21 from	Lir	ne 17.)	26.							٦.	00
														27.							1	00
27. If Late 28. If Late		-	-					-			nths or fra	act	tion of a month			_,] [-	00
late, t	hen by	1%	(.01).	.)				-						28.							-	
29. Interes	st on ur	derp	bayme	ent of	estin	nated	tax (I	From F	- orm	CT-22	10, see in	str	uctions, Page 17	'.)29.		<u>_,</u>			, <u> </u>			00
30. Total	Amou	nt D	ue (A	Add L	ines	26 tł	nroug	gh 29.)					30.		_,			,			00
6 schedules I understa than \$5,00 other than Your Signa	and stand nd the 00, or ir the ta	atem pena npris	ents) alty for sonme	and, t r willfu ent for	o the ully d	e best deliver more	of my ing a than	/ know false five ye	ledge return ears, o	and be or do or both	elief, it is to cument to n. The dec	rue D Iar	uding any accomp e, complete, and RS is a fine of ne ration of a paid p s any knowledge Date	correct. ot more reparer	• (aytime	: Teler	ohone	Numbe	r	I	
Spouse's	Signature	(if joi	nt retur	n)									Date		D	aytime	, Teler	phone	Numbe	r		
Here												•			• ()					
Sign Here Sporse, s Sporse, s Paid Breb Baid Breb Sporse, s Sporse, s S	arer's Sig	nature	e							• Dat	ie	•	Telephone Number		P	reparei	r's SS	N or P	TIN			
σ	ne, Addre	ess, ar	nd ZIP	Code								-			FI	ΞIN						<u> </u>
Firm's Nar								,		.,	• • •						-					
Thi De:	ird Pai signee's	ty D s Nar	vesig me	nee ·	· Co	mple	te th	e tollo	wing	T	i wish to ēlephone ●		ithorize DRS to umber	contact		Persor			about ication			
				Со	mp	lete	арр	olicat	ole s	sched	dules o	n	Form CT-10	40 - Pa	age	s 3	anc	d 4.				_

Form CT-1040 - Page 3	Your So urity Num		- [<u> </u>	
Schedule 1 - Modifications to Federal Adjusted Gross Inc	ome	(Enter all i	tems as po	ositive num	bers.)
(See Instructions, Page 18.) 31. Interest on state and local government obligations other than Connecticut	31.],	. 00
 Mutual fund exempt-interest dividends from non-Connecticut state or municipal government obligations 	32.],	. 00
33. Allocated for future use	• 33.				
 Taxable amount of lump-sum distributions from qualified plans not included in federal adjusted gross income 	34.],	. 00
35. Beneficiary's share of Connecticut fiduciary adjustment (Enter only if greater than zero.)	35.				. 00
36. Loss on sale of Connecticut state and local government bonds	36.				. 00
37. Allocated for future use	• 37.				
38. Other - specify	38.				. 00
39. Total Additions (Add Lines 31 through 38.) Enter here and on Line 2.	39.				. 00
40. Interest on U.S. government obligations	40.	,_			. 00
41. Exempt dividends from certain qualifying mutual funds derived from U.S. government obligations	41.				. 00
42. Social Security benefit adjustment (See Social Security Benefit Adjustment Worksheet, Page 20.	.) 42.				. 00
43. Refunds of state and local income taxes	43.	,			. 00
44. Tier 1 and Tier 2 railroad retirement benefits and supplemental annuities	44.				. 00
45. Special depreciation allowance for qualified property placed in service during the preceding year	(s) 45.				. 00
46. Beneficiary's share of Connecticut fiduciary adjustment (Enter only if less than zero.)	46.				. 00
47. Gain on sale of Connecticut state and local government bonds	47.				. 00
48. Allocated for future use	• 48.				
49. Other - specify (Do not include out of state income.)	49.				. 00
50. Total Subtractions (Add Lines 40 through 49.) Enter here and on Line 4.	50.				00

Schedule 2 - Credit for Income Taxes Paid to Qualifying Jurisdictions (You must attach a copy of your return filed with the qualifying jurisdiction(s) or your credit will be disallowed.)

51. Modified Connecticut adjusted gross income			51.	,,,			
(See instructions, Page 24.)		Column A • Name	Code	Column B • Name	Code		
52. Enter qualifying jurisdiction's name and two-letter code (See instructions, Page 24.)	52.	• Name		• Name			
53. Non-Connecticut income included on Line 51 and reported on a qualifying jurisdiction's income tax	Г				0.0		
return (Complete Schedule 2 Worksheet, Page 23.)	53.		. 00		- 00		
54. Divide Line 53 by Line 51. (May not exceed 1.0000)	54.						
55. Income tax liability (Subtract Line 11 from Line 6.)	55.		. 00		. 00		
56. Multiply Line 54 by Line 55.	56.		. 00	,,	. 00		
57. Income tax paid to a qualifying jurisdiction	Г						
(See instructions, Page 25.)	57.		. 00		. 00		
58. Enter the lesser of Line 56 or Line 57.	58.		. 00		. 00		
59. Total Credit (Add Line 58, all columns.) Ente	er here a	and on Line 7. 59.		. 00			
Complete applic	able	schedules on Form	CT-1040 - Pag	je 4.			

		Form C	Г-1040 - Page 4		Your Socia Security Number				
	Sche Qualifying Pr	edule 3 - Property Ta operty Primary	x Credit Workshe	et Auto 1		Auto	o 2 (Married Fi	iling Jointly	y Only)
	ame of Conne x Town or Di		•			•			
lf p str lf r	escription of primary residen reet address. motor vehicle, e ake, and model	enter year,				•			
	ate(s) Paid ee instructions,	Page 26) — — /	/ / 2005 •	/	_ / 2005	•	/_	_ / 20	05
(0)		• /	/ / 2005 •	/	_ / 2005	•	/_	_ / 20	05
	Amo	ount Paid 60.	, 00	61.	. 00	62.			. 00
63	. Total Prope	erty Tax Paid (Add Lines 60	, 61, and 62.)			63.			. 00
64	Maximum	Property Tax Credit Allow	ved			64.	•	35	O .00
65	. Enter the les	sser of Line 63 or Line 64.				65.	•		. 00
66		ecimal amount for your filing appears on Page 27. (If zer			v Tax Credit Table	e 66.	•		
67	. Multiply Line	e 65 by Line 66.				67.	•		. 00
68	. Subtract Lin	e 67 from Line 65. Enter he	e and on Line 11.			68.			. 00
-		- Individual Use Tax		l use tax liability.					
[Column A	Column B	Column C	Column D	Column E	C	olumn F	Colu	mn G
	Date of	Description of goods or	Retailer or service	Purchase price	CT tax due	1	x, if any, paid to		ce due n E minus

			-				
	Date of purchase	Description of goods or services	Retailer or service provider	Purchase prie	ce CT tax due (.06 X Column D)	Tax, if any, paid to another jurisdiction	Balance due (Column E minus Column F but not less than zero)
•							
•							
•							
•							
•							
•	Total of indiv	vidual purchases under \$300	not listed above				
69). Individua	al Use Tax (Add all amou	nts for Column G.) Enter	here and on	Line 15.	69.	. 00
S	chedule 5	5 - Contribution Work	ksheet				
70	a. AIDS Res	earch	70a.		. 00		
70	b. Organ Trai	nsplant	70b.		. 00		
70	c. Endangere	ed Species/Wildlife	70c.		, 00		
70	d. Breast Ca	ncer Research	70d.		, 00		
70	e. Safety Net	t Services	70e.		, 00		
70	f. Military Fa	mily Relief Fund	70f.		. 00		
70	. Total Cont	ributions (Add Lines 70a throu	igh 70f; enter amount here a	nd on Line 24.)	• 70.		, 00
			Use envelope provided, with		abel, or mail to:		
_			her tax forms without p	ayment:		s with payment:	
		Department of Revenu PO Box 2976	JE SELVICES		Department of PO Box 2977	Revenue Services	
		Hartford CT 06104-29	76		Hartford CT 06	6104-2977	

 Hartford CT 06104-2976
 Hartford CT 06104-2977

 Make your check or money order payable to:
 Commissioner of Revenue Services

 To ensure proper posting, write your SSN(s) (optional) and "2005 Form CT-1040" on your check or money order.

		Connecticut Resident EZ Income Tax Return	USE ONLY				CT-1040	JEZ
		Complete return in blue or black ink only.		de	Taxpayers claration on	reverse side).	
or the	year J	anuary 1 - December 31, 2005, or other taxable year beginn	ing:		, 2005 and e	ending:		
F	iling \$	Status Single Married filing jointly or qualified widow(er) with dependent child		ter spouse	full name here o	nly and SSN below	/.)	
Y	our Soc	ial Security Number Check if deceased	y Number	Check decease				
_	our Firs	t Name MI Last N	ame (If two las	t names, in	sert a space be	tween names.)	Suffix	(Jr./Sr
OR PRINT S	000000	s First Name MI Last N	ame (lf two las	t names in	sert a space be	tween names)	Suffix	(Jr./Sr
L L	pouses			t names, in	isent a space be	tween names.)	Sum	(01./01
OR PRIN	lailing A	ddress (number and street, apartment number, suite number, PO B	ox)					
Ö								
С	ity, Tow	n, or Post Office (If town is two words, leave a space between the words.)	State	ZIP Code				
		here if you do not want forms sent to you next year.	• For	m CT-83		re if you are fili theform to the		
_ (inis a	oes not relieve you of your responsibility to file.)			and allaci		none or the re	turri.
	1.	Federal adjusted gross income (From federal For	m 1040.		W	hole Dollars	s Only	
	1.	Federal adjusted gross income (From federal For Line 37; Form 1040A, Line 21; or Form 1040EZ,		1.	V	hole Dollars	s Only 0	0
		Line 37; Form 1040A, Line 21; or Form 1040EZ,	Line 4)	1.	W	hole Dollars	s Only 0	0
-	1. 2.	Line 37; Form 1040A, Line 21; or Form 1040EZ, Refunds of state and local income taxes (From fe	Line 4)	1.		hole Dollars	s Only 0	0
ms.		Line 37; Form 1040A, Line 21; or Form 1040EZ,	Line 4)				s Only 0	0
forms.		Line 37; Form 1040A, Line 21; or Form 1040EZ, Refunds of state and local income taxes (From fe Form 1040, Line 10; See instructions, Page 10.) Connecticut Adjusted Gross Income	Line 4)	2.			s Only 0	0
99 forms.	2.	Line 37; Form 1040A, Line 21; or Form 1040EZ, Refunds of state and local income taxes (From fe Form 1040, Line 10; See instructions, Page 10.)	Line 4)				s Only 0 0	0 0 0
1099 forms.	2.	Line 37; Form 1040A, Line 21; or Form 1040EZ, Refunds of state and local income taxes (From fe Form 1040, Line 10; See instructions, Page 10.) Connecticut Adjusted Gross Income	Line 4)	2.			s Only 0 0	0
~	2.	Line 37; Form 1040A, Line 21; or Form 1040EZ, Refunds of state and local income taxes (From fe Form 1040, Line 10; See instructions, Page 10.) Connecticut Adjusted Gross Income (Subtract Line 2 from Line 1.)	Line 4)	2.			s Only 0 0 0	0 0 0 0
~	2.	Line 37; Form 1040A, Line 21; or Form 1040EZ, Refunds of state and local income taxes (From fe Form 1040, Line 10; See instructions, Page 10.) Connecticut Adjusted Gross Income (Subtract Line 2 from Line 1.) Income Tax: From Tax Tables or Tax Calculation Schedule (See instructions, Page 10.) Credit for property taxes paid on your primary res	Line 4) ederal	2.				0 0 0 0
~	2. 3. 4.	Line 37; Form 1040A, Line 21; or Form 1040EZ, Refunds of state and local income taxes (From fe Form 1040, Line 10; See instructions, Page 10.) Connecticut Adjusted Gross Income (Subtract Line 2 from Line 1.) Income Tax: From Tax Tables or Tax Calculation Schedule (See instructions, Page 10.)	Line 4) ederal	2.				0
•	2. 3. 4.	Line 37; Form 1040A, Line 21; or Form 1040EZ, Refunds of state and local income taxes (From fe Form 1040, Line 10; See instructions, Page 10.) Connecticut Adjusted Gross Income (Subtract Line 2 from Line 1.) Income Tax: From Tax Tables or Tax Calculation Schedule (See instructions, Page 10.) Credit for property taxes paid on your primary res motor vehicle, or both (From <i>Schedule 1EZ</i> , Line Page 3; See instructions, Page 10.)	Line 4) ederal sidence, 27, on	2. 3. 4.		/hole Dollars , <t< td=""><td></td><td>0 0 0 0 0</td></t<>		0 0 0 0 0
	2. 3. 4.	Line 37; Form 1040A, Line 21; or Form 1040EZ, Refunds of state and local income taxes (From fe Form 1040, Line 10; See instructions, Page 10.) Connecticut Adjusted Gross Income (Subtract Line 2 from Line 1.) Income Tax: From Tax Tables or Tax Calculation Schedule (See instructions, Page 10.) Credit for property taxes paid on your primary res motor vehicle, or both (From <i>Schedule 1EZ</i> , Line Page 3; See instructions, Page 10.) Connecticut income tax (Subtract Line 5 from Lin	Line 4) ederal sidence, 27, on	2. 3. 4. 5.				0
	2. 3. 4. 5.	Line 37; Form 1040A, Line 21; or Form 1040EZ, Refunds of state and local income taxes (From fe Form 1040, Line 10; See instructions, Page 10.) Connecticut Adjusted Gross Income (Subtract Line 2 from Line 1.) Income Tax: From Tax Tables or Tax Calculation Schedule (See instructions, Page 10.) Credit for property taxes paid on your primary res motor vehicle, or both (From <i>Schedule 1EZ</i> , Line Page 3; See instructions, Page 10.)	Line 4) ederal sidence, 27, on	2. 3. 4.		/hole Dollars , <t< td=""><td></td><td>0</td></t<>		0
	2. 3. 4. 5.	Line 37; Form 1040A, Line 21; or Form 1040EZ, Refunds of state and local income taxes (From fe Form 1040, Line 10; See instructions, Page 10.) Connecticut Adjusted Gross Income (Subtract Line 2 from Line 1.) Income Tax: From Tax Tables or Tax Calculation Schedule (See instructions, Page 10.) Credit for property taxes paid on your primary res motor vehicle, or both (From <i>Schedule 1EZ</i> , Line Page 3; See instructions, Page 10.) Connecticut income tax (Subtract Line 5 from Lin	Line 4) ederal sidence, 27, on e 4. If on Page 3	 2. 3. 4. 5. 6. 		/hole Dollars , <t< td=""><td></td><td>0</td></t<>		0
	2. 3. 4. 5. 6. 7.	Line 37; Form 1040A, Line 21; or Form 1040EZ, Refunds of state and local income taxes (From fe Form 1040, Line 10; See instructions, Page 10.) Connecticut Adjusted Gross Income (Subtract Line 2 from Line 1.) Income Tax: From Tax Tables or Tax Calculation Schedule (See instructions, Page 10.) Credit for property taxes paid on your primary res motor vehicle, or both (From <i>Schedule 1EZ</i> , Line Page 3; See instructions, Page 10.) Connecticut income tax (Subtract Line 5 from Lin less than zero, enter "0.") Individual Use Tax (From <i>Schedule 2EZ</i> , Line 28, See instructions, Page 10.) If no tax is due, enter	Line 4) ederal sidence, 27, on e 4. If on Page 3	2. 3. 4. 5. 6.		/hole Dollars , <t< td=""><td></td><td>0</td></t<>		0
or 1	2. 3. 4. 5.	Line 37; Form 1040A, Line 21; or Form 1040EZ, Refunds of state and local income taxes (From fe Form 1040, Line 10; See instructions, Page 10.) Connecticut Adjusted Gross Income (Subtract Line 2 from Line 1.) Income Tax: From Tax Tables or Tax Calculation Schedule (See instructions, Page 10.) Credit for property taxes paid on your primary res motor vehicle, or both (From <i>Schedule 1EZ</i> , Line Page 3; See instructions, Page 10.) Connecticut income tax (Subtract Line 5 from Lin less than zero, enter "0.") Individual Use Tax (From <i>Schedule 2EZ</i> , Line 28,	Line 4) ederal sidence, 27, on e 4. If on Page 3	2. 3. 4. 5. 6. 7.		/hole Dollars , <t< td=""><td></td><td>000000000000000000000000000000000000000</td></t<>		000000000000000000000000000000000000000
~	2. 3. 4. 5. 6. 7.	Line 37; Form 1040A, Line 21; or Form 1040EZ, Refunds of state and local income taxes (From fe Form 1040, Line 10; See instructions, Page 10.) Connecticut Adjusted Gross Income (Subtract Line 2 from Line 1.) Income Tax: From Tax Tables or Tax Calculation Schedule (See instructions, Page 10.) Credit for property taxes paid on your primary res motor vehicle, or both (From <i>Schedule 1EZ</i> , Line Page 3; See instructions, Page 10.) Connecticut income tax (Subtract Line 5 from Lin less than zero, enter "0.") Individual Use Tax (From <i>Schedule 2EZ</i> , Line 28, See instructions, Page 10.) If no tax is due, enter	Line 4) ederal sidence, 27, on e 4. If on Page 3	2. 3. 4. 5. 6.		/hole Dollars , <t< td=""><td></td><td>0</td></t<>		0
or ,	2. 3. 4. 5. 6. 7.	Line 37; Form 1040A, Line 21; or Form 1040EZ, Refunds of state and local income taxes (From fe Form 1040, Line 10; See instructions, Page 10.) Connecticut Adjusted Gross Income (Subtract Line 2 from Line 1.) Income Tax: From Tax Tables or Tax Calculation Schedule (See instructions, Page 10.) Credit for property taxes paid on your primary res motor vehicle, or both (From <i>Schedule 1EZ</i> , Line Page 3; See instructions, Page 10.) Connecticut income tax (Subtract Line 5 from Lin less than zero, enter "0.") Individual Use Tax (From <i>Schedule 2EZ</i> , Line 28, See instructions, Page 10.) If no tax is due, enter	Line 4) ederal sidence, 27, on e 4. If on Page 3 er "0."	2. 3. 4. 5. 6. 7. 8.				000000000000000000000000000000000000000

To ensure proper posting, write your SSN(s) (optional) and "2005 Form CT-1040EZ" on your check or money order.

For **refunds and all other tax forms without payment** Department of Revenue Services PO Box 150420 Hartford CT 06115-0420

Department of Revenue Services PO Box 150440 Hartford CT 06115-0440

Due date: April 15, 2006 - Attach a copy of all applicable schedules and forms to this return.

WEBFILE OR E-FILE YOUR RETURN FOR FASTER REFUND; see Page 3 of this booklet.

				Fo	orm C1	Г-1040	EZ - Pa	age 2			You Security	ır Social Number	•	-	-	-		
		9. Ente	r amo	unt fi	rom Li	ne 8.						_	9.				0	0
3				federa		from Bo	ox b of W 2G, or 10		Column B Connecticut Wages, Tips, etc.				C	< Withhe	ld			
W-2.	W-2G,	10a.		_					•)0_	10a.				0	0
	1099	10b.	ī	-					•		. ()0_	10b.				0	0
	tification rmation	10c.	ī	_					•		. ()0_	10c.				0	0
	 enter mation from 	m 10d.	17	_					•		. (<u>)0</u>	10d.		,,		- 0	
your	W-2, W-2 1099 form	G, 🗧		_					•		- ()0	10e.				- 0	
if Co	nnecticut ne tax wa								•)0	100.		, <u> </u>		- 0	۲
with	neld.)		╬						<u> </u>)0					- 0	
		10g.							•			<u> </u>	10g.				- 0	
											0WH, Line 3.		10h.				=:-	
											mn C and enter ing will be dis		10 d.		,		. 0	U
			•					-	,		d from a prior y		11.				. 0	0
								-	-		on of time to file		12.				0	0
	13. Tota											.,	13.				0	0
	10. TOLA	rayine	intə (7			0, 11,		2.)					10.] , L			
4	14. Over	payment	t (If Li	ne 13	is mo	ore tha	n Line	9, sub	tract Line	9 fro	om Line 13.)		14.				. 0	0
	15. Amo	unt of Li	ne 14	vou	want	applie	ed to v	our 20	06 estim	nated	tax		15.				. 0	0
							-				chedule 3EZ, L	ine 29)					0	0
	17. Refu						-			0								
	For 1	aster ref	fund, I	use D					ing Lines		, 17b, and 17c.		17.				. 0	0
17a.	Type: cheo sav	/ings 1/	7b. Ro Nu	uting mber					17c. /	Accol Numl								
5	18. Tota	l Amoun	t Due	(If Lir	ne 9 is	more	than Li	ne 13, :	subtract L	ine 1	3 from Line 9.)		18.		 , _ _		. 0	0
6	schedules correct. I not more	s and stat understar than \$5,00 other than	tement nd the 00, or i	s) and penalt mpriso	d, to th y for w onment	ie best illfully c t for not	of my deliverin t more t	knowleo g a fals han five	lge and be e return or years, or l	elief, docu both.	uding any accomp t is true, complet ment to DRS is a The declaration of arer has any know	e, and fine of a paid	Daytim	ne Telej	phone Nu	Imber		
cords.	•									•			• ()				
ere Sur rec	Spouse's	Signature	(if joint	eturn)							Date		Daytim	ne Teler	phone Nu	mber		_
Sign Here copy for your records	Paid Prep	Preparer's Signature Date Telephone Number				Telephone Number		(Prepare) er'ş SS	N or PTIN	1							
Sig a copy		-			nde				•	•	()		FEIN					
Keep a	•	m's Name, Address, and ZIP Code Third Party Designee - Complete the following if you wish to authorize DRS to cont									-							
÷	Th	ird Party signee's N		gnee	- Con	nplete	the foll	owing i	if you wisl Teleph			o contac			son abo entificatio			
						(Comp	lete a	pplicab	ole s	chedules on	Form	CT-104	40EZ	- Pag	je 3.		

•	Form CT-1040EZ - Page 3	S	Your Social ecurity Number		-	-	
Schedule 1E Qualifying Property	Z - Property Tax Credit Wo Primary Residence	Auto 1		Auto 2	(Married Filir	ng Jointly On	ily)
Name of Connecticut Tax Town or District	•	•		•			
Description of Property If primary residence, enter street address. If motor vehicle, enter year, make, and model.		•		•			
Date(s) Paid (See instructions, Page 13.)	// 2005	•/	/ 2005	• _	/	/ 2005	
	// 2005	• /	/ 2005	• _	/	_ / 2005	
Amount Paid	19. 00	20.	_ 00	21.			. 00
22. Total Property Tax Paid (Add Lines 19, 20, and 21.)			22.			. 00
23. Maximum Property Tax C	CreditAllowed				• 23.	350 .	00
24. Enter the lesser of Line 2	22 or Line 23.				• 24.		. 00
	unt for your filing status and Connecticuck cover of this booklet. (If zero, enter a				• 25.]
26. Multiply Line 24 by Line 2	5.				• 26.		00
27. Subtract Line 26 from Lir	ne 24. Enter here and on Line 5.				27.		00
Schedule 2EZ - Indi	vidual Use Tax Worksheet						

Complete this worksheet to calculate your Connecticut individual use tax liability.

[Column A	Column B	Column C	Column D	Column E	Column F	Column G			
	Date of purchase	Description of goods or services	Retailer or service provider	Purchase pric	e CT tax due (.06 X Column D)	Tax, if any, paid to another jurisdiction	Balance due (Column E minus Column F but not less than zero)			
•										
•										
•										
•	Total of ind	ividual purchases under \$3	300 not listed above							
28		al Use Tax (Add all amou	nts for Column G) Enter	here and on I	ine 7	28.	00			
		EZ - Contribution W	,			,				
-	a. AIDS Res		29a.		00					
29	b. Organ Tra	nsplant	29b.		00					
29	c. Endanger	ed Species/Wildlife	29c.		. 00					
29	d. Breast Ca	ncer Research	29d.		_ 00					
29	e. Safety Ne	t Services	29e.		00					
29	f. Military Fa	mily Relief Fund	29f.		00					
29. Total Contributions (Add Lines 29a through 29f; enter amount here and on Line 16.) • 29.										
	[
L	-	For refunds and all oth Department of Reven PO Box 150420 Hartford CT 06115-04		yment:	For all tax form Department of PO Box 15044 Hartford CT 00	-	s L			

Make your check or money order payable to: **Commissioner of Revenue Services** To ensure proper posting, write your SSN(s) (optional) and "2005 Form CT-1040EZ" on your check or money order.

2005 FORM CT-1040

This booklet contains:

- Form CT-1040
- Supplemental Schedule CT-1040WH
- Form CT-1040 EXT
- Form CT-1040ES
- Taxpayer
 Questionnaire
- Tax Tables
- Tax Calculation Schedule



Connecticut Resident Income Tax Return and Instructions

Dear Taxpayer:

The Connecticut Department of Revenue Services (DRS) makes every effort to provide taxpayers with the most comprehensive information to meet their state tax filing needs. This booklet contains important information about tax changes that may affect you. Beginning this year, returns with incomplete withholding information (missing ID numbers, missing dollar amounts, etc.) will not be processed by DRS. By filing your return electronically, you can avoid this and other common mistakes made on paper returns. The variety of electronic filing options detailed in this booklet can make it easier for you to file and pay your state taxes, or receive your refund.

At DRS, our goal is to provide taxpayers with excellent customer service and a user-friendly approach to tax administration. If you have questions about Connecticut taxes or filing this return, you can reach DRS Taxpayer Services staff by e-mail, phone, or letter. The back cover of this booklet lists all the ways you can access this Agency including the DRS Web site, which is available anytime to provide you with access to forms, publications, and information.

As always, we welcome your comments and ideas about how we can improve the way we do business.

Sincerely,

Taxpayer information is available on our Web site:

Commissioner of Revenue Services

available on our Web site www.ct.gov/DRS



Connecticut WebFile Program File Form CT-1040 or Form CT-1040 EXT over the internet using *WebFile*. *WebFile* is free and secure.

Connecticut fed/state e-file Program

File your federal and Connecticut returns together using *e-file*!



For more information on these programs, visit: www.ct.gov/DRS

Department of Revenue Services walk-in locations and telephone numbers are listed on the back cover.

CONN-TAX

If you have a touch-tone phone, you can obtain important tax information anytime from CONN-TAX, the Department of Revenue Services information line. Call 1-800-382-9463 (in-state) or 860-297-5962 (from anywhere), press 4 to be connected to the recorded tax information menu, then press 1 to select *Recorded Income Tax Information*. Enter the three-digit number next to the topic of your choice (listed below), or follow the prerecorded instructions.

General Income Tax Information

- 101 Important income tax changes
- 102 How to choose the correct form and filing method
- 103 Where to get forms and assistance
- 104 Requesting a filing extension
- 105 Filing a decedent's return
- 106 Filing an error-free return

Income Tax Filing Requirements, Residency, and Filing Status

- 201 Who must file a Connecticut return?
- 202 What is gross income?
- 203 Who is a resident, nonresident, or part-year resident?
- 204 What is Connecticut source income of a nonresident?

- 107 Amending a Connecticut return
- 108 Getting a copy of a previously filed return
- 109 Offsets of state income tax refunds
- 110 Deducting Connecticut income tax when completing your federal income tax return

- 205 Members of the armed forces
- 206 Student's filing requirements
- 207 Dependent children's filing requirements
- 208 What is your filing status?
- 209 Title 19 recipients

Individual Use Tax, Gift Tax, and Other Income Tax Returns

- 301 Individual use tax
- 302 Gift and estate tax
- 303 Income tax on trusts and estates
- 304 S corporation information and composite income tax
 - Completing Form CT-1040 or Form CT-1040NR/PY
- 401 Tax status of U.S. government obligations
- 402 Tax status of state or local obligations
- 403 Residents and part-year residents who paid income tax to another jurisdiction
- 404 Deferred compensation
- 405 Pension income, Social Security benefits, and Individual Retirement Accounts
 - Estimated Income Tax Requirements 505 Annualization of income
- 501 Who must estimate?
- 502 Withholding instead of making estimates
- 503 Estimated income tax form
- 504 When to file and how much to pay
- Questions on Telefiling and Webfiling
- 601 Who is eligible to Telefile?
- 602 Tips for successful Telefiling

- 604 WebFiling
- 605 What if I make a mistake while WebFiling?
- 603 What if I make a mistake while Telefiling?
 - **Extended Telephone Hours for the Filing Season:**

Monday, January 30 (until 7 p.m.) Monday, February 6 (until 7 p.m.)

Extended Telephone Personal Assistance and Walk-In Hours:

(25 Sigourney Street, Hartford Only) Saturday, April 15

(from 9 a.m. to 12 p.m.) Monday, April 17 (until 8 p.m.)

- 306 Group return for shareholders, partners, and beneficiaries
- - 406 Modifications to federal adjusted gross income

305 Partnership information and composite income tax

- 407 Connecticut alternative minimum tax
- 408 Property tax credit
- 409 Questions about a state tax refund

506 Interest on underpayments

507 Farmers and fishermen

Table of Contents

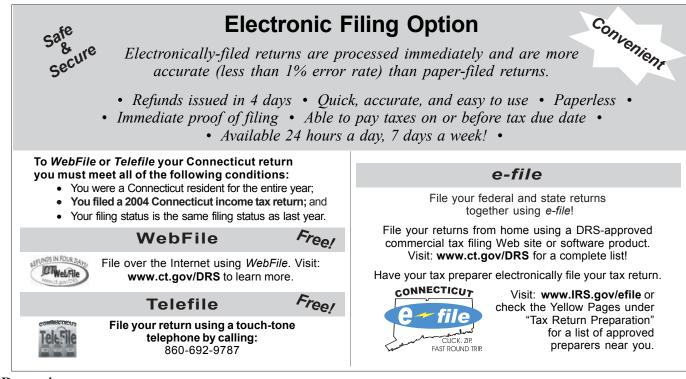
What's New4
Electronic Filing Options4
General Information5
Tax Assistance5
Forms and Publications5
Important Reminders5
Who Must File a Connecticut Resident Return 5 Gross Income Test 6
Relief From Joint Liability6
Title 19 Recipients
Deceased Taxpayers
Claiming a Refund for a Deceased Taxpayer 6
Special Information for Nonresident Aliens
Resident, Part-Year Resident, or Nonresident7
Military Personnel Filing Requirements
Combat Zone
May I File My Connecticut Income Tax Return
Over the Telephone Using Telefile8
May I File My Connecticut Income Tax Return
Over the Internet Using WebFile9
May I File Form CT-1040EZ
Connecticut Adjusted Gross Income
Taxable Year and Method of Accounting
When to File
Extension of Time to File 10
U.S. Citizens Living Abroad 10
Extension of Time to Pay 10
Where to File 10
Estimated Tax Payments 10
Annualized Income Installment Method 11 Filing Form CT-1040ES 11
Special Rules for Farmers and Fishermen 11
2006 Estimated Tax Due Dates 11
Interest on Underpayment of Estimated Tax 12
Filing Form CT-221012
Interest and Penalties 12
Penalty for Late Payment or Late Filing 12
Penalty for Failure to File 12
Waiver of Penalty 12
Refund Information
Offset Against Debts 13
Nonobligated Spouse 13 Completing Form CT-1040
1 Taxpayer Information
Filing Status 14
Name and Address 14
Special Rules for Married Individuals 14
Rounding Off to Whole Dollars 14
2 Calculate Your Tax14

3	Payments	15
4	Overpayment	16
5	Amount You Owe	17
6	Sign Your Return Record keeping Copies of Returns Form CT-1040 Schedules	18 18
	Schedule 1 - Modifications to Federal Adjusted Gross Income Additions to Federal Adjusted Gross Income 18 Subtractions From Federal Adjusted Gross Income 19 Social Security Benefit Adjustment Worksheet 20	18
	Schedule 2 - Credit for Income Taxes Paid to Qualifying Jurisdictions Am I Eligible for the Credit for Income Taxes Paid to Qualifying Jurisdictions 22 Qualifying Jurisdiction 22	22
	Qualifying Income Tax Payments 22 Income Derived From or Connected With Sources Within a Qualifying Jurisdiction 22	
	What Payments Do Not Qualify 22 Limitations to the Credit 22 How to Calculate the Credit 22	
	Schedule 2 - Worksheet	
	Schedule 2 - Worksheet Instructions	
	Schedule 2 - Line Instructions	24
	Schedule 3 - Property Tax Credit	<u>-</u>
	Worksheet	25
	Which Property Tax Bills Qualify 25 Maximum Credit Allowed 26	
	Motor Vehicle Credit Restrictions 26	
	Schedule 3 - Line Instructions	26
	Property Tax Credit Table	
	Schedule 4 - Individual Use Tax Worksheet	21
	Line Instructions	28
	Contributions to Designated	20
		28
	Other Taxes You May Owe	-
	Connecticut Gift Tax (Form CT-706/709)	
		29
	Connecticut Income Tax Withholding by Household Employers	20
	Business Entity Tax (Form OP-424)	
	Questions and Answers About the Connecticut Individual Use Tax	30
	Amended Returns	31
	Financial Disability	31
	2005 Taxpayer Questionnaire	
	2005 Connecticut Income Tax Tables	
	Tax Calculation Schedule inside back cov	

What's New

- You are not required to send forms W-2, W-2G, or 1099 with your 2005 Connecticut income tax return. To avoid significant delays in processing your return, be sure to complete Columns A, B, and C of the withholding section of your return. Failure to complete all columns will result in the disallowance of Connecticut withholding.
- Beginning with the 2005 taxable year, there is a check box to indicate if a taxpayer died during the year. The person filing a return jointly with or on behalf of the deceased taxpayer must check the box after the deceased taxpayer's Social Security Number.
- Beginning with the 2005 taxable year, there are now check boxes for filers of Form CT-1040CRC, *Claim of Right Credit* and Form CT-8379, *Nonobligated Spouse Claim*. Check the box on the first page of your Connecticut return if you are filing Form CT-1040CRC or Form CT-8379.
- You may contribute all or part of your refund to the **Military Family Relief Fund** by checking the box on the Connecticut return. See *Contributions to Designated Charities* on Page 28.
- Pay your 2005 taxes, including Connecticut estimated taxes, electronically over the Internet using DRS *WebFile*. Visit the DRS Web site at **www.ct.gov/DRS** and click on the *WebFile* logo. You can also pay prior year taxes.
- The annual increase to the **personal exemption and credits** used in calculating the tax for individuals whose filing status is single has been delayed by two years. The personal exemptions and credits for the 2004 taxable year remain in effect for the 2005 and 2006 taxable years. The scheduled increases will resume beginning with the 2007 taxable year.

- Effective for taxable years beginning on or after **January 1, 2006**, taxpayers who have entered into a **civil union** recognized under Connecticut law must file their Connecticut income tax return as civil union filing jointly or civil union filing separately. This option is not available for the 2005 taxable year.
- New e-filing requirement for certain preparers: Effective January 1, 2006, preparers who prepared 200 or more 2004 Connecticut income tax returns will be required to file the 2005 Connecticut income tax returns electronically using the Federal/State Electronic Filing Program (*e-file*).
- The Connecticut General Assembly enacted legislation that imposes severe penalties on participants of abusive tax shelters. Any individual or business entity that fails to disclose their participation in an abusive tax shelter designated by the Internal Revenue Service (IRS) as a *listed transaction* is subject to audit penalties of 75% of the tax deficiency that results from the tax shelter activity. To fulfill the Connecticut disclosure requirement, any taxpayer (individual or entity) that has participated in a listed transaction must file a completed Form CT-8886, *Connecticut Listed Transaction Disclosure Statement*, with DRS. Form CT-8886 must be filed for each taxable year for which a taxpayer participates in a listed transaction.
- The annual increase to the **property tax credit limitation** thresholds for individuals whose filing status is single has been delayed two years. The property tax credit limitation amounts in effect for the 2004 taxable year remain in effect for the 2005 and 2006 taxable years. The scheduled increases will resume beginning with the 2007 taxable year.



General Information

Tax Assistance

DRS is ready to help you and offers several resources where you can get answers to your Connecticut tax questions. Visit the DRS Web site at **www.ct.gov/DRS** or for personal assistance, refer to the back cover of this booklet for a list of DRS walk-in offices and telephone numbers. DRS offices are open Monday through Friday, 8:00 a.m. to 5:00 p.m. If you visit, be sure to bring:

- **Copy 2** of your federal Forms W-2 and any other forms showing Connecticut income tax withholding; **and**
- Your completed federal Form 1040EZ, 1040A, or 1040.

Personal telephone assistance is available Monday through Friday, 8:30 a.m. to 4:30 p.m. Extended hours are offered for the filing season; see Page 2. Automated information may answer your questions anytime. Call CONN-TAX, the DRS information line or visit the DRS Web site for details.

Forms and Publications

Download and print Connecticut tax forms and publications anytime from the DRS Web site at **www.ct.gov/DRS** Forms are also available during regular business hours at any of the DRS walk-in offices and the other sources listed on the back cover of this booklet and at most public libraries, town halls, banks, and post offices during the tax filing season.

Important Reminders

- □ You **must** use blue or black ink only to complete your return.
- □ Remember to send all pages of your return.
- Be sure you have received all your federal Forms W-2, W-2G, and 1099 before filing your Connecticut income tax return. Generally, you will receive these forms on or before January 31. If you receive an additional federal Form W-2, W-2G, or 1099 after filing your Connecticut income tax return, you may be required to file **Form CT-1040X**, *Amended Connecticut Income Tax Return For Individuals*. See *Amended Returns* on Page 31.
- □ File the correct form. Most taxpayers qualify to electronically file their Connecticut income tax return or file Form CT-1040EZ, Connecticut Resident EZ Income Tax Return. (See May I File My Connecticut Income Tax Return Over the Telephone Using Telefile, May I File My Connecticut Income Tax Return Over the Internet Using WebFile, or May I File Form CT-1040EZ on Page 8 and Page 9.)
- □ If you receive federally taxable Social Security benefits, you **must file Form CT-1040**.

- □ Remember to check the box on the first page of your Connecticut return if you are filing Form CT-1040CRC, *Claim of Right Credit.*
- □ If you are an executor, administrator, or spouse filing a return for a deceased taxpayer, remember to check the box next to the deceased taxpayer's Social Security Number (SSN).
- □ Check the box on the first page of your return if you are filing Form CT-8379, *Nonobligated Spouse Claim*.
- □ Use the preprinted peel-off label. The preprinted label **does not** include your SSN(s). Therefore, you **must** enter your SSN and the SSN of your spouse (if filing a joint return) in the spaces above your name(s) on the return. If you did not receive a tax return package with a label, enter your name(s) and mailing address in the spaces provided at the top of your return. Do not place the label over your SSN.
- Check the correct filing status on your return.
- □ Round all figures to the nearest whole dollar. See *Rounding Off to Whole Dollars* on Page 14.
- □ Sign your return. If you and your spouse are filing jointly, both of you must sign.
- □ Have your paid preparer sign the return and enter the firm's Federal Employer Identification Number in the space provided.
- □ Be sure both you and your spouse file your income tax returns at the same time if you filed joint estimated tax payments but elect to file separate income tax returns. No refund will be processed until both Connecticut returns are received.
- □ Use the correct DRS mailing label on the envelope when filing your return. One label is for refunds and all other tax forms without payment. The other label is for all tax forms with payment.

Who Must File a Connecticut Resident Return

You must file a Connecticut resident income tax return if you were a resident for the entire year **and** any of the following is true for the 2005 taxable year:

- You had Connecticut income tax withheld;
- You made estimated tax payments to Connecticut;
- You meet the Gross Income Test; or
- You had a federal alternative minimum tax liability.

If none of the above apply, do not file a Connecticut resident income tax return.

Quick and easy!



Free and secure!

Gross Income Test

You must file a Connecticut income tax return if your gross income for the 2005 taxable year exceeds:

- \$12,000 and you will file as married filing separately
- \$12,625 and you will file as single
- \$19,000 and you will file as head of household
- \$24,000 and you will file as married filing jointly

Gross income means all income you received in the form of money, goods, property, services not exempt from federal income tax, **and** any additions to income required to be reported on **Form CT-1040**, *Schedule 1*.

Gross income includes, but is not limited to:

- Compensation for services, including wages, fees, commissions, taxable fringe benefits, and similar items;
- Gross income from a business;
- · Capital gains;
- Interest and dividends;
- · Gross rental income;
- Gambling winnings;
- Alimony;
- Taxable pensions and annuities;
- · Prizes and awards;
- Your share of income from partnerships, S corporations, estates, or trusts;
- IRA distributions;
- Unemployment compensation; and
- Federally taxable Social Security benefits.

The following examples explain the gross income test for a Connecticut resident:

Example 1: Your only income is from a sole proprietorship and you file federal Form 1040 reporting the following on Schedule C:

Gross Income	\$100,000
Expenses	(\$92,000)
Net Income	\$8,000

Because the **gross** income of \$100,000 exceeds the minimum requirement, you must file a Connecticut income tax return.

Example 2: You received \$8,000 in federally nontaxable Social Security benefits and \$11,000 in interest income. Since nontaxable Social Security benefits are not included in gross income, you will not have to file a Connecticut income tax return unless Connecticut tax was withheld or estimated tax payments were made.

Example 3: You file as single on a Connecticut income tax return and received \$12,625 in wage income and \$1,000 in federally-exempt interest from California state bonds. Your federal gross income with additions from Form CT-1040, *Schedule 1* (interest on state or local obligations other than Connecticut) is \$13,625. Therefore, you must file a Connecticut income tax return.

Relief From Joint Liability

In general, if you and your spouse file a joint income tax return, you are both responsible for paying the full amount of tax, interest, and penalties due on your joint return. However, in very limited, specific cases, relief may be granted if you believe all or any part of the amount due should be paid only by your spouse. You may request consideration by filing **Form CT-8857**, *Request for Innocent Spouse Relief (And Separation of Liability and Equitable Relief)*. See **Special Notice 99(15)**, *Innocent Spouse Relief, Separation of Liability, and Equitable Relief*.

Title 19 Recipients

Title 19 recipients must file a Connecticut income tax return if the requirements for *Who Must File a Connecticut Resident Return* on Page 5 are met.

However, if you do not have funds to pay your Connecticut income tax, complete **Form CT-19IT**, *Title 19 Status Release*, and attach it to the **front** of your Connecticut income tax return if the following two conditions apply:

- You were a Title 19 recipient during 2005; and
- Medicaid assisted in the payment of your long-term care in a nursing or convalescent home during 2005.

By completing this form, you authorize DRS to verify your Title 19 status for 2005 with the Department of Social Services.

Deceased Taxpayers

An executor, administrator, or surviving spouse must file a Connecticut income tax return, for that portion of the year before the taxpayer's death, for a taxpayer who died during the year if the requirements for *Who Must File a Connecticut Resident Return* are met. The executor, administrator, or surviving spouse must check the box next to the deceased taxpayer's SSN on the front page of the return. The person filing the return must sign for the deceased taxpayer on the signature line and indicate the date of death.

A surviving spouse may file a joint return if the surviving spouse filed a joint federal income tax return. Write "filing as surviving spouse" in the deceased spouse's signature block on the return. If both spouses died in 2005, their legal representative must file a final return. The Connecticut and federal filing status must be the same.

Claiming a Refund for a Deceased Taxpayer

If you are a surviving spouse filing jointly with your deceased spouse, you may claim the refund on the jointly-filed return. If you are a court-appointed representative, file the return **and** attach a copy of the certificate that shows your appointment. All other filers requesting the deceased taxpayer's refund must file the return and attach federal Form 1310, Statement of Person Claiming Refund Due a Deceased Taxpayer.

Income received by the estate of the decedent for the portion of the year after the decedent's death, and for succeeding taxable years until the estate is closed, must be reported each year on **Form CT-1041**, *Connecticut Income Tax Return for Trusts and Estates*.

Special Information for Nonresident Aliens

A nonresident alien must file a Connecticut income tax return if the requirements of Who Must File a Connecticut Resident Return are met. In determining whether the gross income test is met, the nonresident alien must take into account any income not subject to federal income tax under an income tax treaty between the United States and the country of which the nonresident alien is a citizen or resident. Income tax treaty provisions are disregarded for Connecticut income tax purposes. When filing their Connecticut income tax return, nonresident aliens must enter on Form CT-1040, Line 1, the amount reported on federal Form 1040NR, Line 34, or federal Form 1040NR-EZ, Line 10. Any treaty income reported on federal Form 1040NR or Form 1040NR-EZ and not subject to federal income tax must be added to the nonresident alien's federal adjusted gross income on Form CT-1040, Schedule 1, Line 38, or Form CT-1040NR/PY, Schedule 1, Line 40.

If the nonresident alien does not have and is not eligible for an SSN, he or she must obtain an Individual Taxpayer Identification Number (ITIN) from the IRS and enter it in the space provided for an SSN.

A married nonresident alien may not file a joint Connecticut income tax return unless the nonresident alien is married to a citizen or resident of the United States and they have made an election to file a joint federal income tax return and, in fact, file a joint federal income tax return. Any married individual filing federal Form 1040NR or federal Form 1040NR-EZ is not eligible to file a joint federal income tax return or a joint Connecticut income tax return and must file as a married individual filing separately.

Resident, Part-Year Resident, or Nonresident

The following terms are used in this section:

Domicile (permanent legal residence) is the place you intend to have as your permanent home. It is the place you intend to return to whenever you are away. You can have only one domicile although you may have more than one place to live. Your domicile does not change until you move to a new location and definitely intend to make your permanent home there. If you move to a new location but intend to stay there only for a limited time (no matter how long), your domicile does not change. This also applies if you are working in a foreign country.

Permanent place of abode is a residence (a building or structure where a person can live) that you permanently maintain, whether or not you own it, and generally includes a residence owned by or leased to your spouse. A place of abode is not permanent if it is maintained only during a temporary stay for the accomplishment of a particular purpose.

You are a resident for the 2005 taxable year if:

- Connecticut was your domicile (permanent legal residence) for the entire 2005 taxable year; or
- You maintained a permanent place of abode in Connecticut during the entire 2005 taxable year **and** spent a total of more than 183 days in Connecticut during the 2005 taxable year.

Nonresident aliens who meet either of these conditions are considered Connecticut residents even if federal Form 1040NR-EZ or federal Form 1040NR is filed for federal income tax purposes.

If you are a resident and you meet the requirements for *Who Must File a Connecticut Resident Return* for the 2005 taxable year, you must file **Form CT-1040EZ** or **Form CT-1040**.

You are a **part-year resident** for the 2005 taxable year if you changed your permanent legal residence by moving into or out of Connecticut during the 2005 taxable year. If you are a part-year resident, you may not elect to be treated as a resident individual.

If you are a part-year resident and you meet the requirements for *Who Must File Form CT-1040NR/PY* for the 2005 taxable year, you must file **Form CT-1040NR/PY**. See *Who Must File Form CT-1040NR/PY* and *Resident, Part-Year Resident, or Nonresident* in the instruction booklet for Form CT-1040NR/PY.

You are a **nonresident** for the 2005 taxable year if you are neither a resident nor a part-year resident for the 2005 taxable year.

If you are a nonresident and you meet the requirements for *Who Must File Form CT-1040NR/PY* for the 2005 taxable year, you must file Form CT-1040NR/PY.

Although you and your spouse file jointly for federal purposes, you may be required to file separate Connecticut returns. See *Special Rules for Married Individuals* on Page 14.

If you meet **all** of the conditions in Group A or Group B, you may be treated as a nonresident for 2005 even if your domicile was Connecticut.

Group A

- 1. You did not maintain a permanent place of abode in Connecticut for the entire 2005 taxable year;
- 2. You maintained a permanent place of abode outside of Connecticut for the entire 2005 taxable year; **and**
- 3. You spent not more than 30 days in the aggregate in Connecticut during the 2005 taxable year.

Group B

- 1. You were in a foreign country for at least 450 days during any period of 548 consecutive days;
- 2. During this period of 548 consecutive days, you did not spend more than 90 days in Connecticut and you did not maintain a permanent place of abode in Connecticut at which your spouse (unless legally separated) or minor children spent more than 90 days; **and**

3. During the nonresident portion of the taxable year in which the 548-day period begins, and during the nonresident portion of the taxable year in which the 548-day period ends, you were present in Connecticut for no more than the number of days that bears the same ratio to 90 as the number of days in the portion of the taxable year bears to 548. See the calculation below:

Number of days in the nonresident portion	v	90	_	Maximum days	
548	X	90	=	allowed in Connecticut	

See **Special Notice 2000(17)**, 2000 Legislation Affecting the Connecticut Income Tax.

Military Personnel Filing Requirements

Military personnel who claim Connecticut as a residence but are stationed elsewhere are subject to Connecticut income tax. If you enlisted in the service as a Connecticut resident and have not established a new domicile (permanent legal residence) elsewhere, you are required to file a resident income tax return unless you meet all of the conditions in Group A or Group B for being treated as a nonresident. See *Resident, Part-Year Resident, or Nonresident* on Page 7.

If your permanent home (domicile) was outside Connecticut when you entered the military, you do not become a Connecticut resident because you are stationed and live in Connecticut. As a nonresident, your military pay is not subject to Connecticut income tax. However, income you receive from Connecticut sources while you are a nonresident (including your spouse's nonmilitary income) may be subject to Connecticut income tax. (See instructions for a Connecticut nonresident contained in the instruction booklet for **Form CT-1040NR/PY**.)

Example: Jennifer is a resident of Florida. She enlisted in the Navy in Florida and was stationed in Groton, Connecticut. She earned \$38,000 in military pay.

If Jennifer had no other income ...

Since Jennifer resided and enlisted in Florida, she is considered a resident of Florida and does not have to file a Connecticut return. Military personnel are residents of the state in which they resided when they enlisted.

If Jennifer had a part-time job in Connecticut...

Her Connecticut source income from nonmilitary employment is taxable. Jennifer must file Form CT-1040NR/PY to report the income.

Spouses of military personnel who are stationed in Connecticut may be considered residents of this state even if their domicile is elsewhere. See *Resident, Part-Year Resident, or Nonresident* on Page 7.

See Informational Publication 2005(9), Connecticut Income Tax Information for Military Personnel and Veterans.

Combat Zone

The income tax return of any individual in the U.S. Armed Forces serving in a combat zone or injured and hospitalized while serving in a combat zone is due 180 days after returning. There will be no penalty or interest charged. For any individual who dies while on active duty in a combat zone or as a result of injuries received in a combat zone, no income tax or return is due for the year of death. If any tax was previously paid for the year of death, the tax will be refunded to the legal representative of the estate or to the surviving spouse upon the filing of a return on behalf of the decedent. In filing the return on behalf of the decedent, the legal representative or the surviving spouse should enter zero tax due and attach a statement to the return along with a copy of the death certificate.

Combat zone is an area designated by the President of the United States as a combat zone by executive order. A combat zone also includes an area designated by the federal government as a *qualified hazardous duty area*.

Members of the U.S. Armed Forces serving in military operations in the Kosovo, Afghanistan, or Arabian Peninsula regions are eligible for the 180 day extension allowed to individuals serving in a combat zone. Spouses of military personnel and civilians supporting the military in these regions who are away from their permanent duty stations but are not within the designated combat zone are also eligible for the extension. Individuals requesting an extension under combat zone provisions should print both the name of the combat zone and the operation they served with at the top of their Connecticut tax return. This is the same combat zone or operation name provided on their federal income tax return.

May I File My Connecticut Income Tax Return Over the Telephone Using *Telefile*

Most residents qualify to *Telefile* their Connecticut income tax return. You may *Telefile* your Connecticut income tax return if you are eligible to file **Form CT-1040EZ** and **all** of the following are true:

- □ You filed a 2004 Connecticut income tax return;
- □ Your name and address has not changed. However, if the label on the back of this book is not correct or if your name or address has changed, contact the DRS Registration Unit one day prior to *Telefiling* at 860-297-4962 (during business hours);
- □ You have no more than seven W-2 or 1099 forms showing Connecticut income tax withheld;
- □ Your filing status is the same as last year;
- □ Your federal adjusted gross income is \$350,000 or less;
- □ You did not make estimated Connecticut income tax payments or did not have an overpayment applied to the 2005 taxable year;
- □ You are not filing Form CT-1040CRC, *Claim of Right Credit;*

- □ You are not filing Form CT-8379, Nonobligated Spouse Claim, with your return; and
- You have a Personal Identification Number (PIN). If you do not know your PIN, the *Telefile* System may be able to provide it to you during your phone call. You must enter last year's federal adjusted gross income to access your PIN.

If you meet the eligibility requirements listed, you may *Telefile* your Connecticut income tax return. The *Telefile Worksheet* is included in the **2005 Form CT-1040EZ and** *Telefile* **Booklet**, which is available at any Connecticut public library, town hall, bank, post office, or DRS office.

May I File My Connecticut Income Tax Return Over the Internet Using *WebFile*

Most Connecticut residents may use the fast, easy *WebFile* program at **www.ct.gov/DRS** to file their Connecticut income tax return. You may *WebFile* your Connecticut income tax return if **all** of the following are true:

- □ You were a Connecticut resident for the entire year or consent to be treated as a resident for the entire year;
- □ You filed a 2004 Connecticut income tax return;
- □ Your filing status is the same as last year;
- □ You are not filing Form CT-8379, Nonobligated Spouse Claim, with your return;
- □ You are not filing Form CT-1040CRC, *Claim of Right Credit;*
- □ You have no more than ten W-2 or 1099 forms that show Connecticut income tax withheld; and
- □ You have no more than two states for which you are claiming a credit for income taxes paid to a qualifying jurisdiction.

May I File Form CT-1040EZ

Connecticut residents may file the short, simple **Form CT-1040EZ** if **all** of the following are true:

- □ You were a resident of Connecticut for the entire year or consent to be treated as a resident for the entire year;
- □ You did not report federally taxable Social Security benefits for the 2005 taxable year;
- □ You had no modifications to federal adjusted gross income for Connecticut income tax purposes **or** your only modification is a federally taxable refund of state and local income taxes. See *Schedule 1 Modifications to Federal Adjusted Gross Income* on Page 18;
- □ You are not claiming credit for income taxes paid to another jurisdiction;
- □ You do not have a federal alternative minimum tax liability;
- □ You are **not** filing Form **CT-1040CRC**, *Claim of Right Credit;*
- □ You are not claiming an adjusted net Connecticut minimum tax credit; **and**

□ You did not report treaty income on your federal income tax return.

Connecticut Adjusted Gross Income

For the purpose of completing Form CT-1040, Connecticut adjusted gross income is your federal adjusted gross income as reported on federal Form 1040, Line 37; federal Form 1040A, Line 21; or federal Form 1040EZ, Line 4; adding or subtracting the Connecticut modifications required to be reported on Form CT-1040, *Schedule 1*.

Taxable Year and Method of Accounting

You must use the same taxable year for Connecticut income tax purposes you use for federal income tax purposes. Most individuals use the calendar year as their taxable year for federal income tax purposes. However, if the calendar year is not your taxable year for federal income tax purposes, references in this booklet to 2005 are references to your taxable year beginning during 2005.

You must use the same method of accounting for Connecticut income tax purposes you use for federal income tax purposes.

If your taxable year or method of accounting is changed for federal income tax purposes, the same change must be made for Connecticut income tax purposes.

When to File

Your Connecticut income tax return is due on or before April 15, 2006. If you are not a calendar year filer, your return is due on or before the fifteenth day of the fourth month following the close of your taxable year. If the due date falls on a Saturday, Sunday, or legal holiday, the next business day is the due date.

Your return will meet the timely filed and timely payment rules if the U.S. Postal Service cancellation date, or the date recorded or marked by a designated private delivery service (PDS) using a designated type of service, is on or before the due date. Not all services provided by these designated PDSs qualify.

The following are the designated PDSs and designated types of service at the time of publication:

DHL Express DHL Same I DHL Next D DHL Next D DHL Next D DHL Next D DHL 2nd Da	Day Service ay 10:30 a.m. Day 12:00 p.m. Day 3:00 p.m.
Federal Express (FedEx) • FedEx Priority Overnight • FedEx Standard Overnight • FedEx 2Day • FedEx International Priority • FedEx International First	United Parcel Service (UPS) • UPS Next Day Air • UPS Next Day Air Saver • UPS 2nd Day Air • UPS 2nd Day Air A.M. • UPS Worldwide Express Plus • UPS Worldwide Express

This list is subject to change. See **Policy Statement 2005(4)**, *Designated Private Delivery Services and Designated Types of Service*.

If Form CT-1040 is filed late or all the tax due is not paid with the return, see *Interest and Penalties* on Page 12 to determine if interest and penalty must be reported with the return.

Extension Requests

Extension of Time to File

To request an extension of time to file your return, you must file **Form CT-1040 EXT**, *Application for Extension of Time to File Connecticut Income Tax Return for Individuals*, and pay all the tax you expect to owe on or before the due date. Visit **www.ct.gov/DRS** to file your extension over the internet. If you pay your expected 2005 Connecticut income tax due by credit card, you do not need to file the paper Form CT-1040 EXT. See Form CT-1040 EXT included in this booklet.

Form CT-1040 EXT extends only the time to file your return; it does not extend the time to pay your tax due. See *Interest and Penalties* on Page 12 if you do not pay all the tax due with your request for extension.

If you expect to owe no additional Connecticut income tax for the 2005 taxable year, after taking into account any Connecticut income tax withhheld from your wages or any estimated Connecticut income tax payments you have made, or both, and you have requested an extension of time to file your 2005 federal income tax return, you are not required to file Form CT-1040 EXT. Please keep a copy of your federal Form 4868 for your records.

U.S. Citizens Living Abroad

If you are a U.S. citizen or resident living outside the United States and Puerto Rico, or if you are in the armed forces of the United States serving outside the United States and Puerto Rico and are unable to file a Connecticut income tax return on time, you must file Form CT-1040 EXT. You must also pay the amount of tax due on or before the original due date of the return.

Include with Form CT-1040 EXT a statement that you are a U.S. citizen or resident living outside the United States and Puerto Rico, or in the armed forces of the United States serving outside the United States and Puerto Rico, and that you qualify for a federal automatic extension. If your application is approved, the due date is extended for six months. If you are still unable to file your return and you were granted an additional extension of time to file for federal purposes, you may file your Connecticut return using the federal extension due date. A copy of the federal Form 2350 approval notice must be attached to the front of your Connecticut return.

Extension of Time to Pay

You may be eligible for a six-month extension of time to pay the tax due if you can show paying the tax by the due date will cause undue hardship. You may request an extension by filing Form **CT-1127**, *Application for Extension of Time for Payment of Income Tax*, on or before the due date of the original return. Attach Form CT-1127 to the front of Form CT-1040 or Form CT-1040 EXT and send it on or before the due date. As evidence of the need for extension, you **must** attach:

- An explanation of why you cannot borrow money to pay the tax due;
- A statement of your assets and liabilities; and
- An itemized list of your receipts and disbursements for the preceding three months.

If an extension of time to pay is granted and you pay all the tax due in full by the end of the extension period, a penalty will not be imposed. However, interest will accrue on any unpaid tax from the original due date. You should make payments as soon as possible to reduce the interest you would otherwise owe. To ensure proper posting of your payment, write"2005 Form CT-1040" and your SSN(s) (optional) on the front of your check or money order. Mail payments to:

Department of Revenue Services Accounts Receivable Unit PO Box 5088 Hartford CT 06102-5088

Where to File

For **refunds and all other tax forms without payment** enclosed, use the mailing label with this address and mail your return to:

Department of Revenue Services PO Box 2976 Hartford CT 06104-2976

For **all tax forms with payment** enclosed, use the mailing label with this address and mail your return with payment to:

Department of Revenue Services PO Box 2977 Hartford CT 06104-2977

Estimated Tax Payments

You must make estimated income tax payments if your Connecticut income tax (after tax credits) minus Connecticut tax withheld is \$1,000 or more and you expect your Connecticut income tax withheld to be less than your required annual payment for the 2005 taxable year.

Your required annual payment for the 2006 taxable year is the lesser of:

- 90% of the income tax shown on your 2006 Connecticut income tax return; or
- 100% of the income tax shown on your 2005 Connecticut income tax return, if you filed a 2005 Connecticut income tax return that covered a 12-month period.

You do not have to make estimated income tax payments if:

- You were a Connecticut resident during the 2005 taxable year, and you did not file a 2005 income tax return because you had no Connecticut income tax liability; **or**
- You were a nonresident or part-year resident with Connecticut source income during the 2005 taxable year and you did not file a 2005 income tax return because you had no Connecticut income tax liability.

If you were a nonresident or part-year resident and you did **not** have Connecticut source income during the 2005 taxable year, you **must** use 90% of the income tax shown on your 2006 Connecticut income tax return as your required annual payment.

Annualized Income Installment Method

If your income varies throughout the year, you may be able to reduce or eliminate the amount of your estimated tax payment for one or more periods by using the annualized income installment method. See **Informational Publication 2005(27)**, *A Guide to Calculating Your Annualized Estimated Income Tax Installments and Worksheet CT-1040 AES*.

Filing Form CT-1040ES

Use **Form CT-1040ES**, *Estimated Connecticut Income Tax Payment Coupon for Individuals*, to make estimated Connecticut income tax payments for 2006. If you made estimated tax payments in 2005, you will automatically receive coupons for the 2006 taxable year in mid-January. They will be preprinted with your name, address, and SSN. To ensure your payments are properly credited, use the preprinted coupons.

If you did not make estimated tax payments in 2005, use Form CT-1040ES, included in this booklet, to make your first estimated income tax payment. If you file this form, additional preprinted coupons will be mailed to you.

You may pay your 2006 estimated Connecticut income tax payments by credit card. See Form CT-1040ES included in this booklet. You may also file and pay your Connecticut estimated tax using *WebFile*. Visit our website at **www.ct.gov/DRS** and click on the *WebFile* logo for more information.

To avoid making estimated tax payments, you may request your employer withhold additional amounts from your wages to cover the taxes on other income. You can make this change by giving your employer a revised **Form CT-W4**, *Employee's Withholding Certificate*. For help in determining the correct amount of Connecticut withholding to be withheld from your wage income, see **Informational Publication 2006(7)**, *Is My Connecticut Withholding Correct*?

Special Rules for Farmers and Fishermen

If you are a farmer or fisherman (as defined in I.R.C. (1, 2)) who is required to make estimated income tax payments, you must make only **one** payment. Your payment is due on or before January 15, 2007, for the 2006 taxable year. The required installment is the lesser of $66^2/_3\%$ of the income tax shown on your 2006 Connecticut income tax return or 100% of the income tax shown on your 2005 Connecticut income tax return.

A farmer or fisherman who files a 2006 Connecticut income tax return on or before March 1, 2007, and pays in full the amount computed on the return as payable on or before that date will not be charged interest for underpayment of estimated tax.

Farmers or fishermen who use these special rules **must** complete and attach **Form CT-2210**, *Underpayment of Estimated Tax by Individuals, Trusts, and Estates*, to their Connecticut income tax return to avoid being billed for interest on the underpayment of estimated income tax. Be sure to check Box D of Form CT-2210, Part I, and the box for Form CT-2210 on the front of **Form CT-1040**. See **Informational Publication 2005(12)**, *Farmer's Guide to Sales and Use Taxes, Motor Vehicle Fuels Tax, Estimated Income Tax, and Withholding Tax*.

2006 Estimated Tax Due Dates Due dates of installments and the amount of required payments for 2006 calendar year taxpayers are:					
April 15, 2006	25% of your required annual payment				
June 15, 2006 25% of your required annual payment (A total of 50% of your required annual payment should be paid by this date.)					
September 15, 2006 25% of your required annual payment (A total of 75% of your required annual payment should be paid by this date.)					
January 15, 2007 25% of your required annual payment (A total of 100% of your required annual payment should be paid by this date.)					
An estimate will be considered timely filed if received on or before the due date, or if the date shown by the U.S. Postal Service cancellation mark is on or before the due date. Taxpayers who report on other than a calendar year basis should use their federal estimated tax installment due dates. If the due date falls on a Saturday, Sunday, or legal holiday, the next business day is the due date.					

Refunds in 4 days!



Quick and easy!

Interest on Underpayment of Estimated Tax

You may be charged interest if you did not pay enough tax through withholding or estimated payments, or both, by any installment due date. This is true even if you are due a refund when you file your tax return. Interest is calculated separately for each installment. Therefore, you may owe interest for an earlier installment, even if you paid enough tax later to make up the underpayment. Interest at 1% (.01) per month or fraction of a month will be added to the tax due until the **earlier of** April 15, 2006, or the date on which the underpayment is paid.

A taxpayer who files a 2005 Connecticut income tax return on or before January 31, 2006, and pays in full the amount computed on the return as payable on or before that date, will not be charged interest for failing to make the estimated payment due January 15, 2006.

A farmer or fisherman (as defined in I.R.C. §6654(i)(2)) who is required to make estimated income tax payments will not be charged interest for failing to make the estimated payment due January 15, 2006, if he or she files a 2005 Connecticut income tax return on or before March 1, 2006, and pays in full the amount computed on the return as payable on or before that date.

Filing Form CT-2210

You may be charged interest if your 2005 Connecticut income tax (after tax credits) minus Connecticut tax withheld is \$1,000 or more. Use **Form CT-2210** to calculate interest on the underpayment of estimated tax. Form CT-2210 and detailed instructions are available from DRS. However, this is a complex form and you may prefer to have DRS calculate the interest. If so, do not file Form CT-2210 and DRS will send you a bill.

Interest and Penalties

In general, interest and penalty apply to any portion of the tax not paid on or before the original due date of the return.

Interest

If you do not pay the tax when due, you will owe interest at 1% (.01) per month or fraction of a month until the tax is paid in full.

If you did not pay enough tax through withholding or estimated payments, or both, by any installment due date, you may be charged interest. This is true even if you are due a refund when you file your tax return. See *Interest on Underpayment of Estimated Tax* on this page.

Interest on underpayment or late payment of tax cannot be waived.

Penalty for Late Payment or Late Filing

The penalty for late payment or underpayment of income or use tax is 10% (.10) of the tax due. If a request for an extension of time has been granted, you can avoid a penalty for failure to pay the full amount due by the original due date if you:

• Pay at least 90% (.90) of the income tax shown to be due on the return on or before the original due date of the return; and

• Pay the balance due with the return on or before the extended due date.

If no tax is due, DRS may impose a \$50 penalty for the late filing of any return or report that is required by law to be filed.

Penalty for Failure to File

If you do not file your return and DRS files a return for you, the penalty for failure to file is 10% (.10) of the balance due or \$50, whichever is greater. If you are required to file **Form CT-1040X**, *Amended Connecticut Income Tax Return For Individuals*, and fail to do so, a penalty may be imposed.

Waiver of Penalty

You may be able to have your penalty waived if the failure to file or pay tax on time was due to a reasonable cause and was not intentional or due to neglect. Interest **cannot** be waived. Before a penalty waiver can be granted, all tax and interest must be paid. All requests must include:

- A clear and complete written explanation;
- Your name and SSN;
- The taxable filing period;
- The name of the original form filed or billing notice received; and
- Documentation supporting your explanation.

Attach your request to the **front** of your tax return **or** mail it separately with a copy of your tax return to:

Department of Revenue Services Penalty Waiver Unit PO Box 5089 Hartford CT 06102-5089

Refund Information

DRS issues refund checks as quickly as possible. If you have a touch-tone phone, you may check on the status of your refund anytime by calling **1-800-382-9463** (in-state) or **860-297-5962** (from anywhere). Be ready to provide your SSN (and your spouse's, if filing jointly) and the exact amount of the refund you requested.

If you electronically file your return, you will be issued your refund in four days unless additional review is required. If you send your return by mail, you should allow eight to ten weeks before calling to check on the status of your refund. If DRS does not issue your refund on or before the ninetieth day after we receive your claim for refund, you may be entitled to interest on your overpayment at the rate of $^{2}/_{3}$ % for each month or fraction of a month between the ninetieth day following receipt of your claim for a refund or the due date of your return, whichever is later, and the date of notice that your refund is due.

Offset Against Debts

If you are due a refund but have not paid certain obligations to Connecticut state agencies or the IRS, all or part of your overpayment may be used to pay all or part of these outstanding debts or taxes. You will be advised by mail if your refund is reduced for this reason and will be given information directing you to the agency to contact if you wish to appeal. Your refund may also be reduced if you owe penalty and interest on late-filed or underpaid Connecticut income tax returns.

Nonobligated Spouse

When a joint return is filed and only one spouse owes past-due child support or a debt to any Connecticut state agency, the spouse who is not obligated may be eligible to claim a share of a joint income tax refund. A nonobligated spouse who received income in 2005 and who made Connecticut income tax payments (withholding or estimates) for the 2005 taxable year may be eligible to claim his or her share of any refund if:

- A joint Connecticut tax return was filed for 2005; and
- An overpayment of tax was made.

If you are a nonobligated spouse, you may claim your share of a joint refund by filing **Form CT-8379**, *Nonobligated Spouse Claim*.

When filing Form CT-8379, attach all W-2, W-2G, and 1099 forms showing Connecticut income tax withheld. Remember to check the box on the front of your Connecticut income tax return and attach Form CT-8379 to the front of your return.

Do **not** use Form CT-8379 to claim your share of a Connecticut refund that was applied to federal taxes you owe to the IRS. You must contact the IRS Office of the Local Taxpayer Advocate in Hartford, Connecticut, at 860-756-4555.

Completing Form CT-1040

Before you begin, gather all your records, including your federal W-2's (wages), W-2G's (winnings), 1099-R's (pensions), and other 1099 forms. Use this information to complete your federal income tax return. The information on your federal return is needed to complete your Connecticut return.

Taxpayer Information

Filing Status

Check the appropriate box to indicate your filing status. Generally, your filing status must match your federal income tax filing status for this year. If you are not certain of your filing status for 2005, consult the information in your federal income tax booklet or call the IRS at 1-800-829-1040.

If your filing status is qualifying widow(er) with dependent child on federal Form 1040 or 1040A, check the box on **Form CT-1040** for "Married filing jointly or Qualifying widow(er) with dependent child." **Do not** enter your deceased spouse's name or SSN in the spaces provided for spouse's name and spouse's SSN.

Special Rules for Married Individuals

When one spouse is a Connecticut **resident** or a **nonresident** and the other spouse is a **part-year resident**, **each** spouse who is required to file a Connecticut income tax return **must** file as married filing separately.

When one spouse is a Connecticut **resident** and the other is a **nonresident**, **each** spouse who is required to file a Connecticut income tax return **must** file as married filing separately **unless** they:

- File jointly for federal income tax purposes; and
- Elect to be treated as if both were Connecticut residents for the entire taxable year.

When one spouse is a **nonresident alien** and the other is a **citizen** or **resident** of the United States, **each** spouse who is required to file a Connecticut income tax return **must** file as married filing separately **unless**:

- An election is made by the nonresident alien and his or her spouse to file a joint federal income tax return;
- A married filing joint return is filed for federal income tax purposes; and
- The spouses are otherwise required or permitted to file a joint Connecticut income tax return.

The election to file a joint return means the joint federal adjusted gross income **must** be used on Form CT-1040, Line 1. It also means the spouse who would not otherwise be required to file is now jointly and severally liable for any tax liability associated with the filing of the income tax return.

If you are filing a joint federal return with your spouse but are required to file a separate Connecticut return, each of you will have to recompute your federal adjusted gross income as if you were each filing as married filing separately for federal income tax purposes. Enter on Form CT-1040, Line 1, **your** income as recalculated.

Social Security Number

The preprinted label **does not** include your Social Security Number (SSN). Therefore, you **must** write your SSN in the space provided above your name. If you file a joint return, enter your SSN and your spouse's SSN in the order they appear on your federal return. If you are a nonresident alien and do not have an SSN, enter your Individual Taxpayer Identification Number (ITIN) in the space provided above your name. Nonresident aliens who have applied for an ITIN from the Internal Revenue Service by filing form W-7 but have not received the ITIN before filing their Connecticut tax return should attach a copy of the federal Form W-7 and write "ITIN applied for/W-7 attached" in the SSN box on the Connecticut return. If the taxpayer is deceased see *Deceased Taxpayers* on Page 6.

Name and Address

Be sure the information on the label is correct. Do not use this label if any of the information is incorrect. Print or type the correct information in the name and address spaces on your return. If there is no preprinted label, print or type the information requested in the space provided at the top of Form CT-1040.

If your return is being completed by someone else, take your booklet to your tax preparer so that the preparer can attach the label to your return.

Rounding Off to Whole Dollars

You must round off cents to the nearest whole dollar on your return and schedules. Round down to the next lowest dollar all amounts that include 1 through 49 cents. Round up to the next highest dollar all amounts that include 50 through 99 cents. However, if you need to add two or more amounts to compute the amount to enter on a line, include cents and round off **only** the total.

Example: Add two amounts (\$1.29 + \$3.21) to compute the total (\$4.50) to enter on a line. \$4.50 is rounded to \$5.00 and entered on the line.

If you do not round DRS will disregard the cents.

2 Calculate Your Tax

Line Instructions

Line 1 - Federal Adjusted Gross Income

Enter your federal adjusted gross income from your 2005 federal income tax return. This is the amount reported on federal Form 1040, Line 37; federal Form 1040A, Line 21; or federal Form 1040EZ, Line 4.

Nonresidents aliens, see *Special Information for Nonresident Aliens* on Page 7.

Line 2 - Additions

Enter the amount from **Form CT-1040**, *Schedule 1*, Line 39. See *Additions to Federal Adjusted Gross Income* on Page 18.

Line 3

Add Line 1 and Line 2. Enter the total.

Line 4 - Subtractions

Enter the amount from Form CT-1040, *Schedule 1*, Line 50. See *Subtractions From Federal Adjusted Gross Income* on Page 19.

Line 5 - Connecticut Adjusted Gross Income

Subtract Line 4 from Line 3 and enter the result. This is your Connecticut adjusted gross income.

Line 6 - Income Tax

If the amount on Line 5 is: \$12,000 or less for married filing separate individuals; \$12,625 or less for single individuals; \$19,000 or less for head of household individuals; or \$24,000 or less for married filing joint individuals, enter "0" on Line 6. You do not owe any income tax. Otherwise, calculate your tax using one of the following methods:

Tax Tables - If your Connecticut adjusted gross income is less than or equal to \$102,000, you may use the *Tax Tables* on Page 35 to find your tax. Be sure to use the correct column in the *Tax Tables*. After you have found the correct tax, enter that amount on Line 6.

Tax Calculation Schedule - You **must** use the *Tax Calculation Schedule* to figure your tax if your Connecticut adjusted gross income is more than \$102,000. You may also use the *Tax Calculation Schedule* if your Connecticut adjusted gross income is less than or equal to \$102,000. This schedule is found at the end of this booklet.

Line 7 - Credit for Income Taxes Paid to Qualifying Jurisdictions

If all or part of the income reported on this return is subject to income tax in a qualifying jurisdiction and you have filed a return and paid income taxes to that jurisdiction, complete Form CT-1040, *Schedule 2*, and enter the amount from Line 59 here. See *Schedule 2 - Credit for Income Taxes Paid to Qualifying Jurisdictions* on Page 22.

You must attach a copy of your return filed with the qualifying jurisdiction(s) or the credit will be disallowed.

Line 8

Subtract Line 7 from Line 6 and enter the result. If Line 7 is greater than Line 6, enter "0."

Line 9 - Connecticut Alternative Minimum Tax

If you were required to pay the federal alternative minimum tax for 2005, you must file **Form CT-6251**, *Connecticut Alternative Minimum Tax Return - Individuals*. Enter the amount shown on Form CT-6251, Line 26.

Line 10

Add Line 8 and Line 9 and enter the total.

Line 11 - Credit for Property Taxes Paid on Your Primary Residence or Motor Vehicle, or Both

If the amount on Line 10 is zero, skip Line 11 and Line 12 and go to Line 13. Otherwise, you **must** complete *Schedule 3* on Page 4 of Form CT-1040 to be allowed this credit. Enter the amount from Line 68 on Line 11. Be certain to include all of the requested information or your credit may be denied. See *Schedule 3 - Property Tax Credit Worksheet* on Page 25.

The credit is limited to the lesser of \$350 or the amount of qualifying property taxes paid. The maximum property tax credit allowed is \$350 per return regardless of filing status. See *Property Tax Credit Table* on Page 27. This credit can be used to offset only your 2005 income tax. You may not carry this credit forward and it is not refundable.

Line 12

Subtract Line 11 from Line 10 and enter the result. If less than zero, enter "0."

Line 13 - Adjusted Net Connecticut Minimum Tax Credit

Enter the amount from **Form CT-8801**, *Credit for Prior Year's Connecticut Minimum Tax for Individuals, Trusts, and Estates,* on Line 13. If you did not pay Connecticut alternative minimum tax in 1994 or thereafter, or if you entered an amount on Form CT-1040, Line 9, enter "0."

Line 14 - Connecticut Income Tax

Subtract Line 13 from Line 12 and enter the result. If less than zero, enter "0."

Line 15 - Individual Use Tax


Complete *Schedule 4* on Page 4 of Form CT-1040. Enter on Line 15 the total use tax due as reported on *Schedule 4*, Line 69. You **must** enter "0" if no Connecticut use tax is due; otherwise you will not have filed a use tax return.

Line 16 and Line 17

Add Line 14 and Line 15. Enter the total on Line 16 and Line 17.



Line 18 - Connecticut Tax Withheld



For each federal Form W-2, W-2G, or 1099 where Connecticut income tax was withheld, enter the following on Lines 18a through 18g:

Column A: Enter the Employer Identification Number.

Column B: Enter the amount of Connecticut Wages, Tips, etc.

Column C: Enter the amount of Connecticut income tax withheld.

You **must** complete all columns or your Connecticut withholding will be disallowed.

Do **not** include tax withheld for other states or federal income tax withholding.

If you have **more than seven** federal Forms W-2, W-2G, or 1099 showing Connecticut income tax withheld, you must complete **Supplemental Schedule CT-1040WH**, *Connecticut Income Tax Withholding*. Enter on Supplemental Schedule CT-1040WH only Connecticut income tax withholding amounts not previously reported on Form CT-1040. Enter the total from Supplemental Schedule CT-1040WH, Line 3, on the last line of Column C, Line 18h.

Add all entries in Column C (including the additional amount from Supplemental Schedule CT-1040WH) and enter the total Connecticut income tax withheld on Line 18.

Do not send copies of W-2, W-2G, and 1099 forms. Keep these for your records. They may be requested by DRS at a later date.

When filing **Form CT-8379**, attach all W-2, W-2G, and 1099 forms showing Connecticut income tax withheld.

Line 19 - All 2005 Estimated Tax Payments

Enter the total of all Connecticut estimated tax payments, advance tax payments, and any overpayments of Connecticut income tax applied from a prior year. Be sure to include any 2005 estimated payments made in 2006. **Do not** include any refunds received.

Line 20 - Payments Made With Form CT-1040 EXT

If you filed **Form CT-1040 EXT**, *Application for Extension of Time to File*, enter the amount you paid with that form.

Line 21 - Total Payments

Add Lines 18, 19, and 20 and enter the total. This represents the total of all Connecticut tax payments made.

4 Overpayment

Line 22 - Overpayment

If Line 21 is greater than Line 17, subtract Line 17 from Line 21 and enter the result. This is your overpayment. To properly allocate your overpayment, go to Lines 23, 24, and 25. (If Line 21 is less than Line 17, go to Line 26.)

Line 23 - Amount of Line 22 You Want Applied to Your 2006 Estimated Tax

Enter the amount of your 2005 overpayment you want applied to your 2006 estimated Connecticut income tax. It will be treated as estimated tax paid on April 15, 2006, if your return is filed on time or if you filed a timely request for extension and your return is filed within the extension period. Payments received after April 15, 2006, will be applied as of the date of receipt. Your request to apply this amount to your 2006 estimated income tax is irrevocable.

Line 24 - Total Contributions to Designated Charities

You may make a contribution on this return only if you are entitled to a refund. Your contribution is limited to your refund amount. Complete *Schedule 5* on Page 5 of Form CT-1040. Enter the total contributions as reported on *Schedule 5*, Line 70. Your contribution is irrevocable.

You may also make direct contributions by following the instructions on Page 28.

Line 25 - Refund

Subtract the total of Line 23 and Line 24 from Line 22. Enter the result. This is the amount of your refund. Early filers receive their refunds faster. Be sure to affix the **refund label** to the envelope when mailing your return.

Get your refund faster by choosing **direct deposit**. Complete Lines 25a, 25b, and 25c to have your refund directly deposited into your checking or savings account.

Enter your nine-digit bank routing number and your bank account number in Lines 25b and 25c. Your bank routing number is the first nine-digit number printed on your check or savings withdrawal slip. Your bank account number generally follows the bank routing number. Do not include the check number as part of your account number. Bank account numbers can be up to 17 digits and must be numeric.

Name of Depositor Street Address City, State, Zip Code		Date		No. 101
Pay to the			\$	
Name of your Bank Street Address				
City, State, Zip Code 092125789	091 025 025413		0101	
T Routing Number	Account Number			

If any of the bank information you supply for direct deposit does not match, a paper check will automatically be issued to you. Some financial institutions do not allow a joint refund to be deposited into an individual account.

Your overpayment is applied in the following order: penalty and interest you owe; amounts designated by you to be applied to your 2006 estimated tax; other taxes you may owe the DRS; debts to other Connecticut state agencies; federal taxes you may owe the IRS; and charitable contributions designated by you. Any remaining balance will be refunded to you.

5 Amount You Owe

Line 26 - Tax Due

If Line 17 is greater than Line 21, subtract Line 21 from Line 17 and enter the result. This is the amount of tax you owe. See *Estimated Tax Payments* on Page 10.

Line 27 - Penalty for Late Payment or Late Filing

Late Payment Penalty: The penalty for late payment or underpayment of income or use tax is 10% of the amount due. Taxpayers who pay at least 90% of the income tax shown to be due on the return on or before the original due date of the return and remit the balance due with the return on or before the extended due date will avoid penalty for failure to pay the full amount due by the original due date. Interest of 1% (.01) per month or fraction of a month continues to accrue on the underpayment until the tax is paid in full.

Late Filing Penalty: In the event that no tax is due, DRS may impose a \$50 penalty for the late filing of any return or report required by law to be filed.

Line 28 - Interest for Late Payment or Late Filing

If you fail to pay the tax when due, interest will be charged at 1% (.01) per month or fraction of a month from the due date until payment is made.

Line 29 - Interest on Underpayment of Estimated Tax

If Line 14 minus Line 18 is \$1,000 or more, you may owe interest on estimated tax you either underpaid or paid late. Form **CT-2210**, *Underpayment of Estimated Income Tax by Individuals, Trusts and Estates*, can help you determine whether you did underestimate and will help you calculate interest. However, this is a complex form and you may prefer to have DRS calculate the interest. If so, do **not** file Form CT-2210, leave this line blank, and DRS will send you a bill. Interest on underpayment of estimated income tax stops accruing on the **earlier** of the day you pay your tax or April 15, 2006.

Line 30 - Total Amount Due

Add Lines 26 through 29 and enter the total. This is the total amount you owe. Pay the amount in full with your return.

Payment Options



If you filed a 2005 Connecticut income tax return, you may elect to pay your 2006 Connecticut income tax liability using your American Express[®] card, Discover[®] card, MasterCard[®] card, or VISA[®] card. A convenience fee will be charged by the credit card service provider. The fee is 2.5% of your total tax payment. You will be informed of the amount of the fee and you may elect to cancel the transaction. At the end of the transaction, you will be given a confirmation number for your records.

To Pay by Credit Card:

- Call Official Payments Corporation toll-free at **1-800-2PAY-TAX** (1-800-272-9829). You will be asked to enter the Connecticut Jurisdiction Code: 1777; or
- Visit: www.officialpayments.com and select Payment Center.

Your payment will be effective on the date you make the charge.

To Pay by Mail:

Make your check or money order payable to: **Commissioner** of **Revenue Services**. To ensure proper posting of your payment, write "2005 Form CT-1040" and your SSN(s) (optional) on the front of your check or money order. Be sure to sign your check and paper clip it to the front of your return. **Do not send cash.** DRS may submit your check to your bank electronically.

Failure to file or failure to pay the proper amount of tax when due will result in penalty and interest charges. It is to your advantage to file when your return is due whether or not you are able to make full payment.

Attach other required forms and schedules, including **Supplemental Schedule CT-1040WH**, to the back of your return or as directed on the form. You do **not** need to attach a copy of your previously-filed Form CT-1040EXT.

6 Sign Your Return

After completing your Connecticut Form CT-1040, sign your name and write the date you signed the return. Your spouse must also sign and enter the date if this is a joint return. The signature line is located on Page 2 of Form CT-1040.

If you file a joint return, you **must** review the information with your spouse. When both you and your spouse sign the return, you become jointly and severally responsible for paying the full amount of tax, interest, and penalties due.

Paid Preparer Signature

Anyone you pay to prepare your return must sign and date it. Paid preparers must also enter their SSN or Preparer Tax Identification Number (PTIN), and their firm's Federal Employer Identification Number (FEIN) in the spaces provided.

Third Party Designee

If you wish to authorize DRS to contact your friend, family member, or any other person to discuss your 2005 tax return, enter the designee's name, telephone number, and any five numbers the designee chooses as his or her personal identification number (PIN). If you wish to authorize DRS to contact the paid preparer who signed your return, enter "Preparer" in the space for the designee's name. You do not have to provide the other information requested.

If you enter a designee's name, you and your spouse, if filing a joint return, are authorizing DRS to call the designee to answer any questions that may arise during the processing of your return. You are also authorizing the designee to:

- Give DRS any information missing from your return;
- Call DRS for information about the processing of your return or the status of your refund or payment; and
- Respond to certain DRS notices you have shared with the designee about math errors, offsets, and return preparation. The notices will not be sent to the designee.

Once DRS completes processing the return, the authorization ends. The authorization cannot be revoked. However, the authorization will automatically end no later than the due date (without regard to extensions) for filing your 2006 tax return. This is April 15, 2007, for most taxpayers.

Selecting a designee does not replace a power of attorney and will not authorize the designee to receive refund checks, bind you to anything (including additional tax liabilities), or represent you before DRS. To authorize another individual to represent you or act on your behalf, you must complete **Form LGL-001**, *Power of Attorney*.

Order of Attachments

Paper clip your check or money order in payment of the tax due to the front of the income tax form in the appropriate area marked "**Clip check or money order here**." To ensure proper posting of your payment, write "**2005 Form CT-1040**" and your SSN(s) (optional) on the front of your check or money order.

In addition, if you must file any of the following forms, attach the form(s) to the **front** of your income tax return in the following order:

- Schedule CT-1040CRC, Claim of Right Credit
- Form CT-19IT, Title 19 Status Release
- Form CT-1127, Application for Extension of Time for Payment of Income Tax
- Form CT-8379, Nonobligated Spouse Claim

Attach other required forms and schedules, including Supplemental Schedule CT-1040WH, to the **back** of your return or as directed on the form. You do **not** need to attach a copy of your previously-filed Form CT-1040EXT.

Filing Your Return

Keep a copy of this return and all attachments for your records. Attach to this return any required schedules and forms. Do **not** attach copies of your federal income tax return or federal schedules.

- 1. Remove both labels from the envelope flap along the perforation.
- 2. Choose the correct label for your return, moisten, and place it on the return envelope.
- 3. Affix the correct postage to the envelope.

Do not use these mailing labels to send other correspondence to DRS. Using these labels for other purposes will delay our response to you.

Recordkeeping

Make a copy of your tax return, worksheets that you used, and records of all items appearing on the return (such as W-2 and 1099 forms) until the statute of limitations expires for that return. Usually, this is three years from the date the return was due or filed, whichever is later. You may need this information to prepare future returns or to file amended returns.

Copies of Returns

You may request a copy of a previously-filed Connecticut income tax return from DRS by completing **Form LGL-002**, *Request for Disclosure of Tax Return or Tax Return Information*. You can usually expect your copy in three weeks.

Form CT-1040 Schedules

The following modifications to federal adjusted gross income are provided in Conn. Gen. Stat. §12-701(a)(20). Your federal adjusted gross income may not be further modified in determining your Connecticut adjusted gross income except as expressly provided by Conn. Gen. Stat. §12-701(a)(20).

Schedule 1 Modifications to Federal Adjusted Gross Income

Additions to Federal Adjusted Gross Income

Enter all amounts as positive numbers.

Line 31 - Interest on State and Local Government Obligations Other Than Connecticut

Enter the total amount of interest income derived from state and municipal government obligations (other than obligations of the State of Connecticut or its municipalities) which is not taxed for federal income tax purposes. Do not enter interest income derived from government obligations of Puerto Rico, Guam, American Samoa, or U.S. Virgin Islands.

Line 32 - Exempt-Interest Dividends From a Mutual Fund Derived From State or Municipal Government Obligations Other Than Connecticut

Enter the total amount of exempt-interest dividends received from a mutual fund that are derived from state and municipal government obligations other than obligations of the State of Connecticut or its municipalities. If the exempt-interest dividends are derived from obligations of Connecticut and other states, enter only the percentage derived from non-Connecticut obligations. Do not enter exempt-interest dividends derived from government obligations of Puerto Rico, Guam, American Samoa, or U.S. Virgin Islands.

Example: A fund invests in obligations of many states including Connecticut. Assuming that 20% of the distribution is from Connecticut obligations, the remaining 80% would be added back on this line.

Line 33 - Allocated for future use Line 34 - Taxable Amount of Lump-Sum Distributions From Qualified Plans Not Included in Federal AGI

If you filed federal Form 4972, Tax On Lump-Sum Distributions, with your federal Form 1040 to compute the tax on any part of a distribution from a qualified plan, enter **that** part of the distribution on Line 34. Do not enter any part of the distribution reported on federal Form 1040, Line 16a; federal Form 1040A, Line 12a; or federal Form 1040, Schedule D.

Line 35 - Beneficiary's Share of Connecticut Fiduciary Adjustment

If you have any income from an estate or trust, your share of any Connecticut modifications (that is, your share of the Connecticut fiduciary adjustment) that applies to the income will be shown on **Schedule CT-1041B**, Part 1, Column 5. Your share of these modifications should be provided to you by the fiduciary. If your share of these modifications is an amount greater than zero, enter the amount on Line 35. If the amount is less than zero, enter the amount on Line 46.

If you are a beneficiary of more than one trust or estate, enter the net amount of all modifications, if greater than zero, on Line 35.

Line 36 - Loss on Sale of Connecticut State and Local Government Bonds

Enter the total losses from the sale or exchange of notes, bonds, or other obligations of the State of Connecticut or its municipalities used to determine gain (loss) for federal income tax purposes whether or not the entire loss is used in computing federal adjusted gross income.

Line 37 - Allocated for future use Line 38 - Other

Use Line 38 to report any of the following modifications:

- 1. Add back any treaty income reported on federal Form 1040NR-EZ or Form 1040NR if a nonresident alien. Enter the words "treaty income" in the space provided.
- 2. Add back any loss or deduction of an enrolled member of the Mashantucket Pequot Tribe who resides in Indian country of such tribe or any loss or deduction of an enrolled member of the Mohegan Tribe who resides in Indian country of such tribe where the loss or deduction is derived from or connected with Indian country of the tribe. Enter the words "Mashantucket Pequot Tribe enrolled member" or "Mohegan Tribe enrolled member," as the case may be.
- 3. Add back any Connecticut income tax deducted on the federal income tax return to arrive at federal adjusted gross income. Do not add back any Connecticut income tax deducted on federal Form 1040, Schedule A.

- 4. Add back any expenses paid or incurred for the production (including management, conservation, and maintenance of property held for the production) or collection of income exempt from Connecticut income tax which were deducted on the federal return to arrive at federal adjusted gross income.
- 5. Add back any amortizable bond premium on bonds producing interest income exempt from Connecticut income tax which premiums were deducted on the federal return to arrive at federal adjusted gross income.
- 6. Add back any interest or dividend income on obligations or securities of any authority, commission, or instrumentality of the United States which federal law exempts from federal income tax but does not exempt from state income taxes.
- 7. Add back to the extent deductible in determining federal adjusted gross income, any interest expenses on indebtedness incurred or continued to purchase or carry obligations or securities (the income from which is exempt from Connecticut income tax).
- 8. Also use Line 38 to report any additions to federal adjusted gross income required for Connecticut income tax purposes which are not listed on Lines 31 through 36.

Line 39 - Total Additions

Add Lines 31 through 38 and enter the total.

Subtractions From Federal Adjusted Gross Income

Enter all amounts as positive numbers.

Line 40 - Interest on U.S. Government Obligations

Enter the total amount of interest income (to the extent includible in federal adjusted gross income) derived from U.S. government obligations, which federal law prohibits states from taxing (for example, U.S. government bonds such as Saving Bonds Series EE or Series HH and U.S.Treasury bills or notes).

For Series EE U.S. Savings Bonds, you are entitled to include on Line 40 **only** the amount of interest subject to federal income tax after exclusion of the amounts reported on federal Form 8815. In general, you will report the net taxable amount on federal Form 1040, Schedule B, or federal Form 1040A, Schedule 1.

Do not enter the amount of interest income derived from Federal National Mortgage Association (Fannie Mae) bonds, Government National Mortgage Association (Ginnie Mae) bonds, and Federal Home Loan Mortgage Corporation (Freddie Mac) securities. Federal law does not prohibit states from taxing interest income derived from these obligations and this interest income is taxable for Connecticut income tax purposes.

Do not enter the amount of interest paid to you on any federal income tax refund.

Refunds in 4 days!



Quick and easy!

Line 41 - Exempt Dividends From Certain Qualifying Mutual Funds Derived From U.S. Government Obligations

Enter the total amount of exempt dividends received from a qualifying mutual fund that are derived from U.S. government obligations. A mutual fund is a qualifying fund if, **at the close of each quarter** of its taxable year, at least 50% of the value of its assets consists of U.S. government obligations. The percentage of dividends that are exempt dividends should be reported to you by the mutual fund.

Do not enter the amount of dividend income derived from Federal National Mortgage Association (Fannie Mae) bonds, Government National Mortgage Association (Ginnie Mae) bonds, and Federal Home Loan Mortgage Corporation (Freddie Mac) securities. Federal law does not prohibit states from taxing income derived from these obligations, and this income is taxable for Connecticut income tax purposes.

Example: A qualifying mutual fund pays a dividend of \$100. Of the distribution, 55% is attributable to U.S. Treasury bills and 45% to other investments. The amount that should be reported on Line 41 is \$55.

Line 42 - Social Security Benefit Adjustment

If you receive Social Security benefits subject to federal income tax, you may reduce or eliminate the amount of your benefits subject to Connecticut income tax. Your Social Security benefits are fully exempt from Connecticut income tax if your filing status is Single or Married Filing Separately and the amount reported on Form CT-1040, Line 1, is **less than \$50,000**; or Married Filing Jointly or Head of Household and the amount reported on Form CT-1040, Line 1, is **less than \$60,000**. If this is the case, enter on Line 42 the amount of federally taxable Social Security benefits reported on federal Form 1040, Line 20b, or federal Form 1040A, Line 14b.

Your Social Security benefits are partially exempt from Connecticut income tax if your federal adjusted gross income is above the threshold for your filing status. If you used the worksheets contained in the instructions to federal Form 1040 or federal Form 1040A to calculate the amount of taxable Social Security benefits, complete the *Social Security Benefit Adjustment Worksheet* below and enter the amount from Line F on Line 42. If you did not use these worksheets, but instead used worksheets contained in federal Publication 590 or federal Publication 915, see **Announcement 2001(4)**, *Taxability of Social Security Benefits for Connecticut Income Tax Purposes*.

If you are using a worksheet not from a federal publication, such as one you printed from a tax preparation program on your computer or one given to you by your tax preparer, you should verify that the line references from these worksheets are the same as the equivalent federal publication to be certain you are using the proper amounts.

Social Security Benefit Adjustment Worksheet - Line 42					
Enter the amount from Form CT-1040, Line 1					
If your filing status is Single or Married Filing Separately , is the amount on Line 1 \$50,000 or more?]			
☐ Yes: Complete this worksheet.					
No: Do not complete this worksheet. Enter the amount of federally taxable Social Security ben Form 1040, Line 20b, or federal Form 1040A, Line 14b, on Form CT-1040, Line 42.	efits	you reported on federal			
If your filing status is Married Filing Jointly or Head of Household, is the amount on Line 1 \$60,000 or	mor	e?			
Yes: Complete this worksheet.					
No: Do not complete this worksheet. Enter the amount of federally taxable Social Security ben Form 1040, Line 20b, or federal Form 1040A, Line 14b, on Form CT-1040, Line 42.	efits	you reported on federal			
A. Enter the amount reported on your 2005 federal Social Security Benefits Worksheet, Line 1.	A.				
If Line A is zero or less, stop here and enter "0" on Line 42. Otherwise, go to Line B.					
B. Enter the amount reported on your 2005 federal Social Security Benefits Worksheet, Line 9. However, if married filing separately and you lived apart from your spouse at any time during 2005, enter the amount reported on Line 7 of your federal Social Security Benefits Worksheet.	B.				
If Line B is zero or less, stop here. Otherwise, go to Line C.					
C. Enter the lesser of Line A or Line B.	C.				
D. Multiply Line C by 25% (.25).	D.				
E. Taxable amount of Social Security benefits reported on your 2005 federal Social Security Benefits Worksheet, Line 18.	E.				
F. Social Security Benefit Adjustment - Subtract Line D from Line E. Enter the amount here and on Form CT-1040, Line 42. (If Line D is greater than or equal to Line E, enter "0.")	F.				

Line 43 - Refunds of State and Local Income Taxes

Enter the amount of taxable refunds of state and local income taxes reported on your federal Form 1040, Line 10. If federal Form 1040, Line 10, is blank or if you filed federal Form 1040A or 1040EZ, enter "0."

Line 44 - Tier 1 and Tier 2 Railroad Retirement Benefits and Supplemental Annuities

If you received Tier 1 or Tier 2, or both, railroad retirement benefits or supplemental annuities during 2005, you may deduct the amount included in your federal adjusted gross income but only to the extent the benefits were not already subtracted from federal adjusted gross income on Line 42 (Social Security Benefit Adjustment). Enter the balance not already subtracted on Line 42 of Tier 1 and Tier 2 railroad retirement benefits reported on federal Form 1040, Line 16b or Line 20b, or federal Form 1040A, Line 12b or Line 14b. Likewise, enter the amount of railroad unemployment benefits, including sickness benefits paid by the Railroad Retirement Board (RRB) in lieu of unemployment benefits, to the extent included in your federal adjusted gross income. However, do not enter sickness benefits paid by the RRB resulting from an on-the-job injury because these benefits are not included in your federal adjusted gross income.

Line 45 - Special Depreciation Allowance for Qualified Property Placed in Service During the Preceding Year

If you added bonus depreciation to your federal adjusted gross income on your 2004 Form CT-1040, Line 33, you may subtract 25% of that bonus depreciation amount on Line 45 and 25% of that bonus depreciation amount on the comparable line of your Connecticut income tax return for the 2006, 2007, and 2008 taxable years. If you added bonus depreciation to your federal adjusted gross income on your 2003 Form CT-1040, Line 32, you may subtract 25% of that bonus depreciation amount on Line 45 and 25% of that bonus depreciation amount on the comparable line of your Connecticut income tax return for the 2006 and 2007 taxable years. If you added bonus depreciation to your federal adjusted gross income on your 2002 Form CT-1040, Line 32, you may subtract 25% of that bonus depreciation amount on Line 45 and 25% of that bonus depreciation amount on the comparable line of your Connecticut income tax return for the 2006 taxable year.

Example: Linda was required to make an addition modification of \$3,000 on Line 32 of her 2002 Form CT-1040, and \$5,000 on Line 32 of her 2003 Form CT-1040, and \$6,000 on Line 33 of her 2004 Form CT-1040. On her 2005 Form CT-1040, Line 45, she will make a subtraction modification of \$3,500. This amount is 25% of the \$3,000 reported on her 2002 Form CT-1040, Line 32; 25% of the \$5,000 reported on her 2003 Form CT-1040, Line 32; and 25% of the \$6,000 reported on her 2004 Form CT-1040, Line 33.

See **Special Notice 2003(21)**, 2003 Legislation Affecting the Connecticut Income Tax.

Line 46 - Beneficiary's Share of Connecticut Fiduciary Adjustment

If you have any income from an estate or trust, your share of any Connecticut modifications (that is, your share of the Connecticut fiduciary adjustment) that applies to the income will be shown on Schedule CT-1041B, Part 1, Column 5. Your share of these modifications should be provided to you by the fiduciary. If your share of these modifications is an amount less than zero, enter the amount on Line 46. If the amount is greater than zero, enter the amount on Line 35.

If you are a beneficiary of more than one trust or estate, enter the net amount of all modifications if less than zero on Line 46.

Line 47 - Gain on Sale of Connecticut State and Local Government Bonds

Enter the total of all gains from the sale or exchange of notes, bonds, or other obligations of the State of Connecticut or its municipalities used to determine gain (loss) for federal income tax purposes.

Line 48 - Allocated for future use Line 49 - Other

Use Line 49 to report any of the following modifications:

1. Subtract the amount of any distributions you received from the Connecticut Higher Education Trust Fund (CHET) as a designated beneficiary to the extent includable in your federal adjusted gross income.

Congress passed legislation excluding from federal gross income any distribution from a qualified State tuition program (such as CHET) to the extent the distribution is used to pay for qualified higher education expenses (Pub. L. No. 107-16, §402). To the extent any distribution from CHET is excluded from federal gross income, the amount should not be reported as a subtraction modification on Line 49.

- 2. Subtract any income or gain of an enrolled member of the Mashantucket Pequot Tribe who resides in Indian country of such tribe or any income or gain of an enrolled member of the Mohegan Tribe who resides in Indian country of such tribe where the income or gain is derived from or connected with Indian country of the tribe. Enter the words "Mashantucket Pequot Tribe enrolled member" or "Mohegan Tribe enrolled member," as the case may be.
- 3. Subtract the amount of interest earned on funds deposited in a Connecticut individual development account to the extent included in federal adjusted gross income.
- 4. Subtract any interest paid on indebtedness incurred to acquire investments that provide income taxable in Connecticut but exempt for federal purposes, that is not deductible in determining federal adjusted gross income, and is attributable to a trade or business of that individual.
- 5. Subtract expenses paid or incurred for the production (including management, conservation, and maintenance of property held for production) or collection of income taxable in Connecticut but exempt from federal income tax, that are not deductible in determining federal adjusted gross income, and are attributable to a trade or business of that individual.

- 6. Subtract any amortizable bond premium on bonds that provide interest income taxable in Connecticut but exempt from federal income tax, which premiums were not deductible in determining federal adjusted gross income and are attributable to a trade or business of that individual.
- 7. Subtract the amount of any interest income from notes, bonds, or other obligations of the State of Connecticut included in federal adjusted gross income.

Do **not** use Line 49 to subtract income subject to tax in a qualifying jurisdiction (see *Schedule 2 - Credit for Income Taxes Paid to Qualifying Jurisdictions,* below) or income of a nonresident spouse (see *Special Rules for Married Individuals* on Page 14).

Line 50 - Total Subtractions

Add Lines 40 through 49 and enter the total.

Schedule 2 - Credit for Income Taxes Paid to Qualifying Jurisdictions

You **must** first complete Form CT-1040, *Schedule 3 - Credit for Property Taxes Paid on Your Primary Residence or Motor Vehicle, or Both,* before completing *Schedule 2.* See *Schedule 3-Property Tax Credit Worksheet* on Page 25.

Am I Eligible for the Credit for Income Taxes Paid to Qualifying Jurisdictions

If you are a **resident** of Connecticut and if any part of your income was taxed by a **qualifying jurisdiction**, you may be able to claim a credit against your Connecticut income tax liability for qualifying income tax payments you have made.

Taxpayers seeking a credit for alternative minimum taxes paid to another jurisdiction must complete **Form CT-6251**, *Connecticut Alternative Minimum Tax Return - Individuals*, to calculate their alternative minimum tax credit.

Qualifying Jurisdiction

A qualifying jurisdiction includes another state of the United States, a local government within another state, or the District of Columbia. A qualifying jurisdiction does not include the State of Connecticut, the United States, or a foreign country or its provinces (for example, Canada and Canadian provinces).

Qualifying Income Tax Payments

Qualifying income tax payments are income taxes you actually paid on income:

- Derived from or connected with sources within the qualifying jurisdiction; and
- Subject to tax in the qualifying jurisdiction.

Income Derived From or Connected With Sources Within a Qualifying Jurisdiction

- Compensation received for personal services performed in a qualifying jurisdiction;
- Income from a business, trade, or profession carried on in a qualifying jurisdiction;

- Gambling winnings from a state-conducted lottery. See **Informational Publication 2005(16)**, *Connecticut Income Tax Treatment of State Lottery Winnings Received by Residents and Nonresidents of Connecticut*; **or**
- Income from real or tangible personal property situated in a qualifying jurisdiction.

Income from intangibles, such as stocks and bonds, is not considered derived from or connected with sources within a qualifying jurisdiction **unless** the income is from property employed in a business, trade, or profession carried on in that jurisdiction.

What Payments Do Not Qualify

- Income tax payments made to a qualifying jurisdiction on income not derived from or connected with sources within the qualifying jurisdiction (such as wages not derived from or connected with sources within the qualifying jurisdiction);
- Income tax payments made to a qualifying jurisdiction on income not included in your Connecticut adjusted gross income;
- Income tax paid to a jurisdiction that is not a qualifying jurisdiction, including a foreign country or its provinces (for example, Canada and Canadian provinces);
- Alternative minimum tax paid to a qualifying jurisdiction;
- Income tax paid to a qualifying jurisdiction if you claimed credit on that jurisdiction's income tax return for income tax paid to Connecticut; **or**
- Penalties or interest on income taxes you paid to a qualifying jurisdiction.

Limitations to the Credit

The total credit is limited to whichever of the following amounts is least:

- The amount of income tax paid to the qualifying jurisdiction;
- The portion of Connecticut income tax due on the Connecticut adjusted gross income sourced in the qualifying jurisdiction; or
- The amount of your Connecticut income tax entered on Form CT-1040, Line 6.

How to Calculate the Credit

You **must** first complete your income tax return(s) for the qualifying jurisdiction(s). Then, complete the Schedule 2 - Worksheet on Page 23 to determine the amount to enter on *Schedule 2*, Line 53.

The allowed credit must be separately computed for each qualifying jurisdiction. Use separate columns for each qualifying jurisdiction for which you are claiming a credit. Attach a copy of all income tax returns filed with qualifying jurisdictions to your Connecticut income tax return or the credit will be disallowed.

Schedule 2 provides two columns, A and B, to compute the credit for two jurisdictions. If you need more than two columns, create a worksheet identical to *Schedule 2* and attach it to the back of your Form CT-1040.

If you are claiming credit for income taxes paid to another state **and** to one of its political subdivisions, follow these rules to determine your credit:

- A. If the **same amount** of income is taxed by both the city and state (see example for Line 56 on Page 25):
 - 1. Use only **one** column on Form CT-1040, *Schedule 2*, to calculate your credit;
 - 2. Enter the same income taxed by both city and state in that column on *Schedule 2*; and
 - 3. Combine the amounts of tax paid to the city and the state and enter the total on Line 57 of that column.
- B. If the **amounts** of income taxed by both the city and state **are not the same**:
 - 1. Use two columns on Form CT-1040, Schedule 2;
 - 2. Include only the same income taxed by both jurisdictions in the first column; **and**
 - 3. Include the excess income taxed by only one of the jurisdictions in the next column.

Schedule 2 - Worksheet Instructions

Complete the Schedule 2 Worksheet to determine the portion of your Connecticut adjusted gross income derived from a qualifying jurisdiction. For each line in Column II, enter the items of income from Column I that meet **all** of the following conditions:

- The income is derived from or connected with sources within a qualifying jurisdiction;
- The income is reported on an income tax return filed with that qualifying jurisdiction and subject to income tax in the jurisdiction; **and**
- You have paid income tax on the income to that qualifying jurisdiction.

If you paid income tax to more than one qualifying jurisdiction, you must complete a separate worksheet for each jurisdiction. Keep this worksheet with your 2005 tax records. Do not attach to your tax return.

The federal income tax return line references are to the federal Form 1040. If you file a federal Form 1040A or federal Form 1040EZ, use the appropriate lines from those forms.

Schedule 2 - Wo	orkshe	et	
Complete this worksheet and enter the amount from Line 20, Column II, on I CT-1040, <i>Schedule 2</i> , Line 53. Complete a separate worksheet for each quali jurisdiction if you paid income tax to more than one qualifying jurisdiction.		Column I	Column II Amount Taxable in Qualifying Jurisdiction
1. Wages, salaries, tips, etc.	1.		
2. Taxable interest	2.		
3. Ordinary dividends	3.		
4. Taxable refunds, credits, or offsets of state and local income taxes	4.		
5. Alimony received	5.		
6. Business income or (loss)	6.		
7. Capital gain or (loss)	7.		
8. Other gains or (losses)	8.		
9. Taxable amount of IRA distributions	9.		
10. Taxable amount of pensions and annuities	10.		
11. Rental real estate, royalties, partnerships, S corporations, trusts, etc.	11.		
12. Farm income or (loss)	12.		
13. Unemployment compensation	13.		
14. Taxable amount of social security benefits	14.		
15. Other income (including lump-sum distributions)	15.		
16. Add Lines 1 through 15.	16.		
17. Total federal adjustments to income	17.		
18. Federal adjusted gross income (Subtract Line 17 from Line 16.)	18.		
19. Connecticut modifications (See instructions.)	19.		
 Connecticut adjusted gross income (Add Line 18 and Line 19.) Enter the amount from Column II on Form CT-1040, <i>Schedule 2</i>, Line 53. 	20.		

Refunds in 4 days!



Quick and easy!

Column I

Enter on Lines 1 through 15 of the worksheet the amounts entered on Lines 7 through 21, respectively, of your federal income tax return.

Enter on Line 17 of the worksheet the amount entered on Line 36 of your federal income tax return.

Enter on Line 19 of the worksheet the **net** amount of your Connecticut modifications to federal adjusted gross income. (Subtract Form CT-1040, *Schedule 1*, Line 50, from Line 39 to arrive at this amount.)

Column II

For each line, enter that portion of the amount entered on the same line of Column I you reported on an income tax return filed with (and on which income tax was paid to) the qualifying jurisdiction. On Line 19, enter only the portion of Connecticut modifications **directly related** to income sourced in the qualifying jurisdiction. The fact that the qualifying jurisdiction may take into account your entire adjusted gross income (to compute the rate at which your income sourced in that jurisdiction will be taxed) does not mean you paid income tax to that jurisdiction on your entire adjusted gross income. Because you are a nonresident of the qualifying jurisdiction, you may be taxed by that jurisdiction only on your income sourced in that jurisdiction.

Example 1: Laura, a Connecticut resident whose filing status is single, earned wages of \$150,000 from a company located in the State of New York. Laura works inside and outside of New York and allocated her wage income based upon the days worked in New York. She determined \$100,000 to be her New York State allocated wage income and reported and paid this amount on her New York nonresident income tax return. On her federal Form 1040, Line 7, she entered \$150,000. When completing the Schedule 2 Worksheet, she enters \$150,000 in Column I, Line 1, and \$100,000 in Column II, Line 1. Laura also enters \$100,000 on Form CT-1040, *Schedule 2*, Line 53.

Example 2: Luke and Leslie file a joint federal Form 1040 and a joint Form CT-1040. Leslie's wages as an employee working in Rhode Island are \$20,000 and Luke's wages as an employee working in Connecticut are \$25,000. On their federal Form 1040, Line 7, they enter \$45,000. When completing the Schedule 2 Worksheet, Luke and Leslie enter \$45,000 in Column I, Line 1, and \$20,000 in Column II, Line 1. Luke and Leslie also enter \$20,000 on Form CT-1040, *Schedule 2*, Line 53.

Example 3: Linda is a sole proprietor of a business conducted at two locations: one in Connecticut and one in Massachusetts. On Linda's federal Form 1040, Line 12, she entered \$100,000. Of the \$150,000 of gross income reported on federal Form 1040, Schedule C, \$90,000 is derived from the Massachusetts location. Of the \$50,000 of expenses reported on Schedule C, \$35,000 is derived from the Massachusetts location when completing the Schedule 2 Worksheet, Linda enters \$100,000 in

Column I, Line 6, and \$55,000 (\$90,000 - \$35,000) in Column II, Line 6. Linda also enters \$55,000 on Form CT-1040, *Schedule 2*, Line 53.

Schedule 2 – Line Instructions

Line 51 - Modified Connecticut Adjusted Gross Income

Add to Connecticut adjusted gross income from Line 5 any **net** loss derived from or connected with sources in a qualifying jurisdiction(s) where you were subject to income taxation whether or not income tax was actually paid to the jurisdiction(s). The modified amount is entered on Line 51.

Example: Fred's Connecticut adjusted gross income of \$60,000 includes income of \$15,000 from business activities conducted in Massachusetts and a net loss of \$20,000 from a business conducted in Rhode Island. He must add the \$20,000 net loss to the \$60,000 and enter the \$80,000 on Line 51.

Line 52 - Taxing Jurisdiction(s)

If you claim credit for income taxes paid to a qualifying jurisdiction, enter the name and the two-letter code of each qualifying jurisdiction for which you are claiming credit. If you are claiming credit for income taxes paid to a political subdivision of another state, enter the name and two-letter code of the state.

Standard Two-letter Codes

	Louisiana LA Maine ME	
	Maryland MD	
	Massachusetts MA	
Colorado CO	Michigan MI	Rhode Island RI
Delaware DE	Minnesota MN	South Carolina SC
District of Columbia DC	Mississippi MS	Tennessee TN
Georgia GA	Missouri MO	Utah UT
Hawaii HI	Montana MT	Vermont VT
IdahoID	Nebraska NE	Virginia VA
IllinoisIL	New Jersey NJ	West Virginia WV
Indiana IN	New Mexico NM	Wisconsin WI
IowaIA	New York NY	
KansasKS	North Carolina NC	
Kentucky KY	North Dakota ND	

Line 53 - Non-Connecticut Income

Complete the Schedule 2 Worksheet on Page 23 to determine the total non-Connecticut income included in your Connecticut adjusted gross income and reported on a qualifying jurisdiction's income tax return. Enter the amount from Column II, Line 20, of the Worksheet.

Line 54

Divide the amount on Line 53 by the amount on Line 51. The result cannot exceed 1.0000. Round to four decimal places.

Line 55 - Income Tax Liability

Subtract Line 11 from Line 6 and enter the result.

Line 56

Multiply the percentage arrived at on Line 54 by the amount reported on Line 55.

Example: Jean is a Connecticut resident who worked in City Y, a city in State X, during the 2005 taxable year. Jean's filing status is single and her Connecticut adjusted gross income is \$160,000. The amount entered on Jean's Form CT-1040, Line 55, is \$7,800. Both State X and City Y impose an income tax. Her Connecticut adjusted gross income derived from State X is \$80,000, as is her Connecticut adjusted gross income derived from City Y. Because the amounts of income taxed by both State X and City Y are the same, Jean uses one column on Form CT-1040, *Schedule 2*. Jean pays an income tax of \$6,000 to State X and an income tax of \$360 to City Y. Since Jean's Form CT-1040, Line 51, is \$160,000, her *Schedule 2* is completed as follows:

	Column A	Column B
Line 52	State X, City Y	
Line 53	80,000 00	00
Line 54	.5000	
Line 55	7,800 00	00
Line 56	3,900 00	00
Line 57	6,360 00	00
Line 58	3,900 00	00
Line 59	Total Credit	3,900 00

Connecticut adjusted gross income and reported on a qualifying jurisdiction's income tax return. Enter the amount from Column II, Line 20, of the Worksheet.

Line 57 - Income Tax Paid to a Qualifying Jurisdiction

Enter the total amount of income tax paid to a qualifying jurisdiction.

Income tax paid means the lesser of your income tax liability to the qualifying jurisdiction or the income tax paid to that jurisdiction as reported on a return filed with that jurisdiction, but not penalty or interest. Do **not** report the amount of tax withheld for that jurisdiction directly from your W-2 or 1099 form. You **must** first complete a return for the qualifying jurisdiction in order to determine the amount of income tax paid.

Line 58

Enter the lesser of the amounts reported on Line 56 or Line 57.

Line 59 - Total Credit for Income Taxes Paid to Qualifying Jurisdictions

Add the amounts from Line 58A, Line 58B, and Line 58 of any additional worksheets. The amount on Line 59 cannot exceed the amount on Line 56. Enter the total here and on Form CT-1040, Line 7.

Attach a copy of the income tax return filed with each qualifying jurisdiction to your Connecticut income tax return or the credit will be disallowed.

Schedule 3 – Property Tax Credit Worksheet

Connecticut residents **must** complete *Schedule 3* to determine the amount of credit (if any) that may be taken against a Connecticut income tax liability. The credit is for property taxes

paid during 2005 to a Connecticut political subdivision on a primary residence or privately owned or leased motor vehicle, or both. If you entered zero on Form CT-1040, Line 10, **do not** complete this schedule. See **Informational Publication 2005(10)**, *Q&A: Income Tax Credit for Property Taxes Paid to a Connecticut Political Subdivision.*

Which Property Tax Bills Qualify

You may take credit against your 2005 Connecticut income tax liability for property tax payments you made on your primary residence or privately owned or leased motor vehicle, or both, to a Connecticut political subdivision. Generally, property tax bills due and paid during 2005 qualify for this credit. This includes any installment payments you made during 2005 that were due in 2005 and any installments you prepaid during 2005 due in 2006. Supplemental property tax bills that were due during 2005 or 2006 also qualify if paid during 2005. However, the late payment of any property tax bills or the payment of any interest, fees, or charges related to the property tax bill do not qualify for the credit.

A husband and wife who file a joint Connecticut income tax return may consider property tax bills for which the husband or wife, or both, are liable.

You may take credit for a leased motor vehicle if you had a written lease agreement for a term of more than one year, and the property tax became due and was paid during 2005 (either by the leasing company or by you). Refer to your January 2006 billing statement from the leasing company to determine the amount of property taxes that may be eligible for the credit. Your statement will either indicate the amount of property taxes paid on your leased motor vehicle or provide you with a toll-free number you may call to obtain the necessary information. If you do not receive a billing statement in January 2006, contact your leasing company for the appropriate property tax information.

Example 1: Lisa received a property tax bill for a motor vehicle listed on her town's October 1, 2003, grand list. The bill was payable in two installments, July 1, 2004, and January 1, 2005. If Lisa paid the January 1, 2005, installment on January 1, 2005, she would be eligible to claim it on her 2005 income tax return. If she prepaid it during 2004, she would not be eligible to take credit for it on her 2005 return, but she may have been eligible to take credit for it on her 2004 return.

Example 2: Mary received a property tax bill for a motor vehicle listed on her town's October 1, 2004, grand list. The bill was payable in two installments, July 1, 2005, and January 1, 2006. Mary is eligible to take credit for both installments on her 2005 income tax return if she paid both installments during 2005. If Mary waited until January 1, 2006, to pay her second installment, she would not be eligible to take credit on her 2005 return for this installment, but she may be eligible to take credit for it on her 2006 return.

Maximum Credit Allowed

The **maximum** credit allowed (on your primary residence or motor vehicle, or both) is **\$350** per return regardless of filing status.

This maximum property tax credit cannot exceed the amount of qualifying property taxes paid or the amount of tax entered on Form CT-1040, Line 10, and is phased out depending upon your Connecticut adjusted gross income. To be allowed this credit, you must complete *Schedule 3* in its entirety.

Motor Vehicle Credit Restrictions

The number of motor vehicles eligible for this credit depends on your filing status as shown on the front of your Connecticut income tax return. Any individual whose filing status is Single, Married Filing Separately, or Head of Household is limited to the property tax paid on **one** motor vehicle even if the individual sells a motor vehicle and purchases a replacement motor vehicle during the taxable year and only owns one motor vehicle at any time during the taxable year. Individuals whose filing status is Married Filing Jointly are limited to the property taxes paid on **two** motor vehicles.

Schedule 3 – Line Instructions

Name of Connecticut Tax Town or District

Enter the Connecticut town or taxing district to which the qualifying property tax was paid.

Description of Property

Enter the description of the property. If a primary residence, enter the street address. If a motor vehicle, enter the year, make, and model.

Date(s) Paid

Enter the date(s) you paid qualifying property tax.

Line 60 - Primary Residence

Enter the total amount of property tax paid on your primary residence.

Line 61 - Auto 1

Enter the total amount of property tax paid on your motor vehicle.

Line 62 - Married Filing Jointly Only - Auto 2

Enter the total amount of property tax paid on your second motor vehicle.

Line 63

Add Lines 60, 61, and 62 and enter the total on Line 63.

Line 64

The maximum property tax credit allowed is \$350.

Line 65

Enter the lesser of Line 63 or Line 64.

Line 66

Enter "0" on Line 66 and enter amount from Line 65 on Line 68 if your:

Filing status is:	Connecticut adjusted gross income is:
Married Filing Join Married Filing Sep	\$ 55,000 or less tly\$100,500 or less arately\$ 50,250 or less \$ 78,500 or less

Otherwise, go to the *Property Tax Credit Table* on Page 27 or use the Property Tax Calculator on the DRS web site at **www.ct.gov/DRS** Enter the decimal amount from the *Property Tax Credit Table* on Form CT-1040, Line 66.

Line 67

Multiply Line 65 by Line 66.

Line 68

Subtract Line 67 from Line 65. Enter here and on the front of Form CT-1040, Line 11.

Property Tax Credit Table

Enter the amount from **Form CT-1040**, *Schedule 3 - Property Tax Credit Worksheet*, Line 65, on Line 68 and Line 11, **if your filing status is:**

Single and your Connecticut AGI is	\$55,000 or less
Married filing jointly and your Connecticut AGI is	\$100,500 or less
Married filing separately and your Connecticut AGI is	\$50,250 or less
Head of household and your Connecticut AGI is	\$78,500 or less

Otherwise, enter the decimal amount from the **Property Tax Credit Table** below on Form CT-1040, *Schedule 3*, Line 66.

Use your filing status on the front of your tax return and your Connecticut AGI - Form CT-1040, Line 5.

SingleMarried Filing JointlyIf you are single and your Connecticut AGI is:If you are married filing jointly and your Connection			e e		
More <u>Than</u> \$0	Less Than or Equal To \$55,000	Decimal Amount 0	More <u>Than</u> \$0	Less Than <u>or Equal To</u> \$100,500	Decimal Amount 0
\$55,000 \$65,000	\$65,000 \$75,000	.10 .20	\$100,500 \$110,500	\$110,500 \$120,500	.10 .20
\$75,000 \$85,000 \$95,000	\$85,000 \$95,000 \$105,000	.30 .40 .50	\$120,500 \$130,500 \$140,500	\$130,500 \$140,500 \$150,500	.30 .40 .50
\$105,000 \$115,000	\$115,000 \$125,000	.60 .70	\$150,500 \$160,500	\$160,500 \$160,500 \$170,500	.60 .70
\$125,000 \$135,000 \$145,000	\$135,000 \$145,000 and up	.80 .90 1.00	\$170,500 \$180,500 \$190,500	\$180,500 \$190,500 and up	.80 .90 1.00
<i>↓1<i>2</i>,000</i>	und up	1.00	\$120,000	und up	1.00

Married Filing Separately

If you are married filing separately and your Connecticut AGI is:

Head of Household

If you are head of household and your Connecticut AGI is:

-				-	2	
М	ore	Less Than		More	Less Than	
<u>Tł</u>	<u>nan</u>	<u>or Equal To</u>	Decimal Amount	<u>Than</u>	<u>or Equal To</u>	Decimal Amount
\$	60	\$50,250	0	\$0	\$78,500	0
\$50	,250	\$55,250	.10	\$78,500	\$88,500	.10
\$55	,250	\$60,250	.20	\$88,500	\$98,500	.20
\$60	,250	\$65,250	.30	\$98,500	\$108,500	.30
\$65	,250	\$70,250	.40	\$108,500	\$118,500	.40
\$70	,250	\$75,250	.50	\$118,500	\$128,500	.50
\$75	,250	\$80,250	.60	\$128,500	\$138,500	.60
\$80	,250	\$85,250	.70	\$138,500	\$148,500	.70
\$85	,250	\$90,250	.80	\$148,500	\$158,500	.80
\$90	,250	\$95,250	.90	\$158,500	\$168,500	.90
\$95	,250	and up	1.00	\$168,500	and up	1.00

Schedule 4 – Individual Use Tax Worksheet Line Instructions

In general, goods or services that are purchased out-of-state and that would have been subject to the Connecticut sales tax if those goods or services had been purchased from a Connecticut retailer are subject to the Connecticut use tax. Generally, individuals who have purchased goods from mail order or catalog companies and have had those goods shipped to Connecticut and individuals who have purchased goods at out-of-state locations and have brought those goods back into Connecticut are subject to the Connecticut use tax if they did not pay Connecticut sales tax. Complete Form CT-1040, *Schedule 4 - Individual Use Tax Worksheet*, to calculate your use tax liability.

List separately any individual item with a purchase price of **\$300 or more**. Although you do not need to list separately any individual item with a purchase price of **less than \$300**, the items are subject to tax and the total of the purchase price

of these items should be reported. Multiply the sales and use tax rate of 6% (.06) by the purchase price of the item and enter the result. Enter the total tax for all taxable purchases on *Schedule 4*, Line 69, and Form CT-1040, Line 15.

See Informational Publication 2005(17), Q&A on the Connecticut Individual Use Tax.

If you require additional lines, you should create an identical schedule and attach it to the back of your Form CT-1040.

Enter only those purchases subject to use tax you have not previously reported on Form OP-186, *Individual Use Tax Return*.

You must enter "0" on Form CT-1040, Line 15, if no Connecticut use tax is due. If you do not make an entry on Line 15, you will not have filed a use tax return.

Line 69

Complete *Schedule 4 - Individual Use Tax Worksheet* and enter the total use tax due on Line 69 and on Form CT-1040, Line 15.

Contributions to Designated Charities

Write in a whole dollar amount for each fund to which you wish to contribute on CT-1040, *Schedule 5*. Add your contributions and enter the total from *Schedule 5* on **Form CT-1040**, Line 24. **Your contribution is irrevocable.**

Aids Research Education Fund	Organ Transplant Fund	Endangered Species, Natural Area Preserves, and Watchable Wildlife Fund	Breast Cancer Research and Education Fund	Safety Net Services Fund	Military Family Relief Fund
This fund assists research, education, and community service programs related to Acquired Immune Deficiency Syndrome (AIDS). The fund is administered by the Connecticut Department of Public Health.	This fund assists Connecticut residents in paying for the unmet medical and ancillary needs of organ transplant candidates and recipients. The fund is administered by the Connecticut Department of Social Services.	This fund helps preserve, protect, and manage Connecticut's endangered plants and animals, wildlife and their habitats. The fund is administered by the Connecticut Department of Environmental Protection.	This fund assists research, education, and community service programs related to breast cancer. The fund is administered by the Connecticut Department of Public Health.	This fund protects the children of families who are no longer eligible for public assistance benefits. The fund is administered by the Connecticut Department of Social Services.	This fund makes grants to the immediate family members of service members domiciled in Connecticut for essential goods and services when military service creates family financial hardship. The fund is administered by the Connecticut Military Department.
To contribute directly send to: Department of Public Health AIDS and Chronic Diseases Division MS #11APV PO Box 340308 Hartford CT 06134-0308	To contribute directly send to: Department of Social Services Accounts Receivable 25 Sigourney Street Hartford CT 06106-5003	To contribute directly send to: Department of Environmental Protection- Bureau of Administration Financial Management 79 Elm Street Hartford CT 06106-5127	To contribute directly send to: Department of Public Health Breast and Cervical Cancer Early Detection Program AIDS/Chronic Diseases MS #11 HLS PO Box 340308 Hartford CT 06134-0308	To contribute directly send to: Department of Social Services Accounts Receivable 25 Sigourney Street Hartford CT 06106-5003	To contribute directly send to: Military Department, Military Family Relief Fund Fiscal Office 360 Broad St Hartford CT 06105-3795
Make check payable to: Treasurer, State of Connecticut/AIDS Fund	Make check payable to: Commissioner of Social Services/Organ Transplant Fund	Make check payable to: DEP-Endangered Species/ Wildlife Fund	Make check payable to: Treasurer, State of Connecticut/Breast Cancer Fund	Make check payable to: Commissioner of Social Services/Safety Net Fund	Make check payable to: Treasurer, State of Connecticut/Military Family Relief Fund

Other Taxes You May Owe

The information that follows is a general description of other Connecticut taxes for which you may be liable. More detailed information is available in the forms or publications specified. Failure to pay these taxes, if you are liable for them, may subject you to civil and criminal penalties.

Connecticut Gift Tax (Form CT-706/709)

When Connecticut taxable gifts are made during a calendar year by resident or nonresident individuals, a Connecticut gift tax return is required to be filed to report the gifts even if no Connecticut gift tax is due. Connecticut taxable gifts are those gifts that (1) are taxable gifts, for federal gift tax purposes, and (2) involve gifts of Connecticut real property; gifts of tangible personal property situated within Connecticut; or gifts of intangible personal property made by Connecticut residents. Connecticut gift tax is now due when the aggregate amount of Connecticut taxable gifts made during all calendar years beginning on or after January 1, 2005, exceeds \$2 million. The donor is liable for the tax, but if the donor does not pay the tax, it may be collected from the donee. Connecticut taxable gifts are reported on and Connecticut gift tax is paid (if due) with Form CT-706/709, Connecticut Estate and Gift Tax Return. The due date of the return is April 15 for gifts made during the preceeding calendar year. See Special Notice 2005(10), 2005 Legislation Repealing the Succession Tax and Amending the Connecticut Gift Tax and the Connecticut Estate Tax.

Connecticut Income Tax Withholding by Household Employers

Connecticut rules differ from federal rules. Household employers may not report and pay household employee withholding tax with their Connecticut income tax return. See **Informational Publication 2006(1)**, *Connecticut Circular CT*.

Business Entity Tax (Form OP-424)

Conn. Gen. Stat. §12-284b provides that the business entity tax applies to each of the following entities if required to file an annual report with the Connecticut Secretary of the State:

- Any corporation which is an S corporation for federal income tax purposes;
- Any limited liability company which is, for federal income tax purpose, either treated as a partnership if it has two or more members or disregarded as an entity separate from its owner if if has a single member;
- Any limited liability partnership; and
- Any limited partnership.

See Special Notice 2002(11), Business Entity Tax, and Informational Publication 2003(15), Q & A on the Business Entity Tax.

Questions and Answers About the Connecticut Individual Use Tax

For additional information, see Informational Publication 2005(17), Q&A on the Connecticut Individual Use Tax.

1. What is the use tax?

When you make a retail purchase in this state, you usually pay sales tax to the seller who in turn pays the tax to DRS. Sometimes Connecticut sales tax is not paid to the retailer. In these situations, the purchaser must pay the use tax directly to DRS.

2. On what kinds of goods or services must I pay use tax?

You must pay use tax on taxable tangible personal property, whether purchased or leased. Examples of taxable personal property include items of clothing costing \$50 or more, automobiles, appliances, furniture, jewelry, cameras, VCRs, computers, and prewritten computer software. Some taxable services include repair services to your television, motor vehicle, or computer; landscaping services for your home; reupholstering services for your household furniture; or charges for online access to computer services.

3. Are there exemptions from the use tax?

Yes. If you buy goods or services in Connecticut that are exempt from sales tax, they are exempt from the use tax if you buy them out-of-state for use in Connecticut. Some examples are items of clothing that cost less than \$50, charges to access the Internet through an Internet provider's server, and repair and maintenance services to vessels.

4. Do I owe Connecticut use tax on all my out-of-state purchases of taxable goods and services?

No. If all the items you purchased **and brought into** Connecticut at one time total \$25 or less, you do not have to pay Connecticut use tax. The \$25 exemption does **not** apply to items **shipped or mailed** to you.

5. What is the use tax rate?

In general, the use tax rate for taxable goods or services is 6% (.06). However, computer and data processing services are taxed at 1% (.01).

6. What if I buy taxable goods or services in another state and the vendor charges sales tax for the other state?

If the goods or services were purchased for use in Connecticut and the tax paid to the other state is less than the Connecticut tax, you must report and pay the use tax. Your use tax due is the difference between the Connecticut tax and the tax paid to the other state.

Example: You purchased a \$1,000 refrigerator in another state and paid a \$50 tax to that state. If you bought the refrigerator for use in Connecticut, you owe Connecticut use tax. The Connecticut tax of \$60 is reduced to \$10 after allowing \$50 credit for the tax paid to the other state. If no tax was paid to the other state, the Connecticut use tax is \$60.

7. When must individuals pay the use tax?

You must pay the individual use tax when you file an individual income tax return. Forms CT-1040EZ, CT-1040, or CT-1040NR/PY must be filed on or before April 15, 2006, or use the *WebFile* or *Telefile* to file your 2005 income tax return. If you are not required to file a Connecticut income tax return, you must pay the use tax on Form OP-186, *Connecticut Individual Use Tax Return*. You may file Form OP-186 for the entire year or you may file several returns throughout the year.

If you are engaged in a trade or business, you must register with DRS for business use tax and report purchases made in connection with your trade or business on **Form OS-114**, *Sales and Use Tax Return*.

8. What are the penalties and interest for not paying the use tax?

The penalty is 10% (.10) of the tax due. Interest is charged at the rate of 1% (.01) per month or fraction of a month from the due date of the tax return. There are also criminal sanctions for willful failure to file a tax return.

9. On what amount should the use tax be calculated?

Calculate the use tax by multiplying the total cost of the taxable goods or services purchased, including separately stated charges such as shipping and handling, by the tax rate (generally 6%).

Amended Returns

Use **Form CT-1040X**, *Amended Connecticut Income Tax Return*, to amend a previously-filed Connecticut income tax return. If Form CT-1040X is filed to have an overpayment of Connecticut income tax refunded or credited, it must be filed before the Connecticut statute of limitations expires. Generally, the Connecticut statute of limitations for refunding or crediting any Connecticut income tax overpayment expires three years after the due date of the return, but if a timely request for an extension of time to file a return was filed, the statute of limitations expires three years after the extended due date of the return or three years after the date of filing the return, whichever is earlier. If an amended return is not timely filed, a penalty may be imposed. Interest will also be assessed on any additional Connecticut income tax not paid on or before the due date. See *Interest and Penalties* on Page 12.

The following circumstances require the filing of Form CT-1040X:

1. The IRS or federal courts change or correct your federal income tax return and the change or correction results in your Connecticut income tax being overpaid or underpaid.	File Form CT-1040X no later than 90 days after the final determination. If you file Form CT-1040X no later than 90 days after the final determination, any Connecticut income tax overpayment resulting from the final determination will be refunded or credited to you, even if the Connecticut statute of limitations has otherwise expired.
2. You filed a timely amended federal income tax return and the amendment results in your Connecticut income tax being overpaid or underpaid.	File Form CT-1040X no later than 90 days after the date you filed your timely amended federal return. If you file Form CT-1040X no later than 90 days after the date of filing the timely amended federal income tax return, any Connecticut income tax overpayment resulting from filing the timely amended federal income tax return will be refunded or credited to you, even if the Connecticut statute of limitations has otherwise expired.
3. You claimed a credit for income tax paid to a qualifying jurisdiction on your original income tax return and the tax officials or courts of the qualifying jurisdiction made a change or correction to your income tax return and the change or correction results in your Connecticut income tax being overpaid or underpaid (by increasing or decreasing the amount of your allowable credit).	File Form CT-1040X no later than 90 days after the final determination. If you file Form CT-1040X no later than 90 days after the final determination, any Connecticut income tax overpayment resulting from the final determination will be refunded or credited to you, even if the Connecticut statute of limitations has otherwise expired.
4. You claimed a credit for income tax paid to a qualifying jurisdiction on your original income tax return and you filed a timely amended income tax return with that qualifying jurisdiction and the amendment results in your Connecticut income tax being overpaid or underpaid (by increasing or decreasing the amount of your allowable credit).	File Form CT-1040X no later than 90 days after the date you filed your amended return with the qualifying jurisdiction. If you file Form CT-1040X no later than 90 days after the final determination, any Connecticut income tax overpayment resulting from the final determination will be refunded or credited to you, even if the Connecticut statute of limitations has otherwise expired.
5. If none of the above circumstances apply, but you made a mistake or omission on your Connecticut income tax return and the mistake or omission results in your Connecticut income tax being overpaid or underpaid.	File Form CT-1040X no later than three years after the due date of your return, or if you filed a timely request for an extension of time to file, three years after the date of filing the return, or three years after the extended due date, whichever is earlier.

Do not file Form CT-1040X for any of the following reasons:

- To have an overpayment refunded instead of applied to next year's estimated tax or to change contributions made to designated charities. The elections you made on your original return **cannot** be changed by filing Form CT-1040X.
- To amend your Connecticut income tax return for an earlier year in order to claim a credit for income tax paid on income included in your Connecticut adjusted gross income for that year and repaid in a later taxable year. File **Schedule CT-1040CRC**, *Claim of Right Credit*, with your Connecticut income tax return for the later taxable year.

Financial Disability

If you are financially disabled, as defined in I.R.C. §6511(h)(2), the time for having an overpayment of Connecticut income tax refunded or credited to you is extended for as long as you are financially disabled. You are considered financially disabled if you are unable to manage your own affairs by reason of a medically determinable physical or mental impairment that has lasted or can be expected to last for a continuous period of not less than 12 months. You are not considered financially disabled during any period your spouse or any other person is authorized to act on your behalf in financial matters.

Connecticut Tax Assistance

	For Tax I	nformation	Forms and	Publications	
		DRS W	Veb site		
Internet	www.ct.gov/DRS				
	CONN-TAX		From a touch-tone pho	ne call	
T .11	1-800-382-9463 (in-state)	or	1-800-382-9463 (in-state)	and select Option 2, or	
Telephone	860-297-5962 (from anyw	vhere)	860-297-4753 (from any	where)	
	TTY, TDD, and Text Telepl inquiries anytime by calling	hone users only may transmit 860-297-4911.	DRS TaxFax - Call 860-29 attached to your fax machin	07-5698 from the handset ne and select from the menu.	
Write	Department of Revenue Services Taxpayer Services Division 25 Sigourney Street Hartford CT 06106-5032				
Walk-In	Location	Add	ress	Phone*	
Offices Free personal taxpayer	Bridgeport	10 Middle Street		203-336-7890	
assistance and forms are available by visiting our	Hartford	25 Sigourney Street	860-297-5962		
offices, Monday through Friday, 8:00 a.m. to 5:00 p.m.	Norwich	2 Cliff Street		860-425-4123	
Call CONN-TAX for directions to DRS offices.	Hamden	3074 Whitney Aven	ue, Building #2	203-287-8243	
accommodations,				203-805-6789	
please advise the DRS representative.	* All calls are ans	swered at our Custom	er Service Center, no	t at the local office.	

Electronic Filing Options



Form CT-1040, Form CT-1040 EXT, and Form CT-1040ES can be filed over the internet using *WebFile*.

Visit www.ct.gov/DRS



File your federal and Connecticut returns together using *e-file*!

Visit www.irs.gov/efile

Federal Tax Information

For questions about **federal taxes**, contact the Internal Revenue Service (IRS) at 1-800-829-1040 or visit **www.irs.gov** To order **federal tax forms**, call 1-800-829-3676.

Statewide Services

For information on statewide services and programs, visit the ConneCT Web site at www.ct.gov

Department of Revenue Services State of Connecticut 25 Sigourney Street Hartford CT 06106-5032 PRSRT STD U.S. POSTAGE PAID STATE OF CT DEPT OF REVENUE SERVICES

Connecticut Income Tax Booklet

Choose your filing method (see Page T2). This booklet contains:

ELECTRONIC FILING OPTIONS and FORM CT-1040EZ

2005

Simplest, Fastest, and Easiest Filing Method


WEBFILE

Visit: www.ct.gov/DRS

(See Page T2 for more information.)

TELEFILE

- Telefile Eligibility Criteria
- Steps to Electronically File
- Telefile Tax Return
- Telefile Instructions
- Telefile Payment Voucher



Benefits of WebFile and Telefile:

- Refunds issued in 4 days
- Confidential filing 24 hours a day
- No calculations necessary
- Immediate proof of filing
- Optional direct deposit of refund
- Optional direct payment of tax

Additional tax information is available on our Web site: www.ct.gov/DRS

WEBFILING AND TELEFILING START JANUARY 13, 2006



STATE OF CONNECTICUT DEPARTMENT OF REVENUE SERVICES Pam Law, commissioner

Dear Taxpayer:

The Connecticut Department of Revenue Services (DRS) makes every effort to provide taxpayers with the most comprehensive information to meet their state tax filing needs. Some new information about this year's form is that returns with incomplete withholding information (missing taxpayer ID numbers, missing dollar amounts, etc.) will not be processed. However, taxpayers can ensure a more accurate filing and know DRS has accepted their return for processing by filing electronically. This booklet contains information about the state's *WebFile* and *Telefile* programs and how you can use them to file your return quickly, accurately and get a faster refund. No special software or downloads are needed, and the programs prompt users to input the required information.

At DRS, our goal is to provide you with excellent customer service and user-friendly tax administration. If you have questions, DRS Taxpayer Services personnel can answer them by phone, letter, or e-mail. The back cover of this booklet lists all the ways you can access this Agency including the DRS Web site, which is available anytime for you to preview and download Connecticut tax forms, DRS publications, and other information you may need.

We welcome your comments and ideas on how we can improve the way we do business.

Sincerely, Tam (

Pam Law Commissioner of Revenue Services

File by Internet

Use our **free**, **convenient**, and **secure** *WebFile* Program to file your **Form CT-1040**, *Connecticut Income Tax Return*, over the Internet. No paper return or worksheet is required.

WebFile is an Internet-based program that enables you to



use your computer to electronically file your Form CT-1040. To learn more about *WebFile*, visit the DRS Web site:

www.ct.gov/DRS

You are eligible to file your 2005 Connecticut income tax return over the Internet if **all** of the following are true:

- □ You (and your spouse, if filing a joint return) were a Connecticut resident for the entire 2005 taxable year;
- □ You filed a 2004 Connecticut income tax return;
- □ Your filing status is the same as last year;
- □ You are **not** filing **Form CT-8379**, *Nonobligated Spouse Claim*, with your tax return; **and**
- □ You are not filing Form CT-1040CRC, *Claim of Right Credit*.

File by Telephone

File your Connecticut income tax return using your touch-tone telephone. It's fast and easy! Just fill in our simple Connecticut Telefile Tax Return.



You are eligible to *Telefile* your

2005 Connecticut income tax return if **all** of the following are true:

- □ You filed a 2004 Connecticut income tax return;
- □ Your filing status is the same as last year;
- ❑ You (and your spouse, if filing a joint return) were a Connecticut resident for the entire 2005 taxable year;
- □ You have no more than seven W-2 or 1099 forms that show Connecticut income tax withheld;
- □ Your federal adjusted gross income is \$350,000 or less;
- You did not report federally taxable Social Security Benefits;
- Your only Connecticut modification to federal adjusted gross income is a federally taxable refund of state and local income taxes;
- You did not make estimated Connecticut income tax payments or did not have an overpayment applied to the 2005 taxable year;
- □ You are **not** filing **Form CT-8379**, *Nonobligated Spouse Claim*, with your tax return;
- □ You are **not** claiming credit for income taxes paid to a qualifying jurisdiction;
- □ You are not filing **Form CT-1040CRC**, *Claim of Right Credit*;
- □ You do **not** have a federal alternative minimum tax liability; **and**
- □ You are **not** claiming an adjusted net Connecticut minimum tax credit.

If the label on the back cover of this booklet is not correct, contact the DRS Registration Unit one day prior to telefiling at 860-297-4962 (during business hours).

If you are not eligible to *Telefile*, you may qualify for our *WebFile* Program.

See File by Internet, at left.

To obtain a paper return, see *Forms and Publications* on the back cover of this booklet.

Steps to Electronically File

Step 1

Complete your federal income tax return.

Step 2

Enter the four-digit PIN assigned to you by DRS. A


new PIN is assigned each year. When you access the *Telefile* or *WebFile* system, you will be advised where to find your PIN.

If you are using *WebFile*, you may enter last year's federal adjusted gross income in place of your PIN.

For assistance, visit the DRS Web site at **www.ct.gov/DRS** or call 1-800-382-9463 for prerecorded information.

Step 3

Gather all your W-2 and 1099 forms. Generally, you will receive these forms on or before January 31. You will be asked for the Federal Employer Identification Number and Connecticut income tax withheld as shown on this sample W-2.




Step 4

Round off all amounts to the nearest whole dollar. Round to the next lowest dollar all amounts that include 1 through 49 cents. Round to the next highest dollar all amounts that include 50 through 99 cents. *WebFile* and *Telefile* accept only whole dollar entries.

Step 5

Expecting a refund? Receive it faster by selecting direct deposit. You will be asked for the routing number and account number as shown on this sample check.



Step 6

Expecting to owe tax? There are three options available to pay your Connecticut income tax:

1. Use our direct payment system. D Direct Payment

Have the amount of tax due automatically withdrawn from your bank account. This option is **only** available at the time of filing.

VISA

2. Pay by credit card. Master card

After filing, call toll-free: **1-800-2PAY-TAX** (1-800-272-9829); or

Visit: www.officialpayments.com

A 2.5% convenience fee will be charged by the credit card service provider.

3. Mail your **check or money order** with the 2005 *Payment Voucher*.

Payment is due on or before April 17, 2006.

Step 7

File by Telephone. Fill in Items 1 and 3 through 10 of the *Connecticut Telefile Tax Return* before you call the *Telefile* number.

File by Internet. If you are going to file your Form CT-1040 over the Internet, review these steps, then go to **www.ct.gov/DRS** to file your tax return.

Step 8

Record the confirmation number you receive at the end of filing. This number is your official acknowledgment that your Connecticut income tax return has been filed.

Step 9

Keep your completed Connecticut income tax return, W-2 forms, and other tax statements for your records.

Do not mail the return to the Department of Revenue Services.

2005 Connecticut Telefile - Page T3

Keep this copy of your 2005 Connecticut income tax return for your records.

Connecticut Telefile Tax Return

Use your telephone to file. Do not mail.

Yo	our Name(s)										
	Quick Start Checklist! 1A. Your Social Security Number -										
•	Fill in Items 1 through			d filing a joint retu	,	Number					
Ŀ	Call 860-692-9	<u>/87.</u>		sonal Ident			PIN)				
3.	3. Filing Your filing status must be the same as your federal income tax filing status for the 2005 taxable year. Status A. Single C. Married filing separately Check only one box. B. Married filing jointly or qualifying widow(er) with dependent child D. Head of household (with qualifying person)										
4.	Federal Adjusted Gross I Form 1040A, Line 21; or Fe			federal Form	1040EZ, L	ine 4;		4.			.00
5.	Check the box indicating the	form used to fi	le your 20	05 federal retur	n.		1040)EZ	1040A	1040	
	Refunds of State and Loc Form 1040EZ or Form 1040 Form 1040, Line 10.			,				5.			.00
6.	Enter the total number of tax withholding. (Maximu		and any	y 1099 forms	showing	Connecti	cut incom	e 6.			
7.	Enter the Federal Emploid form or 1099 form inclu						tax withh	eld for e	each W-2	2	
	Column A W-2 or 1099 Err			Column E				0		umn C	
	1st	ipioyer ident		Number from	1 your w-2	2 or 1099 F	orms	Conne		come rax	Withheld
	2nd										.00
	3rd	1									.00
	4th										.00
	5th	-									.00
	6th	-									.00
	7th	-									.00
8.	Enter total amount of pr paid to your town on: (See instructions on Pa	[S 8A	Auto 1	.00.		Auto 2 filing a joint re	eturn)		ary Res	
9.	Individual Use Tax (See instructions on Pa	~~~~		vidual use tax vices and did	mat may 0			on 9 .			.00
10	Want your refund directly deposited, or your tax due automatically withdrawn? Fill in Items 10A, 10B, and 10C (and 10D, for	10A. Account 10B. Routing 10C. Account Complete Ite 10D. Enter	nt Type g Number nt Number em 10D or the date y	r 1 - C 2 - S null if you want rou want your	Checking Savings your tax du tax due wi	thdrawn	at a future	e date. (\$	See instruc		Page T7.) 0 6
	direct payment only).			unt (no later t	пап Арпі Т	, 2000).		 ИМ			

DO NOT MAIL 2005 Connecticut Telefile - Page T4

You are now ready to call the *Telefile* phone number.

Keep this return in front of you during the call. *Telefile* will calculate the next section for you.

Be prepared to fill in the amounts calculated by *Telefile*.

Call 860-692-9787 to Telefile 24 hours a day.

Celefile will compute your:						
	00					
2. Total 2005 Connecticut tax (Includes individual use tax and property tax credit, if any) 12.	00					
3. Total Connecticut income tax withheld 13.	0					
4. Tax due (See Three Payment Options below.) 14.	0					
5. Overpayment of tax 15.	00					
If you have an overpayment in Item 15, you may contribute all or a portion of your overpayment to one or more of the designated funds listed below.						
AIDS Research \$00						
Organ Transplant \$00						
Endangered Species/Wildlife \$00						
Breast Cancer Research \$00						
Safety Net Services \$00						
Military Family Relief Fund \$00						
	00					
17. Refund 170)0					
18. PIN signature – Your Personal Identification Number will serve as the lawful signature on this return for you (and your spouse, if filing jointly).						
19. Confirmation number Telefile will assign you an eight-digit confirmation number. Do not hang up until you receive this number.						
Keep this 2005 Connecticut income tax return for your records.						
Write the date you successfully telefiled your return.						
Three Payment Options (See Page T7 for more information.)						

- 1. Pay by **direct payment** during your *Telefile* call by completing Items 10A, 10B, 10C, and 10D of the *Connecticut Telefile Tax Return*.
- Pay by credit card by visiting: www.officialpayments.com or calling toll-free: 1-800-2PAY-TAX (1-800-272-9829). You will be asked to
 enter the Connecticut Jurisdiction Code: 1777. A convenience fee will be charged by the service provider. The fee is 2.5% of your total
 tax payment.
- 3. Pay by check or money order using the 2005 Connecticut Telefile Payment Voucher below.

		<u>cut here</u>							C	ut her	e	R		
2005 Connecticut Telefile Payment Voucher					State of Connection Department	Department Use Only 112								
1. Enter the amount enclosed \$.00 of Revenue Services 2. Make your check or money order payable to: Commissioner of Revenue Services Services 3. To ensure proper posting of your payment, write SSN(s) and "2005 Telefile" on your check or money order. 4. Mail to: DRS, PO Box 5088, Hartford CT 06102-5088				Services	Conner 50				20				0	
L		Your First Name	Middle Initial	Last Name	Your Social Security Nu						2	0	0	6
A B L H	Use the DRS label located on the back cover.		's First Name and Middle Initial Last and street), Apartment Number, PO		Spouse's Social Security		M	M	D	D	C	C	Y	Y
E Otherwise, print or type. E		City, Town, or Post Office	State	e ZIP Code	You MUS your name(s) ar indicated on Item	nd SSN(s) as				73 TE				

Individual Use Tax Schedule

Complete this schedule if you have a Connecticut individual use tax liability. You owe use tax if you purchased taxable goods or services during the taxable year and did not pay Connecticut sales tax on the purchases. Individual items with the purchase price of \$300 or more must be listed separately below. Although you do not need to list separately any individual item with a purchase price of less than \$300, the items are subject to tax and the total of the purchase prices of these items should be reported on Line A. Multiply the sales and use tax rate by the purchase price of the item and enter the result in Column E. You must enter "0" in Item 9 if no Connecticut use tax is due.

Column A	Column B	Column C	Column D	Column E	Column F	Column	G
Date of purchase	Description of goods or services	Retailer or service provider	Purchase price	CT tax due (.06 X Column D)		Balance du (Col. E – Col. F not less than z	F, but
A. Total of individual purchases under \$300 not listed above							00
Total Individual Use Tax: Add amounts in Column G. Enter here and in Item 9 of the <i>Connecticut Telefile Tax Return</i> . See Informational Publication 2005(17) Q & A on the Connecticut Individual Use Tax for more information							00

See Informational Publication 2005(17), Q & A on the Connecticut Individual Use Tax, for more information.

Completing the Connecticut Telefile Tax Return

1A. Social Security Number (SSN): Enter your SSN.

1B. Spouse's SSN: For a married filing joint return, enter your spouse's SSN.

Enter your SSN and your spouse's SSN in the order in which your names appear on the label on the back of this booklet.

2. Personal Identification Number (PIN): Enter the four-digit PIN assigned to you by DRS. A new PIN is assigned each year. When you access the Telefile or WebFile system, you will be advised where to find your PIN. If you do not know your PIN you may be able to access it during your Telefile call by pressing the star (*) key when prompted for your PIN. You must provide your prior year federal adjusted gross income from Form CT-1040EZ or Form CT-1040, Line 1, or Connecticut Telefile Tax Return, Item 4.

3. Filing Status: Check the same filing status box that you checked on your 2005 federal income tax return (Single, Married Filing Jointly, Married Filing Separately, or Head of Household).

4. Federal Adjusted Gross Income (AGI): Enter your federal AGI from your 2005 federal income tax return. This is the amount reported on federal Form 1040EZ, Line 4; federal Form 1040A, Line 21; or federal Form 1040, Line 37.

5. Refunds of State and Local Income Taxes: Enter the amount of taxable refunds of state and local income taxes you reported on Line 10 of your 2005 federal Form 1040. If Line 10 is blank or if you filed federal Forms 1040A or Form 1040EZ, enter "0."

6. Number of W-2 and 1099 Forms: Enter the total number of W-2 and 1099 forms you received for the 2005 taxable year that show Connecticut income tax withheld. (Include your spouse's W-2 and 1099 forms if you are filing a joint return.)

You may not telefile this return if you received more than seven W-2 or 1099 forms that show Connecticut income tax withheld.

7. W-2 and 1099 Information: Verify that Box 15 of each W-2 shows Connecticut income tax withheld. See sample W-2 on Page T3.

Column B: Enter from each W-2 form the nine-digit Federal Employer Identification Number (FEIN) located in **Box b**. For each 1099, enter the payer's nine-digit FEIN. For unemployment compensation, this number is located directly below the address for the Department of Labor. If the number is unclear or missing, contact your employer or payer.

Column C: Enter the Connecticut income tax withheld shown on each W-2, W-2G, or 1099 form (from Form W-2, Box 17; Form W-2G, Box 14; Form 1099-R, Box 10; Form 1099-MISC, Box 16; or Form UC-1099G, Box 5).

8. Property Tax Paid:

Auto 1 - Enter the total amount of property tax due and paid during 2005 to a Connecticut municipality on your motor vehicle.

Auto 2 - If your filing status is Married Filing Jointly, enter the total amount of property tax due and paid during 2005 to a Connecticut municipality on your second motor vehicle, if any.

Primary Residence - Enter the **total** amount of property tax due and paid during 2005 to a Connecticut municipality on your primary residence.

You may take credit against your 2005 Connecticut income tax liability for property tax payments you made on your primary residence and privately owned or leased motor vehicle to a Connecticut political subdivision. Generally, property tax bills due and paid during 2005 qualify for this credit. This includes any installment payments you made during 2005 that were due in 2005 and any installments you prepaid during 2005 due in 2006. Supplemental property tax bills due during 2005 or 2006 also qualify if paid during 2005. However, the late payment of any property tax bills or the payment of any interest, fees, or charges related to the property tax bill do not qualify for the credit. The maximum credit allowed is \$350 per return, regardless of your filing status, and may be limited based upon your Connecticut adjusted gross income. A husband and wife who file a joint Connecticut income tax return may consider property tax bills for which the husband or wife, or both, are liable.

You may take credit for a leased motor vehicle if you had a written lease agreement for a term of more than one year and the property tax became due and was paid during 2005 (either by the leasing company or by you). Refer to your January 2006 billing statement from the leasing company to determine the amount of property taxes that may be eligible for the credit.

The Telefile System will automatically calculate your allowable credit. See Informational Publication 2005(10), *Q&A: Income* Tax Credit for Property Taxes Paid to a Connecticut Political Subdivision.

9. Individual Use Tax: If you purchased taxable goods or services during 2005 and did not pay Connecticut sales tax, complete the Individual Use Tax Schedule on Page T6. Generally, this is for purchases made or shipped from outside of Connecticut. Enter the total individual use tax due in Item 9. If none, enter "0." See Informational Publication 2005(17), Q&A on the Connecticut Individual Use Tax.

10. Direct Deposit or Direct Payment: You can elect to have your refund directly deposited or your tax due automatically withdrawn from your checking or savings account.

Expecting a refund? By completing Items 10A, 10B, and 10C, you can have your refund directly deposited into your checking or savings account.

If any of the bank information you supply for direct deposit does not match, a paper check will automatically be issued to you. Some financial institutions do not allow a joint refund to be deposited into an individual account.

Expecting to owe tax? By completing Items 10A, 10B, 10C, and 10D, you can have the funds automatically withdrawn from your checking or savings account. See To Pay by Direct Payment below. Before calling Telefile, check with your financial institution to make sure an automatic withdrawal is allowed and to verify the correct routing and account numbers.

Enter your nine-digit bank routing number and your bank account number in Items 10B and 10C. Your bank routing number is the first nine-digit number printed on your check or savings withdrawal slip. Your bank account number generally follows the bank routing number. Do not include the check number as part of your account number. Bank account numbers can be up to 17 digits and must be numeric. See sample check on Page T3.

The Telefile System will provide you with the amounts to enter in Items 11 through 17.

11. Property Tax Credit: This is the amount of credit you are allowed for property taxes you paid during 2005 on your motor vehicle, primary residence, or both.

12. Total 2005 Connecticut Tax: This is your total Connecticut tax liability which includes individual use tax and property tax credit, if applicable.

13. Total Connecticut Income Tax Withheld: This is the total Connecticut income tax withheld as shown on your W-2, W-2G, and 1099 forms.

14. Tax Due: This is the amount of tax you owe. Pay the amount in full with your return. If the amount you owe is \$1,000 or more, you may be subject to interest on the underpayment of estimated income tax.

You have until April 17, 2006, to pay by direct payment, credit card, check, or money order. The 2005 Connecticut Telefile Payment Voucher must accompany all payments sent by mail.

Payment Options



Complete Items 10A, 10B, 10C, and 10D. By completing Item 10D, you can request to have the tax you owe withdrawn at a future date, but no later than April 17, 2006. Direct Payments are accepted only during your Telefile call.

To Pay by Credit Card:



- Call Official Payments Corporation toll-free at 1-800-2PAY-TAX (1-800-272-9829). You will be asked to enter the Connecticut Jurisdiction Code: 1777; or
- Visit: www.officialpayments.com and select Payment Center.

A convenience fee will be charged by the credit card service provider. The fee is 2.5% of your total tax payment. You will be informed of the amount of the fee and you may elect to cancel the transaction. At the end of the transaction, you will be given a confirmation number for your records.

Your payment will be effective on the date you make the charge.

To Pay by Mail: Make your check or money order payable to Commissioner of Revenue Services. To ensure proper posting of your payment, write "2005 Telefile" and your SSN(s) (optional) on the front of your check or money order. DRS may submit your check to your bank electronically. Mail the 2005 Connecticut *Telefile Payment Voucher* along with your payment to:

> **Department of Revenue Services PO Box 5088** Hartford CT 06102-5088

Failure to file or failure to pay the proper amount of tax when due will result in penalty and interest charges. It is to your advantage to file when your return is due whether or not you are able to make full payment.

15. Overpayment of Tax: If you have an overpayment in Item 15, the Telefile System will ask if you would like to contribute all or a portion of the overpayment to one or more of the six designated funds. You may not know if you have overpaid your taxes until you make your Telefile call. If you wish to make a contribution, you should be prepared to identify the fund(s) and the amount of your contribution(s).

16. Total Contributions: If you make contributions, the Telefile System will total the amount of contributions made to the six designated funds.

17. Refund: This is the amount of your refund. You may choose to have this amount deposited directly into your bank account or have a check mailed to you.

18. PIN Signature: After the *Telefile* System tells you the amount of your refund or how much tax you owe, the Telefile System will prompt you to sign your return by entering the same PIN you entered in Item 2. This will become the legal signature for your return.

If you file a joint return, you **must** review the information you entered with your spouse because the PIN serves as the legal signature for both of you. You and your spouse are jointly and severally responsible for paying the full amount of tax, interest, and penalties on your joint return.

19. Confirmation Number: You must stay on the line for your eight-digit confirmation number. After the PIN signature, the Telefile System will provide you with a confirmation number. Write this number in Item 19. Once you have this confirmation number, your tax return is filed.

If you have a change or correction to your Connecticut income tax liability after you receive your confirmation number, you must complete 2005 Form CT-1040X, Amended Connecticut Income Tax Return.

Keep your *Telefile* Tax Return, W-2s, and other tax statements for your records. 2005 Connecticut Telefile - Page T7

CONN-TAX

If you have a touch-tone phone, you can obtain important tax information anytime from CONN-TAX, the Department of Revenue Services information line. Call 1-800-382-9463 (in-state) or 860-297-5962 (from anywhere), press 4 to be connected to the recorded tax information menu, then press 1 to select *Recorded Income Tax Information*. Enter the three-digit number next to the topic of your choice (listed below), or follow the prerecorded instructions.

General Income Tax Information

108

109

- 101 Important income tax changes
- 102 How to choose the correct form and filing method
- 103 Where to get forms and assistance
- 104 Requesting a filing extension
- 105 Filing a decedent's return
- 106 Filing an error-free return

Income Tax Filing Requirements, Residency, and Filing Status

- 201 Who must file a Connecticut return?
- 202 What is gross income?
- 203 Who is a resident, nonresident, or part-year resident?
- 204 What is Connecticut source income of a nonresident?
- 301 Individual use tax
- 302 Gift and estate tax
- 303 Income tax on trusts and estates
- 304 S corporation information and composite income tax

Completing Form CT-1040 or Form CT-1040NR/PY

- 401 Tax status of U.S. government obligations
- 402 Tax status of state or local obligations
- 403 Residents and part-year residents who paid income tax to another jurisdiction
- 404 Deferred compensation
- 405 Pension income, Social Security benefits, and Individual Retirement Accounts

Estimated Income Tax Requirements

- 501 Who must estimate?
- 502 Withholding instead of making estimates
- 503 Estimated income tax form
- 504 When to file and how much to pay

Questions on Telefiling and Webfiling

- 601 Who is eligible to Telefile?
- 602 Tips for successful Telefiling
- 603 What if I make a mistake while **Telefiling**?
- 604 WebFiling 605 What if I make a mistake while **WebFiling**?

205 Members of the armed forces

107 Amending a Connecticut return

Getting a copy of a previously filed return

Offsets of state income tax refunds

110 Deducting Connecticut income tax when completing your federal income tax return

- 206 Student's filing requirements
- 207 Dependent children's filing requirements
- 208 What is your filing status?

Individual Use Tax, Gift Tax, and Other Income Tax Returns

- 305 Partnership information and composite income tax
- Group return for shareholders, partners, and beneficiaries
- 408
 - 409 Questions about a state tax refund

505 Annualization of income 506 Interest on underpayments 507 Farmers and fishermen

Monday, January 30 (until 7 p.m.) Monday, February 6 (until 7 p.m.)

Extended Telephone Hours for the Filing Season:

Extended Telephone Personal Assistance and Walk-In Hours:

(25 Sigourney Street, Hartford Only)

Saturday, April 15 Monday, April 17

(from 9 a.m. to 12 p.m.) (until 8 p.m.)

- 306
- Title 19 recipients 209

- 407 Property tax credit

- Connecticut alternative minimum tax
- 406 Modifications to federal adjusted gross income

2005 FORM CT-1040

This section contains:

- Form CT-1040EZ
- Supplemental Schedule CT-1040WH
- Form CT-1040 EXT
- Form CT-1040ES
- Tax Tables
- Tax Calculation Schedule
- Taxpayer
 Questionnaire



Connecticut Resident EZ Income Tax Return

If you are not eligible to *Telefile*, you may file using *WebFile* or *e-File*.

See *Electronic Filing Options* on Page 3.

Additional tax information is available on our Web site at www.ct.gov/DRS Department of Revenue Services walk-in locations and telephone numbers are listed on the back cover.

Fast-Accurate-Easy-Secure



-Back



Accurate! Secure Web Site! Proof of Acceptance! Refunds in 4 Days With Direct Deposit! Electronic Payment Options!

Connecticut Department of Revenue Services

Table of Contents

	What's New	4
	DRS Customer Service	4
	Tax Assistance	4
	Forms and Publications	4
	Filing Information	5
	Important Reminders	5
	Who Must File a Connecticut Resident Return	5
	Gross Income Test 5	
	Resident, Part-Year Resident,	_
	or Nonresident	
	Military Personnel Filing Requirements	
	Combat Zone May I File My Connecticut Income Tax	0
	Return Over the Internet Using <i>WebFile</i>	7
	May I File Form CT-1040EZ	
	What Is Connecticut Adjusted Gross Income	
	Modifications to Federal Adjusted	
	Gross Income	7
	Taxable Year and Method of Accounting	8
	When to File	
	Extension Requests	
	Where to File	
_	Completing Form CT-1040EZ	8
1	Taxpayer Information	8
	Social Security Number 8	
	Filing Status 8 Special Rules for Married Individuals 9	
	Name and Address 9	
	Rounding Off to Whole Dollars 9	
2	Calculate Your Tax	
3	Payments 1	0
4	Refund 1	0
5	Amount Due 1	1
6	Sign Your Return1	1
	Paid Preparer Signature 11	
	Third Party Designee 11 Attach Your Label 11	
	Order of Attachements 11	
	Filing Your Return 11	
	Schedule 1EZ - Credit for Property Taxes	
	Paid on Your Primary Residence,	
	Motor Vehicle, or Both 1	2

Which Property Tax Bills Qualify 12 Maximum Credit Allowed 12	
Motor Vehicle Credit Restrictions 12	
Schedule 1EZ - Line Instructions	12
Schedule 2EZ - Individual Use Tax	13
General Information	13
Recordkeeping	13
Copies of Returns	13
Refund Information	13
Claiming a Refund for a Deceased Taxpayer 13	
Offset Against Debts 13	
Nonobligated Spouse 14	
Title 19 Recipients	
Special Information for Nonresident Aliens	
Deceased Taxpayers	
Relief From Joint Liability	
Extension of Time to File	14
U.S. Citizens Living Abroad 14	
Extension of Time to Pay	
Estimated Tax Payments Annualized Income Installment Method 15 Filing Form CT-1040ES 15 2006 Estimated Tax Due Dates 15 Special Rules for Farmers and Fishermen 16 Interest on Underpayment of Estimated Tax 16 Filing Form CT-2210 16	15
Interest and Penalties	16
Interest 16 Penalty for Late Payment or Late Filing 16 Penalty for Failure to File 16 Waiver of Penalty 16	
Other Taxes You May Owe	17
Connecticut Gift Tax (Form CT-706/709) 17 Connecticut Income Tax Withholding by Household Employers 17 Business Entity Tax (Form OP-424) 17	
Contributions to Designated Charities	17
Amended Returns	
Financial Disability 18 2005 Connecticut Income Tax Tables	10
Tax Calculation Schedule end of tax tabl	es
2005 Taxpayer Questionnaire	
Property Tax Credit Table inside back cov	/er

Save time!

File over the Internet.

File Form CT-1040 over the Internet!

What's New

- You are not required to send forms W-2, W-2G, or 1099 with your 2005 Connecticut income tax return. To avoid significant delays in processing your return, be sure to complete Columns A, B, and C of the withholding section of your return. Failure to complete all columns will result in the disallowance of Connecticut withholding.
- Beginning with the 2005 taxable year, there is a check box to indicate if a taxpayer died during the year. The person filing a return jointly with or on behalf of the deceased taxpayer must check the box after the deceased taxpayer's Social Security Number.
- Beginning with the 2005 taxable year, there is a check box for filers of **Form CT-8379**. Check the box on the first page of your Connecticut return if you are filing Form CT-8379 (CT-1040 EZ filers only).
- You may contribute all or part of your refund to the **Military Family Relief Fund** by checking the box on the Connecticut return. For more information, see *Contributions to Designated Charities* on Page 17.
- You can now pay your 2005 taxes electronically over the Internet using DRS *WebFile*. Visit our website at **www.ct.gov/DRS** and click on the *WebFile* logo in the left-hand toolbar for more information and to make a payment. You can also pay prior year taxes.
- The annual increase to the **personal exemption and credits** used in calculating the tax for individuals whose filing status is Single has been delayed by two years. The personal exemptions and credits for the 2004 taxable year remain in effect for the 2005 and 2006 taxable years. The scheduled increases will resume beginning with the 2007 taxable year.

- Effective for taxable years beginning on or after January 1, 2006, taxpayers who have entered into a civil union recognized under Connecticut law must file their Connecticut income tax return as civil union filing jointly or civil union filing separately. This option is not available for the 2005 taxable year.
- **New e-filing requirement for certain preparers:** Effective January 1, 2006, preparers who prepared 200 or more 2004 Connecticut income tax returns will be required to file the 2005 Connecticut income tax returns electronically using the Federal/State Electronic Filing Program (*e-file*).
- The Connecticut General Assembly enacted legislation that imposes severe penalties on participants of abusive tax shelters. Any individual or business entity that fails to disclose their participation in an abusive tax shelter designated by the Internal Revenue Service (IRS) as a *listed transaction* is subject to audit penalties of 75% of the tax deficiency that results from the tax shelter activity. To fulfill the Connecticut disclosure requirement, any taxpayer (individual or entity) that has participated in a listed transaction must file a completed **Form CT-8886**, *Connecticut Listed Transaction Disclosure Statement*, with DRS. Form CT-8886 must be filed for each taxable year for which a taxpayer participates in a listed transaction.
- The annual increase to the **property tax credit limitation** thresholds for individuals whose filing status is single has been delayed two years. The property tax credit limitation amounts in effect for the 2004 taxable year remain in effect for the 2005 and 2006 taxable years. The scheduled increases will resume beginning with the 2007 taxable year.

DRS Customer Service

Tax Assistance

DRS is ready to help you and offers several resources where you can get answers to your Connecticut tax questions. Visit the DRS Web site at **www.ct.gov/DRS** or for personal assistance, refer to the back cover of this booklet for a list of DRS walk-in offices and telephone numbers. DRS offices are open Monday through Friday, 8:00 a.m. to 5:00 p.m. If you visit, be sure to bring:

- **Copy 2** of your federal Forms W-2 and any other forms showing Connecticut income tax withholding; **and**
- Your **completed** federal Form 1040EZ, 1040A, or 1040.

Personal telephone assistance is available Monday through Friday, 8:30 a.m. to 4:30 p.m. Extended hours are offered during the filing season. Automated information may answer your questions anytime. Call CONN-TAX, the DRS information line, or visit the DRS Web site for details.

Forms and Publications

Download and print Connecticut tax forms and publications anytime from the DRS Web site at **www.ct.gov/DRS** Forms are also available during regular business hours at any of the DRS walk-in offices and the other sources listed on the back cover of this booklet, and at most public libraries, town halls, banks, and post offices during the tax filing season.

Filing Information

Important Reminders

- **D** You **must** use blue or black ink only to complete your return.
- Be sure you have received all your federal Forms W-2, W-2G, and 1099 before filing your Connecticut income tax return. Generally, you will receive these forms on or before January 31. If you receive an additional federal Form W-2, W-2G, or 1099 after filing your Connecticut income tax return, you may be required to file **Form CT-1040X**. See *Amended Returns* on Page 18.
- □ File the correct form. Most taxpayers qualify to electronically file their Connecticut income tax return or file Form CT-1040EZ, *Connecticut Resident EZ Income Tax Return.* (See May I File My Connecticut Income Tax Return Over the Internet Using WebFile and May I File Form CT-1040EZ on Page 7.)
- □ Use the preprinted peel-off label. The preprinted label **does not** include your Social Security Number (SSN). Therefore, you **must** enter your SSN and the SSN for your spouse (if filing a joint return) in the spaces above your name(s) on the return. Do not place the label over your SSN(s).

If you did not receive a tax return package with a label, enter your name(s) and mailing address in the spaces provided at the top of your return.

- □ Check the correct filing status on your return.
- □ Round all figures to the nearest whole dollar. See *Rounding Off to Whole Dollars* on Page 9.
- □ Sign your return. If you and your spouse are filing jointly, both of you must sign.
- □ Have your paid preparer sign the return and enter the firm's Federal Employer Identification Number (FEIN) in the space provided.
- □ Be sure both you and your spouse file your income tax returns at the same time if you filed joint estimated tax payments but elect to file separate income tax returns. No refund will be processed until both Connecticut returns are received.
- □ Use the correct DRS mailing label on the envelope when filing your return. One label is for refunds and all other tax forms without payment. The other label is for all tax forms with payment.
- \Box Send all pages of your return.
- □ Check the box on the front of your Connecticut return if you are filing Form CT-8379, *Nonobligated Spouse Claim*.
- □ If you are an executor, administrator, or spouse filing a return for a deceased taxpayer, check the box next to the deceased taxpayer's SSN.
- □ If you receive federally taxable Social Security benefits, you **must file Form CT-1040**.

Who Must File a Connecticut Resident Return

You must file a Connecticut resident income tax return if you were a resident for the entire year **and** any of the following is true for the 2005 taxable year:

- You had Connecticut income tax withheld;
- You made estimated tax payments to Connecticut;
- You meet the Gross Income Test; or
- You had a federal alternative minimum tax liability.

If none of the above apply, do not file a Connecticut resident income tax return.

Gross Income Test

You must file a Connecticut income tax return if your gross income for the 2005 taxable year exceeds:

- \$12,000 and you will file as Married Filing Separately
- \$12,625 and you will file as Single
- \$19,000 and you will file as Head of Household
- \$24,000 and you will file as Married Filing Jointly

Gross income means all income you received in the form of money, goods, property, and services that is not exempt from federal income tax **and** any additions to income required to be reported on Form CT-1040, *Schedule 1*.

Gross income includes, but is not limited to:

- Compensation for services, including wages, fees, commissions, taxable fringe benefits, and similar items;
- Gross income from a business;
- Capital gains;
- Interest and dividends;
- Gross rental income;
- Gambling winnings;
- Alimony;
- Taxable pensions and annuities;
- Prizes and awards;
- Your share of income from partnerships, S corporations, estates, or trusts;
- IRA distributions;
- Unemployment compensation; and
- Federally taxable Social Security benefits.

The following examples explain the gross income test for a Connecticut resident:

Example 1: Your only income is from a sole proprietorship and you file federal Form 1040 reporting the following on Schedule C:

Gross Income	\$100,000
Expenses	(\$92,000)
Net Income	\$8,000

Because the **gross income** of \$100,000 exceeds the minimum requirement, you must file a Connecticut income tax return.

Example 2: You received \$8,000 in federally nontaxable Social Security benefits and \$11,000 in interest income. Since nontaxable Social Security benefits are not included in gross income, you will not have to file a Connecticut return unless Connecticut tax was withheld or estimated tax payments were made.

Resident, Part-Year Resident, or Nonresident

The following terms are used in this section:

Domicile (permanent legal residence) is the place you intend to have as your permanent home. It is the place you intend to return to whenever you are away. You can have only one domicile although you may have more than one place to live. Your domicile does not change until you move to a new location and definitely intend to make your permanent home there. If

you move to a new location but intend to stay there only for a limited time (no matter how long), your domicile does not change. This also applies if you are working in a foreign country.

Permanent place of abode is a residence (a building or structure where a person can live) that you permanently maintain, whether or not you own it, and generally includes a residence owned by or leased to your spouse. A place of abode is not permanent if it is maintained only during a temporary stay for the accomplishment of a particular purpose.

You are a **resident** for the 2005 taxable year if:

- Connecticut was your domicile (permanent legal residence) for the entire 2005 taxable year; or
- You maintained a permanent place of abode in Connecticut during the entire 2005 taxable year **and** spent a total of more than 183 days in Connecticut during the 2005 taxable year.

Nonresident aliens who meet either of the above conditions are considered Connecticut residents even if federal Form 1040NR-EZ or federal Form 1040NR is filed for federal income tax purposes.

If you are a resident and you meet the requirements for *Who Must File a Connecticut Resident Return* for the 2005 taxable year, you must file **Form CT-1040EZ** or **Form CT-1040**.

You are a **part-year resident** for the 2005 taxable year if you changed your permanent legal residence by moving into or out of Connecticut during the 2005 taxable year. If you are a part-year resident, you may not elect to be treated as a resident individual.

You are a **nonresident** for the 2005 taxable year if you are neither a resident nor a part-year resident for the 2005 taxable year.

If you are a part-year resident or nonresident, see *Who Must File Form CT-1040NR/PY* and *Resident, Part-Year Resident, or Nonresident* in the instruction booklet for **Form CT-1040NR/PY**.

Although you and your spouse file jointly for federal purposes, you may be required to file separate Connecticut returns. See *Special Rules for Married Individuals* on Page 9.

If you meet all of the conditions in Group A or Group B, you may be treated as a nonresident for 2005 even if your domicile was Connecticut.

Group A

- 1. You did not maintain a permanent place of abode in Connecticut for the entire 2005 taxable year;
- 2. You maintained a permanent place of abode outside of Connecticut for the entire 2005 taxable year; and
- 3. You spent not more than 30 days in the aggregate in Connecticut during the 2005 taxable year.

Group B

- 1. You were in a foreign country for at least 450 days during any period of 548 consecutive days;
- 2. During this period of 548 consecutive days, you did not spend more than 90 days in Connecticut and you did not maintain a permanent place of abode in Connecticut at which your spouse (unless legally separated) or minor children spent more than 90 days; **and**
- 3. During the nonresident portion of the taxable year in which the 548-day period begins, and during the nonresident portion of the taxable year in which the 548-day period ends, you were present in Connecticut for no more than the number of days that bears the same ratio to 90 as the number of days in the portion of the taxable year bears to 548. See the following calculation:

Number of days in the nonresident portion		~~~		Maximum days allowed in			
548	X	90	=	Connecticut			

See Special Notice 2000(17), 2000 Legislation Affecting the Connecticut Income Tax.

Military Personnel Filing Requirements

Military personnel who claim Connecticut as a residence but are stationed elsewhere are subject to Connecticut income tax. If you enlisted in the service as a Connecticut resident and have not established a new domicile (permanent legal residence) elsewhere, you are required to file a resident income tax return unless you meet all of the conditions in Group A or Group B for being treated as a nonresident. See *Resident, Part-Year Resident, or Nonresident* on Page 5.

If your permanent home (domicile) was outside Connecticut when you entered the military, you do not become a Connecticut resident because you are stationed and live in Connecticut. As a nonresident, your military pay is not subject to Connecticut income tax. However, income you receive from Connecticut sources while you are a nonresident (including your spouse's nonmilitary income) may be subject to Connecticut income tax. (See instructions for a Connecticut nonresident contained in the instruction booklet for Form CT-1040NR/PY.)

Example: Lisa is a resident of Florida. She enlisted in the Navy in Florida and was stationed in Groton, Connecticut. She earned \$38,000 in military pay.

If Lisa had no other income ...

Since Lisa resided and enlisted in Florida, she is considered a resident of Florida and does not have to file a Connecticut return. Military personnel are residents of the state in which they resided when they enlisted.

If Lisa had a part-time job in Connecticut ...

Her Connecticut source income from nonmilitary employment is taxable. Lisa must file Form CT-1040NR/PY to report this income.

Spouses of military personnel who are stationed in Connecticut may be considered residents of this state even if their domicile is elsewhere. See *Resident, Part-Year Resident, or Nonresident* on Page 5.

See **Informational Publication 2005(9)**, Connecticut Income Tax Information for Military Personnel and Veterans.

Combat Zone

The income tax return of any individual in the U.S. Armed Forces serving in a combat zone or injured and hospitalized while serving in a combat zone is due 180 days after returning. There will be no penalty or interest charged. For any individual who dies while on active duty in a combat zone or as a result of injuries received in a combat zone, no income tax or return is due for the year of death. If any tax was previously paid for the year of death, the tax will be refunded to the legal representative of the estate or to the surviving spouse upon the filing of a return on behalf of the decedent. In filing the return on behalf of the decedent, the legal representative or the surviving spouse should enter zero tax due and attach a statement to the return along with a copy of the death certificate.

Combat zone is an area designated by the President of the United States as a combat zone by executive order. A combat zone also includes an area designated by the federal government as a *qualified hazardous duty area*.

Members of the U.S. Armed Forces serving in military operations in the Kosovo, Afghanistan, or Arabian Peninsula regions are also eligible for the 180-day extension allowed to individuals serving in a combat zone. Spouses of military personnel and civilians supporting the military in these regions who are away from their permanent duty stations but are not within the designated combat zone are also eligible for the extension. Individuals requesting an extension under combat zone provisions should print both the name of the combat zone and the operation they served with at the top of their Connecticut return. This is the same combat zone or operation name provided on their federal income tax return.

May I File My Connecticut Income Tax Return Over the Internet Using *WebFile*

Most Connecticut residents may use the fast, easy *WebFile* Program to file their Connecticut income tax return. You may *WebFile* your Connecticut income tax return if all of the following are true:

- ☐ You were either (1) a Connecticut resident for the entire year or (2) you were a nonresident and consent to be treated as a resident for the entire year;
- □ You filed a 2004 Connecticut income tax return;
- □ Your filing status is the same as last year;
- □ You are not filing **Form CT-8379**, *Nonobligated Spouse Claim*, with your return;
- □ You have no more than ten W-2 or 1099 forms that show Connecticut income tax withheld;
- □ You have no more than two states for which you are claiming a credit for income taxes paid to a qualifying jurisdiction; and
- □ You are not filing Form CT-1040CRC, Claim of Right Credit.

May I File Form CT-1040EZ

Most residents may file this short, simple **Form CT-1040EZ**. You may file Form CT-1040EZ if **all** of the following are true:

- □ You were a resident of Connecticut for the entire year or consent to be treated as a resident for the entire year;
- □ You did not report federally taxable Social Security benefits for the 2005 taxable year;
- ☐ You had no modifications to federal adjusted gross income for Connecticut income tax purposes, or your only modification is a federally taxable refund of state and local income taxes. See *Modifications to Federal Adjusted Gross Income*;
- □ You are not claiming credit for income taxes paid to another jurisdiction;
- □ You do not have a federal alternative minimum tax liability;
- □ You are not claiming an adjusted net Connecticut minimum tax credit;
- □ You did not report treaty income on your federal income tax return; and
- **•** You are not filing **Form CT-1040CRC**, *Claim of Right Credit*.

If any of the above statements are not true, you must file Form CT-1040 or Form CT-1040NR/PY.

If you are filing your return after the due date and you want to pay interest and penalty with your return, you **must** file Form CT-1040. However, if you file Form CT-1040EZ, DRS will bill you for outstanding penalty and interest.

If you are a resident and your spouse is a part-year resident or nonresident and you file a joint federal income tax return, you may not be eligible to file a joint Form CT-1040EZ. See *Special Rules for Married Individuals* on Page 9.

What Is Connecticut Adjusted Gross Income

For the purpose of completing **Form CT-1040EZ**, Connecticut adjusted gross income is your federal adjusted gross income as reported on federal Form 1040, Line 37; federal Form 1040A, Line 21; or federal Form 1040EZ, Line 4; minus any taxable refund of state and local income taxes reported on federal Form 1040, Line 10.

Modifications to Federal Adjusted Gross Income

If you have any of the following modifications, you **must** file **Form CT-1040**:

Additions

- Interest on state and local government obligations other than Connecticut;
- Exempt-interest dividends from a mutual fund derived from state or municipal government obligations other than Connecticut;
- Taxable amount of lump-sum distributions from qualified plans not included in federal adjusted gross income;
- Beneficiary's share of Connecticut fiduciary adjustment;
- Loss on sale of Connecticut state and local government bonds;
- Treaty income for nonresident aliens reported on federal Form 1040NR-EZ or Form 1040NR; or
- Loss or deduction of an enrolled member of the Mashantucket Pequot Tribe who resides in Indian country of the tribe or any loss or deduction of an enrolled member of the Mohegan Tribe who resides in Indian country of the tribe where the loss or deduction is derived from or connected with Indian country of the tribe.

Subtractions

- Social Security benefit adjustment;
- Interest on U.S. government obligations;
- Exempt dividends from certain qualifying mutual funds derived from U.S. government obligations;
- Tier 1 and Tier 2 railroad retirement benefits and supplemental annuities;
- Special depreciation allowance for qualified property placed in service during the preceding year;
- Beneficiary's share of Connecticut fiduciary adjustment;
- Gain on sale of Connecticut state and local government bonds;
- Distributions to a designated beneficiary from the Connecticut Higher Education Trust Fund (CHET);
- Interest earned on funds deposited in a Connecticut individual development account to the extent included in federal adjusted gross income; or
- Income or gain of an enrolled member of the Mashantucket Pequot Tribe who resides in Indian country of the tribe or any income or gain of an enrolled member of the Mohegan Tribe who resides in Indian country of the tribe where the income or gain is derived from or connected with Indian country of the tribe.

Taxable Year and Method of Accounting

You must use the same taxable year for Connecticut income tax purposes that you use for federal income tax purposes. Most individuals use the calendar year as their taxable year for federal income tax purposes. However, if the calendar year is not your taxable year for federal income tax purposes, references in this booklet to 2005 are references to your taxable year beginning during 2005.

You must use the same method of accounting for Connecticut income tax purposes that you use for federal income tax purposes.

If your taxable year or method of accounting is changed for federal income tax purposes, the same change must be made for Connecticut income tax purposes.

When to File

Your Connecticut income tax return is due on or before April 15, 2006. If you are not a calendar year filer, your return is due on or before the fifteenth day of the fourth month following the close of your taxable year. If the due date falls on a Saturday, Sunday, or legal holiday, the next business day is the due date.

Your return will meet the timely filed and timely payment rules if the U.S. Postal Service cancellation date, or the date recorded or marked by a designated private delivery service (PDS) using a designated type of service, is on or before the due date. Not all services provided by these designated PDSs qualify.

The following are the designated PDSs and designated types of service at the time of publication:

DHL Express DHL Same I DHL Next D DHL Next D DHL Next D DHL Next D DHL 2nd D	Day Service yay 10:30 a.m. Day 12:00 p.m. Day 3:00 p.m.
Federal Express (FedEx) • FedEx Priority Overnight • FedEx Standard Overnight • FedEx 2Day • FedEx International Priority • FedEx International First	United Parcel Service (UPS) • UPS Next Day Air • UPS Next Day Air Saver • UPS 2nd Day Air • UPS 2nd Day Air A.M. • UPS Worldwide Express Plus • UPS Worldwide Express

This list is subject to change. See **Policy Statement 2005(4)**, *Designated Private Delivery Services and Designated Types of Service*.

If **Form CT-1040EZ** is filed late or all the tax due is not paid with the return, see *Interest and Penalties* on Page 16 to determine if interest and penalty apply.

Extension Requests

You may be eligible for a six-month extension of time to file your return See *Extension of Time to File* on Page 14.

You may be eligible for a six-month extension of time to pay the tax due if you file **Form CT-1127**, *Application for Extension of Time for Payment of Income Tax*, and show that paying the tax by the due date will cause undue hardship. See *Extension of Time to Pay* on Page 15.

Where to File

For **refunds** and **all other tax forms without payment** enclosed, use the mailing label with this address and mail your return to:

Department of Revenue Services PO Box 150420 Hartford CT 06115-0420

For **all tax forms with payment** enclosed, use the mailing label with this address and mail your return with payment to:

Department of Revenue Services PO Box 150440 Hartford CT 06115-0440

Completing Form CT-1040EZ

Page 14.

Before you begin, gather all your records including your federal W-2s (Wages), W-2Gs (Winnings), 1099-Rs (Pensions), and other 1099 forms. Use this information to complete your federal income tax return. The information on your federal return is needed to complete your Connecticut return.

1 Taxpayer Information

Social Security Number

The preprinted label **does not** include your Social Security Number (SSN). Therefore, you **must** write your SSN in the space provided above your name. If you file a joint return, enter your SSN and your spouse's SSN in the order they appear on your federal return. If you are a nonresident alien and do not have an SSN, enter your Individual Taxpayer Identification Number (ITIN) in the space provided above your name. Nonresident aliens who have applied for an ITIN from the Internal Revenue Service by filing form W-7

vour filing status must match your federal income tax filing status for this year. If you are not certain of your filing status for 2005, consult the information in your federal income tax booklet or call the IRS at 1-800-829-1040.

Filing Status

If your filing status is qualifying widow(er) with dependent child on federal Form 1040 or 1040A, check the box on **Form CT-1040EZ** for "Married filing jointly or Qualifying widow(er) with dependent child." **Do not** enter your deceased spouses's name or SSN in the spaces provided for spouse's name and spouse's SSN.

but have not received the ITIN before filing their Connecticut tax

return should attached a copy of the federal Form W-7 and write

"ITIN applied for/W-7 attached" in the SSN box on the Connecticut

return. If the taxpayer is deceased, see Deceased Taxpayers on

Check the appropriate box to indicate your filing status. Generally,

Special Rules for Married Individuals

When one spouse is a Connecticut **resident** or a **nonresident** and the other spouse is a **part-year resident**, **each** spouse who is required to file a Connecticut income tax return **must** file as married filing separately.

When one spouse is a Connecticut **resident** and the other is a **nonresident**, **each** spouse who is required to file a Connecticut income tax return **must** file as married filing separately **unless**:

- They file jointly for federal income tax purposes; and
- They elect to be treated as if both were Connecticut residents for the entire taxable year.

When one spouse is a **nonresident alien** and the other is a **citizen** or **resident** of the United States, **each** spouse who is required to file a Connecticut income tax return **must** file as married filing separately unless:

- An election is made by the nonresident alien and his or her spouse to file a joint federal income tax return;
- A married filing joint return is filed for federal income tax purposes; **and**
- The spouses are otherwise required or permitted to file a joint Connecticut income tax return.

The election to file a joint return means the joint federal adjusted gross income **must** be used on **Form CT-1040EZ**, Line 1. It also means the spouse who would not otherwise be required to file is now jointly and severally liable for any tax liability associated with the filing of the Connecticut income tax return.

If you are filing a joint federal return with your spouse but are required to file a separate Connecticut return, each of you will have to recompute your federal adjusted gross income as if you were each filing as married filing separately for federal income tax purposes. Enter on Form CT-1040EZ, Line 1, your income as recalculated.

Name and Address

Be sure the information on the label is correct. Do not use this label if any of the information is incorrect. Print or type the correct information in the name and address spaces on your return. If there is no preprinted label, print or type the information requested in the spaces provided at the top of **Form CT-1040EZ**.

If your return is being completed by someone else, take your booklet to your tax preparer so that the preparer can attach the label to your return.

Rounding Off to Whole Dollars

You must round off cents to the nearest whole dollar on your return and schedules. Round down to the next lowest dollar all amounts that include 1 through 49 cents. Round up to the next highest dollar all amounts that include 50 through 99 cents. However, if you need to add two or more amounts to compute the amount to enter on a line, include cents and round off **only** the total.

Example: Add two amounts (\$1.29 + \$3.21) to compute the total (\$4.50) to enter on a line. \$4.50 is rounded to \$5.00 and entered on the line.

If you do not round to whole dollars, DRS will disregard the cents.

2 Calculate Your Tax

Line 1 - Federal Adjusted Gross Income

Enter your federal adjusted gross income from your 2005 federal income tax return. This is the amount reported on federal Form 1040, Line 37; federal Form 1040A, Line 21; or federal Form 1040EZ, Line 4.

Line 2 - Refunds of State and Local Income Taxes

Enter the amount of taxable refunds of state and local income taxes you reported on your federal Form 1040, Line 10. If Line 10 of your federal Form 1040 is blank, or if you filed federal Form 1040A or federal Form 1040EZ, enter "0."

Line 3 - Connecticut Adjusted Gross Income

Subtract Line 2 from Line 1 and enter the result on Line 3. This is your Connecticut adjusted gross income.

Line 4 - Income Tax

If the amount on Line 3 is: \$12,000 or less for married filing separate individuals; \$12,625 or less for single individuals; \$19,000 or less for head of household individuals; or \$24,000 or less for married filing joint individuals, enter "0" on Line 4 and Line 6. You do not owe any income tax. Otherwise, calculate your tax using one of the following methods:

Tax Tables - If your Connecticut adjusted gross income is less than or equal to \$102,000, you may use the *Tax Tables* on Page 21 to find your tax. Be sure to use the correct column in the *Tax Tables*. After you have found the correct tax, enter that amount on Line 4.

Tax Calculation Schedule - You **must** use the *Tax Calculation Schedule* to figure your tax if your Connecticut adjusted gross income is more than \$102,000. You may also use the *Tax Calculation Schedule* if your Connecticut adjusted gross income is less than or equal to \$102,000. This schedule is found at the end of the tax tables or use the Income Tax Calculator on the DRS Web site at **www.ct.gov/DRS**

Line 5 - Credit for Property Taxes Paid on Your Primary Residence or Motor Vehicle, or Both

If the amount on Line 4 is zero, skip Line 5 and go to Line 6. Otherwise, you **must** complete *Schedule 1EZ* on Page 3 of **Form CT-1040EZ** to be allowed this credit. Enter the amount from Line 27 on Line 5. Be certain to include all of the requested information or your credit may be denied. See *Schedule 1EZ* - *Credit for Property Taxes Paid on Your Primary Residence or Motor Vehicle, or Both* on Page 12.

The credit is limited to the lesser of \$350 or the amount of qualifying property taxes paid. The maximum property tax credit allowed is **\$350** per return regardless of filing status. See *Property Tax Credit Limitation Table* on the inside back cover of this booklet. **This credit may be used to offset your 2005 income tax only. You may not carry this credit forward and it is not refundable.**

Line 6 - Connecticut Income Tax

Subtract Line 5 from Line 4. Enter the result on Line 6. If less than zero, enter "0."

Line 7 - Individual Use Tax

Complete *Schedule 2EZ* on Page 3 of **Form CT-1040EZ**. See *Schedule 2EZ - Individual Use Tax* on Page 13. Enter on Line 7 the total use tax due as reported on *Schedule 2EZ*, Line 28. You **must** enter "0" if no Connecticut use tax is due; otherwise you will not have filed a use tax return.

Line 8 - Total Tax

Add Line 6 and Line 7. Enter the total on Line 8.

3 Payments


Line 10 - Connecticut Tax Withheld

For each federal Form W-2, W-2G,or 1099, where Connecticut income tax was withheld, enter the following on Lines 10a through 10g:

Column A: Enter the Employer Identification Number.

Column B: Enter the amount of Connecticut wages, tips, etc.

Column C: Enter the amount of Connecticut income tax withheld. Do **not** include tax withheld for other states or federal income tax withholding.



You must complete all columns or your Connecticut withholding will be disallowed.

If you have **more than seven** federal Forms W-2, W-2G, or 1099 showing Connecticut income tax withheld, you must complete **Supplemental Schedule CT-1040WH**, *Connecticut Income Tax Withholding* (located in booklet). Enter on Supplemental Schedule CT-1040WH only Connecticut income tax withholding amounts not previously reported on **Form CT-1040EZ**. Enter the total from Supplemental Schedule CT-1040WH, Line 3, on the last line of Column C, Line 10h.

Add all entries in Column C (including the additional amount from Supplemental Schedule CT-1040WH) and enter the total Connecticut income tax withheld on Line 10.

Do not send copies of W-2, W-2G, and 1099 forms. Keep these forms for your records. They may be requested by DRS at a later date.

When filing Form CT-8379, Nonobligated Spouse Claim, attach all W-2 and 1099 forms showing Connecticut income tax withheld.

Line 11 - All 2005 Estimated Tax Payments

Enter on Line 11 the total of all Connecticut estimated tax payments, advance tax payments, and any overpayments of Connecticut income tax applied from a prior year. Be sure to include any 2005 estimated payments made in 2006. **Do not** include any refunds received.

Line 12 - Payments Made With Form CT-1040 EXT

If you filed **Form CT-1040 EXT**, *Application for Extension of Time to File*, enter on Line 12 the amount you paid with that form.

Line 13 - Total Payments

Add Lines 10, 11, and 12. Enter the total on Line 13. This represents the total of all Connecticut tax payments made.

4 Refund

Line 14 - Overpayment

If Line 13 is greater than Line 9, subtract Line 9 from Line 13 and enter the result on Line 14. To properly allocate your overpayment, go to Lines 15, 16, and 17.

Line 15 - Amount of Line 14 You Want Applied to Your 2006 Estimated Tax

Enter the amount of your 2005 overpayment you want applied to your 2006 estimated Connecticut income tax. It will be treated as estimated tax paid on April 15, 2006, if your return is filed on time or if you filed a timely request for extension and your return is filed within the extension period. Payments received after April 15, 2006, will be applied as of the date of receipt. **Your request to apply this amount to your 2006 estimated income tax is irrevocable**.

Line 16 - Total Contributions to Designated Charities

You may make a contribution on this return only if you are entitled to a refund. Your contribution is limited to your refund amount. Complete *Schedule 3EZ* on Page 3 of Form CT-1040EZ. Enter on Line 16 the total contributions as reported on *Schedule 3EZ*, Line 29. **Your contribution is irrevocable.** You may also make direct contributions by following the instructions on Page 17.

Line 17 - Refund

Subtract the total of Line 15 and Line 16 from Line 14. Enter the result on Line 17. This is your refund. Be sure to affix the **refund label** to the envelope when mailing your return.

Get your refund faster by choosing **direct deposit**. Complete Lines 17a, 17b, and 17c to have your refund directly deposited into your checking or savings account.

Enter your nine-digit bank routing number and your bank account number in Lines 17b and 17c. Your bank routing number is the first nine-digit number printed on your check or savings withdrawal slip. Your bank account number generally follows the bank routing number. Do not include the check number as part of your account number. Bank account numbers can be up to 17 digits and must be numeric.

If any of the bank information you supply for direct deposit does not match, a paper check will automatically be issued to you. Some financial institutions do not allow a joint refund to be deposited into an individual account.

Your overpayment is applied in the following order: penalty and interest you owe; amounts designated by you to be applied to your 2006 estimated tax; other taxes you may owe DRS; debts to other Connecticut state agencies; federal taxes you may owe the IRS; and the charitable contributions you designate. Any remaining balance is refunded to you.

5 Amount Due

Line 18 - Total Amount Due

If Line 9 is more than Line 13, subtract Line 13 from Line 9. This is the total amount of tax you owe. Pay the amount in full with your return. If the amount you owe is \$1,000 or more, you may be subject to interest on the underpayment of estimated income tax. See *Filing Form CT-2210* on Page 16.

Payment Options

If you filed a 2004 Connecticut income tax return, you may elect to pay your 2005 Connecticut income tax liability using your American Express[®] card, Discover[®] card, MasterCard[®] card, or VISA[®] card. A convenience fee will be charged by the credit card service provider. The fee is 2.5% of your total tax payment. You will be informed of the amount of the fee and you may elect to cancel the transaction. At the end of the transaction, you will be given a confirmation number for your records.

To Pay by Credit Card

- Call Official Payments Corporation toll-free at **1-800-2PAY-TAX** (1-800-272-9829). You will be asked to enter the Connecticut Jurisdiction Code: 1777; or
- Visit: www.officialpayments.com and select Payment Center.

Your payment will be effective on the date you make the charge.

To Pay by Mail

Make your check or money order payable to **Commissioner of Revenue Services**. To ensure proper posting of your payment, write "2005 Form CT-1040EZ" and your SSN(s) (optional) on the front of your check or money order in the lower left corner. Be sure to sign your check and paper clip it to the front of your return. **Do not send cash.** DRS may submit your check to your bank electronically.

Failure to file or **failure to pay** the proper amount of tax when due **will result in penalty and interest charges**. It is to your advantage to file when your return is due whether or not you are able to make full payment.

6 Sign Your Return

After completing your **Form CT-1040EZ**, sign your name and write the date you signed the return. Your spouse must also sign and enter the date if this is a joint return. The signature line is located on Page 2 of Form CT-1040EZ.

If you file a joint return, you **must** review the information with your spouse. When you and your spouse sign the return, you become jointly and severally responsible for paying the full amount of tax, interest, and penalties due.

Paid Preparer Signature

Anyone you pay to prepare your return must sign and date it. Paid preparers must also enter their Social Security Number (SSN) or Preparer Tax Identification Number (PTIN), and their firm's Federal Employer Identification Number (FEIN) in the spaces provided.

Third Party Designee

If you wish to authorize DRS to contact a friend, family member, or any other person to discuss your 2005 tax return, enter the designee's name, telephone number, and any five numbers the designee chooses as his or her personal identification number (PIN). If you want to authorize DRS to contact the paid preparer who signed your return, enter "Preparer" in the space for the designee's name. You do not have to provide the other information requested.

If you enter a designee's name, you and your spouse (if filing a joint return) are authorizing DRS to call the designee to answer any questions that may arise during the processing of your return. You are also authorizing the designee to:

- Give DRS any information missing from your return;
- Call DRS for information about the processing of your return or the status of your refund or payment; **and**
- Respond to certain DRS notices you have shared with the designee about math errors, offsets, and return preparation. The notices will not be sent to the designee.

Once DRS completes processing the return, the authorization ends. The authorization cannot be revoked. However, the authorization will automatically end no later than the due date (without regard to extensions) for filing your 2006 tax return. This is April 15, 2007, for most taxpayers.

Selecting a designee does not replace a power of attorney and will not authorize the designee to receive refund checks, bind you to anything (including additional tax liabilities), or represent you before DRS. To authorize another individual to represent you or act on your behalf, you must complete **Form LGL-001**, *Power of Attorney*.

Attach Your Label

Remove the preprinted peel-off label on the back cover of this booklet and place it over the name and address spaces of your return. The preprinted label **does not** include your SSN(s). Therefore, you **must** write your SSN(s) in the spaces provided above your name(s). Do not place the label over your SSN(s).

Order of Attachments

Paper clip your check or money order in payment of the tax due to the **front** of the income tax form in the appropriate area marked "**Clip check or money order here**."

In addition, if you must file any of the following forms, attach the form(s) to the **front** of your income tax return in the following order:

- Form CT-19IT, Title 19 Status Release Form
- Form CT-1127, Application for Extension of Time for Payment of Income Tax
- Form CT-8379, *Nonobligated Spouse Claim* (with copies of W-2s)

Attach other required forms and schedules (including **Supplemental Schedule CT-1040WH**, *Connecticut Income Tax Withholding*) to the **back** of your return or as directed on the form.

Filing Your Return

Keep a copy of this return and all attachments for your records. You may need information from it when you file next year's return, make estimated tax payments, or respond to a question from DRS. Attach to this return any required schedules and forms. Do **not** attach copies of your federal income tax return or federal schedules.

- 1. Remove both labels from the envelope flap along the perforation.
- 2. Choose the correct label for your return, moisten and place it on the return envelope.
- 3. Affix the correct postage to the envelope.

Do **not** use these mailing labels to send other correspondence to DRS. Using these labels for other purposes will delay our response to you.

Schedule 1EZ - Credit for Property Taxes Paid on Your Primary Residence or Motor Vehicle, or Both

Connecticut residents **must** complete *Schedule 1EZ* to determine the amount of credit (if any) that may be taken against a Connecticut income tax liability. The credit is for property taxes paid during 2005 to a Connecticut political subdivision on a primary residence or privately owned or leased motor vehicle, or both. If you entered zero on **Form CT-1040EZ**, Line 4, **do not** complete this schedule.

See Informational Publication 2005(10), *Q &A: Income Tax Credit* for Property Taxes Paid to a Connecticut Political Subdivision.

Which Property Tax Bills Qualify

You may take credit against your 2005 Connecticut income tax liability for property tax payments you made on your primary residence and privately owned or leased motor vehicle to a Connecticut political subdivision. Generally, property tax bills due and paid during 2005 qualify for this credit. This includes any installment payments you made during 2005 that were due in 2005 and any installments you prepaid during 2005 that were due in 2006. Supplemental property tax bills due during 2005 or 2006 also qualify if paid during 2005. However, the late payment of any property tax bills or the payment of any interest, fees, or charges related to the property tax bill do not qualify for the credit.

A husband and wife who file a joint Connecticut income tax return may consider property tax bills for which the husband or wife, or both, are liable.

You may take credit for a leased motor vehicle if you had a written lease agreement for a term of more than one year and the property tax became due and was paid during 2005 (either by the leasing company or by you). Refer to your January 2006 billing statement from the leasing company to determine the amount of property taxes that may be eligible for the credit. Your statement will either indicate the amount of property taxes paid on your leased motor vehicle or provide you with a toll-free number you may call to obtain the necessary information. If you do not receive a billing statement in January 2006, contact your leasing company for the appropriate property tax information.

Example 1: Ernie received a property tax bill for a motor vehicle listed on his town's October 1, 2003, grand list. The bill was payable in two installments: July 1, 2004, and January 1, 2005. If Ernie paid the January 1, 2005, installment during 2005, he would be eligible to claim it on his 2005 income tax return, but if he prepaid it during 2004, he would not be eligible to take credit for it on his 2005 return, but he may have been eligible to take credit for it on his 2004 return.

Example 2: Isabelle received a property tax bill for a motor vehicle listed on her town's October 1, 2004, grand list. The bill was payable in two installments: July 1, 2005, and January 1, 2006. Isabelle is eligible to take credit for both installments on her 2005 income tax return, if she paid both installments during 2005. If Isabelle waited until January 1, 2006, to pay her second installment, she would not be eligible to take credit on her 2005 return for this installment, but she may be eligible to take credit for it on her 2006 return.

Maximum Credit Allowed

The **maximum** credit allowed for 2005 (on your primary residence and motor vehicle) is **\$350** per return regardless of filing status. The maximum property tax credit cannot exceed the amount of qualifying property taxes paid or the amount of tax entered on Form CT-1040EZ, Line 4, and is phased out depending upon a taxpayer's adjusted gross income. To be allowed this credit, you must complete *Schedule 1EZ* in its entirety.

Motor Vehicle Credit Restrictions

The number of motor vehicles eligible for this credit depends on your filing status as shown on the front of your Connecticut income tax return. Any individual whose filing status is single, married filing separately, or head of household is limited to the property tax paid on **one** motor vehicle even if the individual sells a motor vehicle and purchases a replacement motor vehicle during the taxable year and only owns one motor vehicle at any time during the taxable year. Individuals whose filing status is married filing jointly are limited to the property taxes paid on **two** motor vehicles.

Schedule 1EZ – Line Instructions

Name of Connecticut Tax Town or District

Enter the Connecticut town or taxing district to which the qualifying property tax was paid.

Description of Property

Enter the description of the property. If a primary residence, enter the street address. If a motor vehicle, enter the year, make, and model.

Date(s) Paid

Enter the date(s) you paid qualifying property tax.

Line 19 - Primary Residence

Enter the total amount of property tax paid on your primary residence.

Line 20 - Auto 1

Enter the total amount of property tax paid on your motor vehicle.

Line 21 - Married Filing Jointly Only - Auto 2

Enter the total amount of property taxes paid on your second motor vehicle.

Line 22

Add Lines 19, 20, and 21 and enter the total.

Line 23

The maximum property tax credit allowed is \$350.

Line 24

Enter the lesser of Line 22 or Line 23.

Line 25 - Limitation

Enter "0" on Line 25 and enter amount from Line 24 on Line 27 if your:

Filing status is:	Connecticut adjusted gross income is:
Single	\$ 55,000 or less
Married Filing Jointly	/\$100,500 or less
Married Filing Separa	ately\$ 50,250 or less
Head of Household .	\$ 78,500 or less

Otherwise, go to the *Property Tax Credit Table*, on the inside back cover, or use the Property Tax Credit Calculator on the DRS Web site at **www.ct.gov/DRS** Enter the decimal amount from the *Property Tax Credit Table* on Form CT-1040EZ, Line 25.

Line 26

Multiply Line 24 by Line 25.

Line 27

Subtract Line 26 from Line 24. Enter the result here and on Form CT-1040EZ, Line 5.

Schedule 2EZ – Individual Use Tax

In general, goods or services that are purchased out-of-state and that would have been subject to the Connecticut sales tax if those goods or services had been purchased from a Connecticut retailer are subject to the Connecticut use tax. Generally, individuals who purchased goods from mail order or catalog companies and had those goods shipped to Connecticut, and individuals who purchased goods at out-of-state locations and brought those goods back into Connecticut, are subject to the Connecticut use tax if they did not pay Connecticut sales tax. Complete *Schedule 2EZ -Individual Use Tax* on Page 3 of Form CT-1040EZ, to calculate your use tax liability.

List separately any individual item with a purchase price of **\$300** or more. Although you do not need to list separately any individual item with a purchase price of **less than \$300**, the items are subject to tax and the total of the purchase price of these items should be reported. Multiply the sales and use tax rate of 6% (.06) by the purchase price of the item and enter the result. Enter the total tax for all taxable purchases on *Schedule 2EZ*, Line 28, and Form CT-1040EZ, Line 7.

See Informational Publication 2005(17), *Q&A* on the Connecticut Individual Use Tax.

If you require additional lines, you should create an identical schedule and attach it to the back of your Form CT-1040EZ.

Enter only those purchases subject to use tax that you have not previously reported on **Form OP-186**.

You must enter "0" on Line 7 of Form CT-1040EZ if no Connecticut use tax is due. If you do not make an entry on Line 7, you will not have filed a use tax return.

Line 28

Complete *Schedule 2EZ - Individual Use Tax* and enter the total use tax due on Line 28 and on Form CT-1040EZ, Line 7.

General Information

Recordkeeping

Keep a copy of your tax return, worksheets you used, and records of all items appearing on the return (such as W-2 and 1099 forms) until the statute of limitations expires for that return. Usually, this is three years from the date the return was due or filed, whichever is later. You may need this information to prepare future returns or to file amended returns.

Copies of Returns

You may request a copy of a previously-filed Connecticut income tax return from DRS by completing **Form LGL-002**, *Request for Disclosure of Tax Return or Tax Return Information*. You can usually expect your copy in three weeks.

Refund Information

If you have a touch-tone phone, you may check on the status of your refund anyime by calling **1-800-382-9463** (in-state) or **860-297-5962** (from anywhere). Be ready to provide your SSN (and your spouse's, if filing jointly) and the exact amount of the refund you requested.

If you *Telefile* or electronically file your return, you will be issued your refund in four days unless additional review is required. If you send your return by mail, you should allow eight to ten weeks before calling to check on the status of your refund. If DRS does not issue your refund on or before the ninetieth day after we receive your claim for refund, you may be entitled to interest on your overpayment at the rate of ²/₃% for each month or fraction of a month between the ninetieth day following receipt of your claim for a refund or the due date of your return, whichever is later, and the date of notice your refund is due.

Claiming a Refund for a Deceased Taxpayer

If you are a surviving spouse filing jointly with your deceased spouse, you may claim a refund on the jointly-filed return. If you are a court-appointed representative, file the return **and** attach a copy of the certificate that shows your appointment. All other filers requesting the deceased taxpayer's refund must file the return and attach federal Form 1310, Statement of Person Claiming Refund Due a Deceased Taxpayer.

Income received by the estate of the decedent for the portion of the year after the decedent's death, and for succeeding taxable years until the estate is closed, must be reported each year on **Form CT-1041**, *Connecticut Income Tax Return for Trusts and Estates*.

Offset Against Debts

If you are due a refund but have not paid certain obligations to Connecticut state agencies or the IRS, all or part of your overpayment may be used to pay all or part of these outstanding debts or taxes. You will be advised by mail if your refund is reduced for this reason and will be given information directing you to the agency to contact if you wish to appeal. Your refund may also be reduced if you owe penalty and interest on late-filed or underpaid Connecticut income tax returns.

Nonobligated Spouse

When a joint return is filed and only one spouse owes past-due child support or a debt to any Connecticut state agency, the spouse who is not obligated may be eligible to claim a share of a joint income tax refund. A nonobligated spouse who received income in 2005 and who made Connecticut income tax payments (withholding or estimates) for the 2005 taxable year may be eligible to claim his or her share of any refund if:

- A joint Connecticut tax return was filed for 2005; and
- An overpayment of tax was made.

If you are a nonobligated spouse, you may claim your share of a joint refund by filing **Form CT-8379**, *Nonobligated Spouse Claim*.

When filing Form CT-8379, attach all W-2 and 1099 forms showing Connecticut income tax withheld. Remember to check the box on the front of your Connecticut income tax return and attach Form CT-8379 to the front of your return.

Do **not** use Form CT-8379 to claim your share of a Connecticut refund that was applied to federal taxes you owe to the IRS. You must contact the IRS Office of the Local Taxpayer Advocate in Hartford, Connecticut, at 860-756-4555.

Title 19 Recipients

Title 19 recipients must file a Connecticut income tax return if the requirements for *Who Must File a Connecticut Resident Return* are met.

However, if you do not have funds to pay your Connecticut income tax, complete **Form CT-19IT**, *Title 19 Status Release*, and attach it to the **front** of your Connecticut income tax return if the following two conditions apply:

- You were a Title 19 recipient; and
- Medicaid assisted in the payment of your long-term care in a nursing or convalescent home.

By completing this form, you authorize DRS to verify your Title 19 status for 2005 with the Department of Social Services.

Special Information for Nonresident Aliens

A nonresident alien must file a Connecticut income tax return if the requirements of *Who Must File a Connecticut Resident Return* are met. In determining whether the gross income test is met, the nonresident alien must take into account any income not subject to federal income tax under an income tax treaty between the United States and the country of which the nonresident alien is a citizen or resident. Income tax treaty provisions are disregarded for Connecticut income tax purposes. Any treaty income reported on federal Form 1040NR or Form 1040NR-EZ and not subject to federal income tax must be added to the nonresident alien's federal adjusted gross income. See Form CT-1040, Schedule 1, Line 38, or Form CT-1040NR/PY, Schedule 1, Line 40.

If the nonresident alien does not have and is not eligible for an SSN, he or she must obtain an Individual Taxpayer Identification Number (ITIN) from the IRS and enter it in the space provided for an SSN.

A married nonresident alien may not file a joint Connecticut income tax return unless the nonresident alien is married to a citizen or resident of the U.S. and they have made an election to file a joint federal income tax return and, in fact, file a joint federal income tax return. Any married individual filing federal Form 1040NR or federal Form 1040NR-EZ is not eligible to file a joint federal income tax return or a joint Connecticut income tax return and must file as a married individual filing separately.

Deceased Taxpayers

An executor, administrator, or surviving spouse must file a Connecticut income tax return, for that portion of the year before the taxpayer's death, for a taxpayer who died during the year if the requirements for *Who Must File a Connecticut Resident Return* are met. The executor, administrator, or surviving spouse must check the box next to the deceased taxpayer's SSN on the front page of the return. The person filing the return must sign for the deceased taxpayer on the signature line and indicate the date of death.

A surviving spouse may file a joint return if the surviving spouse filed a joint federal income tax return. Write "**Filing as surviving spouse**" in the deceased spouse's signature line on the return. If both spouses died in 2005, their legal representative must file a final return. The Connecticut and federal filing status must be the same.

Relief From Joint Liability

In general, if you and your spouse file a joint income tax return, you are both responsible for paying the full amount of tax, interest, and penalties due on your joint return. However, in very limited, specific cases, relief may be granted if you believe all or any part of the amount due should be paid only by your spouse. You may request consideration by filing **Form CT-8857**, *Request for Innocent Spouse Relief (And Separation of Liability and Equitable Relief).* See **Special Notice 99(15)**, *Innocent Spouse Relief, Separation of Liability, and Equitable Relief.*

Extension of Time to File

To request an extension of time to file your return, you must file **Form CT-1040 EXT**, *Application for Extension of Time to File Connecticut Income Tax Return for Individuals*, and pay all the tax you expect to owe on or before the due date. Visit **www.ct.gov/DRS** to file your extension over the Internet. If you pay your expected 2005 Connecticut income tax due by credit card, you do not need to file Form CT-1040 EXT. See Form CT-1040 EXT included in this booklet.

Form CT-1040 EXT extends only the time to file your return; it does not extend the time to pay your tax due. See *Interest and Penalties* on Page 16 if you do not pay all the tax due with your extension request.

If you **do not expect to owe** additional Connecticut income tax for the 2005 taxable year, after taking into account any Connecticut income tax withheld from your wages or any estimated Connecticut income tax payments you have made, or both, and you have requested an extension of time to file your 2005 federal income tax return, you are **not required** to file Form CT-1040 EXT. Keep a copy of your federal Form 4868 for your records.

U.S. Citizens Living Abroad

If you are a U.S. citizen or resident living outside the United States and Puerto Rico, or if you are in the armed forces of the United States serving outside the United States and Puerto Rico, and are unable to file a Connecticut income tax return on time, you must file **Form CT-1040 EXT**. You must also pay the amount of tax due on or before the original due date of the return. Include with Form CT-1040 EXT a statement that you are a U.S. citizen or resident living outside the United States and Puerto Rico, or in the armed forces of the United States serving outside the United States and Puerto Rico, and that you qualify for a federal automatic extension. If your application is approved, the due date will be extended for six months. If you are still unable to file your return and you were granted an additional extension of time to file for federal purposes, you may file your Connecticut return using the federal extension due date. A copy of the federal Form 2350 approval notice must be attached to the front of your Connecticut return.

Extension of Time to Pay

You may request a six-month extension of time to pay the tax by filing **Form CT-1127**, *Application for Extension of Time for Payment of Income Tax*, on or before the due date of the original return.

Attach Form CT-1127 to the front of **Form CT-1040EZ** or **Form CT-1040 EXT** and send it on or before the due date. As evidence of the need for extension, you must attach:

- An explanation of why you cannot borrow money to pay the tax due;
- A statement of your assets and liabilities; and
- An itemized list of your receipts and disbursements for the preceding three months.

If an extension of time to pay is granted and you pay all the tax due in full by the end of the extension period, a penalty will not be imposed. However, interest will accrue on any unpaid tax from the original due date. You should make payments as soon as possible to reduce the interest you would otherwise owe. To ensure proper posting of your payment, write "**2005 Form CT-1040EZ**" and your SSN(s) (optional) on the front of your check or money order. Mail payments to:

Department of Revenue Services Accounts Receivable Unit PO Box 5088 Hartford CT 06102-5088

Estimated Tax Payments

You must make estimated income tax payments if your Connecticut income tax (after tax credits) minus Connecticut tax withheld is \$1,000 or more, and you expect your Connecticut income tax withheld to be less than your required annual payment for the 2006 taxable year.

Your required annual payment for the 2006 taxable year is the lesser of:

- 90% of the income tax shown on your 2006 Connecticut income tax return; or
- 100% of the income tax shown on your 2005 Connecticut income tax return if you filed a 2005 Connecticut income tax return that covered a 12-month period.

You do not have to make estimated income tax payments if:

- You were a Connecticut resident during the 2005 taxable year and you did not file a 2005 income tax return because you had no Connecticut income tax liability; **or**
- You were a nonresident or part-year resident with Connecticut source income during the 2005 taxable year and you did not file a 2005 income tax return because you had no Connecticut income tax liability.

If you were a nonresident or part-year resident and you did **not** have Connecticut source income during the 2005 taxable year, you **must** use 90% of the income tax shown on your 2006 Connecticut income tax return as your required annual payment.

Annualized Income Installment Method

If your income varies throughout the year, you may be able to reduce or eliminate the amount of your estimated tax payment for one or more periods by using the annualized income installment method. See **Informational Publication 2005(27)**, *A Guide to Calculating Your Annualized Estimated Income Tax Installments and Worksheet CT-1040 AES*.

Filing Form CT-1040ES

Use **Form CT-1040ES**, *Estimated Connecticut Income Tax Payment Coupon for Individuals*, to make estimated Connecticut income tax payments for 2006. If you made estimated tax payments in 2005, you will automatically receive coupons for the 2006 taxable year in mid-January. They will be preprinted with your name, address, and SSN. To ensure your payments are properly credited, use the preprinted coupons.

If you did not make estimated tax payments in 2005, use Form CT-1040ES, included in this booklet, to make your first estimated income tax payment. If you file this form, additional preprinted coupons will be mailed to you or you may visit the DRS Web site for additional forms.

You may pay your 2006 estimated Connecticut income tax payments by credit card. See Form CT-1040ES, included in this booklet.

2006 Estimated Tax Due Dates Due dates of installments and the amount of required payments for 2006 calendar year taxpayers are:		
April 15, 2006	25% of your required annual payment	
June 15, 2006	25% of your required annual payment (A total of 50% of your required annual payment should be paid by this date.)	
September 15, 2006 25% of your required annual payment (A total of 75% of your required annual pay should be paid by this date.)		
January 15, 2007	25% of your required annual payment (A total of 100% of your required annual payment should be paid by this date.)	
	mely filed if received on or before the due date, or if the date shown by the U.S. Postal Service	

cancellation mark is on or before the due date. Taxpayers who report on other than a calendar year basis should use their federal estimated tax installment due dates. If the due date falls on a Saturday, Sunday, or legal holiday, the next business day is the due date.

To avoid making estimated tax payments, you may request that your employer withhold additional amounts from your wages to cover the taxes on other income. You can make this change by giving your employer a revised **Form CT-W4**, *Employee's Withholding Certificate*. For help in determining the correct amount of Connecticut withholding to be withheld from your wage income, see **Informational Publication 2006(7)**, *Is My Connecticut Withholding Correct*?

Special Rules for Farmers and Fishermen

If you are a farmer or fisherman (as defined in I.R.C. §6654(i)(2)) who is required to make estimated income tax payments, you must make **one** payment. Your payment is due on or before January 15, 2007, for the 2006 taxable year. The required installment is the lesser of $66^{2}/_{3\%}$ of the income tax shown on your 2006 Connecticut income tax return or 100% of the income tax shown on your 2005 Connecticut income tax return.

A farmer or fisherman who files a 2006 Connecticut income tax return on or before March 1, 2007, and pays in full the amount computed on the return as payable on or before that date, will not be charged interest for underpayment of estimated tax.

Farmers or fishermen who use these special rules **must** complete and attach **Form CT-2210**, *Underpayment of Estimated Tax by Individuals, Trusts, and Estates*, to their Connecticut income tax return to avoid being billed for interest on the underpayment of estimated income tax. Be sure to check Form CT-2210, Part I, Box D, and the box for Form CT-2210 on the front of **Form CT-1040**. See **Informational Publication 2005(12)**, *Farmer's Guide to Sales and Use Taxes, Motor Vehicle Fuels Tax, Estimated Income Tax, and Withholding Tax*.

Interest on Underpayment of Estimated Tax

You may be charged interest if you did not pay enough tax through withholding or estimated payments, or both, by any installment due date. This is true even if you are due a refund when you file your tax return. Interest is calculated separately for each installment. Therefore, you may owe interest for an earlier installment even if you paid enough tax later to make up the underpayment. Interest at 1% (.01) per month or fraction of a month will be added to the tax due until the **earlier of** April 15, 2006, or the date on which the underpayment is paid.

A taxpayer who files a 2005 Connecticut income tax return on or before January 31, 2006, and pays in full the amount computed on the return as payable on or before that date, will not be charged interest for failing to make the estimated payment due January 15, 2006.

A farmer or fisherman (as defined in I.R.C. 6654(i)(2)) who is required to make estimated income tax payments will not be charged interest for failing to make the estimated payment due January 15, 2006, if he or she files a 2005 Connecticut income tax return on or before March 1, 2006, and pays in full the amount computed on the return as payable on or before that date.

Filing Form CT-2210

You may be charged interest if your 2005 Connecticut income tax (after tax credits) minus Connecticut tax withheld, is \$1,000 or more. Use **Form CT-2210** to calculate interest on the underpayment of estimated tax. Form CT-2210 and detailed instructions are available from DRS. However, this is a complex form and you may prefer to have DRS calculate the interest. If so, do not file Form CT-2210 and DRS will send you a bill.

You may **not** file **Form CT-1040EZ** if you want to pay the interest calculated on Form CT-2210 with your income tax return. Instead, you must file **Form CT-1040**.

Interest and Penalties

In general, interest and penalty apply to any portion of the tax not paid on or before the original due date of the return.

Interest

If you do not pay the tax when due, you will owe interest at 1% (.01) per month or fraction of a month until the tax is paid in full.

If you did not pay enough tax through withholding or estimated payments, or both, by any installment due date, you may be charged interest. This is true even if you are due a refund when you file your tax return. See *Interest on Underpayment of Estimated Tax* on this page.

Interest on underpayment or late payment of tax cannot be waived.

Penalty for Late Payment or Late Filing

The penalty for late payment or underpayment of income or use tax is 10% (.10) of the tax due. If a request for an extension of time to file has been granted, you can avoid a penalty for failure to pay the full amount due by the original due date if you:

- Pay at least 90% (.90) of the income tax shown to be due on the return on or before the original due date of the return; **and**
- Pay the balance due with the return on or before the extended due date.

If no tax is due, DRS may impose a \$50 penalty for the late filing of any return or report that is required by law to be filed.

Penalty for Failure to File

If you do not file your return and DRS files a return for you, the penalty for failure to file is 10% (.10) of the balance due or \$50, whichever is greater. If you are required to file **Form CT-1040X** and fail to do so, a penalty may be imposed.

Waiver of Penalty

You may be able to have your penalty waived if the failure to file or pay tax on time was due to a reasonable cause and was not intentional or due to neglect. Interest **cannot** be waived. Before a penalty waiver can be granted, all tax and interest must be paid. All requests must include:

- A clear and complete written explanation;
- Your name and SSN;
- The taxable filing period;
- The name of the original form filed or billing notice received; and
- Documentation supporting your explanation.

Attach your request to the **front** of your tax return **or** mail separately with a copy of your tax return to:

Department of Revenue Services Penalty Review Committee PO Box 5089 Hartford CT 06102-5089

Other Taxes You May Owe

The information that follows is a general description of other Connecticut taxes for which you may be liable. More detailed information is available by requesting the form or publication specified. Failure to pay these taxes, if you are liable for them, may subject you to civil and criminal penalties.

Connecticut Gift Tax (Form CT-706/709)

When Connecticut taxable gifts are made during a calendar year by resident or nonresident individuals, a Connecticut gift tax return is required to be filed to report the gifts even if no Connecticut gift tax is due. Connecticut taxable gifts are those gifts that (1) are taxable gifts, for federal gift tax purposes, and (2) involve gifts of Connecticut real property; gifts of tangible personal property situated within Connecticut; or gifts of intangible personal property made by Connecticut residents. Connecticut gift tax is now due when the aggregate amount of Connecticut taxable gifts made during all calendar years beginning on or after January 1, 2005, exceeds \$2 million. The donor is liable for the tax, but if the doner does not pay the tax if may be collected from the donee. Connecticut taxable gifts are reported on, and Connecticut gift tax is paid (if due) with Form CT-706/709, Connecticut Estate and Gift Tax Return. The due date of the return is April 15, for gifts made during the preceeding calendar year. See Special Notice 2005(10), 2005 Legislation Repealing the Succession Tax and Amending the Connecticut Gift Tax and the Connecticut Estate Tax.

Connecticut Income Tax Withholding by Household Employers

Connecticut rules differ from federal rules. Household employers may not report and pay household employee withholding tax with their Connecticut income tax return. See **Informational Publication 2006(1)**, *Connecticut Circular CT - Employer's Tax Guide*.

Business Entity Tax (Form OP-424)

Conn. Gen. Stat. §12-284b provides that the business entity tax applies to each of the following entities if required to file an annual report with the Connecticut Secretary of the State:

- Any corporation which is an S corporation for federal income tax purposes;
- Any limited liability company which is, for federal income tax purpose, either treated as a partnership if it has two or more members or disregarded as an entity separate from its owner if if has a single member;
- Any limited liability partnership; and
- Any limited partnership.

See Special Notice 2002(11), *Business Entity Tax*, and Informational Publication 2003(15), *Q* & *A* on the Business Entity Tax.

Contributions to Designated Charities

Write in a whole dollar amount for each fund to which you wish to contribute on *Schedule 3EZ*, CT-1040. Add your contributions and enter the total from *Schedule 3EZ* on Form CT-1040EZ, Line 16. **Your contribution is irrevocable.**

Aids Research Education Fund	Organ Transplant Fund	Endangered Species, Natural Area Preserves, and Watchable Wildlife Fund	Breast Cancer Research and Education Fund	Safety Net Services Fund	Military Family Relief Fund
This fund assists research, education, and community service programs related to Acquired Immune Deficiency Syndrome (AIDS). The fund is administered by the Connecticut Department of Public Health.	This fund assists Connecticut residents in paying for the unmet medical and ancillary needs of organ transplant candidates and recipients. The fund is administered by the Connecticut Department of Social Services.	This fund helps preserve, protect, and manage Connecticut's endangered plants and animals, wildlife and their habitats. The fund is administered by the Connecticut Department of Environmental Protection.	This fund assists research, education, and community service programs related to breast cancer. The fund is administered by the Connecticut Department of Public Health.	This fund protects the children of families who are no longer eligible for public assistance benefits. The fund is administered by the Connecticut Department of Social Services.	This fund makes grants to the immediate family members of service members domiciled in Connecticut for essential goods and services when military services creates family financial hardship. The fund is administered by the Connecticut Military Department.
To contribute directly send to: Department of Public Health AIDS and Chronic Diseases Division MS #11APV PO Box 340308 Hartford CT 06134-0308	To contribute directly send to: Department of Social Services Accounts Receivable 25 Sigourney Street Hartford CT 06106-5003	To contribute directly send to: Department of Environmental Protection- Bureau of Administration Financial Management 79 Elm Street Hartford CT 06106-5127	To contribute directly send to: Department of Public Health Breast and Cervical Cancer Early Detection Program AIDS/Chronic Diseases MS #11 HLS PO Box 340308 Hartford CT 06134-0308	To contribute directly send to: Department of Social Services Accounts Receivable 25 Sigourney Street Hartford CT 06106-5003	To contribute directly send to: Military Department, Military Family Relief Fund Fiscal Office 360 Broad St Hartford CT 06105-3795
Make check payable to: Treasurer, State of Connecticut/AIDS Fund	Make check payable to: Commissioner of Social Services/Organ Transplant Fund	Make check payable to: DEP-Endangered Species/ Wildlife Fund	Make check payable to: Treasurer, State of Connecticut/Breast Cancer Fund	Make check payable to: Commissioner of Social Services/Safety Net Fund	Make check payable to: Treasurer, State of Connecticut/Military Family Relief Fund

Amended Returns

Use Form CT-1040X, Amended Connecticut Income Tax Return, to amend a previously-filed Connecticut income tax return. If Form CT-1040X is filed to have an overpayment of Connecticut income tax refunded or credited, it must be filed before the Connecticut statute of limitations expires. Generally, the Connecticut statute of limitations for refunding or crediting any Connecticut income tax overpayment expires three years after the due date of the return, but if a timely request for an extension of time to file a return was filed, the statute of limitations expires three years after the extended due date of the return or three years after the date of filing the return, whichever is earlier. If an amended return is not timely filed, a penalty may be imposed. Interest will also be assessed on any additional Connecticut income tax not paid on or before the due date. See *Interest and Penalties* on Page 16.

The following circumstances require the filing of Form CT-1040X:

1.	The IRS or federal courts change or correct your federal income tax return and the change or correction results in your Connecticut income tax being overpaid or underpaid.	File Form CT-1040X no later than 90 days after the final determination. If you file Form CT-1040X no later than 90 days after the final determination, any Connecticut income tax overpayment resulting from the final determination will be refunded or credited to you, even if the Connecticut statute of limitations has otherwise expired.
2.	You filed a timely amended federal income tax return and the amendment results in your Connecticut income tax being overpaid or underpaid.	File Form CT-1040X no later than 90 days after the date you filed your timely amended federal return. If you file Form CT-1040X no later than 90 days after the date of filing the timely amended federal income tax return, any Connecticut income tax overpayment resulting from filing the timely amended federal income tax return will be refunded or credited to you, even if the Connecticut statute of limitations has otherwise expired.
3.	You claimed a credit for income tax paid to a qualifying jurisdiction on your original income tax return and the tax officials or courts of the qualifying jurisdiction made a change or correction to your income tax return and the change or correction results in your Connecticut income tax being overpaid or underpaid (by increasing or decreasing the amount of your allowable credit).	File Form CT-1040X no later than 90 days after the final determination. If you file Form CT-1040X no later than 90 days after the final determination, any Connecticut income tax overpayment resulting from the final determination will be refunded or credited to you, even if the Connecticut statute of limitations has otherwise expired.
4.	You claimed a credit for income tax paid to a qualifying jurisdiction on your original income tax return and you filed a timely amended income tax return with that qualifying jurisdiction and the amendment results in your Connecticut income tax being overpaid or underpaid (by increasing or decreasing the amount of your allowable credit).	File Form CT-1040X no later than 90 days after the date you filed your amended return with the qualifying jurisdiction. If you file Form CT-1040X no later than 90 days after the final determination, any Connecticut income tax overpayment resulting from the final determination will be refunded or credited to you, even if the Connecticut statute of limitations has otherwise expired.
5.	If none of the above circumstances apply, but you made a mistake or omission on your Connecticut income tax return and the mistake or omission results in your Connecticut income tax being overpaid or underpaid.	File Form CT-1040X no later than three years after the due date of your return, or if you filed a timely request for an extension of time to file, three years after the date of filing the return, or three years after the extended due date, whichever is earlier.

Do not file Form CT-1040X for any of the following reasons:

- To have an overpayment refunded instead of applied to next year's estimated tax or to change contributions made to designated charities. The elections you made on your original return **cannot** be changed by filing Form CT-1040X.
- To amend your Connecticut income tax return for an earlier year in order to claim a credit for income tax paid on income included in your Connecticut adjusted gross income for that year and repaid in a later taxable year. File **Schedule CT-1040CRC**, *Claim of Right Credit*, with your Connecticut income tax return for the later taxable year.

Financial Disability

If you are financially disabled, as defined in I.R.C. §6511(h)(2), the time for having an overpayment of Connecticut income tax refunded or credited to you is extended for as long as you are financially disabled. You are considered financially disabled if you are unable to manage your own affairs by reason of a medically determinable physical or mental impairment that has lasted or can be expected to last for a continuous period of not less than 12 months. You are not considered financially disabled during any period that your spouse or any other person is authorized to act on your behalf in financial matters.

Property Tax Credit Table

Enter the amount from **Form CT-1040EZ**, *Schedule 1EZ - Property Tax Credit Worksheet*, Line 24, on Line 5, **if your filing status is:**

Single and your Connecticut AGI is	\$55,000 or less
Married filing jointly and your Connecticut AGI is	\$100,500 or less
Married filing separately and your Connecticut AGI is	\$50,250 or less
Head of household and your Connecticut AGI is	\$78,500 or less

Otherwise, enter the decimal amount from the **Property Tax Credit Table** below on Form CT-1040EZ, *Schedule 1EZ*, Line 25.

Use your filing status on the front of your tax return and your Connecticut AGI - Form CT-1040EZ, Line 3.

If you are si	Single ngle and your Conn	ecticut AGI is:		rried Filing Je	Dintly r Connecticut AGI is:
More <u>Than</u> \$0	Less Than <u>or Equal To</u> \$55,000	Decimal Amount 0	More <u>Than</u> \$0	Less Than <u>or Equal To</u> \$100,500	Decimal Amount 0
\$55,000 \$65,000 \$75,000 \$85,000	\$65,000 \$75,000 \$85,000 \$95,000	.10 .20 .30 .40	\$100,500 \$110,500 \$120,500 \$130,500	\$110,500 \$120,500 \$130,500 \$140,500	.10 .20 .30 .40
\$95,000 \$105,000 \$115,000 \$125,000 \$135,000	\$105,000 \$115,000 \$125,000 \$135,000 \$145,000	.50 .60 .70 .80 .90	\$140,500 \$150,500 \$160,500 \$170,500 \$180,500	\$150,500 \$160,500 \$170,500 \$180,500 \$190,500	.50 .60 .70 .80 .90
\$145,000	and up	1.00	\$190,500	and up	1.00

Married Filing Separately

If you are married filing separately and your Connecticut AGI is:

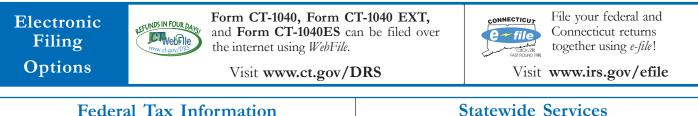
Head of Household

If you are head of household and your Connecticut AGI is:

If you are married if	ing separately and y	our connecticut? (Of 15.	If you are needed of	i nousenota una you	Connecticut / 101 lb.
More <u>Than</u>	Less Than <u>or Equal To</u>	Decimal Amount	More <u>Than</u>	Less Than or Equal To	Decimal Amount
\$0	\$50,250	0	\$0	\$78,500	0
\$50,250	\$55,250	.10	\$78,500	\$88,500	.10
\$55,250	\$60,250	.20	\$88,500	\$98,500	.20
\$60,250	\$65,250	.30	\$98,500	\$108,500	.30
\$65,250	\$70,250	.40	\$108,500	\$118,500	.40
\$70,250	\$75,250	.50	\$118,500	\$128,500	.50
\$75,250	\$80,250	.60	\$128,500	\$138,500	.60
\$80,250	\$85,250	.70	\$138,500	\$148,500	.70
\$85,250	\$90,250	.80	\$148,500	\$158,500	.80
\$90,250	\$95,250	.90	\$158,500	\$168,500	.90
\$95,250	and up	1.00	\$168,500	and up	1.00

Connecticut Tax Assistance

	For Tax I	nformation	Forms and	Publications	
Internet	www.ct.gov/DRS				
	CONN-TAX		From a touch-tone pho	ne call	
T .1.1	1-800-382-9463 (in-state)	or	1-800-382-9463 (in-state)	and select Option 2, or	
Telephone	860-297-5962 (from anyw	vhere)	860-297-4753 (from any	where)	
	TTY, TDD, and Text Telepl inquiries anytime by calling	none users only may transmit 860-297-4911.	DRS TaxFax - Call 860-29 attached to your fax machin	7-5698 from the handset ne and select from the menu.	
Write	Department of Revenue Services Taxpayer Services Division 25 Sigourney Street Hartford CT 06106-5032				
Walk-In	Location	Address		Phone*	
Offices Free personal taxpayer	Bridgeport	10 Middle Street		203-336-7890	
assistance and forms are available by visiting our	Hartford	25 Sigourney Street		860-297-5962	
offices, Monday through Friday, 8:00 a.m. to 5:00 p.m.	Norwich	2 Cliff Street		860-425-4123	
Call CONN-TAX for directions to DRS offices.	Hamden	3074 Whitney Aven	ue, Building #2	203-287-8243	
If you require special accommodations,	Waterbury	55 West Main Stree	et, Suite 100	203-805-6789	
please advise the DRS representative.	* All calls are ans	* All calls are answered at our Customer Service Center, not at the local office.			



Federal Tax Information	Statewide Services
For questions about federal taxes, contact the Internal	For information on statewide services and programs, visit
Revenue Service (IRS) at 1-800-829-1040 or visit www.irs.gov	the ConneCT Web site at www.ct.gov
To order federal tax forms, call 1-800-829-3676.	

Department of Revenue Services State of Connecticut 25 Sigourney Street Hartford CT 06106-5032



(Rev. 12/05)

Form CT-6251

2005

Connecticut Alternative Minimum Tax Return - Individuals

You must attach this form to the back of Form CT-1040 or Form CT-1040NR/PY.

Your First Name and Middle Initial	Last Name	Your Social Security Number
		ii
If a Joint Return, Spouse's First Name and Middle Initial	Last Name	Spouse's Social Security Number
		i i

Part I – Please read instructions before completing this form.

1. Federal alternative minimum taxable income (See instructions.)	1.		00
2. Additions to federal alternative minimum taxable income (See instructions.)	2.		00
3. Add Line 1 and Line 2.	3.		00
4. Subtractions from federal alternative minimum taxable income (See instructions.)	4.		00
 5. Adjusted federal alternative minimum taxable income. Subtract Line 4 from Line 3. (If you were married filing separately and Line 5 is more than \$191,000, see instructions.) 	5.		00
6. Enter \$58,000 if married filing jointly or qualifying widow(er); \$40,250 if single or head of household; or \$29,000 if married filing separately.	6.		00
7. Enter \$150,000 if married filing jointly or qualifying widow(er); \$112,500 if single or head of household; or \$75,000 if married filing separately.	7.		00
8. Subtract Line 7 from Line 5. If zero or less, enter "0" here and on Line 9.	8.		00
9. Multiply Line 8 by 25% (.25).	9.		00
10. Exemption. Subtract Line 9 from Line 6. If zero or less, enter "0." (If this form is for a child under age 14, see instructions.)	10.		00
11. Subtract Line 10 from Line 5. If zero or less, enter "0" here and on Line 23 and skip Lines 12 through 22.	11.		00
 If you completed Part III of federal Form 6251, complete Part II of this form and enter the amount from Line 43 here. However, if Lines 2 and 4 above are zero, enter the amount from federal Form 6251, Line 55, here and skip Form CT-6251, Part II. 			
All others: If Line 11 is \$175,000 or less (\$87,500 or less, if married filing separately), multiply Line 11 by 26% (.26). Otherwise, multiply Line 11 by 28% (.28) and subtract \$3,500 (\$1,750, if married filing separately) from the result.	12.		00
13. Alternative minimum tax foreign tax credit (From federal Form 6251, Line 32)	13.		00
14. Adjusted federal tentative minimum tax (Subtract Line 13 from Line 12.)	14.		00
15. Multiply Line 14 by 19% (.19).	15.		00
16. Multiply Line 5 by 5.5% (.055).	16.		00
17. Connecticut minimum tax (Enter the lesser of Line 15 or Line 16.)	17.		00
 Apportionment factor (Residents, enter 1.0000; Nonresidents and Part-Year Residents, see instructions.) 	18.	•	
19. Apportioned Connecticut minimum tax (Multiply Line 17 by Line 18.)	19.		00
20. Connecticut income tax (From Form CT-1040, Line 6, or Form CT-1040NR/PY, Line 10)	20.		00
21. Net Connecticut minimum tax (Subtract Line 20 from Line 19. If zero or less, enter "0.")	21.		00
22. Credit for alternative minimum tax paid to qualifying jurisdictions. Residents and Part-Year Residents only (From Schedule A, Line 52)	22.		00
23. Subtract Line 22 from Line 21. Enter the amount here and on Form CT-1040, Line 9, or Form CT-1040NR/PY, Line 13.	23.		00

Part II

24. Enter the amount from Line 11.			24.	00
25. Enter the amount from federal Form 6251, Line 37. (See instructions.)	25.	00		
26. Enter the amount from federal Form 6251, Line 38. (See instructions.)	26.	00		
27. Enter the amount from federal Form 6251, Line 39. (See instructions.)	27.	00		
28. Enter the smaller of Line 24 or Line 27.		l I	28.	 00
29. Subtract Line 28 from Line 24.			29.	00
 If Line 29 is \$175,000 or less (\$87,500 or less, if married filing separately), Otherwise, multiply Line 29 by 28% (.28) and subtract \$3,500 (\$1,750, if m 			30.	00
 31. Enter: \$59,400, if married filing jointly or qualifying widow(er), \$29,700, if single or married filing separately, or \$39,800, if head of household. 	31.	00		
32. Enter the amount from federal Form 6251, Line 44.	32.	00		
33. Subtract Line 32 from Line 31. If zero or less, enter "0."	33.	00		
34. Enter the smaller of Line 24 or Line 25.	34.	00		
35. Enter the smaller of Line 33 or Line 34.	35.	00		
36. Multiply Line 35 by 5% (.05).			36.	00
37. Subtract Line 35 from Line 34.	37.	00		
 Multiply Line 37 by 15% (.15). If Line 26 is zero or blank, skip Lines 39 and 40 and go to Line 41. 	Otherwise, go to L	ine 39.	38.	00
39. Subtract Line 34 from Line 28.	39.	00		
D. Multiply Line 39 by 25% (.25).				00
41. Add Lines 30, 36, 38, and 40.	41.	00		
42. If Line 24 is \$175,000 or less (\$87,500 or less, if married filing separately), Otherwise, multiply Line 24 by 28% (.28) and subtract \$3,500 (\$1,750, if m	42.	00		
3. Enter the smaller of Line 41 or Line 42 here and on Line 12.				00

Purpose

Taxpayers who are subject to and required to pay the federal alternative minimum tax are subject to the Connecticut alternative minimum tax. Use this form to calculate your Connecticut alternative minimum tax liability and attach it directly behind your Connecticut income tax return.

Taxpayers who do not have a federal alternative minimum tax liability are not required to complete this form.

Who Must File This Form

You are required to file **Form CT-6251**, *Connecticut Alternative Minimum Tax Return - Individuals*, if either of the following conditions is true for the 2005 taxable year:

- You were a Connecticut resident or part-year resident and had a federal alternative minimum tax liability; **or**
- You were a Connecticut nonresident with a federal alternative minimum tax liability **and** you had Connecticut source income.

If you meet one of the requirements above, you must file Form CT-6251 even if your Connecticut alternative minimum tax is zero.

What Is the Connecticut Alternative Minimum Tax

The Connecticut alternative minimum tax is a tax imposed on certain individuals, estates, and trusts in addition to their regular income tax. The tax is computed on the lesser of 19% (.19) of the adjusted federal tentative minimum tax, or 5.5% (.055) of the adjusted federal alternative minimum taxable income.

What Is the Adjusted Federal Tentative Minimum Tax

The adjusted federal tentative minimum tax is your federal tentative minimum tax with certain Connecticut modifications.

Part-Year Residents and Nonresidents

Connecticut part-year residents and nonresidents must first compute the Connecticut minimum tax as if they were Connecticut residents, then apportion their Connecticut minimum tax.

Credits

Connecticut residents and part-year residents are allowed a credit for minimum taxes paid to a qualifying jurisdiction on the income taxed by both Connecticut and that jurisdiction. The credit may not exceed the amount of tax otherwise due.

You may be able to claim a credit against your Connecticut income tax for Connecticut alternative minimum tax paid in a prior year. See the instructions to **Form CT-8801**, *Credit for Prior Year's Connecticut Minimum Tax for Individuals, Trusts, and Estates.*

Filing Status

Your filing status must match your Connecticut income tax filing status as reported on the front of **Form CT-1040** or **Form CT-1040NR/PY**.

If you and your spouse are filing a joint federal income tax return and you file separate Connecticut income tax returns (either because you qualify **and** elect to do so or because you are required to do so), the federal rules for allocating income apply. You must recalculate your federal alternative minimum tax liability as if your filing status for federal income tax purposes was **single**. If upon your recalculation you would have had a federal alternative minimum tax liability astronative minimum tax and you are subject to Connecticut alternative minimum tax and you are required to calculate Form CT-6251 as a single individual.

Where the calculation of any individual federal items are subject to limitations (for example, alternative tax net operating loss deduction); such items may have to be recalculated if Connecticut modifications apply.

Name and Social Security Number

Enter your name and Social Security Number (SSN) as it appears on your Connecticut income tax return in the space provided at the top of the form. If you are filing a joint return, also enter your spouse's name and SSN.

Part I

Line 1 - Federal Alternative Minimum Taxable Income

Residents, part-year residents, and nonresidents should enter the amount from federal Form 6251, Line 28. Part-year residents must also include or exclude any tax preference items and adjustments attributable to a future year which accrued up to the time of a change in residence.

If your filing status is married filing separately, combine Lines 1 through 27 from federal Form 6251 and enter the result here. (This amount may differ from the amount entered on Line 28.)

Line 2 - Additions to Federal Alternative Minimum Taxable Income

To compute the additions to federal alternative minimum taxable income, use the amount entered on Form CT-1040, *Schedule 1*, Line 39, or Form CT-1040NR/PY, *Schedule 1*, Line 41, minus:

- Any amount entered as a modification for a taxable lump-sum distribution from a qualified plan not included in federal adjusted gross income as entered on Form CT-1040, *Schedule 1*, Line 34, or Form CT-1040NR/PY, *Schedule 1*, Line 36; and
- Any interest or dividend income on U.S. government obligations or securities exempt from federal income tax, but taxable for Connecticut income tax purposes, as included on Form CT-1040, *Schedule 1*, Line 38, or Form CT-1040NR/PY, *Schedule 1*, Line 40.

Exclude from Line 2 the amount of federally tax-exempt interest or exempt-interest dividends according to I.R.C. §852(b)(5), from **non-Connecticut** private activity bonds issued after August 7, 1986, **and** included on federal Form 6251, Line 11.

Enter the net amount on Line 2.

Line 4 - Subtractions From Federal Alternative Minimum Taxable Income

To compute the subtractions from federal alternative minimum taxable income, use the total amount entered on Form CT-1040, *Schedule 1*, Line 50, or Form CT-1040NR/PY, *Schedule 1*, Line 52, minus:

- Any amount entered as a modification for refunds of state and local income taxes entered on Form CT-1040, *Schedule 1*, Line 43, or Form CT-1040NR/PY, *Schedule 1*, Line 45; and
- Any special depreciation allowance for qualified property placed in service during the preceding year entered on Form CT-1040, *Schedule 1*, Line 45, or Form CT-1040NR/PY, *Schedule 1*, Line 47.

Include on Line 4 the amount of federally tax-exempt interest or exempt-interest dividends, according to I.R.C. §852(b)(5), from **Connecticut** private activity bonds issued after August 7, 1986, and included on federal Form 6251, Line 11.

Enter the net amount on Line 4.

Line 5 - Adjusted Federal Alternative Minimum Taxable Income

If your filing status is married filing separately and Line 5 is more than \$191,000, you must include an additional amount on Line 5. If Line 5 is \$307,000 or more, include an additional \$29,000 on Line 5. Otherwise, include 25% (.25) of the excess of the amount on Line 5 over \$191,000.

Example: If the amount on Line 5 is \$211,000, multiply the amount in excess of \$191,000 (\$20,000) by 25% (.25). The result is \$5,000. Add the \$5,000 to \$211,000 and enter \$216,000 on Line 5.

Line 10

If this form is for a child under age 14, follow the instructions to federal Form 6251 to calculate the child's exemption amount.

Line 18 - Apportionment Factor

Residents: Must enter 1.0000.

Nonresidents and Part-Year Residents: To arrive at the apportionment factor, divide your total items of income, gain, loss, or deduction from **Connecticut sources** associated with your adjusted federal alternative minimum taxable income by your total adjusted federal alternative minimum taxable income from Form CT-6251, Line 5.

In order to determine the total items of income, gain, loss, or deduction from Connecticut sources, you must first net out certain modifications that may have been included in the amount shown on Form CT-1040NR/PY, Line 6, as follows:

- Do not include any modifications from Form CT-1040NR/PY, *Schedule 1*, Line 36 and Line 47.
- Do not include any interest or dividend income on U.S. government obligations or securities exempt from federal income tax, but taxable for Connecticut income tax purposes, that may have been included on Form CT-1040NR/PY, *Schedule 1*, Line 40.
- Do not include any amount of federally tax-exempt interest or exempt-interest dividends according to I.R.C. §852(b)(5), from non-Connecticut private activity bonds issued after August 7, 1986, that may have been included on Form CT-1040NR/PY, Schedule 1, Line 33 or Line 34.

Then you must further adjust the amount from Form CT-1040NR/PY, Line 6, as follows:

- If filing federal Form 1040, *Schedule A*, adjust Line 6 of Form CT-1040NR/PY by any items entered on federal Form 6251, Lines 8 through 10 and 12 through 27, connected with or derived from Connecticut sources.
- Otherwise adjust Line 6 of Form CT-1040/NRPY by any items entered on federal Form 6251, Lines 8 through 10 and 12 through 27, connected with or derived from Connecticut sources.

Part II

If you completed Part III of federal Form 6251, complete this part and enter the amount from Form CT-6251, Line 43, on Part I, Line 12.

Lines 25, 26, 27, and 32

When entering an amount on Lines 25, 26, 27, and 32, you must include the *Schedule 1* modification for the gain or loss on the sale of Connecticut state and local government bonds, from Form CT-1040, Line 36 or Line 47, or Form CT-1040NR/PY, Line 38 or Line 49.

Residents

Use Schedule A to claim a credit against the net Connecticut minimum tax liability for alternative minimum tax paid during the taxable year to a qualifying jurisdiction. Credit may be claimed only if the income on which taxes were paid was derived from or connected with sources within the qualifying jurisdiction.

Part-Year Residents

Use *Schedule A* to claim a credit against the net Connecticut minimum tax liability for alternative minimum tax paid to a qualifying jurisdiction on items of income, gain, loss, or deduction attributable to that jurisdiction during the period of Connecticut residency.

A *qualifying jurisdiction* includes another state of the United States, a local government within another state, or the District of Columbia. A qualifying jurisdiction does not include the State of Connecticut, the United States, or a foreign country or its provinces (for example, Canada and Canadian Provinces).

No credit is allowed for any of the following:

- Alternative minimum tax paid to a qualifying jurisdiction on income not derived from or connected with sources within the qualifying jurisdiction;
- Alternative minimum tax paid to a jurisdiction that is not a qualifying jurisdiction;
- Alternative minimum tax paid to a qualifying jurisdiction, if you claimed credit for alternative minimum tax paid to Connecticut on that qualifying jurisdiction's alternative minimum tax return or income tax return; **or**
- Payments of alternative minimum tax made to a qualifying jurisdiction on income not subject to the Connecticut alternative minimum tax.

No credit is allowed for tax paid on dividends or interest income unless derived from property employed in a business or trade carried on in that jurisdiction. However, credit is allowed for tax paid on wages earned for services performed in a qualifying jurisdiction. The allowed credit must be separately computed for each qualifying jurisdiction. Use separate columns for each qualifying jurisdiction for which you are claiming a credit. Attach a copy of all alternative minimum tax returns filed with qualifying jurisdictions directly following Form CT-6251.

Schedule A provides two columns, A and B, to compute the credit for two qualifying jurisdictions. If you need more than two columns, create a worksheet identical to Schedule A and attach it to the back of your Form CT-6251.

If you are claiming credit for alternative minimum tax paid to a qualifying jurisdiction **and** to one of its political subdivisions, follow these rules to determine your credit:

- A. If the **same amount** of adjusted alternative minimum taxable income is taxed by both the city and the state:
 - 1. Use only **one** column of *Schedule A* to calculate your credit;
 - 2. Enter the same amount of adjusted alternative minimum taxable income taxed by both city and state in that column on Form CT-6251, *Schedule A*; and
 - 3. Combine the amounts of alternative minimum tax paid to the city and the state and enter the total on Line 51 of that column.
- B. If the **amounts** of adjusted alternative minimum taxable income taxed by both the city and state **are not the same**:
 - 1. Use two columns on Form CT-6251, Schedule A;
 - 2. Include only the same amount of adjusted alternative minimum taxable income taxed by both jurisdictions in the first column; **and**
 - 3. Include the excess amount of adjusted alternative minimum taxable income taxed by only one of the jurisdictions in the next column.

Attach a copy of the alternative minimum tax return filed with each qualifying jurisdiction to the back of your Form CT-6251.

Form CT-6251 Schedule A

Sc					m Tax Paid to with the qualif					will be disallowed.		
44.	Modified a	djusted fede	ral alternative n	ninimum taxab	le income (See in	structi	ons.)	44		00		
						Γ	Colu	mn A		Columr	в	
	For each	n column, e	enter the follo	wing:			Name	e .	Code	Name	C	ode
45.	Enter qual (See chart		ction's name ar	nd two-letter co	ode.	45						
46.	taxable inc	come include	icut adjusted fe ed on Line 44 w e minimum tax.		e minimum t to a qualifying	46			0	D		00
47.	Divide Line	e 46 by Line	44. (Round to f	our decimal pla	aces.)	47	•			•		
48.			cut minimum tax sidents, see ins			48			0	D		00
49.	Multiply Li	ne 47 by Line	e 48.			49			0)		00
50.	Alternative	minimum tax	paid to a qualify	ing jurisdiction (See instructions.)	50			0)		00
51.	Enter the I	esser of Line	e 49 or Line 50.			51			0)		00
52.	Total Cred	lit (Add Line	51, all columns	s.) Enter amou	int here and on Li	ine 22	on the front c	of this form.	52	2		00
			ernative minimu ppropriate two-		another state of th Standard Two			political sub	divisior	within another state, o	r the Dist	rict
1 7	California Colorado	CA CO	Iowa Maine	IA ME	Minnesota Nebraska	N	IN I	New York West Virgini	NY a WV		WI OO	

Line Instructions

Line 44 - Modified Adjusted Federal Alternative Minimum Taxable Income

Residents: Enter the amount of adjusted federal alternative minimum taxable income from **Form CT-6251**, Line 5. However, if a taxpayer's adjusted federal alternative minimum taxable income includes a net loss derived from or connected with sources in a qualifying jurisdiction(s), the taxpayer must add the net loss to the amount of adjusted federal alternative minimum taxable income from Line 5 and enter the result.

Part-Year Residents: Enter the portion of adjusted federal alternative minimum taxable income from Form CT-6251, Line 5, attributable to the residency portion of the taxable year. However, if a part-year resident's adjusted federal alternative minimum taxable income includes a net loss derived from or connected with sources in a qualifying jurisdiction(s), the taxpayer must add the net loss to the amount of adjusted federal alternative minimum taxable income from Line 5 attributable to the residency portion of the taxable year.

Line 45 - Qualifying Jurisdiction(s)

Enter the name and the two-letter code of each qualifying jurisdiction to which you paid alternative minimum tax for which you are claiming credit. These codes are found below *Schedule A.*

Line 46 - Non-Connecticut Adjusted Federal Alternative Minimum Taxable Income

Enter the amount of the adjusted federal alternative minimum taxable income included on Line 44 subject to a qualifying jurisdiction's alternative minimum tax.

Line 47

Divide the amount on Line 46 by the amount on Line 44. The result may not exceed 1.0000. Round to four decimal places.

Line 48 - Net Connecticut Minimum Tax

Residents: Enter the amount from Form CT-6251, Line 21.

Part-Year Residents: Enter the portion of the 2005 net Connecticut minimum tax liability attributable to the residency portion of the taxable year.

Line 49

Multiply the percentage arrived at on Line 47 by the amount reported on Line 48.

Line 50 - Alternative Minimum Tax Paid to Qualifying Jurisdiction

Residents: Enter the total amount of alternative minimum tax paid to a gualifying jurisdiction.

Part-Year Residents: Enter the amount of alternative minimum tax paid to a qualifying jurisdiction on items of income, gain, loss, or deduction derived from or connected with sources in that jurisdiction during the residency portion of the taxable year.

If the alternative minimum tax paid to that jurisdiction was also based on income earned during the nonresidency portion of your taxable year, you must prorate the amount of tax for which you are claiming credit. The proration is based upon the relationship that the income earned in that jurisdiction during your Connecticut residency bears to the total amount of income that you earned in that jurisdiction in the taxable year.

Alternative minimum tax paid means the lesser of your tax liability to the qualifying jurisdiction or the tax you paid to that jurisdiction as reported on a return filed with that jurisdiction, but not any penalty or interest.

Line 51

Enter the lesser of the amounts reported on Line 49 or Line 50.

Line 52 - Total Credit

Add the amounts from Lines 51A, 51B, and 51 of any additional worksheets. The amount on Line 52 cannot exceed Line 49. Enter the total on Line 52 and on Line 22.

		Form CT-1040NR/PY Connecticut Nonresident and Part-Year Resident Income Tax Return	FOR DRS USE ONLY - 20 CT-1040NR/PY	,
		Complete return in blue or black ink only.	Taxpayers must sign declaration on reverse side.	
For		e year January 1 - December 31, 2005, or other taxable year beginnir	ng:, 2005 and ending: ,	
1	F	Filing Status Single Married filing jointly or qualified widow(er) with dependent child		
	Y	Your Social Security Number Check if Spouse Social Security deceased	Number Check if deceased	
		Your First Name MI Last Nar	 e space between names.) Suffix (Jr./Sr 	r)
R.	[.)
PLACEJLABELJHERE		Spouse's First Name MI Last Nar	me (If two last names, insert a space between names.) Suffix (Jr./Sr	r.)
LABE		Mailing Address (number and street, apartment number, suite number, PO Bo	x) 2005 resident status	
CEL	Б		Nonresident	
PLA			Part-Year Residen	t
	C	City, Town, or Post Office (If town is two words, leave a space between the words.)	State ZIP Code	
	Ch	heck here if you do not want forms Check here if you filed	d • CT_8379 Check here if you are filing the	_
	se	ent to you next year. (This does not lieve you of your responsibility to file.)		
			Whole Dollars Only	_
2	1.	. Federal adjusted gross income (From federal Form 104 Form 1040A, Line 21; or Form 1040EZ, Line 4)	1,,,, 00	Ð
	2.	. Additions to federal adjusted gross income (From Sche	edule 1, Line 41) 2,, 0	0
	3.	. Add Line 1 and Line 2.	3,,,, 00	0
e.)	4.	. Subtractions from federal adjusted gross income (From	n Schedule 1, Line 52) 4.	0
staple.) ms.	5.	Connecticut Adjusted Gross Income (Subtract Line 4	4 from Line 3.) 5	0
o c	6.			0
00 D	7.	Enter the greater of Line 5 or Line 6. (If zero or less, go		0
e (Do 1099	8.			0
ner ⊆	9.	· ·		
der V-2(0. Multiply Line 9 by Line 8.	10.	0
Clip check or money order here Do NOT send W-2, W-2G, or '		 Credit for income taxes paid to qualifying jurisdictions of taxable year — Part-Year Residents Only (From Solution) 	during resident portion	0
non Bnd	12	2. Subtract Line 11 from Line 10. (If Line 11 is greater that		0
Tse		3. Connecticut Alternative Minimum Tax (From Form CT-6		0
N CK		4. Add Line 12 and Line 13.		0
Do ch		5. Adjusted Net Connecticut Minimum Tax Credit (From F		0
Clij		6. Connecticut Income Tax (Subtract Line 15 from Line 14. If		4
		7. Individual Use Tax (From Schedule 3, Line 62. If no tax		4
÷				
	10	8. Add Line 16 and Line 17.		

Due date: April 15, 2006 - Attach a copy of all applicable schedules and forms to this return. *E-FILE* Your Return For Faster Refund, see Page 4 of booklet.

			I	Form	CT-104	IONR/P	Y - Paç	je 2				ur Socia Numbe]-[
	19.	Enter	amc	ount fr	om Lin	ne 18.						19.		1					00
			al ID N		A Box b of CT K-1,			Conne	olumn E ecticut Wa Tips, etc.		Schedule CT K-1			Co ticut In at left i		Tax W			
W-2, W-2G,	20a.]-[•		. 00	•	20a.							. 00
and 1099 Federal	20b.]-[•		. 00	•	20b.							. 00
Identificatio			<u>]</u> –Г					•		. 00	•	20c.		1		Π́Γ			00
(Only enter information	20d.		1-F					•		. 00	•	20d.							. 00
from your W-2 W-2G,	2, 20e.		1 <u>-</u> Г					•		. 00	•	20e.]					. 00
Schedule CT K-1, and 1099			1					•		. 00	•	20f.]					00
forms if Connecticut	201. 20g.		1_1					•		. 00		20g.							. 00
income tax was withheld.	.)	Entor		unt fro	m Sun	nlemen	tal Sch	edule CT-	101011/1-		•	20g. 20h.							. 00
20 T ot																			. 00
							•	nounts in (withholdi) 20.		,		,			
21. All	2005 e	estimat	ted ta	х рауі	nents a	and any	overpa	ayments a	pplied fro	om a prio	or year	21.],		,[. 00
22. Pay	/ments	made	with	Form	CT-104	IO EXT	(Reque	est for exte	ension of	f time to t	file)	22.							. 00
23. Tot	al Payı	nents	(Add	Lines	20, 21	, and 2	2.)					23.							. 00
4 24. Ove	erpaym	ent (lf	Line	23 is 1	more th	ian Line	e 19, su	ıbtract Lin	e 19 fror	n Line 2	3.)	24.							. 00
								6 estimate				25.							. 00
			-		••	-		arities (Fr		edule 4,	Line 63) 26.							. 00
27. Re f																			00
For 27a. Type: cl			l, use . Rout		t Depos	sit by c	ompletiı	ng Lines 2	27a, 27b, 7c. Acco) .	27.		_,		,L_ 			
	savings		Num						Numl	ber									
5 28. Tax	Due	(If Line	e 19 i	s mor	e than	Line 23	3, subtra	act Line 2	3 from L	ine 19.)		28.							. 00
29. If La			-		•	-	-					29.		_,		,_			. 00
	ate: En e, then l				piy Line	e 28 by	numbe	r of month	is or trac	tion of a	month	30.							. 00
31. Inte	erest on	under	paym	ent of	estimat	ed tax	(See ins	structions	, Page 1	7.)		31.		_,		,_			. 00
32. Tot	al Amo	ount D	ue (A	dd Liı	nes 28	through	า 31.)					32.							. 00
6 schedu I under than \$5 other th Your Si	les and stand th 5,000, or	statem ie pena r impris	ents) alty for sonme	and, to r willful ent for i	the bes by delive not more	et of my ering a f e than f	knowled alse retu ive years	mined this r ge and beli urn or docu s, or both. hich the pr	ief, it is tru ument to l The decla	ue, comple DRS is a aration of	ete, and fine of n a paid p	correct. ot more reparer	D	aytime	Telepho	one Nui	mber		
	e's Signat	ure (if ioi	nt retur	 n)					•	Date			• () aytime	Telephr	one Nur	mber		
	0								•				• ()					
Sign Here	reparer's	Signature	e					• Date		Telephone	Number		P	reparer'	s SSN (or PTIN	i 	·	
σ	Name, Ad	dress, a	nd ZIP (Code						<u> </u>			F	EIN					
1	Third P	arty D)esig	nee -	Comple	ete the	followi	ng if you v	vish to a	uthorize	DRS to	contac							
	Designe •	e's Nai	ne					Tel	ephone N	Number			F	Person	al Idei	ntificat	lion N	umbe	r (PIN)
L					С	omple	te app	licable so	hedules	s on Pag	jes 3 an	d 4.							

	Form CT-1040NR/PY - Page 3 You Security	ır So Num] - [-		
	Schedule 1 - Modifications to Federal Adjusted Gross Incom	е	(Enter a	all items	as pos	sitive n	umbers	s.)
33.	(See Instructions, Page 18.) Interest on state and local government obligations other than Connecticut	33.		,		,		. 00
34.	Mutual fund exempt-interest dividends from non-Connecticut state or municipal government obligations	34.],		, 🗌 🗌		. 00
35.	Allocated for future use	35.						
36.	Taxable amount of lump-sum distributions from qualified plans not included in federal adjusted gross income	36.		,		, 🗌 🗌		. 00
37.	Beneficiary's share of Connecticut fiduciary adjustment (Enter only if greater than zero.)	37.						. 00
38.	Loss on sale of Connecticut state and local government bonds	38.						. 00
39.	Allocated for future use	39.						
40.	Other-specify •	40.						. 00
<u>41.</u>	Total Additions (Add Lines 33 through 40.) Enter here and on Line 2.	41.						. 00
42.	Interest on U.S. government obligations	42.						. 00
43.	Exempt dividends from certain qualifying mutual funds derived from U.S. government obligations	43.						. 00
44.	Social Security benefit adjustment (See Social Security Benefit Adjustment Worksheet, Page 20.)	44.						. 00
45.	Refunds of state and local income taxes	45.						. 00
46.	Tier 1 and Tier 2 railroad retirement benefits and supplemental annuities	46.						. 00
47.	Special depreciation allowance for qualified property placed in service during the preceding year(s)	47.						. 00
48.	Beneficiary's share of Connecticut fiduciary adjustment (Enter only if less than zero.)	48.						. 00
49.	Gain on sale of Connecticut state and local government bonds	49.						. 00
50.	Allocated for future use	50.						
51.	Other - specify (Do not include out of state income)	51.						. 00
52.	Total Subtractions (Add Lines 42 through 51.) Enter here and on Line 4.	52.						. 00

Schedule 2 - Credit for Income Taxes Paid to Qualifying Jurisdictions - Part-Year Residents Only (You must attach a copy of your return filed with the qualifying jurisdiction(s) or your credit will be disallowed.)

53. Connecticut Adjusted Gross Income du	53.					
(See instructions, Page 23.)		Column A		Column B		
54. Enter qualifying jurisdiction's name and code (See instructions, Page 24.)	two-letter 54.	Name	Code	Name	Code	
55. Non-Connecticut income included on Lirr reported on a qualifying jurisdiction's inc return (Complete Schedule 2 Worksheet	ome tax		. 00		. 00	
56. Divide Line 55 by Line 53 (May not exce	ed 1.0000) 56.					
57. Apportioned Income tax (See instructions	s, Page 24.) 57.		. 00		. 00	
58. Multiply Line 56 by Line 57.	58.		. 00		. 00	
59. Income tax paid to a qualifying jurisdiction (See instructions, Page 24.)	on 59.	,,	. 00	, , , , , , , , , , , , , , , , , , , ,	. 00	
60. Enter the lesser of Line 58 or Line 59.	60.		. 00		. 00	
61. Total Credit (Add Line 60, all co		on Line 11. 61.	n Page 4	. 00		

Schedule 3 - Individual Use Tax Worksheet

Complete this worksheet to calculate your Connecticut individual use tax liability.

	Column A	Column B	Column C	Column D	Column E	Column F	Column G
	Date of purchase	Description of goods or services	Retailer or service provider	Purchase price	CT tax due (.06 X Column D)	Tax, if any, paid to another jurisdiction	Balance due (Column E minus Column F but not less than zero)
•						•	,
•							
•							
• 1	otal of indiv	idual purchases under \$300	not listed above				
62.	Individua	I Use Tax (Add all amour	nts for Column G.) Enter	here and on Li	ne 17.	62.	_ 00
Sc	hedule 4	- Contribution Work	sheet				
63a	a. AIDS Re	esearch	63a.		. 00		
63b.	. Organ Ti	ransplant	63b.		. 00		
63c.	Endange	red Species/Wildlife	63c.		. 00		
63d.	. Breast C	ancer Research	63d.		. 00		
63e.	. Safety N	et Services	63e.		. 00		
63f.	Military F	amily Relief Fund	63f.		. 00		
63.	Total Cor	ntributions (Add Lines 63a	through 63f, enter amou	nt here and on	Line 26.) 🔥 63.		, 00
	Γ		Use envelope provided, with	correct mailing la	bel, or mail to:		
	-	For refunds and all of Department of Revenu PO Box 2968 Hartford CT 06104-290		ayment:		s with payment: Revenue Services	

Make your check or money order payable to: Commissioner of Revenue Services

To ensure proper posting, write your SSN(s) and "2005 Form CT-1040NR/PY" on your check or money order.

Schedule CT-SI Nonresident or Part-Year Resident Schedule of Income From Connecticut Sources

Use this schedule if you were a nonresident or part-year resident of Connecticut. Complete and attach to Form CT-1040NR/PY.

Your	First Name and Middle Initial	Last Name	Your Social Sec	urity Number					
lf Joi	nt Return, Spouse's First Name and Middle Initial	Last Name	Spouse's Social	Security Number					
	See instructions on Page 2	25 before completing this scl	hedule.						
Add	t 1 - Connecticut Income - Part-Year Residents: Complete Scl Columns B and D for each line of Schedule CT-1040AW and e presidents: Enter the income received from Connecticut source	enter the totals on Lines 1 thr		ome Allocation.					
1.	Wages, salaries, tips, etc		1						
2.	Taxable interest		2						
3.	Ordinary dividends		3						
4.	Alimony received		4						
5.	Business income or (loss)		5						
6.	Capital gain or (loss)		6						
7.	Other gains or (losses)		7						
8.	Taxable amount of IRA distributions		8						
9.	Taxable amount of pensions and annuities		9						
10.	Rental real estate, royalties, partnerships, S corporations, trusts, etc.		10						
11.	Farm income or (loss)		11						
12.	Unemployment compensation		12						
13.	Taxable amount of social security benefits		13						
14.	Other income (Including lump-sum distributions)		14						
15.	Gross income from Connecticut sources (Add Lines 1 through 14.)		15	00	5				
Par	t 2 - Adjustments to Connecticut Income - Enter adjustments	directly related to income re	eported above.						
	Educator expenses								
17.	Certain business expenses of reservists, artists, and fee-basis gover	rnment officials	17						
18.	Health savings account deduction		18						
19.	Moving expenses		19						
20.	One-half of self-employment tax		20						
21.	Self-employed SEP, SIMPLE, and qualified plans		21						
22.	Self-employed health insurance deduction		22						
23.	Penalty on early withdrawal of savings		23						
24.	Alimony paid. Recipient's last name:	SSN	24						
25	IRA deduction		25						
	Student loan interest deduction								
	Tuition and fees deduction								
28.	Domestic production activities deduction		28						
	Total adjustments (Add Lines 16 through 28.)		29						
	Income from Connecticut sources (Subtract Line 29 from Line 15 Enter the amount here and on Form CT-1040NR/PY, Line 6.		30	00)				
outs	Enter the amount here and on Form CT-1040NR/PY, Line 6								

Α.	Working days (or other basis) outside Connecticut	А		
В.	Working days (or other basis) inside Connecticut	В		
C.	Total working days (Add Line A and Line B.)	С		
D.	Nonworking days (Holidays, weekends, etc.)	D		
E.	Connecticut ratio (Divide Line B by Line C. Round to four decimal places.)	Е	•	
F.	Total income being apportioned	F		
	Connecticut income (Multiply Line E by Line F.) Enter here and on Schedule CT-SI, Line 1	G		
	Basis, if other than working days:			

Schedule CT-1040AW

Part-Year Resident Income Allocation

Part-year residents must complete this Schedule before completing Schedule CT-SI.

Complete and attach to Form CT-1040NR/PY.

Your First Name and Middle Initial			Last	Name	Your Social Security Number					
If Joint Return, Spouse's First Name and Middle Initial			Last	Name		Spouse's Socia	Spouse's Social Security Number			
Part 1 – Adjusted Gross Income Married persons filing separate Connecticu	t	Federal Incor as Modified (See instructions, Page		Connecticut Resident Peri			Connecticut Nonresident Period			
income tax returns should complete separate worksheets.	•	Column A Income from federal return		Column B Income from Colum for this period	n A I	Column C ncome from Colum for this period	n A	Column Income from Co from Connecticut	lumn C	
1. Wages, salaries, tips, etc.	1								3001003	
2. Taxable interest	2									
3. Ordinary dividends	3									
4. Alimony received	4									
5. Business income or (loss)	5									
6. Capital gain or (loss)	6									
7. Other gains or (losses)	7									
8. Taxable amount of IRA distributions	8									
9. Taxable amount of pensions and annuities	9									
10. Rental real estate, royalties, partnerships, S corporations, trusts, etc.	10									
11. Farm income or (loss)	11									
12. Unemployment compensation	12									
13. Taxable amount of social security benefits	13									
14. Other income (Including lump-sum distributions)	14									
15. Add Lines 1 through 14	15		00		00		00		00	
Part 2 – Adjustments To Income										
16. Educator expenses	16									
17. Certain business expenses of reservists,										
artists, and fee-basis government officials	17									
18. Health savings account deduction	18									
19. Moving expenses	19									
20. One-half of self-employment tax	20									
21. Self-employed SEP, SIMPLE, and qualified plans \ldots	21									
22. Self-employed health insurance deduction	22									
23. Penalty on early withdrawal of savings	23									
24. Alimony paid	24									
25. IRA deduction	25									
26. Student loan interest deduction	26									
27. Tuition and fees deduction	-									
28. Domestic production activities deduction										
29. Total adjustments (Add Lines 16 through 28.)							00			
30. Subtract Line 29 from Line 15.	30		00		00		00		00	
Add Columns B and D for each Part 3 – Part-year Resident Information	line	and enter the t	ota	ls on Lines 1 th	roug	h 30 on Sche	dule	e CT-SI.		
-										
Moved Into Connecticut				· · · · · · · · · · · · · · · · · · ·						
1. Date you moved into Connecticut				-						
2. Date your spouse moved into Connecticut			ar	nd state of prior	reside	ence:				
Moved Out of Connecticut										
1. Date you moved out of Connecticut/		and s	state	e of new residend	ce:					
2. Date your spouse moved out of Connecticut				and state of new	resid	dence:				
Income From Connecticut Sources During	No	nresident Peri	ha							
1. Did you receive income from Connecticut sources				nt period?						
-				-						
2. Did your spouse receive income from Conne	CUC	ut sources auring						Yes		

Complete and attach to Form CT-1040NR/PY.

Schedule CT-1040BA



Nonresident Business Apportionment

Formula basis apportionment of Connecticut income derived from

business carried on both inside and outside Connecticut

For the year January 1 - December 31, 2005, or other taxable year beginning	05, and ending,	
Your First Name and Middle Initial	Last Name	Social Security Number
If a Joint Return, Spouse's First Name and Middle Initial	Last Name	Spouse's Social Security Number

Schedule A - List all places, both inside and outside Connecticut, where you carry on business.

(1) Street Address	(2) City And State	(3) Description (See Instructions.)

Schedule B - Formula basis apportionment of income or (loss), if books and records do not satisfactorily disclose the portion of business income derived from or connected with Connecticut sources

		Column A Column	В		Column C
		Totals – All locations Connecticu	t only	,	Divide
1. Real property owned	1.				Column B by
2. Real property rented from others	2.				Column A (Carry to four
3. Tangible personal property owned (or rented from others)	3.				decimal places and enter as a percentage.)
4. Property percentage (Add Lines 1, 2, and 3.)	4.				%
5. Payroll percentage	5.				%
6. Gross income percentage	6.				%
7. Total of percentages (Add Lines 4, 5, and 6, Column	C.)			7.	%
8. Business apportionment percentage (Divide Line 7	by	three, or by actual number of percentages,			
if less than three.)				8.	%

The business apportionment percentage on Line 8 should be applied to certain items of business income or loss to determine the amounts to be reported on Schedule CT-SI. See instructions for Schedule CT-SI for details.

Complete and attach to Form CT-1040NR/PY.

2005 FORM CT-1040 NR/PY

This booklet contains:

- Form CT-1040NR/PY
- Supplemental Schedule CT-1040WH
- Schedule CT-SI
- Schedule CT-1040AW
- Form CT-1040 EXT
- Form CT-1040ES
- Schedule CT-1040BA
- Tax Tables
- Tax Calculation Schedule



Connecticut Nonresident or Part-Year Resident Income Tax Return and Instructions

Dear Taxpayer:

The Connecticut Department of Revenue Services (DRS) makes every effort to provide taxpayers with the most comprehensive information to meet their state tax filing needs. We listen to taxpayer suggestions for improving our products and also seek new procedures to make processing of returns more efficient.

This booklet contains important information about tax changes that may affect you. Beginning this year, tax returns filed with incomplete withholding information (missing ID numbers, missing dollar amounts, etc.) will not be processed by DRS. Information about electronic filing options contained in the booklet can make it easier to file your return without making mistakes more commonly found on paper returns.

At DRS, our goal is to provide taxpayers with excellent customer service and a user-friendly approach to tax administration. If you have questions about Connecticut taxes or filing this return, you can reach DRS Taxpayer Services staff by e-mail, phone, or letter. The back cover of this booklet lists all the ways you can access this Agency including the DRS Web site, which is available anytime to provide you with access to forms, publications, and information.

As always, we welcome your comments and ideas about how we can improve the way we do business.

Sincerely,

Taxpayer information is available on our Web site

www.ct.gov/DRS

Pam Law Commissioner of Revenue Services

 Connecticut Federal/State e-file Program

 File your federal and Connecticut

 returns together using e-file!



For more information on these programs, visit: www.ct.gov/DRS

Department of Revenue Services walk-in locations and telephone numbers are listed on the back cover.

CONN-TAX

If you have a touch-tone phone, you can obtain important tax information anytime from CONN-TAX, the Department of Revenue Services information line. Call 1-800-382-9463 (in-state) or 860-297-5962 (from anywhere), press 4 to be connected to the recorded tax information menu, then press 1 to select *Recorded Income Tax Information*. Enter the three-digit number next to the topic of your choice (listed below) or follow the prerecorded instructions.

General Income Tax Information

- 101 Important income tax changes
- 102 How to choose the correct form and filing method
- 103 Where to get forms and assistance
- 104 Requesting a filing extension
- 105 Filing a decedent's return
- 106 Filing an error-free return

Income Tax Filing Requirements, Residency, and Filing Status

- 201 Who must file a Connecticut return?
- 202 What is gross income?
- 203 Who is a resident, nonresident, or part-year resident?
- 204 What is Connecticut source income of a nonresident?
- 205 Members of the armed forces

Individual Use Tax, Gift Tax, and Other Income Tax Returns

- 301 Individual use tax
- 302 Gift and estate tax
- 303 Income tax on trusts and estates
- 304 S corporation information and composite income tax

Completing Form CT-1040 or Form CT-1040NR/PY

- 401 Tax status of U.S. government obligations
- 402 Tax status of state or local obligations
- 403 Residents and part-year residents who paid income tax to another jurisdiction
- 404 Deferred compensation
- 405 Pension income, Social Security benefits, and Individual Retirement Accounts
 - Estimated Income Tax Requirements
- 501 Who must estimate?
- 502 Withholding instead of making estimates
- 503 Estimated income tax form
- 504 When to file and how much to pay
- 601 Who is eligible to Telefile?
- 602 Tips for successful Telefiling
- 603 What if I make a mistake while Telefiling?

- 505 Annualization of income
- 506 Interest on underpayments
- 507 Farmers and fishermen

Questions on Telefiling and Webfiling

- 604 WebFiling
- 605 What if I make a mistake while WebFiling?

Extended Telephone Hours for the Filing Season:

Monday, January 30 (until 7 p.m.) Monday, February 6 (until 7 p.m.)

Extended Telephone Personal Assistance and Walk-in Hours:

(25 Sigourney Street, Hartford Only)

(from 9 a.m. until 12 p.m.) Saturday, April 15 Monday, April 17 $(until \ 8 \ p.m.)$

109 Offsets of state income tax refunds 110 Deducting Connecticut income tax when

107 Amending a Connecticut return

completing your federal income tax return

108 Getting a copy of a previously filed return

- 206 Student's filing requirements
- 207 Dependent children's filing requirements
- 208 What is your filing status?
- 209 Title 19 recipients
- 305 Partnership information and composite income tax
 - 306 Group return for shareholders, partners, and beneficiaries
- - 406 Modifications to federal adjusted gross income
 - 407 Connecticut alternative minimum tax
 - 408 Property tax credit
 - 409 Questions about a state tax refund

Table of Contents

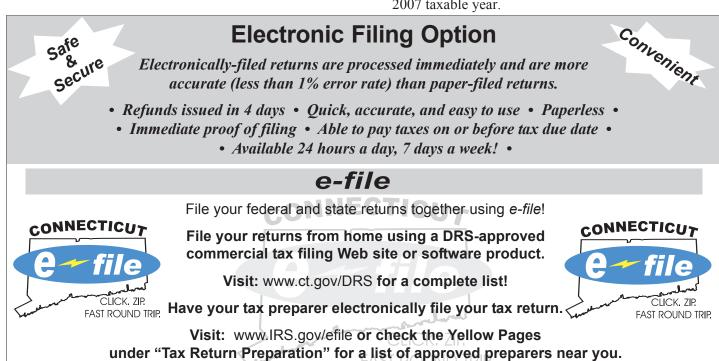
What's New	4
Electronic Filing Option	1
General Information	5
Tax Assistance	5
Forms and Publications	5
Important Reminders	5
Who Must File Form CT-1040NR/PY	5
Gross Income Test 5	
Relief From Joint Liability 6	
Title 19 Recipients 6	
Deceased Taxpayers6	
Claiming a Refund for a Deceased Taxpayer 6 Special Information for Nonresident Aliens 6	
Resident, Part-Year Resident,	
or Nonresident	7
Military Personnel Filing Requirements	
Combat Zone	
How Nonresidents and Part-Year	1
Residents Are Taxed	3
Connecticut Adjusted Gross Income	
Connecticut Source Income of a Nonresident 8	
Activities Considered to Be Casual, Isolated,	
or Inconsequential 9	
Connecticut Source Income of a Part-Year Resident 9	
Items Subject to Special Accrual	9
Change From Resident to Nonresident 9	
Payment of Tax 9 Surety Bond 9	
Change From Nonresident to Resident 9	
Forms and Schedules Included in This Booklet)
Taxable Year and Method of Accounting	
When to File	
Extension Requests10	
Extension of Time to File 10	
U.S. Citizens Living Abroad 11	
Extension of Time to Pay 11	
Where to File1	
Estimated Tax Payments1	1
Annualized Income Installment Method 11	
Filing Form CT-1040ES 11	
Special Rules for Farmers and Fishermen 12 Interest on Underpayment of Estimated Tax 12	
Filing Form CT-2210 12	
2006 Estimated Tax Due Dates 12	
Interest and Penalties12	2
Interest 12	
Penalty for Late Payment or Late Filing 13	
Penalty for Failure to File 13	
Waiver of Penalty 13	_
Refund Information	3
Offset Against Debts 13 Nonobligated Spouse 13	
Nonobligated Spouse 13	
Completing Form CT-1040NR/PY14	
Taxpayer Information	ł
Social Security Number 14	
Filing Status 14 Name and Address 14	

Special Rules for Married Individuals 14 Rounding Off to Whole Dollars 14	
Calculate Your Tax	14
Payments	
-	
Overpayment	
Amount You Owe	17
Sign Your Return	17
Recordkeeping	18
Copies of Returns	18
CT-1040 NR/PY Schedules	18
Schedule 1 - Modifications to Federal Adjusted	
Gross Income	18
Additions to Federal Adjusted Gross Income 18 Subtractions From Federal Adjusted Gross Income 19	
Social Security Benefit Adjustment Worksheet 20	
Schedule 2 - Credit for Income Taxes Paid to	
Qualifying Jurisdictions (Part-Year	
Residents Only)	21
Am I Eligible for the Credit for Income	
Taxes Paid to Qualifying Jurisdictions 21 Qualifying Jurisdiction 21	
Qualifying Income Tax Payments 22	
Income Derived From or Connected	
With Sources Within a Qualifying Jurisdiction 22	
What Payments Do Not Qualify 22 Limitations to the Credit 22	
How to Calculate the Credit 22	
Schedule 2 - Worksheet Instructions	22
Schedule 2 - Line Instructions	
Schedule 2 - Worksheet	
Schedule CT-SI Instructions	25
Employee Apportionment Worksheet Instructions 29 Schedule CT-1040AW Instructions	31
Schedule CT-1040BA Instructions	
Amended Returns	
Financial Disability 34	
Schedule CT-1040BA	35
Questions and Answers About the	
Connecticut Individual Use Tax	36
Schedule 3 - Individual Use Tax Worksheet Line Instructions	36
Taxpayer Questionnaire	
Contributions to Designated Charities	
Other Taxes You May Owe	
Connecticut Gift Tax (Form CT-706/709) 38	
Connecticut Income Tax Withholding for	
Household Employers 38	
Business Entity Tax (Form OP-424) 38	00
2005 Connecticut Income Tax Tables Tax Calculation Schedule inside back co	

What's New

- You are not required to send forms W-2, W-2G, or 1099 with your 2005 Connecticut income tax return. To avoid significant delays in processing your return, be sure to complete Columns A, B, and C of the withholding section of your return. Failure to complete all columns will result in the disallowance of Connecticut withholding.
- Beginning with the 2005 taxable year, there is a check box to indicate if a taxpayer died during the year. The person filing a return jointly with or on behalf of the deceased taxpayer must check the box after the deceased taxpayer's Social Security Number.
- Beginning with the 2005 taxable year, there are now check boxes for filers of Form CT-1040CRC, *Claim of Right Credit,* and Form CT-8379, *Nonobligated Spouse Claim.* Check the box on the first page of your Connecticut return if you are filing Form CT-1040CRC or Form CT-8379.
- You may contribute all or part of your refund to the **Military Family Relief Fund** by checking the box on the Connecticut return. See *Contributions to Designated Charities* on Page 38.
- Schedule CT K-1 check box: If the Connecticut income tax withheld you are reporting is from Schedule CT K-1, you must check the box in the withholding section of your return.
- Pay your 2005 taxes, including Connecticut estimated taxes, electronically over the Internet using DRS *WebFile*. Visit the DRS Web site at **www.ct.gov/DRS** and click on the *WebFile* logo. You can also pay prior year taxes.

- Effective for the taxable years beginning on or after **January 1, 2006**, taxpayers who have entered into a **civil union** recognized under Connecticut law may file their Connecticut income tax return as civil union filing jointly or civil union filing separately. This option is not available for the 2005 taxable year.
- New e-filing requirement for certain preparers: Effective January 1, 2006, preparers who prepared 200 or more 2004 Connecticut income tax returns will be required to file the 2005 Connecticut income tax returns electronically using the Federal/State Electronic Filing Program (*e-file*).
- The Connecticut General Assembly enacted legislation that imposes severe penalties on participants of abusive tax shelters. Any individual or business entity that fails to disclosure their participation in an abusive tax shelter designated by the Internal Revenue Service (IRS) as a *listed transaction* is subject to audit penalties of 75% of the tax deficiency that results from the tax shelter activity. To fulfill the Connecticut disclosure requirement, any taxpayer (individual or entity) that has participated in a listed transaction must file a completed **Form CT-8886**, *Listed Transaction Disclosure Statement*, with DRS. Form CT-8886 must be filed for each taxable year for which a taxpayer participates in a listed transaction.
- The annual increase to the **personal exemption and credits** used in calculating the tax for individuals whose filing status is single has been delayed by two years. The personal exemptions and credits for the 2004 taxable year remain in effect for the 2005 and 2006 taxable years. The scheduled increases will resume beginning with the 2007 taxable year.



General Information

Tax Assistance

DRS is ready to help you and offers several resources where you can get answers to your Connecticut tax questions. Visit the DRS Web site at **www.ct.gov/DRS** or for personal assistance, refer to the back cover of this booklet for a list of DRS walk-in offices and telephone numbers. DRS offices are open Monday through Friday, 8:00 a.m. to 5:00 p.m. If you visit, be sure to bring:

- Copy 2 of your federal Forms W-2 and any other forms showing Connecticut income tax withholding; and
- Your **completed** federal Form 1040EZ, 1040A, or 1040.

Personal telephone assistance is available Monday through Friday, 8:30 a.m. to 4:30 p.m. Extended hours are offered for the filing season; see Page 2. Automated information may answer your questions anytime. Call CONN-TAX, the DRS information line, or visit the DRS Web site for details.

Forms and Publications

Download and print Connecticut tax forms and publications anytime from the DRS Web site at **www.ct.gov/DRS** Forms are also available during regular business hours at any of the DRS walk-in offices and the other sources listed on the back cover of this booklet, and at most public libraries, town halls, banks, and post offices during the tax filing season.

Important Reminders

Follow these tips to help us process your refund faster:

- □ You **must** use blue or black ink only to complete your return.
- □ Be sure you have received all your federal Forms W-2, W-2G, and 1099 before filing your Connecticut income tax return. Generally, you will receive these forms on or before January 31. If you receive an additional federal Form W-2, W-2G, or 1099 after filing your Connecticut income tax return, you may be required to file Form CT-1040X. See Amended Returns on Page 34.
- □ Use the preprinted peel-off label. The preprinted label **does not** include your Social Security Number(s). Therefore, you **must** enter your Social Security Number (SSN) and the SSN of your spouse (if filing a joint return) in the spaces above your name(s). Do not place the label over your SSN(s).

If you did not receive a tax return package with a label, enter your name(s) and mailing address in the spaces provided at the top of your return.

- Check the correct filing status on your return.
- □ Round all figures to the nearest whole dollar. See *Rounding Off to Whole Dollars* on Page 14.
- □ Sign your return. If you and your spouse are filing jointly, both of you must sign.
- Have your paid preparer sign the return and enter the firm's Federal Employer Identification Number in the space provided.

- □ Check the box on the front of your Connecticut return if you are filing Form CT-8379, *Nonobligated Spouse Claim*.
- □ If you are an executor, administrator, or spouse filing a return for a deceased taxpayer, check the box next to the deceased taxpayer's SSN.
- □ Check the box on the front of your Connecticut return if you are filing Form CT-1040CRC, *Claim of Right Credit*.
- □ Be sure both you and your spouse file your income tax returns at the same time if you filed joint estimated tax payments but elect to file separate income tax returns. No refund will be processed until both Connecticut returns are received.
- □ Use the correct DRS mailing label on the envelope when filing your return. One label is for refunds and all other tax forms without payment. The other label is for all tax forms with payment.
- **□** Remember to send all pages of your return.

Who Must File Form CT-1040NR/PY

You must file **Form CT-1040NR/PY** if you were a nonresident or part-year resident of Connecticut in 2005 **and** any of the following is true for the 2005 taxable year:

- You had Connecticut income tax withheld; or
- · You made estimated tax payments to Connecticut; or
- You were a part-year resident who meets the Gross Income Test (see below) or who had a federal alternative minimum tax liability; **or**
- You were a nonresident with Connecticut source income who meets the Gross Income Test (see below) or had a federal alternative minimum tax liability. See *Connecticut Source Income of a Nonresident* on Page 8.

If none of the above apply, do not file Form CT-1040NR/PY.

Gross Income Test

You must file a Connecticut income tax return if your gross income for the 2005 taxable year exceeds:

- \$12,000 and you will file as married filing separately
- \$12,625 and you will file as single
- \$19,000 and you will file as head of household
- \$24,000 and you will file as married filing jointly

Gross income means all income you received in the form of money, goods, property, services not exempt from federal income tax, **and** any additions to income required to be reported on Form CT-1040NR/PY, *Schedule 1*.

Gross income includes, but is not limited to:

- Compensation for services, including wages, fees, commissions, taxable fringe benefits, and similar items;
- Gross income from a business;
- Capital gains;
- Interest and dividends;
- Gross rental income;
- Gambling winnings;
- Alimony;
- Taxable pensions and annuities;
- · Prizes and awards;

- Your share of income from partnerships, S corporations, estates, or trusts;
- IRA distributions;
- Unemployment compensation; and
- Federally taxable Social Security benefits.

The following examples explain the gross income test:

Example 1: A nonresident whose only income is from a sole proprietorship located in Connecticut files a federal Form 1040 and reports the following on Schedule C:

Gross Income \$100,000 Expenses (<u>\$92,000</u>) Net Income **\$8,000**

Because the **gross income** of \$100,000 exceeds the minimum requirement **and** the income is from a Connecticut source, this nonresident must file Form CT-1040NR/PY.

Example 2: A Connecticut part-year resident who files as single on Form CT-1040NR/PY received \$8,000 in federally nontaxable Social Security benefits and \$11,000 in interest income. Since nontaxable Social Security benefits are not included in gross income, the Connecticut part-year resident is not required to file a return unless Connecticut tax was withheld or estimated tax payments were made.

Example 3: A nonresident whose filing status is single for federal income tax purposes received \$12,625 in wage income from Connecticut employment and \$1,000 in federally-exempt interest from California state bonds. The taxpayer's federal gross income with additions from Form CT-1040NR/PY, *Schedule 1* (interest on state or local obligations other than Connecticut), is \$13,625. Therefore, the nonresident must file Form CT-1040NR/PY.

Relief From Joint Liability

In general, if you and your spouse file a joint income tax return, you are both responsible for paying the full amount of tax, interest, and penalties due on your joint return. However, in very limited, specific cases, relief may be granted if you believe all or any part of the amount due should be paid only by your spouse. You may request consideration by filing **Form CT-8857**, *Request for Innocent Spouse Relief (And Separation of Liability and Equitable Relief).* See **Special Notice 99(15)**, *Innocent Spouse Relief, Separation of Liability, and Equitable Relief.*

Title 19 Recipients

Title 19 recipients must file a Connecticut income tax return if the requirements for *Who Must File Form CT-1040NR/PY* are met.

However, if you do not have funds to pay your Connecticut income tax, complete **Form CT-19IT**, *Title 19 Status Release*, and attach it to the **front** of your Connecticut income tax return if the following two conditions apply:

- You were a Title 19 recipient during 2005; and
- Medicaid assisted in the payment of your long-term care in a nursing or convalescent home during 2005.

By completing this form, you authorize DRS to verify your Title 19 status for 2005 with the Department of Social Services.

Deceased Taxpayers

An executor, administrator, or surviving spouse must file a Connecticut income tax return, for that portion of the year before the taxpayer's death, for a taxpayer who died during the year if the requirements for *Who Must File Form CT-1040NR/PY* are met. The executor, administrator, or surviving spouse must check the box next to the deceased taxpayer's SSN on the front page of the return. The person filing the return must sign for the deceased taxpayer on the signature line and indicate the date of death.

A surviving spouse may file a joint return if the surviving spouse filed a joint federal income tax return. Write "Filing as surviving spouse" in the deceased spouse's signature block on the return. If both spouses died in 2005, their legal representative must file a final return. The Connecticut and federal filing status must be the same.

Claiming a Refund for a Deceased Taxpayer

If you are a surviving spouse filing jointly with your deceased spouse, you may claim the refund on the jointly-filed return. If you are a court-appointed representative, file the return **and** attach a copy of the certificate that shows your appointment. All other filers requesting the deceased taxpayer's refund must file the return and attach federal Form 1310, Statement of Person Claiming Refund Due a Deceased Taxpayer.

Income received by the estate of the decedent for the portion of the year after the decedent's death, and for succeeding taxable years until the estate is closed, must be reported each year on Form CT-1041, *Connecticut Income Tax Return for Trusts and Estates.*

Special Information for Nonresident Aliens

A nonresident alien must file a Connecticut income tax return if the requirements of Who Must File Form CT-1040NR/PY are met. In determining whether the Gross Income Test is met, the nonresident alien must take into account any income not subject to federal income tax under an income tax treaty between the U.S. and the country of which the nonresident alien is a citizen or resident. Income tax treaty provisions are disregarded for Connecticut income tax purposes. When filing their Connecticut income tax return, nonresident aliens must enter on Form CT-1040NR/PY, Line 1, the amount reported on federal Form 1040NR, Line 34, or federal Form 1040NR-EZ, Line 10. Any treaty income reported on federal Form 1040NR or Form 1040NR-EZ, and not subject to federal income tax, must be added to the nonresident alien's federal adjusted gross income on Form CT-1040, Schedule 1, Line 38, or Form CT-1040NR/PY, Schedule 1, Line 40.

If the nonresident alien does not have and is not eligible for an SSN, he or she must obtain an Individual Taxpayer Identification Number (ITIN) from the IRS and enter it in the space provided for an SSN.

A married nonresident alien may not file a joint Connecticut income tax return unless the nonresident alien is married to a citizen or resident of the U.S. and they have made an election to file a joint federal income tax return and, in fact, file a joint federal income tax return. Any married individual filing federal Form 1040NR or federal Form 1040NR-EZ is not eligible to file a joint federal income tax return or a joint Connecticut income tax return and must file as a married individual filing separately.

Resident, Part-Year Resident, or Nonresident

The following terms are used in this section:

Domicile (permanent legal residence) is the place you intend to have as your permanent home. It is the place you intend to return to whenever you are away. You can have only one domicile although you may have more than one place to live. Your domicile does not change until you move to a new location and definitely intend to make your permanent home there. If you move to a new location but intend to stay there only for a limited time (no matter how long), your domicile does not change. This also applies if you are working in a foreign country.

Permanent place of abode is a residence (a building or structure where a person can live) that you permanently maintain, whether or not you own it, and generally includes a residence owned by or leased to your spouse. A place of abode is not permanent if it is maintained only during a temporary stay for the accomplishment of a particular purpose.

You are a resident for the 2005 taxable year if:

- Connecticut was your domicile (permanent legal residence) for the entire 2005 taxable year; or
- You maintained a permanent place of abode in Connecticut during the entire 2005 taxable year **and** spent a total of more than 183 days in Connecticut during the 2005 taxable year.

Nonresident aliens who meet either of the above conditions are considered Connecticut residents even if federal Form 1040NR-EZ or federal Form 1040NR is filed for federal income tax purposes.

If you are a resident and any of the following is true for the 2005 taxable year, you must file **Form CT-1040EZ** or **Form CT-1040**:

- You had Connecticut income taxes withheld;
- You made estimated tax payments to Connecticut;
- You meet the gross income test; or
- You had a federal alternative minimum tax liability.

You are a **part-year resident** for the 2005 taxable year if you changed your permanent legal residence by moving into or out of Connecticut during the 2005 taxable year. Part-year residents may not elect to be treated as resident individuals.

If you are a part-year resident and you meet the requirements of *Who Must File Form CT-1040NR/PY* for the 2005 taxable year, you must file Form CT-1040NR/PY.

You are a **nonresident** for the 2005 taxable year if you are neither a resident nor a part-year resident for the 2005 taxable year.

If you are a nonresident and you meet the requirements of *Who Must File Form CT-1040NR/PY* for the 2005 taxable year, you must file Form CT-1040NR/PY.

Although you and your spouse file jointly for federal purposes, you may be required to file separate Connecticut returns. See *Special Rules for Married Individuals* on Page 14.

If you meet **all** of the conditions in Group A or Group B, you may be treated as a nonresident for 2005 even if your domicile was Connecticut.

Group A

- 1. You did not maintain a permanent place of abode in Connecticut for the entire 2005 taxable year;
- 2. You maintained a permanent place of abode outside of Connecticut for the entire 2005 taxable year; and

3. You spent not more than 30 days in the aggregate in Connecticut during the 2005 taxable year.

Group B

- 1. You were in a foreign country for at least 450 days during any period of 548 consecutive days;
- 2. During this period of 548 consecutive days, you did not spend more than 90 days in Connecticut and you did not maintain a permanent place of abode in Connecticut at which your spouse (unless legally separated) or minor children spent more than 90 days; **and**
- 3. During the nonresident portion of the taxable year in which the 548-day period begins, and during the nonresident portion of the taxable year in which the 548-day period ends, you were present in Connecticut for no more than the number of days that bears the same ratio to 90 as the number of days in such portion of the taxable year bears to 548. See the calculation below.

Number of days in the nonresident portion	v	00	=	Maximum days allowed in
548	X	90	=	Connecticut

See **Special Notice 2000(17)**, 2000 Legislation Affecting the Connecticut Income Tax.

Military Personnel Filing Requirements

Military personnel who claim Connecticut as a residence but are stationed elsewhere are subject to Connecticut income tax. If you enlisted in the service as a Connecticut resident and have not established a new domicile (permanent legal residence) elsewhere, you are required to file a resident income tax return unless you meet all of the conditions in Group A or Group B for being treated as a nonresident. See *Resident, Part-Year Resident, or Nonresident* on this page. The rate at which your other income is taxed for Connecticut income tax purposes has been affected by the enactment by Congress of the Service Members Civil Relief Act. See instructions for **Form CT-1040NR/PY**, Line 51, on Page 21.

If your permanent home (domicile) was outside Connecticut when you entered the military, you do not become a Connecticut resident because you are stationed and live in Connecticut. As a nonresident, your military pay is not subject to Connecticut income tax. However, income you receive from Connecticut sources while you are a nonresident (including your spouse's nonmilitary income) may be subject to Connecticut income tax.

Example: Jennifer is a resident of Florida. She enlisted in the Navy in Florida and was stationed in Groton, Connecticut. She earned \$38,000 in military pay.

If Jennifer had no other income ...

Since Jennifer resided and enlisted in Florida, she is considered a resident of Florida and does not have to file a Connecticut return. Military personnel are residents of the state in which they resided when they enlisted.

If Jennifer had a part-time job in Connecticut . . .

Her Connecticut source income from nonmilitary employment is taxable. Jennifer must file Form CT-1040NR/PY to report this income. Spouses of military personnel who are stationed in Connecticut may be considered residents of this state even if their domicile is elsewhere. See *Resident, Part-Year Resident, or Nonresident* on Page 7.

See **Informational Publication 2005(9)**, *Connecticut Income Tax Information for Military Personnel and Veterans.*

Combat Zone

The income tax return of any individual in the U.S. Armed Forces serving in a combat zone or injured and hospitalized while serving in a combat zone is due 180 days after returning. There will be no penalty or interest charged. For any individual who dies while on active duty in a combat zone or as a result of injuries received in a combat zone, no income tax or return is due for the year of death. If any tax was previously paid for the year of death, the tax will be refunded to the legal representative of the estate or to the surviving spouse upon the filing of a return on behalf of the decedent. In filing the return on behalf of the decedent, the legal representative or the surviving spouse should enter zero tax due and attach a statement to the return along with a copy of the death certificate.

Combat zone is an area designated by the President of the United States as a combat zone by executive order. A combat zone also includes an area designated by the federal government as a *qualified hazardous duty area*.

Members of the U.S. Armed Forces serving in the military operations in the Kosovo, Afghanistan, or Arabian Peninsula regions are eligible for the 180 day extension allowed to individuals serving in a combat zone. Spouses of military personnel and civilians supporting the military in these regions who are away from their permanent duty stations but are not within the designated combat zone are also eligible for the extension. Individuals requesting an extension under combat zone provisions should print both the name of the combat zone and the operation they served with at the top of their Connecticut return. This is the same combat zone or operation name that is provided on their federal income tax return.

How Nonresidents and Part-Year Residents Are Taxed

If you are a nonresident or a part-year resident, your tax liability is computed based upon the greater of your Connecticut adjusted gross income or your total income from Connecticut sources.

You must calculate the tax in the same manner as a resident individual. Then, prorate the tax based upon the percentage of your Connecticut adjusted gross income derived from or connected with Connecticut sources.

Connecticut Adjusted Gross Income

For the purpose of completing Form CT-1040NR/PY, Connecticut adjusted gross income is your federal adjusted gross income as reported on federal Form 1040, Line 37; federal Form 1040A, Line 21, or federal Form 1040EZ, Line 4, adding or subtracting the Connecticut modifications that are required to be reported on Form CT-1040NR/PY, *Schedule 1*.

Connecticut Source Income of a Nonresident

Connecticut source income of a nonresident is income derived from or connected with sources within Connecticut when the income is:

- Attributable to ownership or disposition of real or tangible personal property within Connecticut including but not limited to the income from the rental or sale of the property;
- Attributable to compensation for services performed in Connecticut or income from a business, trade, profession, or occupation carried on in Connecticut (including income derived directly or indirectly by athletes, entertainers, or performing artists from closed-circuit and cable television transmissions of irregularly scheduled events if the transmissions are received or exhibited within Connecticut);
- Unemployment compensation received from the Connecticut Department of Labor;
- From a partnership doing business in Connecticut;
- From an S corporation doing business in Connecticut;
- From a trust or estate with income derived from or connected with sources within Connecticut;
- From a nonqualified deferred compensation plan for services performed wholly within Connecticut; or
- From reportable Connecticut Lottery winnings. Winnings from the Connecticut Lottery, including Powerball, are reportable if the winner was issued a federal Form W-2G by the Connecticut Lottery Corporation. In general, the Connecticut Lottery Corporation is required to issue a federal Form W-2G to a winner if the Connecticut Lottery winnings, including Powerball, are \$600 or more and at least 300 times the amount of the wager. See Informational Publication 2005(16), Connecticut Income Tax Treatment of State Lottery Winnings Received by Residents and Nonresidents of Connecticut.

In general, Connecticut source income of a nonresident **does not include** the following income even if it was included in your federal adjusted gross income:

- Distributions from pension or retirement plans (such as 401K plans);
- Interest, dividends, or gains from the sale or exchange of intangible personal property unless that property is employed in a business, trade, profession, or occupation carried on in Connecticut;
- Compensation received for active service in the U.S. military;
- Dividends from a corporation doing business in Connecticut;
- Compensation you received from an interstate rail carrier, interstate motor carrier, or an interstate motor private carrier;
- Gambling winnings (other than reportable Connecticut Lottery winnings shown on federal Form W-2G). See **Informational Publication 2005(15)**, *Connecticut Income Tax Treatment of Gambling Winnings Other Than State Lottery Winnings*;
- Interest you earned from a Connecticut bank (unless earned by a Connecticut business); or
- Income you received from business or employment activities in Connecticut that are considered casual, isolated, or inconsequential.

Activities Considered to Be Casual, Isolated, or Inconsequential

In general, activities that meet one of the following tests are considered casual, isolated, or inconsequential:

1. **\$6,000 test** - The gross income from the presence of a nonresident in Connecticut does not exceed \$6,000 in the taxable year.

An employee's wages for services performed in Connecticut are taxable, regardless of the amount, unless the employee's services meet the Ancillary Activity Test. Also, reportable Connecticut Lottery winnings are taxable regardless of the amount.

2. Ancillary Activity Test - The nonresident's presence in Connecticut is ancillary to his or her primary business or employment duties performed at a base of operations outside of Connecticut. Ancillary activities are those activities that are secondary to the individual's primary out-of-state duties, and include such things as presence in the state for planning, training, attendance at conferences or symposia, etc.

Connecticut Source Income of a Part-Year Resident

Connecticut source income of a part-year resident is the sum of:

- 1. Connecticut adjusted gross income for the part of the year you were a resident;
- 2. Income derived from or connected with Connecticut sources for the part of the year you were a nonresident; **and**
- 3. Special accruals.

Items Subject to Special Accrual

A part-year resident must recognize and report items of income, gain, loss, or deduction on the accrual basis, regardless of the method of accounting normally used. In general, an item of income is subject to special accrual if the right to receive it is fixed and the amount to be paid is determinable with reasonable accuracy at the time residency status is changed.

Change From Resident to Nonresident

If you moved out of Connecticut during the taxable year, you must include, in calculating your Connecticut adjusted gross income for the period of your Connecticut residency, all items of income, gain, loss, or deduction you would be required to include if you were filing a federal income tax return for the same period on the accrual basis, together with any other accruals that are not otherwise includible or deductible for federal or Connecticut income tax purposes (such as deferred gains on installment obligations). Include items of special accrual with other items of income, gain, loss, and deduction reported for your residency period. See *Schedule CT-1040AW Instructions* on Page 31.

Example 1: Laura, a part-year resident who moved out of Connecticut in June 2005, sold property on the installment basis in April 2005. She will receive annual installment payments for five years. She must accrue the entire gain on the sale of the property to the portion of 2005 when she was a resident of Connecticut because her right to receive the gain was fixed and the amount was determinable before the time she changed her residency.

Example 2: Rick, a resident of Connecticut, retired from his Connecticut employment on September 1, 2005, and moved to Florida. His employer notified him on August 15, 2005, that he would receive a \$1,000 bonus on September 15, 2005. He must accrue the \$1,000 bonus to the portion of 2005 when he was a resident because the right to receive the bonus was fixed and the amount was determinable before the time he changed his residency.

Example 3: Cindy, a Connecticut resident, won the Connecticut Lottery in 2005. The proceeds from her wager were reported on federal Form W-2G. Cindy will receive her winnings on the installment basis for twenty years. During the 2005 taxable year, Cindy moved out of Connecticut and is a part-year resident because she changed her permanent legal residence. Ordinarily, Cindy's Connecticut Lottery winnings would be subject to special accrual; however, Cindy may avoid special accrual on those lottery winnings as long as the Connecticut Lottery Corporation continues to withhold Connecticut income tax from those winnings. Cindy will remain subject to Connecticut income tax for the years during which the lottery winnings are received.

If Cindy won another state's lottery during 2005, she would be subject to Connecticut income tax while a Connecticut resident. If Cindy moves out of Connecticut, and is a part-year resident because she changed her permanent legal residence, her lottery winnings would be subject to special accrual.

Payment of Tax

If you moved out of Connecticut during the taxable year and you have items of income or gain subject to special accrual, you must either:

- Include the items of accrual in the calculation of tax in the year you changed your residence; **or**
- File a surety bond or other security and pay the tax as a nonresident in the year(s) the income is actually received.

Surety Bond

You may elect to defer the payment of Connecticut income tax on items of special accrual by filing a surety bond with DRS in an amount not less than the amount of the additional Connecticut income tax that would be payable if no surety bond or other security were filed. If you choose this option, you must file Form CT-1040NR/PY for the taxable year when you change your residence. Include a separate statement showing the nature and amount of each item of special accrual as of the date of change of residence together with a computation of the additional Connecticut income tax which would be due if the election to file a surety bond had not been made. For further information on the requirements for a surety bond, contact DRS and request a copy of Conn. Agencies Regs. §12-717(c)(4)-1, Form CT-12-717A, Change of Resident Status - Special Accruals, Connecticut Surety Bond Form, and Form CT-12-717B, Change of Resident Status - Special Accruals, Other Acceptable Security Form.

Change From Nonresident to Resident

If you moved into Connecticut during the taxable year, items of income, gain, loss, or deduction that accrue to the period of the year prior to your Connecticut residency are not included in your Connecticut source income. However, items of income which are derived from or connected with Connecticut sources may **not** be accrued to the nonresident period and must be included in calculating your Connecticut source income for that year. **Example:** Jennifer was a California resident from January 1, 2005, until July 31, 2005. She became a Connecticut resident on August 1. While a resident of California, Jennifer earned \$10,000 for work performed in that state, but she did not receive payment for that work until September 30, 2005.

Jennifer also owned a condominium in Connecticut, which she rented to a third party from January 1 to July 31, 2005. She received payment of the rent for the first four months of the year while she was living in California, and she received the remaining payments after she became a Connecticut resident.

Jennifer will file a Connecticut part-year resident return for 2005. The \$10,000 of California source income earned before Jennifer changed her residency is accrued to her nonresidency period even though she received the payment after becoming a Connecticut resident. The rental payments from Connecticut real estate are considered Connecticut source income regardless of when she received this income. Therefore, the entire amount of rental income is includable in her Connecticut adjusted gross income and none of it is subject to special accrual.

Forms and Schedules Included in This Booklet

In addition to Form CT-1040NR/PY, this booklet contains several forms you may have to complete. The following is a brief description of these forms and an explanation of who should complete them.

Form	Who Should Complete	
Schedule CT-SI Parts 1 and 2	All nonresidents and part-year residents	
Employee Apportionment Worksheet	A nonresident employee or part-year employee (for his or her nonresidency period) who worked in and outside of Connecticut and does not know the actual amount of Connecticut source income.	
Schedule CT-1040AW	All part-year residents	
Schedule CT-1040BA	A self-employed nonresident or part-year resident (for his or her nonresidency period) who carried on business both in and outside of Connecticut.	

Taxable Year and Method of Accounting

You must use the same taxable year for Connecticut income tax purposes you use for federal income tax purposes. Most individuals use the calendar year as their taxable year for federal income tax purposes. However, if the calendar year is not your taxable year for federal income tax purposes, references in this booklet to 2005 are references to your taxable year beginning during 2005.

You must use the same method of accounting for Connecticut income tax purposes you use for federal income tax purposes.

If your taxable year or method of accounting is changed for federal income tax purposes, the same change must be made for Connecticut income tax purposes.

When to File

Your Connecticut income tax return is due on or before April 15, 2006. If you are not a calendar year filer, your return is due on or before the fifteenth day of the fourth month following the close of your taxable year. If the due date falls on a Saturday, Sunday, or legal holiday, the next business day is the due date. Your return will meet the timely filed and timely payment rules if the U.S. Postal Service cancellation date, or the date recorded or marked by a designated private delivery service (PDS) using a designated type of service, is on or before the due date. Not all services provided by these designated PDSs qualify.

The following are the designated PDSs and designated types of service at the time of publication:

DHL Express (DHL) DHL Same Day Service DHL Next Day 10:30 a.m. DHL Next Day 12:00 p.m. DHL Next Day 3:00 p.m. DHL 2nd Day Service 		
Federal Express (FedEx) • FedEx Priority Overnight • FedEx Standard Overnight • FedEx 2Day • FedEx International Priority • FedEx International First	United Parcel Service (UPS) UPS Next Day Air UPS Next Day Air Saver UPS 2nd Day Air UPS 2nd Day Air A.M. UPS Worldwide Express Plus UPS Worldwide Express	

This list is subject to change. See **Policy Statement 2005(4)**, *Designated Private Delivery Services and Designated Types of Service*.

If **Form CT-1040NR/PY** is filed late, or all the tax due is not paid with the return, see *Interest and Penalties* on Page 12 to determine if interest and penalty must be reported with the return.

Extension Requests



Extension of Time to File To request an extension of time to file your return, you must file

Form CT-1040 EXT, *Application for Extension of Time to File Connecticut Income Tax Return for Individuals*, and pay all the tax you expect to owe on or before the due date. Visit: **www.ct.gov/DRS** to file your extension over the internet. If you pay your expected 2005 Connecticut income tax due by credit card, you do not need to file Form CT-1040 EXT. See Form CT-1040 EXT included in this booklet.

Form CT-1040 EXT extends only the time to file your return; it does not extend the time to pay your tax due. See *Interest and Penalties* on Page 12 if you do not pay all the tax due with your request for extension.

If you expect to owe no additional Connecticut income tax for the 2005 taxable year, after taking into account any Connecticut income tax withheld from your wages or any estimated Connecticut income tax payments you have made, or both, and you have requested an extension of time to file your 2005 federal income tax return, you are not required to file Form CT-1040EXT. Please keep a copy of your federal Form 4868 for your records.

U.S. Citizens Living Abroad

If you are a U.S. citizen or resident living outside the United States and Puerto Rico, or if you are in the armed forces of the United States serving outside the United States and Puerto Rico, and are unable to file a Connecticut income tax return on time, you must file Form CT-1040 EXT. You must also pay the amount of tax due on or before the original due date of the return.

Include with Form CT-1040 EXT a statement that you are a U.S. citizen or resident living outside the United States and Puerto Rico, or in the armed forces of the United States serving outside the United States and Puerto Rico, and that you qualify for a federal automatic extension. If your application is approved, the due date will be extended for six months. If you are still unable to file your return and you were granted an additional extension of time to file for federal purposes, you may file your Connecticut return using the federal extension due date. A copy of the federal Form 2350 approval notice must be attached to the front of your Connecticut return.

Extension of Time to Pay

You may be eligible for a six-month extension of time to pay the tax due if you can show paying the tax by the due date will cause undue hardship. You may request an extension by filing **Form CT-1127**, *Application for Extension of Time for Payment* of Income Tax, on or before the due date of the original return.

Attach Form CT-1127 to the front of Form CT-1040NR/PY or Form CT-1040 EXT and send it on or before the due date. As evidence of the need for extension, you must attach:

- An explanation of why you cannot borrow money to pay the tax due;
- A statement of your assets and liabilities; and
- An itemized list of your receipts and disbursements for the preceding three months.

If an extension of time to pay is granted and you pay all the tax due in full by the end of the extension period, a penalty will not be imposed. However, interest will accrue on any unpaid tax from the original due date. You should make payments as soon as possible to reduce the interest you would otherwise owe. To ensure proper posting of your payment, write your SSN(s) (optional) and "2005 Form CT-1040NR/PY" on the front of your check or money order. Mail payments to:

Department of Revenue Services Accounts Receivable Unit PO Box 5088 Hartford CT 06102-5088

Where to File

For **refunds and all other tax forms without payment** enclosed, use the mailing label with this address and mail your return to:

Department of Revenue Services PO Box 2968 Hartford CT 06104-2968

For **all tax forms with payment** enclosed, use the mailing label with this address and mail your return with payment to:

Department of Revenue Services PO Box 2969 Hartford CT 06104-2969

Estimated Tax Payments

You must make estimated income tax payments if your Connecticut income tax (after tax credits) minus Connecticut tax withheld is \$1,000 or more, and you expect your Connecticut income tax withheld to be less than your required annual payment for the 2006 taxable year.

Your required annual payment for the 2006 taxable year is the lesser of:

- 90% of the income tax shown on your 2006 Connecticut income tax return; or
- **100%** of the income tax shown on your **2005 Connecticut income tax return** if you filed a 2005 Connecticut income tax return that covered a 12-month period.

You do not have to make estimated income tax payments if:

- You were a Connecticut resident during the 2005 taxable year and you did not file a 2005 income tax return because you had no Connecticut income tax liability; or
- You were a nonresident or part-year resident with Connecticut source income during the 2005 taxable year and you did not file a 2005 income tax return because you had no Connecticut income tax liability.

If you were a nonresident or part-year resident and you did **not** have Connecticut source income during the 2005 taxable year, you **must** use 90% of the income tax shown on your 2006 Connecticut income tax return as your required annual payment.

Annualized Income Installment Method

If your income varies throughout the year, you may be able to reduce or eliminate the amount of your estimated tax payment for one or more periods by using the annualized income installment method. See **Informational Publication 2005(27)**, *A Guide to Calculating Your Annualized Estimated Income Tax Installments and Worksheet CT-1040 AES*.

Filing Form CT-1040ES

Use **Form CT-1040ES**, *Estimated Connecticut Income Tax Payment Coupon for Individuals*, to make estimated Connecticut income tax payments for 2006. If you made estimated tax payments in 2005, you will automatically receive coupons for the 2006 taxable year in mid-January. They will be preprinted with your name, address, and SSN. To ensure that your payments are properly credited, use the preprinted coupons.

If you did not make estimated tax payments in 2005, use Form CT-1040ES, included in this booklet, to make your first estimated income tax payment. If you file this form, additional preprinted coupons will be mailed to you.

You may pay your 2006 estimated Connecticut income tax payments by credit card. See Form CT-1040ES included in this booklet. You may also file and pay your Connecticut estimated tax using *WebFile*. Visit our website at **www.ct.gov/DRS** and click on the *WebFile* logo for more information.

To avoid making estimated tax payments, you may request that your employer withhold additional amounts from your wages to cover the taxes on other income. You can make this change by giving your employer a revised **Form CT-W4**, *Employee's Withholding Certificate*. For help in determining the correct amount of Connecticut withholding to be withheld from your wage income, see **Informational Publication 2006(7)**, *Is My Connecticut Withholding Correct*?

Special Rules for Farmers and Fishermen

If you are a farmer or fisherman (as defined in I.R.C. §6654(i)(2)) who is required to make estimated income tax payments, you must make only **one** payment. Your payment is due on or before January 15, 2007, for the 2006 taxable year. The required installment is the lesser of $66^{2/3}$ % of the income tax shown on your 2006 Connecticut income tax return or 100% of the income tax shown on your 2005 Connecticut income tax return.

A farmer or fisherman who files a 2006 Connecticut income tax return on or before March 1, 2007, and pays in full the amount computed on the return as payable on or before that date, will not be charged interest for underpayment of estimated tax.

Farmers or fishermen who use these special rules **must** complete and attach **Form CT-2210**, *Underpayment of Estimated Tax by Individuals, Trusts, and Estates*, to their Connecticut income tax return to avoid being billed for interest on the underpayment of estimated income tax. Be sure to check Box D of Form CT-2210, Part I, and the box for Form CT-2210 on the front of Form CT-1040NR/PY. See **Informational Publication 2005(12)**, *Farmer's Guide to Sales and Use Taxes, Motor Vehicle Fuels Tax, Estimated Income Tax, and Withholding Tax.*

Interest on Underpayment of Estimated Tax

You may be charged interest if you did not pay enough tax through withholding or estimated payments, or both, by any installment due date. This is true even if you are due a refund when you file your tax return. Interest is calculated separately for each installment. Therefore, you may owe interest for an earlier installment even if you paid enough tax later to make up the underpayment. Interest at 1% (.01) per month or fraction of a month will be added to the tax due until the **earlier of** April 15, 2006, or the date on which the underpayment is paid. A taxpayer who files a 2005 Connecticut income tax return on or before January 31, 2006, and pays in full the amount computed on the return as payable on or before that date, will not be charged interest for failing to make the estimated payment due January 15, 2006.

A farmer or fisherman (as defined in I.R.C. (1)(2)) who is required to make estimated income tax payments will not be charged interest for failing to make the estimated payment due January 15, 2006, if he or she files a 2005 Connecticut income tax return on or before March 1, 2006, and pays in full the amount computed on the return as payable on or before that date.

Filing Form CT-2210

You may be charged interest if your 2005 Connecticut income tax (after tax credits) minus Connecticut tax withheld is \$1,000 or more. Use Form CT-2210 to calculate interest on the underpayment of estimated tax. Form CT-2210 and detailed instructions are available from DRS. However, this is a complex form and you may prefer to have DRS calculate the interest. If so, do not file Form CT-2210 and DRS will send you a bill.

Interest and Penalties

In general, interest and penalty apply to any portion of the tax not paid on or before the original due date of the return.

Interest

If you do not pay the tax when due, you will owe interest at 1% (.01) per month or fraction of a month until the tax is paid in full.

If you did not pay enough tax through withholding or estimated payments, or both, by any installment due date, you may be charged interest. This is true even if you are due a refund when you file your tax return. See *Interest on Underpayment of Estimated Tax* on this page.

Interest on underpayment or late payment of tax cannot be waived.

2006 Estimated Tax Due Dates Due dates of installments and the amount of required payments for 2006 calendar year taxpayers are:		
April 15, 2006	25% of your required annual payment	
June 15, 2006	25% of your required annual payment (A total of 50% of your required annual payment should be paid by this date.)	
September 15, 2006 25% of your required annual payment (A total of 75% of your required annual payment should be paid by this date.)		
January 15, 2007	January 15, 2007 25% of your required annual payment (A total of 100% of your required annual payment should be paid by this date.)	
An estimate will be considered timely filed if received on or before the due date, or if the date shown by the U.S. Postal Service cancellation mark is on or before the due date. Taxpayers who report on other than a calendar year basis should use their federal estimated tax installment due dates. If the due date falls on a Saturday, Sunday, or legal holiday, the next business day is the due date.		

Penalty for Late Payment or Late Filing

The penalty for late payment or underpayment of income or use tax is 10% (.10) of the tax due. If a request for an extension of time has been granted, you can avoid a penalty for failure to pay the full amount due by the original due date if you:

- Pay at least 90% (.90) of the income tax shown to be due on the return on or before the original due date of the return; **and**
- Pay the balance due with the return on or before the extended due date.

If no tax is due, DRS may impose a \$50 penalty for the late filing of any return or report that is required by law to be filed.

Penalty for Failure to File

If you do not file your return and DRS files a return for you, the penalty for failure to file is 10% (.10) of the balance due or \$50, whichever is greater. If you are required to file **Form CT-1040X**, *Amended Connecticut Income Tax Return for Individuals*, and fail to do so, a penalty may be imposed.

Waiver of Penalty

You may be able to have your penalty waived if the failure to file or pay tax on time was due to a reasonable cause and was not intentional or due to neglect. However, interest **cannot** be waived. Before a penalty waiver can be granted, all tax and interest must be paid.

All requests must include:

- A clear and complete written explanation;
- Your name and SSN;
- The taxable filing period;
- The name of the original form filed or billing notice received; and
- Documentation supporting your explanation.

Attach your request to the **front** of your tax return **or** mail separately with a copy of your tax return to:

Department of Revenue Services Penalty Review Committee PO Box 5089 Hartford CT 06102-5089

Refund Information

If you have a touch-tone phone, you may check on the status of your refund anytime by calling **1-800-382-9463** (in-state) or **860-297-5962** (from anywhere). Be ready to provide your SSN (and your spouse's, if filing jointly) and the exact amount of the refund you requested.

You should allow eight to ten weeks before calling to check on the status of your refund. If DRS does not issue your refund on or before the ninetieth day after we receive your claim for refund, you may be entitled to interest on your overpayment at the rate of $\frac{2}{3}$ % for each month or fraction of a month between the ninetieth day following receipt of your claim for a refund or the due date of your return, whichever is later, and the date of notice that your refund is due.

Offset Against Debts

If you are due a refund but have not paid certain obligations to Connecticut state agencies or the IRS, all or part of your overpayment may be used to pay all or part of these outstanding debts or taxes. You will be advised by mail if your refund is reduced for this reason and will be given information directing you to the agency to contact if you wish to appeal. Your refund may also be reduced if you owe penalty and interest on late-filed or underpaid Connecticut income tax returns.

Nonobligated Spouse

When a joint return is filed and only one spouse owes past-due child support or a debt to any Connecticut state agency, the spouse who is not obligated may be eligible to claim a share of a joint income tax refund. A nonobligated spouse who received income in 2005 and who made Connecticut income tax payments (withholding or estimates) for the 2005 taxable year may be eligible to claim his or her share of any refund if:

- A joint Connecticut tax return was filed for 2005; and
- An overpayment of tax was made.

If you are a nonobligated spouse, you may claim your share of a joint refund by filing **Form CT-8379**, *Nonobligated Spouse Claim*. When filing Form CT-8379, attach all W-2 and 1099 forms showing Connecticut income tax withheld. Remember to check the box on the front of your Connecticut income tax return and attach Form CT-8379 to the front of your return.

Do **not** use Form CT-8379 to claim your share of a Connecticut refund that was applied to federal taxes you owe to the IRS. You must contact the IRS Office of the Local Taxpayer Advocate in Hartford, Connecticut at 860-756-4555.

Completing Form CT-1040NR/PY

Before you begin, gather all your records, including your federal W-2s (wages), W-2Gs (winnings), 1099-Rs (pensions), and other 1099 forms. Use this information to complete your federal income tax return. The information on your federal return is needed to complete your Connecticut return.

1 Taxpayer Information

Social Security Number

The preprinted label **does not** include your Social Security Number (SSN). Therefore, you **must** enter your SSN in the space provided above your name. If you file a joint return, enter your SSN and your spouse's SSN in the order they appear on your federal return. If you are a nonresident alien and do not have an SSN, enter your Individual Taxpayer Identification Number (ITIN) in the space provided above your name. Nonresident aliens who have applied for an ITIN from the Internal Revenue Service by filing Form W-7 but have not received the ITIN before filing their Connecticut tax return should attach a copy of the federal Form W-7 and write "ITIN applied for/W-7 attached" in the Social Security box on the Connecticut return. If the taxpayer is deceased see *Deceased Taxpayers* on Page 6.

Filing Status

Check the appropriate box to indicate your filing status. Generally, your filing status must match your federal income tax filing status for this year. If you are not certain of your filing status for 2005, consult the information in your federal income tax booklet or call the IRS at 1-800-829-1040.

If your filing status is qualifying widow(er) with dependent child on federal Form 1040 or 1040A, check the box on **Form CT-1040NR/PY** for "Married filing jointly or Qualifying widow(er) with dependent child." **Do not** enter your deceased spouse's name or SSN in the spaces provided for Spouse's Name and Spouse's SSN.

Name and Address

Be sure the information on the label is correct. Do not use this label if any of the information is incorrect. Print or type the correct information in the name and address spaces on your return. If there is no preprinted label, print or type the information requested in the space provided at the top of **Form CT-1040NR/PY**.

If your return is being completed by someone else, take your booklet to your tax preparer so the preparer can attach the label to your return.

Special Rules for Married Individuals

When one spouse is a Connecticut **resident** or a **nonresident** and the other spouse is a **part-year resident**, **each** spouse who is required to file a Connecticut income tax return **must** file as married filing separately.

When one spouse is a Connecticut **resident** and the other is a **nonresident**, **each** spouse who is required to file a Connecticut income tax return **must** file as married filing separately **unless**:

- They file jointly for federal income tax purposes; and
- They elect to be treated as if both were Connecticut residents for the entire taxable year.

Where both spouses are part-year residents and move into or out of Connecticut at different times during the taxable year, both spouses must file as married filing separately.

If both spouses are part-year residents and moved into or out of Connecticut on the same day and filed jointly for federal income tax purposes, a joint Connecticut income tax return must be filed.

Where both spouses are nonresidents and only one spouse has Connecticut source income, the spouse who is required to file a Connecticut income tax return must file as married filing separately **unless**:

- They file jointly for federal income tax purposes; and
- They elect to be treated as if both had Connecticut source income.

When one spouse is a **nonresident alien** and the other is a **citizen** or **resident** of the U.S., **each** spouse who is required to file a Connecticut income tax return **must** file as married filing separately **unless**:

- An election is made by the nonresident alien and his or her spouse to file a joint federal income tax return;
- A married filing joint return is filed for federal income tax purposes; **and**
- The spouses are otherwise required or permitted to file a joint Connecticut income tax return.

The election to file a joint return means that the joint federal adjusted gross income **must** be used on Form CT-1040NR/PY, Line 1. It also means the spouse who would not otherwise be required to file is now jointly and severally liable for any tax liability associated with the filing of the income tax return. The Connecticut income tax calculated using the joint income must be prorated based on the income of the spouse derived from or connected with sources in Connecticut.

If you are filing a joint federal return with your spouse but are required to file a separate Connecticut return, each of you will have to recompute your federal adjusted gross income as if you were each filing as married filing separately for federal income tax purposes. Enter on Form CT-1040NR/PY, Line 1, **your** income as recalculated.

Rounding Off to Whole Dollars

You must round off cents to the nearest whole dollar on your return and schedules. Round down to the next lowest dollar all amounts that include 1 through 49 cents. Round up to the next highest dollar all amounts that include 50 through 99 cents. However, if you need to add two or more amounts to compute the amount to enter on a line, include cents and round off **only** the total. If you do not round, DRS will disregard the cents.

Example: Add two amounts (\$1.29 + \$3.21) to compute the total (\$4.50) to enter on a line. \$4.50 is rounded to \$5.00 and entered on the line.

2 Calculate Your Tax

Line 1 - Federal Adjusted Gross Income

Enter your federal adjusted gross income from your 2005 federal income tax return. This is the amount reported on

federal Form 1040, Line 37; federal Form 1040A, Line 21; or federal Form 1040EZ, Line 4.

Nonresidents aliens, see *Special Information for Nonresident Aliens* on Page 6.

Line 2 - Additions

Enter the amount from Form CT-1040NR/PY, *Schedule 1*, Line 41. See *Additions to Federal Adjusted Gross Income* on Page 18.

Line 3

Add Line 1 and Line 2. Enter the total on Line 3.

Line 4 - Subtractions

Enter the amount from Form CT-1040NR/PY, *Schedule 1*, Line 52. See *Subtractions From Federal Adjusted Gross Income* on Page 19.

Line 5 - Connecticut Adjusted Gross Income

Subtract Line 4 from Line 3 and enter the result on Line 5. This is your Connecticut adjusted gross income.

Line 6 - Income From Connecticut Sources

Complete **Schedule CT-SI**. See *Schedule CT-SI Instructions* on Page 25. Enter the income from Connecticut sources from Schedule CT-SI, Line 30.

Line 7

Enter the greater of Line 5 or Line 6 on Line 7. If Line 5 and Line 6 are equal, enter that amount on Line 7. If the amount on Line 7 is zero or less, go to Line 12 and enter "0."

Line 8 - Income Tax

Let the Income Tax Calculator calculate your tax for you. Visit: www.ct.gov/DRS

If the amount on Line 7 is: \$12,000 or less for married filing separate individuals; \$12,625 or less for single individuals; \$19,000 or less for head of household individuals; or \$24,000 or less for married filing joint individuals, enter "0" on Line 8. You do not owe any income tax. Otherwise, calculate your tax using one of the following methods:

- **Tax Tables** If Line 7 is less than or equal to \$102,000, you may use the *Tax Tables* on Page 39 to find your tax. Be sure to use the correct column in the *Tax Tables*. After you have found the correct tax, enter that amount on Line 8.
- **Tax Calculation Schedule** You **must** use the *Tax Calculation Schedule* to figure your tax if Line 7 is more than \$102,000. You may also use the *Tax Calculation Schedule* if Line 7 is less than or equal to \$102,000. This schedule is found at the end of this booklet.

Nonresidents or part-year residents must calculate the tax in the same manner as resident individuals. Then, nonresidents or part-year residents prorate the tax based upon the percentage of their Connecticut adjusted gross income derived from or connected with Connecticut sources.

Example 1: Sandy, a nonresident individual whose filing status is single, worked in Connecticut during the entire 2005 taxable year. Sandy entered \$40,000 on Form CT-1040NR/PY, Line 5, and \$20,000 on Form CT-1040NR/PY, Line 6. Because the amount on Line 5 is greater than the amount on Line 6, Sandy would enter \$40,000 on Form CT-1040NR/PY, Line 7. Sandy

would then find the tax on \$40,000 in the *Tax Tables* and would enter \$1,620 on Form CT-1040NR/PY, Line 8. Sandy would then divide Line 6 by Line 5 and enter 50% (.50) on Line 9. Therefore, Sandy's Connecticut income tax is \$810 (\$1,620 x .50) and she would enter this amount on Form CT-1040NR/PY, Line 10.

Example 2: William, a part-year resident individual whose filing status is single, moved from Connecticut to Rhode Island on August 15, 2005. William entered \$20,000 on Form CT-1040NR/PY, Line 5, and \$40,000 on Form CT-1040NR/PY, Line 6. Because the amount on Line 6 is greater than the amount on Line 5, William would enter \$40,000 on Form CT-1040NR/PY, Line 7. William would then find the tax on \$40,000 in the *Tax Tables* and enter \$1,620 on Form CT-1040NR/PY, Line 8. Because the amount on Line 6 is greater than the amount on Line 5, William would enter 1.0000 on Line 9. Therefore, William's Connecticut income tax is \$1,620 (\$1,620 x 1.0000) and he would enter this amount on Form CT-1040NR/PY, Line 10.

Line 9

If Line 5 is greater than Line 6, divide Line 6 by Line 5 and enter the result on Line 9. If the result is less than zero, enter "0." If Line 6 is equal to or greater than Line 5, enter 1.0000. **Do not** enter a number that is less than zero or greater than one. Round to four decimal places.

Line 10

Multiply Line 9 by Line 8 and enter the result on Line 10.

Line 11 - Credit for Income Taxes Paid to Qualifying Jurisdictions (Part-Year Residents Only)

If all or part of the income reported on this return for the period of your Connecticut residency is subject to income tax in a qualifying jurisdiction and you have filed a return and paid income taxes to that jurisdiction, complete Form CT-1040NR/PY, *Schedule 2*, and enter the amount from Line 61 here. See *Schedule 2 - Credit for Income Taxes Paid to Qualifying Jurisdictions (Part-Year Residents Only)* on Page 21.

The credit for income tax paid to other jurisdictions is limited to part-year residents for the period of their Connecticut residency.

You must attach a copy of your return filed with the qualifying jurisdiction(s) or the credit will be disallowed.

Line 12

Subtract Line 11 from Line 10. Enter the result on Line 12. If Line 11 is greater than Line 10, enter "0."

Line 13 - Connecticut Alternative Minimum Tax

If you were required to pay the federal alternative minimum tax for 2005, you must file **Form CT-6251**, *Connecticut Alternative Minimum Tax Return - Individuals*. Enter on Line 13 the amount shown on Form CT-6251, Line 23.

Line 14

Add Line 12 and Line 13. Enter the total on Line 14.

Line 15 - Adjusted Net Connecticut Minimum Tax Credit

Enter the amount from **Form CT-8801**, *Credit for Prior Year's Connecticut Minimum Tax for Individuals, Trusts, and Estates,* on Line 15. If you did not pay Connecticut alternative minimum tax in 1994 or thereafter, or if you entered an amount on Form CT-1040NR/PY, Line 13, enter "0."

Line 16 - Connecticut Income Tax

Subtract Line 15 from Line 14. Enter the result on Line 16. If less than zero, enter "0."

Line 17 - Individual Use Tax

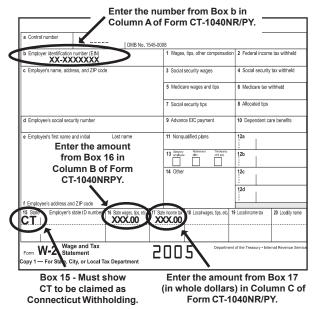
Complete *Schedule 3* on Page 4 of Form CT-1040NR/PY. Enter on Line 17 the total use tax due as reported on *Schedule 3*, Line 62. You **must** enter "0" if no Connecticut use tax is due; otherwise you will not have filed a use tax return.

Line 18 and Line 19

Add Line 16 and Line 17. Enter the total on Line 18 and Line 19.

3 Payments

Line 20 - Connecticut Tax Withheld



For each federal Form W-2, W-2G, or 1099, where Connecticut income tax was withheld, enter the following on Lines 20a through 20g:

Column A: Enter the Employer Identification Number.

Column B: Enter the amount of Connecticut Wages, Tips, etc.

Column C: Enter the amount of Connecticut income tax withheld.

You **must** complete all columns or your Connecticut withholding will be disallowed. Do **not** include tax withheld for other states or federal income tax withholding.

Nonresident partners or shareholders: Complete Columns A and C by entering information from **Schedule CT K-1**, *Member's Share of Certain Connecticut Items*, Part III, Line 1. Remember to check the box indicating that the withholding is from Schedule CT K-1.

If you have **more than seven** federal Forms W-2, W-2G, or 1099 showing Connecticut income tax withheld, you must complete **Supplemental Schedule CT-1040WH**, *Connecticut Income Tax Withholding* (located in booklet). Enter on Supplemental Schedule CT-1040WH only Connecticut income tax withholding amounts that were not previously reported on Form CT-1040NR/PY. Enter the total from Supplemental Schedule CT-1040WH, Line 3, on the last line of Column C, Line 20h.

Add all entries in Column C (including the additional amount from Supplemental Schedule CT-1040WH) and enter the total Connecticut income tax withheld on Line 20.

Do not send copies of W-2, W-2G, 1099, and Schedule

CT K-1 forms. Keep these for your records. They may be requested by DRS at a later date. When filing **Form CT-8379**, *Nonobligated Spouse Claim*, attach all W-2 and 1099 forms showing Connecticut income tax withheld.

Line 21 - All 2005 Estimated Payments

Enter on Line 21 the total of all Connecticut estimated tax payments, advance tax payments, and any overpayments of Connecticut income tax applied from a prior year. Be sure to include any 2005 estimated tax payments made in 2006. **Do not** include any refunds received.

Line 22 - Payments Made With Form CT-1040 EXT

If you filed **Form CT-1040 EXT**, *Application for Extension of Time to File*, enter on Line 22 the amount you paid with that form.

Line 23 - Total Payments

Add Lines 20, 21, and 22. Enter the total on Line 23. This is the total of all Connecticut tax payments made.

4 Overpayment

Line 24 - Amount Overpaid

If Line 23 is greater than Line 19, subtract Line 19 from Line 23 and enter the result on Line 24. This is your overpayment. To properly allocate your overpayment, go to Lines 25, 26, and 27. If Line 23 is less than Line 19, go to Line 28.

Line 25 - Amount of Line 24 You Want Applied to Your 2006 Estimated Tax

Enter the amount of your 2005 overpayment that you want applied to your 2006 estimated Connecticut income tax. It will be treated as estimated tax paid on April 15, 2006, if your return is filed on time or if you filed a timely request for extension and your return is filed within the extension period. Payments received after April 15, 2006, will be applied as of the date of receipt. **Your request to apply this amount to your 2006 estimated income tax is irrevocable**.

Line 26 - Total Contributions to Designated Charities

You may make a contribution on this return only if you are entitled to a refund. Your contribution is limited to your refund amount. Complete *Schedule 4* on Page 4 of Form CT-1040NR/PY. Enter on Line 26 the total contributions as reported on *Schedule 4*, Line 63. **Your contribution is irrevocable**.

You may also make direct contributions by following the instructions on Page 38.

Line 27 - Amount of Line 24 You Want Refunded to You

Subtract the total of Line 25 and Line 26 from Line 24. Enter the result on Line 27. This is the amount of your refund. Early filers receive their refunds faster. Be sure to affix the **refund label** to the envelope when mailing your return.

Get your refund faster by choosing **direct deposit**. Complete Lines 27a, 27b, and 27c to have your refund directly deposited into your checking or savings account.

Enter your nine-digit bank routing number and your bank account number in Lines 27b and 27c. Your bank routing number is the first nine-digit number printed on your check or savings withdrawal slip. Your bank account number generally follows the bank routing number. Do not include the check number as part of your account number. Bank account numbers can be up to 17 digits and must be numeric.

If any of the bank information you supply for direct deposit does not match, a paper check will automatically be issued to you. Some financial institutions do not allow a joint refund to be deposited into an individual account.

Name of Depositor Street Address City, State, Zip Code		Date	No. 101
Pay to the Order of		\$	
Name of your Bank Street Address			
City, State, Zip Code 092125789	091 025 025413	0101	
A Routing Number	Account Number		

Your overpayment is applied in the following order: penalty and interest you owe; amounts designated by you to be applied to your 2005 estimated tax; other taxes you may owe DRS;debts to other Connecticut state agencies; federal taxes you may owe the IRS; and charitable contributions designated by you. Any remaining balance will be refunded to you.

5 Amount You Owe

Line 28 - Amount of Tax You Owe.

If Line 19 is greater than Line 23, subtract Line 23 from Line 19 and enter the result on Line 28. This is the amount of tax you owe. See *Estimated Tax Payments* on Page 11.

Line 29 - Penalty for Late Payment or Late Filing

Late Payment Penalty: The penalty for late payment or underpayment of income or use tax is 10% (.10) of the amount due. Taxpayers who pay at least 90% (.90) of the income tax shown to be due on the return on or before the original due date of the return and remit the balance due with the return on or before the extended due date will avoid penalty for failure to pay the full amount due by the original due date. Interest of 1% (.01) per month or fraction of a month will continue to accrue on the underpayment until the tax is paid in full.

Late Filing Penalty: In the event no tax is due, DRS may impose a \$50 penalty for the late filing of any return or report that is required by law to be filed.

Line 30 - Interest for Late Payment or Late Filing

If you fail to pay the tax when due, interest will be charged at the rate of 1% (.01) per month or fraction of a month from the due date until payment is made.

Line 31 - Interest on Underpayment of Estimated Tax If Line 16 minus Line 20 is \$1,000 or more, you may owe interest on estimated tax you either underpaid or paid late. Form CT-2210, Underpayment of Estimated Income Tax by Individuals, Trusts, and Estates, can help you determine whether you did underestimate and will help you calculate interest. However, this is a complex form and you may prefer to have DRS calculate the interest. If so, do not file Form CT-2210, leave this line blank, and DRS will send you a bill. Interest on underpayment of estimated income tax stops accruing on the earlier of the day you pay your tax or April 15, 2006.

Line 32 - Total Amount Due

Add Lines 28 through 31. Enter the total on Line 32. This is the total amount you owe. Pay the amount in full with your return.

Payment Options

If you filed a 2004 Connecticut income tax return, you may elect to pay your 2005 Connecticut income tax liability using your American Express[®] card, Discover[®] card, MasterCard[®] card, or VISA[®] card. A convenience fee will be charged by the credit card service provider. The fee is 2.5% of your total tax payment. You will be informed of the amount of the fee and you may elect to cancel the transaction. At the end of the transaction, you will be given a confirmation number for your records.

To Pay by Credit Card: Cards Cards



- Call Official Payments Corporation toll-free at 1-800-2PAY-TAX (1-800-272-9829). You will be asked to enter the Connecticut Jurisdiction Code: 1777.
- Visit: www.officialpayments.com and select Payment Center.

Your payment will be effective on the date you make the charge.

To Pay by Mail:

Make your check or money order payable to **Commissioner** of **Revenue Services**. To ensure proper posting of your payment, write "2005 Form CT-1040NR/PY" and your SSN(s) (optional) on the front of your check or money order. Be sure to sign your check and paper clip it to the front of your return. **Do not send cash.** DRS may submit your check to your bank electronically.

Failure to file or **failure to pay** the proper amount of tax when due **will result in penalty and interest charges**. It is to your advantage to file when your return is due whether or not you are able to make full payment.

6 Sign Your Return

After completing your Connecticut Form CT-1040NR/PY, sign your name and write the date you signed the return. Your spouse must also sign and enter the date if this is a joint return. The signature line is located on the back of Form CT-1040NR/PY.

If you file a joint return, you **must** review the information with your spouse. When both you and your spouse sign the return, you become jointly and severally responsible for paying the full amount of tax, interest, and penalties due.

Paid Preparer Signature

Anyone you pay to prepare your return must sign and date it. Paid preparers must also enter their SSN or Preparer Tax Identification Number (PTIN), and their firm's Federal Employer Identification Number (FEIN) in the spaces provided.

Third Party Designee

If you wish to authorize DRS to contact your friend, family member, or any other person to discuss your 2005 tax return, enter the designee's name, telephone number, and any five numbers the designee chooses as his or her personal identification number (PIN). If you wish to authorize DRS to contact the paid preparer who signed your return, enter "Preparer" in the space for the designee's name. You do not have to provide the other information requested.

If you enter a designee's name, you and your spouse, if filing a joint return, are authorizing DRS to call the designee to answer

any questions that may arise during the processing of your return. You are also authorizing the designee to:

- Give DRS any information missing from your return;
- Call DRS for information about the processing of your return or the status of your refund or payment; **and**
- Respond to certain DRS notices you have shared with the designee about math errors, offsets, and return preparation. The notices will not be sent to the designee.

Once DRS completes processing the return, the authorization ends. The authorization cannot be revoked. However, the authorization will automatically end no later than the due date (without regard to extensions) for filing your 2006 tax return. This is April 15, 2007, for most taxpayers.

Selecting a designee does not replace a power of attorney and will not authorize the designee to receive refund checks, bind you to anything (including additional tax liabilities), or represent you before DRS. To authorize another individual to represent you or act on your behalf, you must complete **Form LGL-001**, *Power of Attorney*.

Order of Attachments

Paper clip your check or money order in payment of the tax due to the front of the income tax form in the appropriate area marked "Clip check or money order here." To ensure proper posting of your payment, write "2005 Form CT-1040NR/PY" and your SSN(s) (optional) on the front of your check or money order.

In addition, if you must file any of the following forms, attach the form(s) to the **front** of your income tax return in the following order:

- Schedule CT-1040CRC, Claim of Right Credit
- Form CT-19IT, Title 19 Status Release
- Form CT-1127, Application for Extension of Time for Payment of Income Tax

• Form CT-8379, Nonobligated Spouse Claim

Attach other required forms and schedules, including **Supplemental Schedule CT-1040H**, *Connecticut Income Tax Withholding*, to the **back** of your return, or as directed on the form. You do **not** need to attach a copy of your previously-filed Form CT-1040EXT.

Filing Your Return

Keep a copy of this return and all attachments for your records. Attach to this return copies of any required schedules and forms. Do **not** attach copies of your federal income tax return or federal schedules.

- 1. Remove both labels from the envelope flap along the perforation.
- 2. Choose the correct label for your return, moisten, and place it on the return envelope.
- 3. Affix the correct postage to the envelope.

Do not use these mailing labels to send other correspondence to DRS. Using these labels for other purposes will delay our response to you.

Recordkeeping

Keep a copy of your tax return, worksheets that you used, and records of all items appearing on the return (such as W-2 and 1099 forms) until the statute of limitations expires for that return. Usually, this is three years from the date the return was due or filed, whichever is later. You may need this information to prepare future returns or to file amended returns.

Copies of Returns

You may request a copy of a previously-filed Connecticut income tax return from DRS by completing **Form LGL-002**, *Request for Disclosure of Tax Return or Tax Return Information*. You can usually expect your copy in three weeks.

CT-1040 NR/PY Schedules

The following modifications to federal adjusted gross income are provided in Conn. Gen. Stat. 12-701(a)(20). Your federal adjusted gross income may not be further modified in determining your Connecticut adjusted gross income except as expressly provided by Conn. Gen. Stat. 12-701(a)(20).

Schedules 1 - Modifications to Federal Adjusted Gross Income

Additions to Federal Adjusted Gross Income

Enter all amounts as positive numbers.

Line 33 - Interest on State and Local Government Obligations Other Than Connecticut

Enter the total amount of interest income derived from state and municipal government obligations, (other than obligations of the State of Connecticut or its municipalities) which is not taxed for federal income tax purposes. Do not enter interest income derived from government obligations of Puerto Rico, Guam, American Samoa, or U.S. Virgin Islands.

Line 34 - Exempt-Interest Dividends From a Mutual Fund Derived From State or Municipal Government Obligations Other Than Connecticut

Enter the total amount of exempt-interest dividends received from a mutual fund that are derived from state and municipal

government obligations other than obligations of the State of Connecticut or its municipalities. If the exempt-interest dividends are derived from obligations of Connecticut and other states, enter only the percentage derived from non-Connecticut obligations. Do not enter exempt-interest dividends derived from government obligations of Puerto Rico, Guam, American Samoa, or U.S. Virgin Islands.

Example: A fund invests in obligations of many states including Connecticut. Assuming that 20% of the distribution is from Connecticut obligations, the remaining 80% would be added back on this line.

Line 35 - Allocated for Future Use

Line 36 - Taxable Amount of Lump-Sum Distributions From Qualified Plans Not Included in Federal AGI

If you filed federal Form 4972, Tax On Lump-Sum Distributions, with your federal Form 1040 to compute the tax on any part of a distribution from a qualified plan, enter **that** part of the distribution on Line 36. Do not enter any part of the distribution

reported on federal Form 1040A, Line 12a; federal Form 1040, Line 16a; or federal Form 1040, Schedule D.

Part-year residents should enter this amount on **Schedule CT-1040AW**, *Part-Year Resident Income Allocation*, Line 14, Column A.

Line 37 - Beneficiary's Share of Connecticut Fiduciary Adjustment

If you have any income from an estate or trust, your share of any Connecticut modifications (that is, your share of the Connecticut fiduciary adjustment) that applies to the income will be shown on **Form CT-1041**, *Connecticut Income Tax Return for Trusts and Estates, Schedule B*, Part 1, Column 5. Your share of these modifications should be provided to you by the fiduciary. If your share of these modifications is an amount greater than zero, enter the amount on Line 37. If the amount is less than zero, enter the amount on Line 48.

If you are a beneficiary of more than one trust or estate, enter the net amount of all modifications, if greater than zero, on Line 37.

Line 38 - Loss on Sale of Connecticut State and Local Government Bonds

Enter the total losses from the sale or exchange of notes, bonds, or other obligations of the State of Connecticut or its municipalities used in determining gain (loss) for federal income tax purposes, whether or not the entire loss is used in computing federal adjusted gross income.

Line 39 - Allocated for Future Use Line 40 - Other

Use Line 40 to report any of the following modifications:

- 1. Add back any treaty income reported on federal Form 1040NR-EZ or Form 1040NR if a nonresident alien. Enter the words "treaty income" in the space provided.
- 2. Add back any loss or deduction of an enrolled member of the Mashantucket Pequot Tribe who resides in Indian country of such tribe or any loss or deduction of an enrolled member of the Mohegan Tribe who resides in Indian country of such tribe where the loss or deduction is derived from or connected with Indian country of the tribe. Enter the words "Mashantucket Pequot Tribe enrolled member" or "Mohegan Tribe enrolled member" as the case may be.
- 3. Add back any Connecticut income tax deducted on the federal income tax return to arrive at federal adjusted gross income. Do not add back any Connecticut income tax deducted on federal Form 1040, Schedule A.
- 4. Add back any expenses paid or incurred for the production (including management, conservation, and maintenance of property held for the production) or collection of income exempt from Connecticut income tax which were deducted on the federal return to arrive at federal adjusted gross income.
- 5. Add back any amortizable bond premium on bonds producing interest income exempt from Connecticut income tax which premiums were deducted on the federal return to arrive at federal adjusted gross income.
- 6. Add back any interest or dividend income on obligations or securities of any authority, commission, or instrumentality of the U.S. which federal law exempts from federal income tax but does not exempt from state income taxes.
- 7. Add back to the extent deductible in determining federal adjusted gross income any interest expenses on

indebtedness incurred or continued to purchase or carry obligations or securities (the income from which is exempt from Connecticut income tax).

- 8. Enter any item of income or gain subject to special accrual to the extent the item was not includible in federal adjusted gross income for the taxable year. See *Items Subject to Special Accrual* on Page 9.
- 9. Also use Line 38 to report any additions to federal adjusted gross income required for Connecticut income tax purposes which are not listed on Lines 33 through 38.

Line 41 - Total Additions

Add Lines 33 through 40. Enter the total on Form CT-1040NR/PY, *Schedule 1*, Line 41.

Subtractions From Federal Adjusted Gross Income

Enter all amounts as positive numbers.

Line 42 - Interest on U.S. Government Obligations

Enter the total amount of interest income (to the extent includible in federal adjusted gross income) derived from U.S. government obligations which federal law prohibits states from taxing (for example, U.S. government bonds such as Saving Bonds Series EE or Series HH and U.S. Treasury bills or notes).

For Series EE U.S. Savings Bonds, you are entitled to include on Line 42 **only** the amount of interest subject to federal income tax after exclusion of the amounts reported on federal Form 8815. In general, you will report the net taxable amount on federal Form 1040, Schedule B, or federal Form 1040A, Schedule 1.

Do not enter the amount of interest income derived from Federal National Mortgage Association (Fannie Mae) bonds, Government National Mortgage Association (Ginnie Mae) bonds, and Federal Home Loan Mortgage Corporation (Freddie Mac) securities. Federal law does not prohibit states from taxing interest income derived from these obligations, and this interest income is taxable for Connecticut income tax purposes.

Do not enter the amount of interest paid to you on any federal income tax refund.

Line 43 - Exempt Dividends From Certain Qualifying Mutual Funds Derived From U.S. Government Obligations

Enter the total amount of exempt dividends received from a qualifying mutual fund derived from U.S. government obligations. A mutual fund is a qualifying fund if **at the close of each quarter** of its taxable year at least 50% of the value of its assets consists of U.S. government obligations. The percentage of dividends that are exempt dividends should be reported to you by the mutual fund.

Do not enter the amount of dividend income derived from Federal National Mortgage Association (Fannie Mae) bonds, Government National Mortgage Association (Ginnie Mae) bonds, and Federal Home Loan Mortgage Corporation (Freddie Mac) securities. Federal law does not prohibit states from taxing income derived from these obligations, and this income is taxable for Connecticut income tax purposes.

Example: A qualifying mutual fund pays a dividend of \$100. Of the distribution, 55% is attributable to U.S. Treasury bills and 45% to other investments. The amount that should be reported on Line 43 is \$55.

Social Security Benefit Adjustment Worksheet - Line 4	4	
Enter the amount from Form CT-1040NR/PY, Line 1.		
If your filing status is Single or Married Filing Separately , is the amount on Line 1 \$50,000 or more? Yes: Complete this worksheet.		
No: Do not complete this worksheet. Enter the amount of federally taxable Social Security federal Form 1040, Line 20b, or federal Form 1040A, Line 14b, on Form CT-1040NR/PY		<i>y</i> 1
If your filing status is Married Filing Jointly or Head of Household, is the amount on Line 1 \$60,000	or more	?
Yes: Complete this worksheet.		
■ No: Do not complete this worksheet. Enter the amount of federally taxable Social Security federal Form 1040, Line 20b, or federal Form 1040A, Line 14b, on Form CT-1040NR/PY		2 1
A. Enter the amount reported on your 2005 federal Social Security Benefits Worksheet, Line 1.	A.	
If Line A is zero or less, stop here and enter "0" on Line 44. Otherwise, go to Line B.		
B. Enter the amount reported on your 2005 federal Social Security Benefits Worksheet, Line 9. However, if married filing separately and you lived apart from your spouse at any time during 2005, enter the amount reported on Line 7 of your federal Social Security Benefits Worksheet. If Line B is zero or less, stop here. Otherwise, go to Line C.	В.	
C. Enter the lesser of Line A or Line B.	C.	
D. Multiply Line C by 25% (.25).	D.	
E. Taxable amount of Social Security benefits reported on your 2005 federal Social Security Benefits Worksheet, Line 18.	E.	
F. Social Security Benefit Adjustment - Subtract Line D from Line E. Enter the amount here and on Form CT-1040NR/PY, <i>Schedule 1</i> , Line 44. (If Line D is greater than or equal to Line E, enter "0.")	F.	

Line 44 - Social Security Benefit Adjustment

If you receive Social Security benefits subject to federal income tax, you may reduce or eliminate the amount of your benefits subject to Connecticut income tax. Your Social Security benefits are fully exempt from Connecticut income tax if your filing status is Single or Married Filing Separately and the amount reported on Form CT-1040NR/PY, Line 1, is less than \$50,000, or Married Filing Jointly or Head of Household and the amount reported on Form CT-1040NR/PY, Line 1, is less than \$60,000. If this is the case, enter on Line 44 the amount of federally taxable Social Security benefits reported on federal Form 1040, Line 20b, or federal Form 1040A, Line 14b. Your Social Security benefits are partially exempt from Connecticut income tax if your federal adjusted gross income is above the threshold for your filing status. If you used the worksheets contained in the instructions to federal Form 1040A or federal Form 1040 to calculate the amount of taxable Social Security benefits, complete the Social Security Benefit Adjustment Worksheet above and enter the amount from Line F on Line 44. If you did not use these worksheets, but instead used worksheets contained in federal Publication 590 or federal Publication 915, see Announcement 2001(4), Taxability of Social Security Benefits for Connecticut Income Tax Purposes.

If you are using a worksheet that is not from a federal publication, such as one you printed from a tax preparation program on your computer or one given to you by your tax preparer, you should verify the line references from these worksheets are the same as the equivalent federal publication to be certain you are using the proper amounts.

Line 45 - Refunds of State and Local Income Taxes Enter the amount of taxable refunds of state and local income taxes reported on federal Form 1040, Line 10. If Line 10 is blank or if you filed federal Forms 1040A or 1040EZ, enter "0."

Line 46 - Tier 1 and Tier 2 Railroad Retirement Benefits and Supplemental Annuities

If you received Tier 1 or Tier 2, or both, railroad retirement benefits or supplemental annuities during 2005, you may deduct the amount included in your federal adjusted gross income, but only to the extent the benefits were not already subtracted from federal adjusted gross income on Line 44 (Social Security Benefit Adjustment). Enter the balance not already subtracted on Line 44 of Tier 1 and Tier 2 railroad retirement benefits reported on federal Form 1040, Line 16b or Line 20b, or federal Form 1040A, Line 12b or Line 14b. See Special Notice **2003(21)**, 2003 Legislation Affecting the Connecticut Income Tax. Likewise, enter the amount of railroad unemployment benefits, including sickness benefits paid by the Railroad Retirement Board (RRB) in lieu of unemployment benefits, to the extent included in your federal adjusted gross income. However, do not enter sickness benefits paid by the RRB resulting from an on-the-job injury because these benefits are not included in your federal adjusted gross income.

Line 47 - Special Depreciation Allowance for Qualified Property Placed in Service During the Preceding Year If you added bonus depreciation to your federal adjusted gross income on your 2004 Form CT-1040NR/PY, Line 35, you may subtract 25% of that bonus depreciation amount on Line 47 and 25% of that bonus depreciation amount on the comparable line of your Connecticut income tax return for the 2006, 2007, and 2008 taxable years. If you added bonus depreciation to your federal adjusted gross income on your 2003 Form CT-1040NR/PY, Line 34, you may subtract 25% of that bonus depreciation amount on Line 47 and 25% of that bonus depreciation amount on the comparable line of your Connecticut income tax return for the 2006 and 2007 taxable years. If you added bonus depreciation to your federal adjusted gross income on your **2002** Form CT-1040NR/PY, Line 34, you may subtract 25% of that bonus depreciation amount on Line 47 and 25% of that bonus depreciation amount on the comparable line of your Connecticut income tax return for the 2006 taxable year.

Example: Linda was required to make an addition modification of \$3,000 on Line 34 of her 2002 Form CT-1040NR/PY, \$5,000 on Line 34 of her 2003 Form CT-1040NR/PY, and \$6,000 on Line 35 of her 2004 CT-1040NR/PY. On her 2005 Form CT-1040NR/PY, Line 47, she will make a subtraction modification of \$3,500. This amount is 25% of the \$3,000 reported on her 2002 Form CT-1040NR/PY, Line 34, 25% of the \$5,000 reported on her 2003 Form CT-1040NR/PY, Line 34, and 25% of \$6,000 reported on her 2004 Form CT-1040NR/PY, Line 35.

Line 48 - Beneficiary's Share of Connecticut Fiduciary Adjustment

If you have any income from an estate or trust, your share of any Connecticut modifications (that is, your share of the Connecticut fiduciary adjustment) that applies to the income will be shown on Form CT-1041, *Schedule B*, Part 1, Column 5. Your share of these modifications should be provided to you by the fiduciary. If your share of these modifications is an amount less than zero, enter the amount on Line 48. If the amount is greater than zero, enter the amount on Line 37.

If you are a beneficiary of more than one trust or estate, enter the net amount of all the modifications, if less than zero, on Line 48.

Line 49 - Gain on Sale of Connecticut State and Local Government Bonds

Enter the total of all gains from the sale or exchange of notes, bonds, or other obligations of the State of Connecticut or its municipalities used in determining gain (loss) for federal income tax purposes.

Line 50 - Allocated for Future Use Line 51 - Other

Use Line 51 to report any of the following modifications:

1. Subtract the amount of any distributions you received from the Connecticut Higher Education Trust Fund (CHET) as a designated beneficiary to the extent includable in your federal adjusted gross income.

Congress passed legislation excluding from federal gross income any distribution from a qualified State tuition program (such as CHET), to the extent the distribution is used to pay for qualified higher education expenses. (Pub. L. No. 107-16, §402) To the extent any distribution from CHET is excluded from federal gross income, the amount should not be reported as a subtraction modification on Line 51.

- 2. Subtract any income or gain of an enrolled member of the Mashantucket Pequot Tribe who resides in Indian country of such tribe or any income or gain of an enrolled member of the Mohegan Tribe who resides in Indian country of such tribe, where the income or gain is derived from or connected with Indian country of the tribe. Enter the words "Mashantucket Pequot Tribe enrolled member" or "Mohegan Tribe enrolled member" as the case may be.
- 3. Subtract the amount of interest earned on funds deposited in a Connecticut individual development account to the extent included in federal adjusted gross income.

- 4. Subtract any interest paid on indebtedness incurred to acquire investments that provide income taxable in Connecticut but exempt for federal purposes, that is not deductible in determining federal adjusted gross income, and that is attributable to a trade or business of that individual.
- 5. Subtract expenses paid or incurred for the production (including management, conservation, and maintenance of property held for production) or collection of income taxable in Connecticut but exempt from federal income tax, that are not deductible in determining federal adjusted gross income and are attributable to a trade or business of that individual.
- 6. Subtract any amortizable bond premium on bonds that provide interest income taxable in Connecticut but exempt from federal income tax, which premiums were not deductible in determining federal adjusted gross income and are attributable to a trade or business of that individual.
- 7. Enter any item of loss or deduction subject to special accrual to the extent the item was not deductible in determining federal gross income for the taxable year. See *Items Subject to Special Accrual* on Page 9.
- 8. Subtract the amount of any interest income from notes, bonds, or other obligations of the State of Connecticut included in federal adjusted gross income.
- 9. Subtract the amount of military pay received by a nonresident or part-year resident during the part-year resident's nonresidency portion of the taxable year to the extent includable in federal adjusted gross income.

Do **not** use Line 51 to subtract income subject to tax in a qualifying jurisdiction (see *Schedule 2 - Credit for Income Taxes Paid to Qualifying Jurisdictions* below) or income of a nonresident spouse. See *Special Rules for Married Individuals* on Page 14.

Line 52 - Total Subtractions

Add Lines 42 through 51. Enter the total on Form CT-1040NR/PY, *Schedule 1*, Line 52.

Schedule 2 - Credit For Income Taxes Paid To Qualifying Jurisdictions (Part-Year Residents Only)

Am I Eligible for the Credit for Income Taxes Paid to Qualifying Jurisdictions

If you are a **part-year resident** of Connecticut and if any part of your income earned during the residency portion of your taxable year was taxed by a **qualifying jurisdiction**, you **may** be able to claim a credit against your Connecticut income tax liability for qualifying income tax payments you have made.

Nonresidents may not claim a credit for income taxes paid to other jurisdictions.

Taxpayers seeking a credit for alternative minimum taxes paid to another jurisdiction must complete **Form CT-6251**, *Connecticut Alternative Minimum Tax Return - Individuals*, to calculate their alternative minimum tax credit.

Qualifying Jurisdiction

A qualifying jurisdiction includes another state of the United States, a local government within another state, or the District of Columbia. A qualifying jurisdiction does not include the State of Connecticut, the United States, or a foreign country or its provinces (for example, Canada and Canadian provinces).

Qualifying Income Tax Payments

Qualifying income tax payments are income taxes you actually paid on income:

- Derived from or connected with sources within a qualifying jurisdiction; **and**
- Subject to tax in the qualifying jurisdiction.

Income Derived From or Connected With Sources Within a Qualifying Jurisdiction

- Compensation received for personal services performed in a qualifying jurisdiction;
- Income from a business, trade, or profession carried on in a qualifying jurisdiction;
- Gambling winnings from a state-conducted lottery. See **Informational Publication 2005(16)**, Connecticut Income Tax Treatment of State Lottery Winnings Received by Residents and Nonresidents of Connecticut; **or**
- Income from real or tangible personal property situated in a qualifying jurisdiction.

Income from intangibles, such as stocks and bonds, is not considered derived from or connected with sources within a qualifying jurisdiction **unless** the income is from property employed in a business, trade, or profession carried on in that jurisdiction.

What Payments Do Not Qualify

- Income tax payments made to a qualifying jurisdiction on income not derived from or connected with sources within the qualifying jurisdiction (such as wages not derived from or connected with sources within the qualifying jurisdiction);
- Income tax payments made to a qualifying jurisdiction on income not included in your Connecticut adjusted gross income or Connecticut source income;
- Income tax paid to a jurisdiction that is not a qualifying jurisdiction, including a foreign country or its provinces (for example, Canada and Canadian provinces);
- Alternative minimum tax paid to a qualifying jurisdiction;
- Income tax paid to a qualifying jurisdiction if you claimed credit on that jurisdiction's income tax return for income tax paid to Connecticut; **or**
- Penalties or interest on income taxes you paid to a qualifying jurisdiction.

Limitations to the Credit

The total credit is limited to whichever amount is least:

- The amount of income tax paid to the qualifying jurisdiction;
- The amount of Connecticut income tax due on the portion of Connecticut adjusted gross income sourced in the qualifying jurisdiction and earned during the residency portion of your taxable year; **or**
- The amount entered on Form CT-1040NR/PY, Line 10.

How to Calculate the Credit

You **must** first complete your income tax return(s) in the qualifying jurisdiction(s). Then, complete the Schedule 2 Worksheet on Page 23 to determine the amount to enter on *Schedule 2*, Line 55.

The allowable credit must be separately computed for each qualifying jurisdiction. Use separate columns for each qualifying jurisdiction for which you are claiming a credit. Attach a copy of all income tax returns filed with qualifying jurisdictions

to your Connecticut income tax return or the credit will be disallowed.

Schedule 2 provides two columns, A and B, to compute the credit for two jurisdictions. If you need more than two columns, create a worksheet identical to *Schedule 2* and attach it to the back of your Form CT-1040NR/PY.

If you are claiming credit for income taxes paid to another state **and** to one of its political subdivisions, follow these rules to determine your credit:

- A.If the **same amount** of income is taxed by both the city and state (see the Line 61 example on Page 24):
 - 1. Use only **one** column on Form CT-1040NR/PY, *Schedule 2,* to calculate your credit;
 - 2. Enter the same income taxed by both city and state in that column on *Schedule 2*; and
 - 3. Combine the amounts of tax paid to the city and the state and enter the total on Line 59 of that column.
- B. If the **amounts** of income taxed by both the city and state **are not the same**:
 - 1. Use **two** columns on Form CT-1040NR/PY, *Schedule 2*;
 - 2. Include only the same income taxed by both jurisdictions in the first column; **and**
 - 3. Include the excess income taxed by only one of the jurisdictions in the next column.

Schedule 2 - Worksheet Instructions

Complete the Schedule 2 Worksheet on Page 23 to determine the portion of your Connecticut adjusted gross income during the residency portion of your taxable year derived from a qualifying jurisdiction. Enter in Column I the items of income you earned during the residency portion of your taxable year and entered on Schedule CT-1040AW, Column B. For each line in Column II, enter the items of income from Column I that meet **all** of the following conditions:

- The income was earned during the residency portion of your taxable year;
- The income is derived from or connected with sources within a qualifying jurisdiction;
- The income is reported on an income tax return filed with that qualifying jurisdiction and subject to income tax in the jurisdiction; **and**
- You have paid income tax on the income to that qualifying jurisdiction.

Example 1: Laura, a single taxpayer, was employed in the State of New York during the entire taxable year and moved into Connecticut on July 1, 2005. Her Connecticut adjusted gross income is \$105,000. On Form CT-1040NR/PY, Schedule CT-1040AW, Column A, Laura reported the following: \$76,000 in wages, \$4,000 in interest, and \$25,000 from dividends (which was received November 21, 2005). Laura will enter on Schedule 2 Worksheet, Column I, the amounts she entered on Form CT-1040NR/PY, Schedule CT-1040AW, Column B: Line 1, \$38,000; Line 2, \$2,000; and Line 3, \$25,000. In Column II, she will enter: Line 1, \$38,000 of wage income because it is derived from or connected to New York during the Connecticut residency portion of her taxable year.

Example 2: Luke and Leslie are part-year residents who file a joint federal Form 1040 and a joint Form CT-1040NR/PY. Luke's wages as an employee working in Rhode Island while a resident of Connecticut are \$20,000 and Leslie's wages as an employee working in Connecticut while a resident of Connecticut are \$25,000. Their combined wages while nonresidents of Connecticut are \$25,000. On their federal Form 1040, Line 7, (and on Line 1, Column A, of their Schedule CT-1040AW), Luke and Leslie entered \$70,000. Luke and Leslie will enter on the Schedule 2 Worksheet, \$45,000 in Column I, Line 1, and \$20,000 in Column II, Line 1. Luke and Leslie will also enter \$20,000 on Form CT-1040NR/PY, Schedule 2, Line 55.

Example 3: Linda, a part-year resident, is a sole proprietor of a business conducted at two locations, one in Connecticut and one in Massachusetts. All of Linda's income was earned while she was a Connecticut resident. On Linda's federal Form 1040, Line 12, she entered \$100,000. Of the \$150,000 of gross income reported on federal Form 1040, Schedule C, \$90,000 is derived from the Massachusetts location. Of the \$50,000 of expenses reported on her Schedule C, \$35,000 is derived from the Massachusetts location. When completing Schedule 2 Worksheet, Linda will enter \$100,000 in Column I, Line 5, and \$55,000 (\$90,000 - \$35,000), in Column II, Line 5. Linda will also enter \$55,000 on Form CT-1040NR/PY, Schedule 2, Line 55.

Schedule 2 - Line Instructions

Line 53 - Connecticut Adjusted Gross Income During the Residency Portion of the Taxable Year

The amount from Schedule CT-1040AW, Part-Year Resident Income Allocation, Line 30, Column B, will be entered on Line 53 with the following exceptions:

1. Add to the amount on Line 30, Column B, any net loss during the residency portion of your taxable year derived

	Schedule 2 Worksheet (Part-Year Reside	nts	Only)	
Column I Enter on Lines 1 through 30, Column I, the amounts entered on Lines 1 through 30,	Complete this worksheet to determine the amount of income arrned during the residency portion of your taxable year taxed by a qualifying jurisdiction. Complete a separa worksheet for each qualifying jurisdiction if you princome tax to more than one qualifying jurisdiction.	and rate oaid	Column I (From Column B, Schedule CT-1040AW)	Column II Amount Taxable in Qualifying Jurisdiction
on Lines 1 through 30, Column B, respectively, of Schedule CT-1040AW. (See instructions on Page 31.) Column II For each line, enter that portion of the amount entered on the same line of Column I that you reported on an income tax return filed with (and on which income tax was paid to) the qualifying jurisdiction. Enter only the portion of Connecticut modifications, if any, directly related to income sourced in the qualifying jurisdiction. Enter the amount from Line 30, Column II, on Form CT-1040NR/PY, <i>Schedule 2</i> , Line 55. To this amount, add back any item of loss or deduction and subtract any item of income or gain included in Column II as an item of special accrual. Enter the result on Line 55. Keep this worksheet with your 2005 tax records. Do not attach to your tax return.		1 2 3 4 5 6 7 8 9 10 11 12 13 14 15 16 17 18 19 20		
	30. Subtract Line 29 from Line 15.	30		

from or connected with sources in a qualifying jurisdiction(s) where you were subject to income taxation (whether or not income tax was actually paid to the jurisdiction(s)).

2. For the residency portion of your taxable year, add back any item of loss or deduction and subtract any item of income or gain included in Schedule CT-1040AW, Column B, as an item of special accrual.

Enter the modified amount on Line 53.

Example: Claudia's Connecticut adjusted gross income for the residency portion of her taxable year is \$60,000 which includes income of \$15,000 from business activities conducted in Massachusetts and a net loss of \$20,000 from a business conducted in Rhode Island. She must add the \$20,000 net loss to the \$60,000 and enter \$80,000 on Line 53.

Line 54 - Taxing Jurisdiction(s)

If you claim credit for income taxes paid to a qualifying jurisdiction, enter on Line 54 the name and the two-letter code of each qualifying jurisdiction for which you are claiming credit. If you are claiming credit for income taxes paid to a political subdivision of another state, enter on Line 54 the name and the two-letter code of the state. These codes are listed below.

Standard Two-letter Codes

Alabama AL Louisiana LA	Ohio OH
Arizona AZ Maine ME	Oklahoma OK
Arkansas AR Maryland MD	Oregon OR
California CA Massachusetts MA	
Colorado CO Michigan MI	Rhode Island R I
Delaware DE Minnesota MN	South Carolina SC
District of Columbia . DC Mississippi MS	Tennessee TN
Georgia GA Missouri MO	Utah UT
Hawaii HI Montana MT	Vermont VT
Idaho ID Nebraska NE	Virginia VA
Illinois IL New Jersey N J	West Virginia WV
Indiana IN New Mexico NM	Wisconsin WI
Iowa IA New York NY	
Kansas KS North Carolina NC	
Kentucky KY North Dakota ND	
5	

Line 55 - Non-Connecticut Income

Complete Schedule 2 Worksheet on Page 23 to determine the total of non-Connecticut income included in your Connecticut adjusted gross income for the residency portion of your taxable year and reported on a qualifying jurisdiction's income tax return. To the amount on Schedule 2 Worksheet, Line 30, Column II, add back any item of loss or deduction and subtract any item of income or gain included in Column II as an item of special accrual. Enter the result on Line 55.

Line 56

Divide the amount on Line 55 by the amount on Line 53. The result cannot exceed 1.0000. Round to four decimal places.

Line 57 - Apportioned Income Tax

To determine the portion of your 2005 Connecticut income tax attributable to income earned during the residency portion of your taxable year:

- 1. Divide the amount on the Schedule 2 Worksheet, Line 30, Column I, by the amount on Form CT-1040NR/PY, Line 6. (Round to four decimal places. The result may not exceed 1.0000.)
- 2. Multiply the result by the amount on Form CT-1040NR/PY, Line 10, and enter on Line 57.

Line 58

Multiply the percentage arrived at on Line 56 by the amount reported on Line 57.

Line 59 - Income Tax Paid to a Qualifying Jurisdiction (While a Resident)

Enter on Line 59 the total amount of income tax paid to a qualifying jurisdiction on income derived from or connected with sources in that jurisdiction during the residency portion of your taxable year.

If the tax you paid to that jurisdiction was also based on income earned during the nonresidency portion of your taxable year, you must prorate the amount of tax for which you are claiming credit. The proration is based upon the relationship that the income earned in that jurisdiction during your Connecticut residency (from Schedule 2 Worksheet, Line 30, Column II) bears to the total amount of income you earned in that jurisdiction in the taxable year.

Example: George, a part-year resident, worked in Rhode Island all year and paid \$1,200 in Rhode Island tax for 2005. His total Rhode Island wages for 2005 were \$20,000 of which \$15,000 was earned while he was a Connecticut resident. The income tax paid to Rhode Island during the residency portion of his taxable year is: \$15,000

$$\frac{515,000}{20,000}$$
 X $1,200 = 900$

He should enter \$900 on Line 59.

Income tax paid means the lesser of your income tax liability to the qualifying jurisdiction or the income tax paid to that jurisdiction as reported on a return filed with that jurisdiction, but not any penalty or interest. Do **not** report the amount of tax withheld for that jurisdiction directly from your W-2 or 1099 form. You **must** first complete a return for the qualifying jurisdiction in order to determine the amount of income tax paid.

Line 60

Enter on Line 60 the lesser of the amounts reported on Line 58 or Line 59.

Line 61 - Total Credit for Income Taxes Paid to Qualifying Jurisdictions

Add the amounts from Line 60A, Line 60B, and Line 60 of any additional worksheets. The amount on Line 61 cannot exceed the amount on Line 58. Enter the total on Line 61.

Attach a copy of the income tax return filed with each qualifying jurisdiction to your Connecticut income tax return or the credit will be disallowed.

Example: Louise, a part-year resident whose filing status is single, changed her permanent legal residence during the taxable year by moving from Connecticut to City Y in State X. She worked in City Y during the entire taxable year. Both State X and City Y impose an income tax. Louise's Connecticut adjusted gross income is \$75,000 (Form CT-1040NR/PY, Line 5). Louise's income from Connecticut sources (Form CT-1040NR/PY, Line 6) and her Connecticut adjusted gross income during her Connecticut residency period (Schedule CT-1040AW, Column B, Line 30) is \$50,000. Louise completes Schedule CT-1040AW as follows: Line 1: Column A, \$73,000; Column B, \$49,000; Column C, \$24,000; and Column D, \$0. Line 2: Column A, \$2,000; ColumnB, \$1,000; Column C, \$1,000; and Column D, \$0. Louise will use the amounts in Column B when completing Schedule 2 Worksheet, Column I. Louise's Connecticut income tax before the credit for income taxes paid to other jurisdictions is \$2,367 (Form CT-1040NR/PY, Line 10). Since the amount of income taxed by both State X and City Y are equal, Louise will use only one column on Form CT-1040NR/PY, Schedule 2. Louise will enter \$49,000 (the common amount of income taxed in both State X and City Y during her residency period) on Line 55, Column A.

Louise pays an income tax of 6,100 to State X; however, only 4,039 ((49,000/74,000) x 6,100) of that amount is attributable to her income sourced to State X during her Connecticut residency period. Louise pays an income tax of 510 to City Y; however, only 338 ((49,000/74,000) x 510) is attributable to her income sourced to City Y during her Connecticut residency period. Therefore, the total tax paid to State X and City Y on the common amount of income is 4,377 (4,039 + 338). When completing Form CT-1040NR/PY, *Schedule 2*, Louise will enter 50,000 on Line 53 and complete *Schedule 2* as follows:

	Column A	Column B
Line 54	State X, City Y	
Line 55	49,000 00	00
Line 56	.9800	
Line 57	2,367 00	00
Line 58	2,320 00	00
Line 59	4,377 00	00
Line 60	2,320 00	00
Line 61	Total Credit	2,320 00

Schedule CT-SI Instructions

General Information

If you are a nonresident or part-year resident, you must use **Schedule CT-SI**, *Nonresident or Part-Year Resident Schedule* of Income From Connecticut Sources, to report items of income, gain, loss, or deduction that make up your federal adjusted gross income that were derived from or connected with sources within Connecticut.

Nonresidents

Report in Schedule CT-SI, Part 1, all items of income you received from Connecticut sources with modifications as described below. Report in Schedule CT-SI, Part 2, adjustments directly related to the income items in Part 1.

Part-Year Residents

You **must** first complete **Schedule CT-1040AW** on Page 23 to determine your income from Connecticut sources. See instructions on Page 31. Add the amounts in Columns B and D for each line and transfer the total to the corresponding line of Schedule CT-SI.

Report in Schedule CT-SI, Part 1, the income you received from all sources earned while you were a Connecticut resident and your Connecticut source income for the part of the year you were a nonresident of Connecticut. Report in Schedule CT-SI, Part 2, adjustments that are a result of transactions that occurred while you were a Connecticut resident or are directly related to Connecticut source income for the part of the year you were a nonresident.

Modifications

All amounts reported in Part 1 should include any modifications to federal adjusted gross income as provided on Form CT-1040NR/PY, *Schedule 1*.

Example: Dave, a part-year Connecticut resident received \$1,000 in taxable interest income reported on federal Form 1040 and \$1,000 in interest from New York bonds while a Connecticut resident. Dave would report \$2,000 on *Schedule CT-SI*, Part 1, Line 2.

Special Accrual

For part-year residents, the amounts included on Schedule CT-1040AW and on Schedule CT-SI, Parts 1 and 2, should include items of income, gain, loss, and deduction that would accrue for federal income tax purposes prior to the change of residence. See *Items Subject to Special Accrual* on Page 9.

Part-year residents who file a surety bond or other security in lieu of special accruals do not include accruals in the amounts in Schedule CT-SI, Parts 1 and 2.

Capital Losses, Passive Activity Losses, and Net Operating Losses

Capital losses, passive activity losses, and net operating losses generated from activities within Connecticut can reduce Connecticut adjusted gross income derived from or connected with Connecticut sources of a nonresident to the extent they are properly computed for federal income tax purposes and are offset against income derived from or connected with Connecticut sources. A nonresident must recompute capital losses, passive activity losses, and net operating losses as if the nonresident's federal adjusted gross income consisted only of items derived from Connecticut sources.

Example: Brenda, a nonresident of Connecticut, reported a capital gain from sources outside of Connecticut (from the sale of securities) of \$20,000 on her 2005 federal income tax return. Brenda also reported on her federal income tax return a capital loss of \$8,000 from sources exclusively within Connecticut (from the sale of real property not used in Brenda's trade or business). For federal income tax purposes, Brenda has a gain from the sale or exchange of property of \$12,000 (\$20,000 minus \$8,000). Brenda has a capital loss of \$8,000 derived from or connected with sources within Connecticut, but may claim as a deduction only \$3,000 on her 2005 Form CT-1040NR/PY (in accordance with the federal limitation of \$3,000 of capital loss to offset ordinary income). She must carry forward the balance of the capital loss to the succeeding taxable year(s) even though, for federal income tax purposes, she will show no capital loss carryforward.

Election to Forego Carryback

Where a nonresident incurs a net operating loss for Connecticut income tax purposes but does not incur a net operating loss for federal income tax purposes, the nonresident is required first to carry back the net operating loss to each of the three taxable years preceding the taxable year in which the net operating loss was incurred (except as limited by the information highlighted below) and then to carry any remaining net operating loss forward to each of the fifteen taxable years following the taxable year in which the loss was incurred. An election to forego the three-year carryback period and to carry the loss forward may be made by filing a timely Form CT-1040NR/PY for the year the loss was incurred and attaching a statement indicating that the election to forego the carryback is being made. This election may not be revoked.

No loss incurred by a nonresident for taxable years beginning prior to January 1, 1991, may be carried forward to a succeeding taxable year. Likewise, no loss incurred by a nonresident in a taxable year beginning on or after January 1, 1991, may be carried back to a taxable year beginning prior to January 1, 1991.

Part 1 - Connecticut Income - Line Instructions

The federal income tax return line references are to the federal Form 1040. If you file federal Form 1040A or federal Form 1040EZ, use the appropriate lines from those forms.

Line 1 - Wages, Salaries, Tips, Etc. (federal Form 1040, Line 7)

• Part-Year Resident

Enter the total of the amounts from **Schedule CT-1040AW**, Line 1, Column B and Column D

Nonresident

Enter all wages, salaries, tips, and other compensation you earned for services performed in Connecticut while you were a nonresident of Connecticut.

If your wages, salaries, tips, and other compensation was earned for services performed both in and outside of Connecticut while you were a nonresident and the amount of Connecticut source income is not known, complete the *Employee Apportionment Worksheet*. See instructions on Page 29.

Income from employment activities in Connecticut that are considered casual, isolated, or inconsequential (under the Ancillary Activity Test) is **not** part of the Connecticut source income of a nonresident. See *Ancillary Activity Test* on Page 9.

Line 2 - Taxable Interest

(federal Form 1040, Line 8a)

Part-Year Resident

Enter the total of Schedule CT-1040AW, Line 2, Column B and Column D.

Nonresident

Enter that part of your federal adjusted gross income (as modified by adjustments on Form CT-1040NR/PY, *Schedule 1*) that represents interest income earned as a nonresident that is part of the receipts of a business, trade, profession, or occupation carried on in Connecticut or from the ownership of an interest in a pass-through entity doing business in Connecticut and not otherwise exempt from Connecticut income tax. If the business is conducted both in and outside of Connecticut, see instructions for Line 5.

Line 3 - Ordinary Dividends

(federal Form 1040, Line 9a)

Part-Year Resident

Enter the total of Schedule CT-1040AW, Line 3, Column B and Column D.

Nonresident

Enter that part of your federal adjusted gross income (as modified by adjustments on Form CT-1040NR/PY, *Schedule 1*) that represents dividend income earned as a nonresident that is part of the receipts of a business, trade, profession, or occupation carried on in Connecticut or from the ownership of an interest in a pass-through entity doing business in Connecticut and not otherwise exempt from Connecticut income tax. If the business is conducted both in and outside of Connecticut, see instructions for Line 5 below.

Line 4 - Alimony Received

(federal Form 1040, Line 11)

Part-Year Resident

Enter the amount from Schedule CT-1040AW, Line 4, Column B.

Nonresident

This line does not apply to a nonresident.

Line 5 - Business Income or (Loss)

(federal Form 1040, Line 12)

• Part-Year Resident

Enter the total of Schedule CT-1040AW, Line 5, Column B and Column D.

Nonresident

Enter that part of your federal adjusted gross income (as modified by adjustments on Form CT-1040NR/PY, *Schedule 1*) that represents business income (loss) you received from a business, trade, profession, or occupation carried on in Connecticut.

Income from business activities in Connecticut that are considered casual, isolated, or inconsequential is not part of the Connecticut source income of a nonresident. See *Activities Considered to Be Casual, Isolated, or Inconsequential* on Page 9.

Where a business, trade, profession, or occupation is carried on: Generally, you are considered to be carrying on a business, trade, profession, or occupation (not including personal services as an employee) at the location:

- 1. Where you maintain, operate, or occupy desk space, an office, a shop, a store, a warehouse, a factory, an agency, or other place where your affairs are regularly carried on (this summary is not all inclusive); **or**
- 2. Where your business is transacted with a fair measure of permanency and continuity.

You are considered to be carrying on business outside Connecticut if you maintain, operate, or occupy outside Connecticut, an office, a shop, a store, a warehouse, a factory, an agency, or other place where your business matters are systematically and regularly carried on.

You are not considered to be carrying on business outside Connecticut and may not allocate or apportion business income if you have an occasional or isolated business transaction outside Connecticut or if you have no regular place of business outside of Connecticut.

You are not considered to be carrying on business outside Connecticut if your business activities in Connecticut are considered casual, isolated, or inconsequential. See *Activities Considered to Be Casual, Isolated, or Inconsequential* on Page 9.

Example 1: A plumber, who is a resident of Rhode Island, carries on his business from an office in Danielson, Connecticut. He has maintenance contracts with housing authorities in the Worcester, Massachusetts, area which require him to regularly perform his services at various locations in and around Worcester. This taxpayer is considered to be carrying on business in Connecticut (by reason of his office in this state) and in Massachusetts (because his business is conducted there with a fair measure of permanency and continuity).

Example 2: Assume the same facts as in Example 1, except that the taxpayer carries on his business from an office in Auburn, Massachusetts, and has maintenance contracts with housing authorities in northeast Connecticut. This taxpayer is considered to be carrying on business in Massachusetts (by reason of his office there) and in Connecticut (because his business is conducted in this state with a fair measure of permanency and continuity).

If income is determined from books and records of the business (allocation of income): If you are considered to be carrying on a business, trade, profession, or occupation both in and outside of Connecticut and you maintain books and records that satisfactorily disclose the portion of income derived from or connected with sources within Connecticut, enter the net profit (loss) from business carried on in Connecticut on Line 5. Complete Schedule CT-1040BA, Nonresident Business Apportionment, Schedule A. If you report income using this method, your income reported to other states in which you carry on your business, where the states permit allocation on the basis of separate books and records, must result in a consistent allocation on the basis of separate books and records, a consistent allocation of income may not be possible.)

Example 3: In Example 1, assume the plumber allocated, on the basis of separate books and records, the income derived from his plumbing business on his Connecticut nonresident return as follows: The income from his plumbing business is \$134,000, with \$91,500 being from Connecticut business and \$42,500 from Massachusetts business. Therefore, on his Massachusetts return, this taxpayer must also allocate \$91,500 of this income to Connecticut and \$42,500 to Massachusetts since Massachusetts permits allocation on the basis of separate books and records.

Apportionment Formula: If your books and records do not satisfactorily disclose the portion of income derived from or connected with sources within Connecticut, income from business carried on both in and outside of Connecticut must be apportioned by using a prescribed formula or an approved alternative method. Schedule CT-1040BA, containing the formula and other instructions pertaining to the apportionment of business income, must be completed for this purpose and attached to Schedule CT-SI. If you submit an alternative method of apportionment, you must also complete Schedule CT-1040BA and submit all information about your alternative method of apportionment.

Line 6 - Capital Gain or (Loss)

(federal Form 1040, Line 13)

• Part-Year Resident

Enter the total of Schedule, CT-1040AW, Line 6, Column B and Column D.

Nonresident

Enter that part of your federal adjusted gross income (as modified by adjustments on Form CT-1040NR/PY, *Schedule 1*) that represents capital gains (losses) from Connecticut sources in accordance with federal provisions for determining capital gains (losses). This includes a deduction for any capital loss carryover from Connecticut sources **as limited by the following** **highlighted information**. Use a copy of federal Form 1040, Schedule D, as a worksheet in determining your Connecticut capital gain (loss). Include in your computations only transactions from Connecticut sources in 2005. If these computations result in a net capital loss for Connecticut purposes, the loss is limited to \$3,000 (\$1,500 if you are married and filing separately) on the Connecticut return. Any balance of a 2005 net capital loss (in excess of the amount claimed on the 2005 return) will be treated as a carryover loss to be claimed on returns for subsequent years.

No loss incurred by a nonresident for taxable years beginning prior to January 1, 1991, may be carried forward to a succeeding taxable year. No loss incurred by a nonresident in a taxable year beginning on or after January 1, 1991, can be carried back to a taxable year beginning prior to January 1, 1991.

Capital Transactions From Connecticut Sources: Include transactions resulting in capital gains (losses) derived from real or tangible personal property located within Connecticut, whether or not connected with a trade or business, and capital gains (losses) from stocks, bonds, and other intangible personal property used in or connected with a business, trade, profession, or occupation carried on in Connecticut. Include your share of any capital gain (loss) derived from Connecticut sources of a partnership of which you are a partner, an estate or trust of which you are a beneficiary, or an S corporation of which you are a shareholder. If any capital gains (losses) are from business property (other than real property) of a business carried on both in and outside of Connecticut, apply the business apportionment method (Schedule CT-1040BA) in determining the Connecticut capital gain (loss). Gains and losses from the sale or disposition of real property are not subject to apportionment. In all cases, use the federal basis of property in computing capital gains (losses).

Line 7 - Other Gains or (Losses)

(federal Form 1040, Line 14)

• Part-Year Resident

Enter the total of Schedule CT-1040AW, Line 7, Column B and Column D.

Nonresident

Enter that part of your federal adjusted gross income (as modified by adjustments on Form CT-1040NR/PY, *Schedule 1*) that represents the gain (loss) from the sale or exchange of non-capital assets from Connecticut sources. Apply the federal provisions for determining gains (losses) from the sale or exchange of other than capital assets to your Connecticut transactions.

Non-Capital Transactions From Connecticut Sources: Include non-capital transactions pertaining to property used in connection with a business, trade, profession, or occupation carried on in Connecticut. Also include your share of any non-capital gain (loss) from a partnership of which you are a partner, an estate or trust of which you are a beneficiary, or an S corporation of which you are a shareholder. If any capital gains (losses) are from business property (other than real property) of a business carried on both in and outside of Connecticut, apply the business apportionment method (Schedule CT-1040BA) to determine the Connecticut capital gain (loss). Gains and losses from the sale or disposition of real property are not subject to apportionment. In all cases, use the federal basis of property to compute capital gains (losses).

Line 8 - Taxable Amount of IRA Distributions

(federal Form 1040, Line 15b)

Part-Year Resident

Enter the amount from Schedule CT-1040AW, Line 8, Column B.

Nonresident

This line does not apply to a nonresident.

Line 9 - Taxable Amount of Pensions and Annuities

(federal Form 1040, Line 16b)

Part-Year Resident

Enter the amount from Schedule CT-1040AW, Line 9, Column B.

Nonresident

This line does not apply to a nonresident.

Line 10 - Rental Real Estate, Royalties, Partnerships, Corporations, Trusts, Etc. (federal Form 1040, Line 17)

Part-Year Resident

Enter the total of Schedule CT-1040AW, Line 10, Column B and Column D.

Nonresident

Enter that part of your federal adjusted gross income (as modified by adjustments on Form CT-1040NR/PY, *Schedule 1*) that represents income or losses from rents, royalties, partnerships, S corporations, trusts, and estates derived from or connected with Connecticut sources.

Rental and royalty income: As a nonresident, enter rents and royalties from:

- 1. Real property located in Connecticut, whether or not used in connection with a business;
- 2. Tangible personal property not used in a business if the property is located in Connecticut; **and**
- 3. Tangible and intangible personal property used in or connected with a business, trade, profession, or occupation carried on in Connecticut.

If the income is earned by a business carried on both in and outside of Connecticut, apply the business apportionment percentage (Schedule CT-1040BA) or alternative method **only** to items of tangible and intangible personal property used in or connected with the business to determine the income from Connecticut sources. Do **not** apportion income from real property located in Connecticut (whether or not used in a business). That income must be entirely included in Connecticut source income if the real property is located in Connecticut and entirely excluded from Connecticut source income if the real property is located outside Connecticut. Do **not** apportion income from tangible personal property not used in a business. Report on this line your share of any rental or royalty income from a partnership, trust, estate, or S corporation.

Partnerships: As a nonresident, enter your distributive share of partnership income, gain, loss, and deduction derived from or connected with Connecticut sources. The partnership should furnish this information to you on **Schedule CT K-1**, *Member's Share of Certain Connecticut Items*. If your distributive share includes any other items of partnership income taxable to a nonresident, those items must be entered on the appropriate lines of Schedule CT-SI.

Page 28

Example: Your share of a partnership's capital gain that is Connecticut source would be included in determining the amount on Line 6.

S corporations: As a nonresident, enter your pro rata share of the S corporation's nonseparately stated items of income or loss (to the extent includable in your Connecticut adjusted gross income) derived from or connected with Connecticut sources. Also, enter your pro rata share of the S corporation's separately stated items of income or loss (such as interest and dividends) derived from or connected with Connecticut sources on the appropriate lines of Schedule CT-SI. The S corporation should furnish this information to you on Schedule CT K-1.

Trusts and estates: As a nonresident beneficiary, enter your share of trust or estate income derived from or connected with Connecticut sources. (This information should be provided to you by the fiduciary.) If your share includes any items of taxable trust or estate income from Connecticut sources not reported on Line 10, those items should be included on the appropriate lines of Schedule CT-SI.

Passive activity loss limitations: Any deduction for passive activity losses for a nonresident must be recomputed to determine the amounts which would be allowed if the federal adjusted gross income took into account only items of income, gain, loss, or deduction derived from or connected with Connecticut sources.

If you were a **part-year resident**, you must recalculate your passive activity loss limitations as if separate federal returns were filed for your resident and nonresident periods.

Line 11 - Farm Income or (Loss)

(federal Form 1040, Line 18)

• Part-Year Resident

Enter the total of Schedule CT-1040AW, Line 11, Column B and Column D.

Nonresident

Enter that part of your federal adjusted gross income (as modified by adjustments on Form CT-1040NR/PY, *Schedule 1*) that represents income (loss) from farming carried on in Connecticut as a nonresident.

See the instructions for reporting business income (Line 5), including the instructions for reporting income from a business carried on both in and outside of Connecticut.

Line 12 - Unemployment Compensation

(federal Form 1040, Line 19)

• Part-Year Resident

Enter the total of Schedule CT-1040AW, Line 12, Column B and Column D.

Nonresident

Enter that part of federal adjusted gross income that represents unemployment compensation received as a nonresident and derived from or resulting from former employment in Connecticut.

If the unemployment compensation received from Connecticut sources is based on wage or salary income earned partly in and partly outside of Connecticut, figure the amount allocable to Connecticut in the same manner as the wage and salary income on which it is based.

Line 13 - Taxable Amount of Social Security Benefits (federal Form 1040, Line 20b)

• Part-Year Resident

Enter the amount from Schedule CT-1040AW, Line 13, Column B.

Nonresident

This line does not apply to a nonresident.

Line 14 - Other Income

(federal Form 1040, Line 21)

Part-Year Resident

Enter the total of Schedule CT-1040AW, Line 14, Column B and Column D.

When completing Schedule CT-1040AW, include in Column A the total taxable amount of lump-sum distributions from qualified plans not included in federal adjusted gross income. (This amount should also have been entered on Form CT-1040NR/PY, Line 36.) In Column B, enter the amount from Column A you received during the period you were a Connecticut resident.

Also, use Line 14 to report any adjustments to federal adjusted gross income not included on Lines 1 through 13.

Nonresident

Enter that part of federal adjusted gross income from other income derived from or connected with Connecticut sources. Connecticut Lottery winnings are taxable to a nonresident if the proceeds are reported on federal Form W-2G. See *Connecticut Source Income of a Nonresident* on Page 8. Lump-sum distributions from qualified plans are **not** taxable to a nonresident.

Line 15 - Gross Income From Connecticut Sources Add Lines 1 through 14 and enter the total on Line 15.

Part 2 - Adjustments to Connecticut Income - Line Instructions

Lines 16 - 28

(federal Form 1040, Lines 23-35)

Part-Year Resident

Enter the totals from Schedule CT-1040AW, Lines 16 through 28, Column B and Column D.

Nonresident

The amount of the deduction for educator expenses (Line 16); certain business expenses of reservists, artists, and fee-basis government officials (Line 17); health savings account deduction (Line 18); moving expenses (Line 19); one-half of self-employment tax (Line 20); self-employed SEP, SIMPLE, and qualified plans (Line 21); self-employed health insurance deduction (Line 22); penalty on early withdrawal of savings (Line 23); alimony paid (Line 24), limited to the amount connected with income from Connecticut sources while a nonresident that is stated on Lines 1 through 14. Any adjustment that specifically relates to wage or salary income or business income for services performed in Connecticut must be apportioned to Connecticut on the same basis as the wage or salary income to which it relates; IRA deduction (Line 25); student loan interest deduction (Line 26); tuition and fees

deduction (Line 27); and domestic production activities deduction (Line 28).

Line 29 - Total Adjustments

Add Lines 16 through 28. Enter the total on Line 29.

Line 30 - Income From Connecticut Sources

Subtract Line 29 from Line 15. Enter the total on Schedule CT-SI, Line 30, and on Form CT-1040NR/PY, Line 6.

Employee Apportionment Worksheet Instructions

Sometimes your employment requires you to work both inside and outside Connecticut, but you do not know the actual amount of income you earned from working in Connecticut. In this case, you must apportion your income. Nonresidents and part-year residents who were employed in Connecticut during the nonresidency period must use the Employee Apportionment Worksheet for this purpose. **Part-year residents may not apportion income earned while they were residents of Connecticut**.

If your business activities in Connecticut are considered casual, isolated, or inconsequential, income from those activities is not considered Connecticut source income of a nonresident. See *Activities Considered to Be Casual, Isolated, or Inconsequential* on Page 9.

Who May Not Apportion Income

If you know the actual amount of your Connecticut source income, you may not apportion. Simply report your income taxable in Connecticut on your Connecticut return. Examples of individuals who are not permitted to apportion include:

- 1. An employee whose actual Connecticut income is shown on federal Form W-2; **and**
- 2. An employee whose W-2 does not indicate initially his or her actual Connecticut income but whose employer issued a corrected W-2 or other statement which breaks down this amount. Since your employer is required by law to withhold Connecticut income tax on your Connecticut wages, this breakdown should be easy to obtain.

Nonresident employees who work inside and outside Connecticut should complete **CT-W4NA**, *Employee's Withholding or Exemption Certificate - Nonresident Apportionment*. The employer will use the information on Form CT-W4NA along with Form CT-W4 to withhold the correct amount of Connecticut income tax for services performed in this state.

Who Must Use the Employee Apportionment Worksheet

If your employment required you to perform services both inside and outside Connecticut and **you do not know the actual amount of income you earned in Connecticut**, you must use the Employee Apportionment Worksheet if you fit into any of the categories listed below:

- 1. An employee who is compensated on an hourly, daily, weekly, or monthly basis;
- 2. An employee whose compensation depends upon sales, at least some of which take place outside of Connecticut; or
- 3. An employee whose compensation is based on miles.

How Do I Complete the Employee Apportionment Worksheet

If you qualify to use the *Employee Apportionment Worksheet*, select the appropriate basis below and then follow the instructions. If you have more than one job requiring the use of the worksheet, complete a worksheet for each job.

Working Day Basis

Employees who qualify to use the *Employee Apportionment Worksheet* and who are compensated on an hourly, daily, weekly, or monthly basis should use the working day basis to apportion their income. The income of these taxpayers is apportioned to Connecticut in the same proportion that the amount of time spent working in Connecticut bears to the total working time.

Line A - Working Days Outside Connecticut

Enter on Line A the number of days you worked outside of Connecticut.

Line B - Working Days Inside Connecticut

Enter on Line B the number of days you worked inside of Connecticut.

Working days do not include days on which you were not required to work, such as holidays, sick days, vacations, and paid or unpaid leave. If you spent a working day partly inside and partly outside of Connecticut, treat the day as having been spent $\frac{1}{2}$ inside Connecticut.

Line C - Total Working Days

Add Line A and Line B and enter the total on Line C.

Line D - Nonworking Days

Enter your nonworking days. Your nonworking days are those days during the year (or during the period you worked if your job lasted less than a year) that you are not required to work, such as Saturdays, Sundays, holidays, sick days, vacation, and leave with or without pay.

Line E - Connecticut Ratio

Divide Line B by Line C and enter the result on Line E.

Line F - Total Income Being Apportioned

Enter your total income from employment earned both inside and outside of Connecticut.

Line G - Connecticut Income

Multiply Line E by Line F.

Part-Year Resident

Enter the result here and on Schedule CT-1040AW, Line 1, Column D.

Nonresident

Enter the result here and on Schedule CT-SI, Line 1.

Example: An auditor living in Massachusetts is employed by an accounting firm in Hartford at an annual salary of \$33,000. She works a total of 240 days in 2005, performing field audits in Rhode Island on 160 days of the year and working 80 days in Hartford. Her Connecticut adjusted gross income derived from or connected with sources within this state is \$11,000 computed as follows:

10ws: \$33,000 x = \$11,000

Basis If Other Than Working Days

If you are using the sales or mileage basis, substitute sales or mileage for working days and complete all items in the worksheet except Line D. Indicate what basis you are using in the space provided, and enter your Connecticut income from Line G on the appropriate line(s) of Schedule CT-SI.

Sales Basis

Where compensation of a salesperson, agent, or other employee is based in whole or in part upon commissions from sales, Connecticut adjusted gross income derived from or connected with sources within Connecticut is determined by multiplying the gross compensation earned from sales everywhere, determined as if the nonresident were a resident, by a fraction. The numerator is the amount of sales made within Connecticut and the denominator is the amount of sales made everywhere. The amount of sales is determined on the same basis as that on which the amount of sales is determined for purposes of figuring the individual's commissions. The determination of whether sales are made within Connecticut or elsewhere is based upon where the salesperson, agent, or employee performs the activities in obtaining the order, not the location of the formal acceptance of the contract.

Mileage Basis

Where an employee's wages are based on mileage, Connecticut adjusted gross income derived from or connected with sources within this state is determined by multiplying the employee's gross wages, determined as if the nonresident were a resident, wherever earned, from the employment which includes employment carried on in Connecticut, by a fraction. The numerator is the employee's total mileage traveled in Connecticut and the denominator is the employee's total mileage upon which the employer computes total wages.

Schedule CT-1040AW Instructions

General Information

Part-year resident individuals **must** complete **Schedule CT-1040AW**, *Part-Year Resident Income Allocation*, to calculate Connecticut source income for the entire taxable year. After completing Schedule CT-1040AW, add the amount in Column B to the amount in Column D and transfer each total to the corresponding line of **Schedule CT-SI**.

Special Accrual

Report in Column B if you moved out of Connecticut, or Column C if you moved into Connecticut, all items you would be required to report if you were filing a federal return on the accrual basis for the period before you changed your resident status. Combine these accrual amounts with the corresponding amounts on Lines 1 through 30.

Items Subject to Special Accrual

A part-year resident must recognize and report items of income, gain, loss, or deduction on the accrual basis regardless of the method of accounting normally used. In general, an item of income is subject to special accrual if the right to receive it is fixed and the amount to be paid is determinable with reasonable accuracy at the time residency status is changed. See *Items Subject to Special Accrual* on Page 9.

Wage Apportionment

If your salary or wages while you were a nonresident were earned partially in Connecticut, you have to determine how much should be apportioned to Connecticut and enter that amount in Column D. If you do not know the actual amount of income you earned from working in Connecticut, complete the *Employee Apportionment Worksheet* on Schedule CT-SI.

Partners and S Corporation Shareholders

For taxable years beginning on or after January 1, 2001, part-year residents must:

- Include in Column B their distributive share of partnership income, gain, loss, and deduction or their pro rata share of S corporation income, gain, loss, and deduction, to the extent included in Connecticut adjusted gross income during their taxable year, prorated to their Connecticut resident period based on the number of days they resided in Connecticut.
- Include in Column D, their distributive share of partnership income, gain, loss, and deduction or their pro rata share of S corporation income, gain, loss, and deduction, to the extent included in Connecticut adjusted gross income during their taxable year, prorated to their Connecticut nonresident period based on the number of days they resided outside of Connecticut, but only to the extent the prorated amount of income, gain, loss, and deduction is derived from or connected with Connecticut sources.

Part 1 – Adjusted Gross Income

Column A – Federal Income as Modified

Enter the amounts of income reported on your federal return as modified by amounts on Form CT-1040NR/PY, *Schedule 1*, **plus all items you would be required to include if you were filing a federal return on the accrual basis.** See *Items Subject to Special Accrual* on Page 9 and *Schedule 1 – Modifications to Federal Adjusted Gross Income* on Page 18.

Column B – Connecticut Resident Period

Enter that part of the amount from Column A you earned during the period you were a Connecticut resident.

Column C – Connecticut Nonresident Period

Enter that part of the amount from Column A you earned during the period you were a nonresident of Connecticut.

Column D – Nonresident Period Connecticut Source Income Enter that part for the amount from Column C you earned while a nonresident that was derived from or connected with Connecticut sources including, but not limited to:

- 1. Services you performed in Connecticut;
- 2. Real or tangible personal property located in Connecticut; and
- 3. Businesses, trades, professions, or occupations conducted in Connecticut. See *Connecticut Source Income of a Nonresident* on Page 8.

Refer to each specific line instruction for Schedule CT-SI, Part 1, on Page 26 to determine the income from Connecticut sources earned during your nonresident period.

Part 2 – Adjustments to Income

Column A – Federal Income as Modified

Enter the amounts of adjustments reported on your federal return plus all items you would be required to include if you were filing a federal return on the accrual basis. See *Items Subject to Special Accrual* on this page.

Column B – Connecticut Resident Period

Enter that part of the adjustments from Column A you earned during the period you were a Connecticut resident.

Column C – Connecticut Nonresident Period

Enter that part of the adjustments from Column A you earned during the period you were a nonresident of Connecticut.

Column D – Nonresident Period Connecticut Source Income

See Schedule CT-SI, Part 2, Lines 16 through 30, on Page 29. Enter that part of the adjustments from Column C you earned while a nonresident that was derived from or connected with Connecticut sources.

Example: Mark moved from California to Connecticut on September 15, 2005. On Mark's federal return, he reported \$50,000 in total wages. \$10,000 was earned while Mark was a Connecticut resident. On Line 1, Mark would enter \$50,000 in Column A, \$10,000 in Column B, \$40,000 in Column C, and \$0 is Column D. No income was earned in Connecticut prior to the move.

Mark also claimed moving expenses of \$3,000 on federal Form 1040, Line 26. This amount was specified in a contract he entered into with a moving company before he moved out of California. He also had a student loan interest of \$525 on federal Form 1040, Line 33. He would enter \$3,000 in Column A, \$0 in Column B, \$3,000 in Column C, and \$0 in Column D. The entire moving deduction is included in Column C because the moving expense was fixed and determinable before he moved out of California. For the student loan interest, he would enter \$525 in Column A, \$105 in Column B (10,000/50,000 X \$525), \$420 in Column C (40,000/50,000 X \$525), and \$0 in Column D.

Part 3 – Part-Year Resident Information

All part-year residents must complete this section in its entirety. Attach Schedule CT-1040AW to Form CT-1040NR/PY.

Schedule CT-1040BA Instructions

General Instructions

Schedule CT-1040BA, *Nonresident Business Apportionment*, on Page 35 must be completed by nonresidents and part-year residents (for the nonresidency portion of the year) if they are considered to be carrying on business both in and outside Connecticut and required to allocate or apportion business income.

Who Must Allocate or Apportion Business Income

An allocation or apportionment of business income must be made if you are a nonresident and you are considered to be carrying on business both in and outside of Connecticut.

Generally, you are considered to be carrying on business at the location:

- 1. Where you maintain, operate, or occupy desk space, an office, a shop, a store, a warehouse, a factory, an agency, or other place where your affairs are regularly carried on (this summary is not all inclusive); or
- 2. Where your business is transacted with a fair measure of permanency and continuity.

You are considered to be carrying on business outside Connecticut if you maintain, operate, or occupy outside Connecticut, an office, a shop, a store, a warehouse, a factory, an agency, or other place where your business matters are systematically and regularly carried on.

You are not considered to be carrying on business outside Connecticut and may not allocate or apportion business income if you have an occasional or isolated business transaction outside Connecticut or if you have no regular place of business outside of Connecticut.

You are not considered to be carrying on business outside Connecticut if your business activities in Connecticut are considered casual, isolated, or inconsequential. See *Activities Considered to Be Casual, Isolated, or Inconsequential* on Page 9.

Example 1: A plumber, who is a resident of Rhode Island, carries on his business from an office in Danielson, Connecticut. He has maintenance contracts with housing authorities in the Worcester, Massachusetts, area that require him to regularly perform his services at various locations in and around Worcester. This taxpayer is considered to be carrying on business in Connecticut (by reason of his office in this state) and in Massachusetts (because his business is conducted there with a fair measure of permanency and continuity).

Example 2: Assume the same facts as in Example 1 except that the taxpayer carries on his business from an office in Auburn, Massachusetts, and has maintenance contracts with housing authorities in northeast Connecticut that require him to regularly perform his services at various locations in and around Connecticut. This taxpayer is considered to be carrying on business in Massachusetts (by reason of his office there) and in Connecticut (because his business is conducted here with a fair measure of permanency and continuity).

Who Must Complete Schedule A

Any nonresidents who are required to allocate or apportion income because they carry on business both in and outside of Connecticut must complete *Schedule A*.

If income is determined from books and records of the business (allocation of income): If you carry on business both in and outside of Connecticut and maintain books and records that satisfactorily disclose the portion of business income derived from or connected with sources within Connecticut, enter in the space immediately below *Schedule A* the words "Connecticut income determined from books and records." Do not complete *Schedule B*.

If you report income using this method, your income reported to other states in which you carry on your business, where the states permit allocation on the basis of separate books and records, must result in a consistent allocation of income. (Where another state does not permit allocation on the basis of separate books and records, such a consistent allocation of income may not be possible.)

Example 3: Assume the same facts as in Example 1, except that the plumber allocated, on the basis of separate books and records, the income derived from his plumbing business on his Connecticut nonresident return as follows: The income from his plumbing business is \$134,000, with \$91,500 being from Connecticut business and \$42,500 from Massachusetts business. Therefore, on his Massachusetts return, this taxpayer must also allocate \$91,500 of this income to Connecticut and \$42,500 to Massachusetts since Massachusetts permits allocation on the basis of separate books and records.

Who Must Complete Schedule B

If your books and records do not satisfactorily disclose the portion of business income derived from or connected with sources within Connecticut, income from business carried on both in and outside of Connecticut must be apportioned by using the **business apportionment percentage** (arrived at by completing *Schedule B*) or by using an approved alternative method. *Schedule B* of Schedule CT-1040BA must be completed for this purpose and attached to Form CT-1040NR/PY. If you submit an alternative method of apportionment, you must also complete Schedule CT-1040BA and include with it information explaining the alternative method of apportionment.

The **business apportionment percentage** or alternative method is **not** applied to income from the rental of real property or gains (losses) from the sale of real property. The entire rental income from **Connecticut** real property or gain from the sale of the property is allocated to Connecticut and the entire amount of any loss from the sale is allocated to Connecticut. Rental income from real property located **outside** Connecticut or gain from the sale of this property is allocated outside Connecticut. Any loss connected with the property is allocated outside Connecticut.

The **business apportionment percentage** is applied to business income (loss), farm income (loss), or to the income from intangible personal property (such as annuities, dividends, interest, and gains from the disposition of intangible personal property) if the property is used in or connected with a business carried on both in and outside of Connecticut.

If you carried on more than one business for which an apportionment of business income is required on Schedule CT-1040BA, prepare a separate Schedule CT-1040BA for each business and attach all schedules to Form CT-1040NR/PY.

Specific Instructions

Schedule A

In Column 1 and Column 2, list the exact locations both in and outside of Connecticut where you carry on business. In Column 3, describe the places listed in Column 1 and Column 2 (for example, branch office, agency, factory, warehouse, etc.) **and** state whether you rent or own these places.

Schedule B

Complete this schedule if business is carried on both in and outside of Connecticut and you do not maintain books and records that satisfactorily disclose the portion of business income derived from or connected with sources within Connecticut.

Line 1 - Real Property Owned

Enter in Column A the average value of all real property owned, wherever located, by the business. Do not include in Column A the average value of real property rented to others or sold, exchanged, or otherwise disposed of during the taxable year. Enter in Column B the average value of real property owned by the business and located in Connecticut. Do not include in Column B the average value of Connecticut real property rented to others or sold, exchanged, or otherwise disposed of during the taxable year. Real property includes assets of a fixed nature, such as buildings and land.

The average value of property is determined by adding its fair market value at the beginning and at the end of the taxable year and dividing the result by two.

Line 2 - Real Property Rented From Others

Enter the value of all real property rented from others in Column A and the value of Connecticut real property rented from others in Column B.

The value of real property rented by the business and included in Line 2 generally is eight times the gross rent payable during the taxable year for which the return is filed. Gross rent includes:

- 1. Any amount payable for the use or possession of real property, or any part of it, whether designated as a fixed sum of money or as a percentage of sales, profits, or otherwise;
- 2. Any amount payable as additional rent or in lieu of rent, such as interest, taxes, insurance, repairs, or any other amount required to be paid by the terms of a lease or other agreement; **and**
- 3. A proportion of the cost of any improvement to real property made by or on behalf of the business which reverts to the owner or lessor upon termination of a lease or other arrangement. However, if a building is erected on leased land by or on behalf of the business, the value of the building is determined in the same manner as if it were owned by the business.

Line 3 - Tangible Personal Property Owned or Rented From Others

Enter in Column A the average value of all tangible personal property owned by the business and the value of all tangible personal property rented from others by the business. Enter in Column B the average value of tangible personal property located in Connecticut that is owned by the business and the value of tangible personal property located in Connecticut that is rented from others by the business. If tangible personal property is rented from others by the business, its value is determined by multiplying the gross rents payable during the taxable year by eight. If tangible personal property is owned by the business, its average value is determined by adding its book value at the beginning and at the end of the taxable year and dividing the result by two.

Line 4 - Property Percentage

Add Lines 1, 2, and 3 in Column A and Column B and enter the result on Line 4.

Divide Column B by Column A. Carry the result to four decimal places and enter it as a percentage in Column C. For example, .6667 should be entered as 66.67%.

Line 5 - Payroll Percentage

Enter wages, salaries, and other personal service compensation paid only to employees of the business. Do not include payments to independent contractors, independent sales agents, etc. Enter in Column A the total compensation paid to employees during the taxable year in connection with business operations carried on both in and outside of Connecticut. Enter in Column B the amount paid in connection with business operations carried on in Connecticut. The compensation paid for services is in connection with operations carried on in Connecticut if the employee works in or travels out of an office or other place of business located in Connecticut.

Divide Column B by Column A. Carry the result to four decimal places and enter it as a percentage in Column C. For example, .6667 should be entered as 66.67%.

Line 6 - Gross Income Percentage

Enter in Column A total gross sales made or charges for services performed by the proprietor or by employees, agents, agencies, or independent contractors of the business in and outside of Connecticut. Enter in Column B the portion of total gross sales or charges which represents sales made, or charges for services performed, by the proprietor or by employees, agents, agencies, or independent contractors situated at, connected with, or sent out from offices of the business (or its agencies) located in Connecticut.

Example: If a salesperson working out of the Connecticut office of the business covers Connecticut, Massachusetts, and Rhode Island, all sales made by him are to be allocated to Connecticut and included on Line 6, Column B.

Divide Column B by Column A. Carry the result to four decimal places and enter it as a percentage in Column C. For example, .6667 should be entered as 66.67%.

Line 7 - Total of Percentages

Add Lines 4, 5, and 6 in Column C and enter the total.

Line 8 - Business Apportionment Percentage

Divide Line 7 by three (or by the actual number of percentages if less than three). Carry the result to four decimal places and enter the result as a percentage.

Each item of business income (loss) reported on federal Form 1040, which is required by these instructions to be apportioned, is multiplied by the percentage on Line 8. Nonresidents enter the apportioned amounts on the proper lines of Schedule CT-SI. Part-year residents enter the apportioned amounts on the proper lines of Schedule CT-1040AW, Column D.

Do not apply the business apportionment percentage to income from the rental of real property or gains or losses from the sale of real property. The entire rental income from Connecticut real property or gain from the sale of the property is allocated to Connecticut and the entire amount of any loss from the sale is allocated to Connecticut. Rental income from real property located **outside** Connecticut or any gain or loss from the sale of this property is allocated out of state.

Amended Returns

Use Form CT-1040X, Amended Connecticut Income Tax Return, to amend a previously-filed Connecticut income tax return. If Form CT-1040X is filed to have an overpayment of Connecticut income tax refunded or credited, it must be filed before the Connecticut statute of limitations expires. Generally, the Connecticut statute of limitations for refunding or crediting any Connecticut income tax overpayment expires three years after the due date of the return, but if a timely request for an extension of time to file a return was filed, the statute of limitations expires three years after the extended due date of the return; or three years after the date of filing the return, whichever is earlier. If an amended return is not timely filed, a penalty may be imposed. Interest will also be assessed on any additional Connecticut income tax not paid on or before the due date. See *Interest and Penalties* on Page 12.

The following circumstances require the filing of Form CT-1040X:

1.	The IRS or federal courts change or correct your federal income tax return and the change or correction results in your Connecticut income tax being overpaid or underpaid.	File Form CT-1040X no later than 90 days after the final determination. If you file Form CT-1040X no later than 90 days after the final determination, any Connecticut income tax overpayment resulting from the final determination will be refunded or credited to you, even if the Connecticut statute of limitations has otherwise expired.
2.	You filed a timely amended federal income tax return and the amendment results in your Connecticut income tax being overpaid or underpaid.	File Form CT-1040X no later than 90 days after the date you filed your timely amended federal return. If you file Form CT-1040X no later than 90 days after the date of filing the timely amended federal income tax return, any Connecticut income tax overpayment resulting from filing the timely amended federal income tax return will be refunded or credited to you, even if the Connecticut statute of limitations has otherwise expired.
3.	You claimed a credit for income tax paid to a qualifying jurisdiction on your original income tax return and the tax officials or courts of the qualifying jurisdiction made a change or correction to your income tax return and the change or correction results in your Connecticut income tax being overpaid or underpaid (by increasing or decreasing the amount of your allowable credit).	File Form CT-1040X no later than 90 days after the final determination. If you file Form CT-1040X no later than 90 days after the final determination, any Connecticut income tax overpayment resulting from the final determination will be refunded or credited to you, even if the Connecticut statute of limitations has otherwise expired.
4.	You claimed a credit for income tax paid to a qualifying jurisdiction on your original income tax return and you filed a timely amended income tax return with that qualifying jurisdiction and the amendment results in your Connecticut income tax being overpaid or underpaid (by increasing or decreasing the amount of your allowable credit).	File Form CT-1040X no later than 90 days after the date you filed your amended return with the qualifying jurisdiction. If you file Form CT-1040X no later than 90 days after the final determination, any Connecticut income tax overpayment resulting from the final determination will be refunded or credited to you, even if the Connecticut statute of limitations has otherwise expired.
5.	If none of the above circumstances apply, but you made a mistake or omission on your Connecticut income tax return and the mistake or omission results in your Connecticut income tax being overpaid or underpaid.	File Form CT-1040X no later than three years after the due date of your return, or if you filed a timely request for an extension of time to file, three years after the date of filing the return, or three years after the extended due date, whichever is earlier.

Do not file Form CT-1040X for any of the following reasons:

- To have an overpayment refunded instead of applied to next year's estimated tax or to change your contributions to designated charities. The elections you made on your original return **cannot** be changed by filing Form CT-1040X.
- To amend your Connecticut income tax return for an earlier year in order to claim a credit for income tax paid on income included in your Connecticut adjusted gross income for that year and repaid in a later taxable year. File **Schedule CT-1040CRC**, *Claim of Right Credit*, with your Connecticut income tax return for the later taxable year.

Financial Disability

If you are financially disabled, as defined in I.R.C. §6511(h)(2), the time for having an overpayment of Connecticut income tax refunded or credited to you is extended for as long as you are financially disabled. You are considered financially disabled if you are unable to manage your own affairs by reason of a medically determinable physical or mental impairment that has lasted or can be expected to last for a continuous period of not less than 12 months. You are not considered financially disabled during any period your spouse or any other person is authorized to act on your behalf in financial matters.

Schedule CT-1040BA



Nonresident Business Apportionment

Formula basis apportionment of Connecticut income derived from business carried on both inside and outside Connecticut

For the year January 1 - December 31, 2005, or oth	ner taxable year beginning	, 2005, and ending			
First Name and Middle Initial	Last Name	Social Security Number			
If a Joint Return, Spouse's First Name and Middle Initial	Last Name	Spouse's Social Security Number			

Schedule A - List all places, both inside and outside Connecticut, where you carry on business.

(1)	(2)	(3) Description (See instructions.)
Street Address	City and State	Description (See Instructions.)

Schedule B - Formula basis apportionment of income or (loss), if books and records do not satisfactorily disclose the portion of business income derived from or connected with Connecticut sources

		Column A Totals – All locations	Column B Connecticut only	,	Column C Divide
1. Real property owned	1.				Column B by
2. Real property rented from others	2.				Column A.
3. Tangible personal property owned (or rented from others)	3.				(Carry to four decimal places and enter as a percentage.)
4. Property percentage (Add Lines 1, 2, and 3.)	4.				%
5. Payroll percentage	5.				%
6. Gross income percentage	6.				%
7. Total of percentages (Add Lines 4, 5, and 6, Column (C.).			7.	%
8. Business apportionment percentage (Divide Line 7 if less than three.)	8.	%			

The business apportionment percentage on Line 8 should be applied to certain items of business income or loss to determine the amounts to be reported on Schedule CT-SI. See instructions for Schedule CT-SI for details.

Complete and attach to Form CT-1040NR/PY.

Questions and Answers About the Connecticut Individual Use Tax

For additional information, see **Informational Publication** 2005(17), *Q* & *A* on the Connecticut Individual Use Tax.

1. What is the use tax?

When you make a retail purchase in this state, you usually pay sales tax to the seller who in turn pays the tax to the DRS. Sometimes Connecticut sales tax is not paid to the retailer. In these situations, the purchaser must pay the use tax directly to DRS.

2. On what kinds of goods or services must I pay use tax?

You must pay use tax on taxable tangible personal property, whether purchased or leased. Examples of taxable personal property include items of clothing costing \$50 or more, automobiles, appliances, furniture, jewelry, cameras, VCRs, computers, and prewritten computer software. Some taxable services include repair services to your television, motor vehicle, or computer; landscaping services for your home; reupholstering services for your household furniture; or charges for online access to computer services.

3. Are there exemptions from the use tax?

Yes. If you buy goods or services in Connecticut that are exempt from sales tax, they are exempt from the use tax if you buy them out-of-state for use in Connecticut. Some examples are items of clothing that cost less than \$50, charges to access the Internet through an Internet provider's server, and repair and maintenance services to vessels.

4. Do I owe Connecticut use tax on all my out-of-state purchases of taxable goods and services?

No. If all the items you purchased and **brought into** Connecticut at one time total \$25 or less, you do not have to pay Connecticut use tax. The \$25 exemption does **not** apply to items **shipped or mailed** to you.

5. What is the use tax rate?

In general, the use tax rate for taxable goods or services is 6% (.06). However, computer and data processing services are taxed at 1% (.01).

6. What if I buy taxable goods or services in another state and the vendor charges sales tax for the other state?

If the goods or services were purchased for use in Connecticut and the tax paid to the other state is less than the Connecticut tax, you must report and pay the use tax. Your use tax due is the difference between the Connecticut tax and the tax paid to the other state.

Example: You purchased a \$1,000 refrigerator in another state and paid a \$50 tax to that state. If you bought the refrigerator for use in Connecticut, you owe Connecticut use tax. The Connecticut tax of \$60 is reduced to \$10 after allowing \$50 credit for the tax paid to the other state. If no tax was paid to the other state, the Connecticut use tax is \$60.

7. When must individuals pay the use tax?

You must pay the individual use tax when you file an individual income tax return. Forms **CT-1040EZ**, **CT-1040**, or **CT-1040NR/PY** must be filed on or before April 15, 2006, or use *Webfile* or *Telefile* to file your 2005 income tax return. If you are not required to file a Connecticut income tax return, you must pay the use tax on Form OP-186, *Connecticut Individual Use Tax Return*. You may file Form OP-186 for the entire year or you may file several returns throughout the year.

If you are engaged in a trade or business, you must register with DRS for business use tax and report purchases made in connection with your trade or business on **Form OS-114**, *Sales and Use Tax Return*.

8. What are the penalties and interest for not paying the use tax?

The penalty is 10% (.10) of the tax due. Interest is charged at the rate of 1% (.01) per month or fraction of a month from the due date of the tax return. There are also criminal sanctions for willful failure to file a tax return.

9. On what amount should the use tax be calculated?

Calculate the use tax by multiplying the total cost of the taxable goods or services purchased, including separately stated charges such as shipping and handling, by the tax rate (generally 6%).

Schedule 3 - Individual Use Tax Worksheet Line Instructions

In general, goods or services that are purchased out-of-state and that would have been subject to the Connecticut sales tax if those goods or services had been purchased from a Connecticut retailer are subject to the Connecticut use tax. Generally, individuals who have purchased goods from mail order or catalog companies and have had those goods shipped to Connecticut and individuals who have purchased goods at out-of-state locations and have brought those goods back into Connecticut are subject to the Connecticut use tax if they did not pay Connecticut sales tax. Complete Form CT-1040NR/PY, *Schedule 3 - Individual Use Tax Worksheet*, to calculate your use tax liability.

List separately any individual item with a purchase price of **\$300** or more. Although you do not need to list separately any individual item with a purchase price of less than **\$300**, such items are subject to tax and the total of the purchase price of these items should be reported. Multiply the sales and use tax

rate of 6% (.06) by the purchase price of the item and enter the result. Enter the total tax for all taxable purchases on *Schedule 3*, Line 62 and FormCT-1040NR/PY, Line 17.

See Informational Publication 2005(17), Q&A on the Connecticut Individual Use Tax.

If you require additional lines, you should create an identical schedule and attach it to the back of your Form CT-1040NR/PY.

Enter only those purchases subject to use tax that you have not previously reported on **Form OP-186**.

You must enter "0" on Line 17 of Form CT-1040NR/PY if no Connecticut use tax is due. If you do not make an entry on Line 17, you will not have filed a use tax return.

Line 62

Complete *Schedule 3 - Individual Use Tax Worksheet* and enter the total use tax due on Line 62 and on Form CT-1040NR/PY, Line 17.

Contributions to Designated Charities

Write in a whole dollar amount for each fund to which you wish to contribute. Add your contributions and enter the total on **Form CT-1040NR/PY**, Line 26. **Your contribution is irrevocable**.

Aids Research Education Fund	Organ Transplant Fund	Endangered Species, Natural Area Preserves, and Watchable Wildlife Fund	Breast Cancer Research and Education Fund	Safety Net Services Fund	Military Family Relief Fund
This fund assists research, education, and community service programs related to Acquired Immune Deficiency Syndrome (AIDS). The fund is administered by the Connecticut Department of Public Health.	This fund assists Connecticut residents in paying for the unmet medical and ancillary needs of organ transplant candidates and recipients. The fund is administered by the Connecticut Department of Social Services.	This fund helps preserve, protect, and manage Connecticut's endangered plants and animals, wildlife and their habitats. The fund is administered by the Connecticut Department of Environmental Protection.	This fund assists research, education, and community service programs related to breast cancer. The fund is administered by the Connecticut Department of Public Health.	This fund protects the children of families who are no longer eligible for public assistance benefits. The fund is administered by the Connecticut Department of Social Services.	This fund makes grants to the immediate family members of service members domiciled in Connecticut for essential goods and services when military service creates family financial hardship. The fund is administered by the Connecticut Military Department.
To contribute directly send to: Department of Public Health AIDS and Chronic Diseases Division MS #11APV PO Box 340308 Hartford CT 06134-0308	To contribute directly send to: Department of Social Services Accounts Receivable 25 Sigourney Street Hartford CT 06106-5003	To contribute directly send to: Department of Environmental Protection-Bureau of Administration Financial Management 79 Elm Street Hartford CT 06106-5127	To contribute directly send to: Department of Public Health Breast and Cervical Cancer Early Detection Program AIDS/ Chronic Diseases MS #11 HLS PO Box 340308 Hartford CT 06134-0308	To contribute directly send to: Department of Social Services Accounts Receivable 25 Sigourney Street Hartford CT 06106-5003	To contribute directly send to: Military Department, Military Family Relief Fund Fiscal Office 360 Broad Street Hartford CT 06105-3795
Make check payable to: Treasurer, State of Connecticut/AIDS Fund	Make check payable to: Commissioner of Social Services/Organ Transplant Fund	Make check payable to: DEP-Endangered Species/ Wildlife Fund	Make check payable to: Treasurer, State of Connecticut/Breast Cancer Fund	Make check payable to: Commissioner of Social Services/Safety Net Fund	Make check payable to: Treasurer, State of Connecticut/Military Family Relief Fund

Other Taxes You May Owe

The information that follows is a general description of other Connecticut taxes for which you may be liable. More detailed information is available in the forms or publications specified. Failure to pay these taxes, if you are liable for them, may subject you to civil and criminal penalties.

Connecticut Gift Tax (Form CT-706/709)

When Connecticut taxable gifts are made during a calendar year by resident or nonresident individuals, a Connecticut gift tax return is required to be filed to report the gifts even if no Connecticut gift tax is due. Connecticut taxable gifts are those gifts that (1) are taxable gifts, for federal gift tax purposes, and (2) involve gifts of Connecticut real property; gifts of tangible personal property situated within Connecticut; or gifts of intangible personal property made by Connecticut residents. Connecticut gift tax is now due when the aggregate amount of Connecticut taxable gifts made during all calendar years beginning on or after January 1, 2005, exceeds \$2 million. The donor is liable for the tax, but if the donor does not pay the tax if may be collected from the donee. Connecticut taxable gifts are reported on, and Connecticut gift tax is paid (if due) with Form CT-706/709, Connecticut Estate and Gift Tax *Return.* The due date of the return is April 15, for gifts made during the preceding calendar year. See Special Notice 2005(10), 2005 Legislation Repealing the Succession Tax and Amending the Connecticut Gift Tax and the Connecticut Estate Tax.

Connecticut Income Tax Withholding for Household Employers

Connecticut rules differ from federal rules. Household employers may not report and pay household employee withholding tax with their Connecticut income tax return. See **Informational Publication 2006(1)**, *Connecticut Circular CT-Employer's Tax Guide*.

Business Entity Tax (Form OP-424)

Conn. Gen. Stat. §12-284b provides that the business entity tax applies to each of the following entities if required to file an annual report with the Connecticut Secretary of the State:

- Any corporation which is an S corporation for federal income tax purposes;
- Any limited liability company which is, for federal income tax purpose, either treated as a partnership if it has two or more members or disregarded as an entity separate from its owner if it has a single member;
- Any limited liability partnership; and
- Any limited partnership.

See Special Notice 2002(11), Business Entity Tax, and Informational Publication 2003(15), Q & A on the Business Entity Tax.

Connecticut Tax Assistance

	For Tax In	nformation	Forms and	Publications	
		DRS W	Veb site		
Internet	www.ct.gov/DRS				
	CONN-TAX		From a touch-tone phor	ne call	
711 1	1-800-382-9463 (in-state)	or	1-800-382-9463 (in-state) a	and select Option 2, or	
Telephone	860-297-5962 (from anyw	nere)	860-297-4753 (from anyw	here)	
	TTY, TDD, and Text Telephone users only may transmit inquiries anytime by calling 860-297-4911.			DRS TaxFax - Call 860-297-5698 from the handset attached to your fax machine and select from the menu.	
Write	Department of Revenue Services Taxpayer Services Division 25 Sigourney Street Hartford CT 06106-5032				
Walk-In	Location	Add	Address		
Offices Free personal taxpayer	Bridgeport	10 Middle Street	203-336-7890		
assistance and forms are available by visiting our	Hartford	25 Sigourney Street		860-297-5962	
offices, Monday through Friday, 8:00 a.m. to 5:00	Norwich	2 Cliff Street		860-425-4123	
p.m. Call CONN-TAX for directions to DRS offices.	Hamden	3074 Whitney Ave	nue, Building #2	203-287-8243	
If you require special accommodations,	Waterbury	55 West Main Stre	eet, Suite 100	203-805-6789	
please advise the DRS representative.	* All calls are an	swered at our Custom	er Service Center, not	at the local office.	



Federal Tax Information

For questions about **federal taxes**, contact the Internal Revenue Service (IRS) at 1-800-829-1040 or visit **www.irs.gov**

Statewide Services

For information on statewide services and programs, visit the ConneCT Web site at **www.ct.gov**

To order federal tax forms, call 1-800-829-3676.

Department of Revenue Services State of Connecticut 25 Sigourney Street Hartford CT 06106-5032

PRSRT STD U.S. POSTAGE **PAID** HARTFORD CT PERMIT NO. 884 (Rev. 12/05)

Supplemental Schedule CT-1040WH

Connecticut Income Tax Withholding

Only complete this schedule if you have more than seven forms W-2, W-2G, 1099, or Schedule CT K-1.

Name	Your Social Security Number
Spouse's Name (If joint return)	Spouse's Social Security Number

- 1. Enter the total number of forms W-2, W-2G, 1099, and Schedule CT K-1 showing Connecticut income tax withholding reported below.
- 2. Enter information below from forms W-2, W-2G, 1099, and Schedule CT K-1 only if Connecticut income tax was withheld.

Column A Employer's Federal ID Number (from W-2, Box b; or Payer's federal ID number	Column B Connecticut Wages, Tips, etc.		Column C Connecticut Income Tax Withheld (Check the box at left of Column C if					
from Schedule CT K-1, W-2G, or 1099)		redule		rom Schedule CT K-				
	.00				.00			
	.00				.00			
	.00				.00			
	.00				.00			
	.00				.00			
	.00				.00			
	.00				.00			
3. Total Connecticut Income Tax Withheld Add the amounts in Column C. Enter here Form CT-1040EZ, Line10h								
Form CT-1040, Line 18h Form CT-1040NR/PY, Line 20h Form CT-1040X, Line 21					.00			

Instructions for Supplemental Schedule CT-1040WH

Complete this supplemental schedule only if you have more than seven forms W-2, W-2G, 1099, or Schedule CT K-1.

Line 1 – Number of W-2s, W-2Gs, 1099s, and Schedule CT K-1s.

Enter the total number of W-2s, W-2Gs, 1099s, and Schedule CT K-1s for the 2005 taxable year showing **Connecticut** income tax withheld that you are reporting on this schedule. (If you are filing a joint return, include your spouse's W-2s, W-2Gs,1099s, and Schedule CT K-1s.)

Line 2 – Column A, B, and C

If you were issued a Form W-2, enter: in Column A your employer's nine-digit federal Employer Identification Number from Box b of Form W-2; in Column B the state wages, tips, etc. (for Connecticut) from Box 16 of Form W-2; and in Column C the state income tax withheld (for Connecticut) from Box 17 of Form W-2. Do not include in Column C the federal income tax withheld or income tax withheld for other states.

If you were issued a Form W-2G, enter: in Column A the payer's nine-digit Federal Identification Number; in Column B the gross winnings (for Connecticut) from Box 1 of Form W-2G; and in Column C the state income tax withheld (for Connecticut) from Box 14 of Form W-2G. Do not include in Column C the federal income tax withheld or income tax withheld for other states.

If you were issued a Form 1099-MISC, enter: in Column Athe payer's nine-digit Federal Identification Number; in Column B the state income (for Connecticut) from Box 18 of Form 1099-MISC; and in Column C the state tax withheld (for Connecticut) from Box 16 of Form 1099-MISC. Do not include in Column C the federal income tax withheld or income tax withheld for other states.

If you were issued a Form 1099-R, enter: in Column A the payer's nine-digit Federal Identification Number; in Column B the state distribution (for Connecticut) from Box 12 of Form 1099-R, and in Column C the state tax withheld (for Connecticut) from Box 10 of Form 1099-R. Do not include in Column C the federal income tax withheld for other states.

If you were issued a Schedule CT K-1, enter: in Column A the pass-through entity's nine-digit FEIN; and in Column C the Connecticut income tax paid by the pass-through entity on your behalf from Part III, Line 1 of Schedule CT K-1. Check the box to the left of Column C. Make no entry in Column B.

Line 3 – Total Connecticut Income Tax Withheld. Add the amounts in Line 2, Column C, and enter the total here.

Attach Supplemental Schedule CT-1040WH to the back of Form CT-1040EZ, Form CT-1040, Form CT-1040NR/PY, or Form CT-1040X. If you have additional federal Forms W-2, W-2G, and 1099, you must create an identical schedule and attach it to the back of your Connecticut income tax return.

Form CT-1040 EXT

Application for Extension of Time to File Connecticut Income Tax Return for Individuals

- See instructions before completing this form. -

	Your First Name and Middle Initial	Last Name	•	Your Social Security Number
Taxpayer	If a Joint Return, Spouse's First Name and Middle Initial	Last Name		Spouse's Social Security Number
(Please Type or Print)	Home Address (number and street), Apartment Number, PO Box			You must enter your SSN(s) above.
	City, Town, or Post Office	State	ZIP Code	() DRS USE ONLY – – – 20



WebFile Form CT-1040 EXT (See instructions on reverse.)

This is not an extension of time to pay your tax.

You must file this form by the due date of your original return or your request will be denied (see instructions). However, if you expect to owe **no additional** Connecticut income tax for the 2005 taxable year, after taking into account any Connecticut income tax withheld from your wages or any estimated Connecticut income tax payments you have made (or both), **and** you have **requested an extension of time to file your 2005 federal income tax return**, you are not required to file **Form CT-1040 EXT**. You will be subject to interest and may be subject to a penalty on any amount of tax not paid on or before the original due date of your return.

I request a **six-month extension** of time to **October 15, 2006**, to file my Connecticut income tax return for the year beginning January 1, 2005, and ending December 31, 2005.

If you are **not** a calendar year taxpayer, complete the following statement:

I request a six-month extension of time to	5	to file my	Connecticut income tax return
-		-	

for the year beginning			an	d ending 🕨 🔄				_ ·		
I have requested a federal	l extension	on federal	Form 4868,	Application for	Automatic	Extension of	f Time to File	U.S.	Individual	Income
Tax Return, for taxable year	ır 2005.	🗖 Yes	🗖 No							

If No, the reason for the Connecticut extension is

- You will be notified only if your extension request is denied. -

1.	Total income tax liability for 2005. You must enter an amount on Line 1. If you do not expect to owe income tax, enter "0."	00
2.	Total individual use tax liability for 2005. You must enter an amount on Line 2. If you do not expect to owe use tax, enter "0."	00
3.	Add Line 1 and Line 2	00
4.	Connecticut income tax withheld (Do not attach W-2s or 1099s .) 4.	
5.	2005 estimated Connecticut income tax payments including any 2004 overpayments applied to 2005	
6.	Add Line 4 and Line 56.	00
7.	Connecticut income tax and use tax balance due. Subtract Line 6 from Line 3. If Line 6 is greater than Line 3, enter "0." Amount due with this form	00

Forms with payment, mail to:	
Department of Revenue Services	
PO Box 2977	
Hartford CT 06104-2977	
Make your check or money order payable to:	

Commissioner of Revenue Services To ensure proper posting, write your SSN(s) and "**2005 Form CT-1040 EXT**" on your check or money order. Forms without payment, mail to: Department of Revenue Services PO Box 2976 Hartford CT 06104-2976

Form CT-1040 EXT Instructions

Purpose

Use Form CT-1040 EXT to request a **six-month extension to file** your Connecticut income tax return for individuals. This form also extends the time to file your individual use tax. It is not necessary to include a reason for the Connecticut extension request if you have already filed an extension request on federal Form 4868 with the Internal Revenue Service. If you did not file federal Form 4868, you can apply for a six-month extension to file your Connecticut income tax return provided you have good cause for your request.

If you expect to owe **no additional** Connecticut income tax for the 2005 taxable year, after taking into account any Connecticut income tax withheld from your wages or any estimated Connecticut income tax payments you have made (or both), **and** you have **requested an extension of time to file your 2005 federal income tax return**, you are not required to file Form CT-1040 EXT.

Who Can WebFile Form CT-1040 EXT

All taxpayers can now file Form CT-1040 EXT over the Internet using *WebFile* and receive the following benefits:

- Free of charge;
- Safe and secure;
- Immediate proof of filing;
- No calculations required;
- Confidential filing 24 hours a day; and
- Optional direct payment.

Visit the DRS Web site at **www.ct.gov/DRS** Do not mail Form CT-1040 EXT if you *WebFile*.

How to Get an Extension to File

To obtain a Connecticut extension of time to file, you must:

- Complete Form CT-1040 EXT in its entirety;
- File it on or before the due date of your return; and
- Pay the amount shown on Line 7.

Any payment made with this form is considered an income tax payment regardless of the amounts you enter on Line 1 and Line 2. Your signature is not required on this form. The Department of Revenue Services (DRS) will notify you **only** if your request is denied.

Form CT-1040 EXT only extends the **time to file** your Connecticut income tax return. Form CT-1040 EXT **does not** extend the **time to pay** your income tax. You must pay the amount of tax that you expect to owe on or before the original due date of the return (see *Interest and Penalty*).

You may qualify for a six-month extension of time to pay your tax. To request this extension, you must file **Form CT-1127**, *Application for Extension of Time for Payment of Income Tax*, with your timely filed Connecticut income tax return or extension.

U.S. Citizens or Residents Living Outside the U.S. and Puerto Rico

You must file this form if you are:

- A U.S. citizen or resident living outside the U.S. and Puerto Rico and your tax home (within the meaning of I.R.C. §162(a)(2)) is outside the U.S. and Puerto Rico; or
- In the armed forces of the U.S. serving outside the U.S. and Puerto Rico on the date your federal income tax return is due and are unable to file a timely Connecticut income tax return.

Explain on the front of this form that you are a U.S. citizen or resident living outside the U.S. and Puerto Rico, or are in the armed forces of the U.S. serving outside the U.S. and Puerto Rico, and that you qualify for an automatic, two-month federal income tax extension.

If your application is approved, the due date will be extended for six months (October 15, 2006, for calendar year taxpayers). If you are

still unable to file your return and you have applied for and were granted an extension of time to file for federal purposes using federal Form 2350, you must file your Connecticut return using the federal extension due date. You must attach a copy of the federal Form 2350 approval notice to the front of your Connecticut return.

When to File Form CT-1040 EXT

File Form CT-1040 EXT on or before April 15, 2006. If your taxable year is other than the calendar year, file Form CT-1040 EXT on or before the 15th day of the fourth month following the close of your taxable year. If the due date falls on a Saturday, Sunday, or legal holiday, the next business day is the due date.

Payment Options

If you filed a 2004 Connecticut income tax return, you may elect to pay your expected 2005 Connecticut income tax liability using your American Express® card, Discover® card, MasterCard® card, or VISA® card. A convenience fee will be charged by the credit card service provider. The fee is 2.5% of your total tax payment. You will be informed of the amount of the fee and you may elect to cancel the transaction. At the end of the transaction, you will be given a confirmation number for your records.

To Pay by Credit Card:

- Call Official Payments Corporation toll-free at **1-800-2PAY-TAX** (1-800-272-9829) and follow the instructions. You will be asked to enter the Connecticut Jurisdiction Code: 1777; or
- Visit: www.officialpayments.com and select Payment Center.

Do not send in Form CT-1040 EXT if you make your payment by credit card. All credit card payments for extension requests will be accepted by the credit card service provider; however, if your payment is late, DRS will notify you in writing that your request is denied.

To Pay by Mail:

Make your check or money order payable to: **Commissioner** of **Revenue Services**. To ensure proper posting of your payment, write "**2005 Form CT-1040 EXT**" and your Social Security Number(s), optional, on the front of your check or money order. Be sure to sign your check and paper clip it to the front of your return. **Do not send cash.** DRS may submit your check to your bank electronically.

Interest and Penalty

In general, interest and penalty apply to any portion of the tax not paid on or before the original due date of the return. Interest is computed on the underpayment of tax at 1% (.01) per month or fraction of a month computed from the original due date to the date of payment.

Late Payment Penalty: The penalty for underpayment of tax is 10% (.10) of the amount due.

Late Filing Penalty: If no tax is due, DRS may impose a \$50 penalty for the late filing of any return or report that is required by law to be filed.

Line Instructions

- Line 1: Enter the amount that you expect to enter on: Form CT-1040EZ, Line 6; Form CT-1040, Line 14; or Form CT-1040NR/PY, Line 16.
- Line 2: Enter the amount that you expect to enter on: Form CT-1040EZ, Line 7; Form CT-1040, Line 15; or Form CT-1040NR/PY, Line 17.
- Line 4: Enter the amount that you expect to enter on: Form CT-1040EZ, Line 10; Form CT-1040, Line 18; or Form CT-1040NR/PY, Line 20.
- Line 5: Enter the amount that you expect to enter on: Form CT-1040EZ, Line 11; Form CT-1040, Line 19; or Form CT-1040NR/PY, Line 21.



If CT AG	6l is **	And you	are			If CT AG	6l is **	And you	are			If CT AG	6l is **	And you	are		
More	Less	-	Married	Married	Used of	Moro	Less		Married	Married	llead of	More	Less		Married	Married	lland of
Than	Than or	Single	Filing	Filing Separately	Head of Household	More Than	Than or	Single	Filing	Filing	Head of Household	Than	Than or	Single	Filing	Filing	Head of Household
	Equal To		l				Equal To		Jointly *	Separately			Equal To		Jointly *	Separately	
	12,000		TAX DU			\$15,						\$18		~ ~ ~			
12,000		0	0	0	0	15,000		18	0	27	0	,	18,050	81	0	108	0
12,050 12,100		0 0	0 0	1 1	0 0		15,100 15,150	18 19	0 0	28 28	0	18,050 18,100		82 83	0 0	109 110	0 0
12,100		0	0	1	0	15,100		19	0	28 29	0	18,150		83	0	110	0
12,200		0	0	2	0	-	15,250	20	0	29	0	-	18,250	84	0	112	0
12,250		0	0	2	0	15,250	-	20	0	29	0		18,300	93	0	113	0
12,300		0	0	2	0		15,350	20	0	30	0	18,300		94	0	113	0
12,350		Ő	Ő	3	Ő	-	15,400	21	0	30	0	18,350		95	0	115	Ő
12,400		0	0	3	0	-	15,450	21	0	31	0	18,400		96	0	116	0
12,450	12,500	0	0	4	0	15,450	15,500	21	0	31	0	18,450	18,500	97	0	117	0
12,500	12.550	0	0	4	0	15,500	15.550	22	0	37	0	18,500	18.550	97	0	127	0
12,550		0	0	4	0	-	15,600	22	0	38	0	18,550		98	0	128	0
12,600	12,650	0	0	5	0	15,600	15,650	23	0	38	0	18,600	18,650	99	0	129	0
12,650		0	0	5	0	-	15,700	23	0	39	0	18,650	-	100	0	130	0
12,700	12,750	1	0	5	0	15,700	15,750	23	0	39	0	18,700	18,750	101	0	131	0
12,750	12,800	1	0	6	0	15,750	,	28	0	40	0	18,750	18,800	111	0	132	0
12,800		2	0	6	0	15,800		29	0	40	0	18,800		112	0	133	0
12,850		2	0	7	0	15,850		29	0	41	0	18,850	-	113	0	134	0
12,900	,	2 3	0 0	7 7	0 0	15,900		30 30	0 0	41	0 0	18,900		113	0 0	135	0 0
12,950		<u></u> 3	U	/	U		16,000	30	U	42	<u> </u>		19,000	114	<u> </u>	136	U
\$13 13,000	,000 13.050	3	0	8	0		,000 16,050	31	0	48	0		,000 19.050	115	0	137	0
13,000	,	3	0	8	0		16,030	31	0	40 49	0	19,000	- /	115	0	137	1
13,100		4	0	8	Ő	16,100		32	ů 0	50	0	19,100	-	117	0	139	1
13,150	13,200	4	0	9	0	16,150	16,200	32	0	50	0	19,150	19,200	118	0	140	1
13,200	13,250	5	0	9	0	16,200	16,250	32	0	51	0	19,200	19,250	119	0	141	2
13,250	13,300	5	0	10	0	16,250	16,300	38	0	51	0	19,250	19,300	130	0	142	2
13,300		5	0	10	0	16,300		39	0	52	0	19,300		131	0	143	2
13,350		6	0	10	0	-	16,400	39	0	53	0	19,350	-	132	0	144	3
13,400		6	0	11	0	-	16,450	40	0	53	0	19,400	-	133	0	145	3
13,450		6	0	11	0		16,500	40	0	54	0	19,450	-	134	0	146	4
13,500		7	0	11	0	-	16,550	41	0	61	0	19,500	-	135	0	147	4
13,550		7	0	12	0		16,600	41	0	62	0	19,550		136	0	148	4
13,600 13,650		8 8	0 0	12 13	0 0	16,600 16,650	16,650 16 700	42 43	0 0	62 63	0 0	19,600 19,650	-	137 137	0 0	149 150	5 5
13,700		8	0	13	0	16,700		43	0	64	0		19,700	137	0	150	5
-		9	0	13	0	-	-	50	0	64	0		-	139	0	152	6
13,750 13,800		9	0	13 14	0	16,750 16,800		50 50	0	64 65	0	19,750 19,800		139	0	152	6 6
13,850		9	0	14	0	16,850		51	0	66	0	19,850		140	0	153	7
13,900		10	0	14	0		16,950	52	0	66	0	19,900		142	0	155	7
13,950		10	0	15	0	-	17,000	52	0	67	0	19,950	20,000	143	0	156	7
	,000						,000						,000				
14,000		11	0	15	0	,	17,050	53	0	75	0	,	20,050	144	0	169	8
14,050		11	0	16	0		17,100	53	0	76 77	0	20,050		145	0	170	8
14,100 14,150	,	11 12	0 0	16 16	0 0	17,100 17,150	17,150 17 200	54 55	0 0	77 78	0 0		20,150 20,200	146 147	0 0	171 172	8 9
14,150		12	0	10	0		17,200	55	0	78	0	-	20,200	147	0	172	9 9
				17						79	0					174	
14,250 14,300		12 13	0 0	17	0 0		17,300 17,350	63 63	0 0	79 80	0	20,250 20,300	20,300 20,350	149 150	0 0	174 175	10 10
14,300		13	0	18	0		17,330	64	0	81	0		20,330	150	0	175	10
14,400		14	0	18	0		17,450	65	0	81	0		20,450	152	0	177	11
14,450	14,500	14	0	19	0		17,500	65	0	82	0	-	20,500	153	0	178	11
14,500	14,550	14	0	19	0	17,500	17,550	66	0	91	0	20,500	20,550	154	0	192	11
14,550	14,600	15	0	19	0		17,600	67	0	92	0	20,550	20,600	155	0	193	12
14,600		15	0	20	0		17,650	68	0	93	0		20,650	156	0	194	12
14,650		15	0	20	0	17,650		68	0	94	0	,	20,700	157	0	195	13
14,700		16	0	20	0		17,750	69	0	94	0		20,750	158	0	196	13
14,750		16	0	21	0		17,800	77	0	95	0	20,750		159	0	197	13
14,800		17	0	21	0		17,850	78	0	96 07	0	20,800		160	0	199	14
14,850		17	0	22	0		17,900	79 90	0	97	0	20,850		161	0	200	14 14
14,900 14,950		17 18	0 0	22 22	0 0		17,950 18 000	80 80	0 0	98 99	0 0	20,900 20,950	20,950	162 163	0 0	201 202	14 15
					a gualify		18,000	00	U	77	U	20,900	21,000		-		
11115	CONTINUE	า เกมร์เ ซ	nso ne u	iseu ny	a yudiii	ynig wi	uow(er)							CONTIN	ueu 011 l	he next	paye

**Form CT-1040EZ - Line 3; Form CT-1040 - Line 5; Form CT-1040NR/PY - Line 7 If \$12,000 or less, no tax due.

If CT AG	il is **	And you	are			If CT AG	6l is **	And you	are			If CT AG	61 is **	And you	are		
More Than	Less Than or Equal To	Single	Married Filing Jointly *	Married Filing Separately	Head of Household	More Than	Less Than or Equal To	Single	Married Filing Jointly *	Married Filing Separately	Head of Household	More Than	Less Than or Equal To	Single	Married Filing Jointly *	Married Filing Separately	Head of Household
\$21	.000					\$24	.000					\$27	.000				
21,000	21,050	164	0	217	15	24,000	24,050	315	0	384	45	27,000	27,050	539	23	676	144
21,050	21,100	177	0	218	16	24,050	24,100	317	1	386	46	27,050	27,100	542	23	678	145
21,100	21,150	179	0	219	16	24,100	24,150	319	1	388	46	27,100		544	23	681	146
21,150		180	0	220	16	24,150		321	1	390	47	27,150		546	24	683	147
21,200	21,250	181	0	221	17	24,200	24,250	323	2	392	47	27,200	27,250	548	24	685	148
21,250	21,300	182	0	223	17	24,250	24,300	325	2	394	47	27,250	27,300	594	25	687	149
21,300		183	0	224	17	24,300		327	2	396	48	27,300		603	25	690	150
21,350	,	184	0	225	18	24,350		329	3	398	48	27,350	-	605	25	692	151
21,400		185	0	226 227	18 19	24,400	,	332 334	3	401 403	49	27,400	-	607 609	26 26	694	152 153
21,450		186	0			24,450	,		4		49	27,450	-			696	
21,500		187	0	243	19	-	24,550	336	4	405	58	27,500		612	26	699	166
21,550		201	0	244	19	24,550		338	4	407	59	27,550		614	27	701	167
21,600		203	0	245	20	24,600		340	5	409	59	27,600		616	27	703	168
21,650 21,700		204 205	0 0	247 248	20 20	24,650 24,700		342 344	5 5	411 413	60 60	27,650 27,700	-	618 620	28 28	705 708	169 170
-	-						-		-			-	-				
21,750		206	0	249	21	24,750		346	6	415	61	27,750		623	28	710	171
21,800		207 208	0 0	251 252	21 22	24,800		349 351	6 7	418 420	61	27,800		632	29 29	712 714	172 173
21,850 21,900		208	0	252 253	22	24,850 24,900		351	7	420 422	62 62	27,850 27,900		634 636	29 29	714	173
21,900		209	0	253	22	-	24,950	355	7	422	63	27,900		639	30	719	174
	,000		~				,000			'			,000	,			
22,000		212	0	256	23		25.050	357	8	474	72	28,000		641	30	766	176
22,050		227	0	258	23	25,050	.,	359	8	476	73	28,050		643	31	768	177
22,100		228	0	260	23	25,100		361	8	478	74	28,100		645	31	771	178
22,150	22,200	229	0	262	24	25,150	25,200	363	9	481	74	28,150	28,200	647	31	773	179
22,200	22,250	230	0	265	24	25,200	25,250	366	9	483	75	28,200	28,250	650	32	775	180
22,250	22,300	232	0	267	25	25,250	25,300	410	10	485	75	28,250	28,300	696	32	777	181
22,300		233	0	269	25	25,300		412	10	487	76	28,300	-	707	32	780	182
22,350	22,400	234	0	271	25	25,350	25,400	414	10	489	77	28,350	28,400	709	33	782	183
22,400		235	0	273	26	25,400		417	11	491	77	28,400		711	33	784	184
22,450	22,500	236	0	275	26	25,450	25,500	419	11	493	78	28,450	28,500	713	34	786	185
22,500	22,550	238	0	277	26	25,500	25,550	421	11	501	88	28,500	28,550	716	34	789	186
22,550		254	0	279	27	25,550		423	12	504	89	28,550		718	34	791	187
22,600		255	0	282	27	-	25,650	425	12	506	89	28,600	-	720	35	793	188
22,650		257	0	284	28	25,650		427	13	508	90	28,650		722	35	795	189
22,700	22,750	259	0	286	28	25,700	25,750	429	13	510	91	28,700	-	725	35	798	190
22,750		261	0	288	28	25,750		431	13	512	91	28,750		727	36	800	191
22,800		264	0	290	29	25,800		434	14	514	92	28,800		729	36	802	192
22,850		266	0	292	29	25,850	,	436	14	517	93	28,850		731	37	804	193
22,900 22,950		268 270	0 0	294 296	29 30	25,900 25 950	25,950 26,000	438 440	14 15	519 521	93 94	28,900 28,950		734 736	37 37	807 809	194 195
	,000	210	<u>v</u>	270	<u> </u>		,000	-110	IJ	J21	77		.000	100	J I	007	175
⊅∠3 23,000		272	0	299	30		26,050	442	15	573	105		,000 29,050	738	38	856	195
23,000		272	0	301	31	26,000		442	16	575	105	29,000		740	38	858	195
23,100		276	0	303	31	26,100		446	16	578	100	29,100	,	743	38	861	197
23,150	,	278	0	305	31	26,150	,	448	16	580	108	29,150		745	39	863	198
23,200	23,250	281	0	307	32	26,200	26,250	451	17	582	108	29,200	29,250	747	39	865	199
23,250	23,300	283	0	309	32	26,250	26,300	495	17	584	109	29,250	29,300	794	40	867	200
23,300		285	0	311	32	26,300		503	17	586	110	29,300		797	40	870	201
23,350		287	0	313	33	26,350		505	18	589	111	29,350		799	40	872	202
23,400		289	0	316	33	26,400		507	18	591	111	29,400		801	41	874	203
23,450	23,500	291	0	318	34	26,450	26,500	510	19	593	112	29,450	29,500	803	41	876	204
23,500		293	0	320	34	26,500		512	19	602	124	29,500		806	41	879	205
23,550		295	0	322	34	26,550		514	19	604	125	29,550		808	42	881	206
23,600	,	298	0	324	35	26,600		516	20	606	126	29,600		810	42	883	207
23,650		300	0	326	35	26,650		518	20	609 611	127	29,650		812	43	885	208
23,700		302	0	328	35		26,750	520	20	611	127	29,700		815	43	888	209
23,750		304	0	330	36	26,750		522	21	613	128	29,750		817	43	890	210
23,800		306	0	333	36	26,800		531	21	615	129	29,800		819	44	892	211
23,850		308	0	335	37	26,850		533	22	617	130	29,850		821	44	894	212
23,900		310	0	337	37	26,900 26,950		535 537	22	620	131	29,900		824	44	897	213
23,950		312	0	339	37			J3/	22	622	132	29,950	30,000	826	45	899	214
INIS	column	i must a	uso de u	ised by	a qualify	ying Wi	uow(er)							Contini	uea on t	he next	page

If CT AG	6l is **	And you	are			If CT AG	31 is **	And you	are			If CT AG	6l is **	And you	are		
More	Less		Married	Married	lland of	More	Less	-	Married	Married	Used of	More	Less		Married	Married	lland of
Than	Than or Equal To	Single	Filing Jointly *	Filing Separately	Head of Household	Than	Than or	Single	Filing Jointly *	Filing Separately	Head of Household	Than	Than or	Single	Filing Jointly *	Filing Separately	Head of Household
¢20	· ·		Jointry			¢00	Equal To		Jointry	ooparatory		¢ac	Equal To		Jointy	coparatory	
	,000 30,050	828	54	946	215		,000 33,050	1098	162	1216	273	\$30 36,000	,000	1368	234	1441	452
	30,050	830	54 55	940 948	215		33,100	11098	162	1210	273	36,000	,	1308	234	1441	452 454
	30,150	833	55	951	217	,	33,150	1103	164	1221	275	36,100		1373	236	1446	456
30,150		835	56	953	218		33,200	1105	165	1223	276	36,150		1375	237	1448	458
30,200	30,250	837	56	955	219	33,200	33,250	1107	166	1225	277	36,200	36,250	1377	238	1450	460
30,250	30,300	884	56	957	220	33,250	33,300	1154	167	1227	278	36,250	36,300	1424	239	1452	462
30,300		887	57	960	221		33,350	1157	168	1230	279	36,300		1427	240	1455	464
30,350	,	889	57	962	222	33,350		1159	169	1232	280	36,350	36,400	1429	241	1457	466
30,400	,	891	58	964	223		33,450	1161	170	1234	281	36,400		1431	242	1459	469
30,450	30,500	893	58	966	224	33,450	33,500	1163	171	1236	282	36,450	36,500	1433	243	1461	471
30,500	30,550	896	69	969	225	33,500	33,550	1166	186	1239	283	36,500	36,550	1436	244	1464	473
30,550		898	69	971	226		33,600	1168	187	1241	284	36,550		1438	245	1466	475
30,600		900	70	973	227		33,650	1170	188	1243	285	36,600		1440	246	1468	477
	30,700	902 005	70	975	228		33,700	1172	189	1245	286	36,650		1442	247	1470	479
30,700		905	71	978	229	-	33,750	1175	190	1248	287	36,700	-	1445	248	1473	481
30,750	,	907	71	980	230		33,800	1177	191	1250	288	36,750		1447	249	1475	483
30,800		909 011	72	982	231		33,850	1179	192	1252	289	36,800		1449	250	1477	486
30,850	30,900 30,950	911 914	72 73	984 987	232 233	,	33,900 33,950	1181 1184	193 194	1254 1257	290 291	36,850 36,900		1451 1454	251 252	1479 1482	488 490
,	30,950	914 916	73	987 989	233 234		33,950 34,000	1186	194 195	1257	291	36,900		1454 1456	252	1482	490 492
	.000				201		.000						,000		200		
31,000		918	84	1036	234		34,050	1188	195	1306	316	37,000		1458	254	1486	494
31,050	,	920	85	1038	235	- ,	34,100	1190	196	1308	317	37,050		1460	255	1488	496
31,100		923	86	1041	236		34,150	1193	197	1311	318	37,100		1463	256	1491	498
31,150	,	925	86	1043	237	34,150		1195	198	1313	319	37,150		1465	257	1493	500
31,200	31,250	927	87	1045	238		34,250	1197	199	1315	320	37,200	37,250	1467	258	1495	503
31,250	,	974	87	1047	239	34,250		1244	200	1317	321	37,250		1497	259	1497	505
31,300		977	88	1050	240		34,350	1247	201	1320	322	37,300		1500	260	1500	507
31,350		979	89	1052	241	-	34,400	1249	202	1322	323	37,350	-	1502	261	1502	509 511
31,400		981 092	89 90	1054	242	-	34,450	1251	203 204	1324 1326	324 325	37,400	-	1504	262	1504 1506	511 512
31,450		983		1056	243		34,500	1253				37,450		1506	263	1506	513
31,500		986	102	1059	244		34,550	1256	205	1329	349	37,500		1509	264	1509	515
31,550 31,600		988 990	102 103	1061 1063	245 246		34,600 34,650	1258 1260	206 207	1331 1333	350 352	37,550 37,600		1511 1513	265 266	1511 1513	517 520
31,600		990 992	103	1063	240 247		34,650 34,700	1260	207	1335	352 353	37,650		1513	260	1513	520 522
31,700		995	104	1063	247		34,750	1265	200	1338	354	37,700	-	1518	268	1518	524
31,750		997	105	1070	249	-	34,800	1267	210	1340	355	37,750	-	1520	269	1520	526
31,800		999	105	1070	250		34,850	1267	210	1340	356	37,800		1520	270	1520	528
31,850		1001	106	1074	251	34,850		1271	212	1344	357	37,850		1524	271	1524	530
31,900		1004	107	1077	252		34,950	1274	213	1347	358	37,900		1527	272	1527	532
31,950		1006	108	1079	253		35,000	1276	214	1349	359	37,950	38,000	1529	273	1529	534
	,000						,000						,000,				
32,000	,	1008	120	1126	254	,	35,050	1278	215	1396	385	,	38,050	1531	273	1531	579
32,050		1010	121	1128	255		35,100	1280	216	1398	387	38,050		1533	274	1533	581
32,100 32,150		1013 1015	122 123	1131 1133	256 257	35,100 35,150	35,150 35 200	1283 1285	217 218	1401 1403	389 391	38,100 38,150		1536 1538	275 276	1536 1538	583 585
32,150		1015	123	1135	257	35,200		1285	218	1403	391	38,200		1538	276	1538	585
32,250 32,300	,	1064 1067	124 125	1137 1140	259 260	35,250 35,300		1334 1337	220 221	1407 1410	395 397	38,250 38,300		1542 1545	278 279	1542 1545	590 592
32,300		1067	125	1140	260		35,350	1337	221	1410	397	38,350	,	1545	279	1545	592 594
32,400		1007	126	1144	262		35,450	1341	222	1414		38,400		1549	281	1549	596
32,450		1073	127	1146	263		35,500	1343	224	1416	403	38,450		1551	282	1551	598
32.500	32,550	1076	141	1149	264	35,500	35.550	1346	225	1419	430	38,500	38.550	1554	283	1554	600
32,550		1078	141	1151		35,550		1348	226	1421	432	38,550		1556	284	1556	602
32,600		1080	142	1153	266	35,600	35,650	1350	227	1423	435	38,600		1558	285	1558	605
32,650		1082	143	1155	267	35,650		1352	228	1425	437	38,650		1560	286	1560	607
32,700	32,750	1085	144	1158	268	35,700	35,750	1355	229	1428	439	38,700	38,750	1563	287	1563	609
32,750		1087	145	1160	269		35,800	1357	230	1430	441	38,750		1565	288	1565	611
32,800		1089	146	1162	270		35,850	1359	231	1432	443	38,800		1567	289	1567	613
32,850		1091	146	1164	271		35,900	1361	232	1434	445	38,850		1569	290	1569	615
	32,950	1094	147	1167	272		35,950	1364	233	1437	447	38,900		1572	291	1572	617
	33,000	1096	148	1169		35,950 ding wit		1366	234	1439	449	38,950	39,000	1574	292	1574	619
INIS	column	i must a	iiso de li	ised by	a qualify	ying wi	uow(ef)							CONTIN	uea on t	he next	page

If CT AG	il is **	And you	are			If CT AG	6l is **	And you	are			If CT AG	6l is **	And you	are		
More Than	Less Than or Equal To	Single	Married Filing Jointly *	Married Filing Separately	Head of Household	More Than	Less Than or Equal To	Single	Married Filing Jointly *	Married Filing Separately	Head of Household	More Than	Less Than or Equal To	Single	Married Filing Jointly *	Married Filing Separately	Head of Household
\$39	.000		11		1	\$42	,000					\$45	,000		1		
39,000		1576	293	1576	664		42,050	1711	460	1711	919	45,000		1846	554	1846	1216
39,050		1578	294	1578	666	42,050		1713	461	1713	921	45,050	45,100	1848	556	1848	1218
39,100	39,150	1581	295	1581	668	42,100	42,150	1716	462	1716	923	45,100	45,150	1851	558	1851	1220
39,150	39,200	1583	296	1583	670	42,150	42,200	1718	463	1718	925	45,150	45,200	1853	560	1853	1222
39,200	39,250	1585	297	1585	673	42,200	42,250	1720	465	1720	928	45,200	45,250	1855	562	1855	1224
39,250	39,300	1587	298	1587	675	42,250	42,300	1722	466	1722	930	45,250	45,300	1857	564	1857	1227
39,300	39,350	1590	299	1590	677	42,300	42,350	1725	467	1725	932	45,300	45,350	1860	566	1860	1229
39,350	39,400	1592	300	1592	679	42,350	42,400	1727	469	1727	934	45,350	45,400	1862	568	1862	1231
39,400	39,450	1594	301	1594	681	,	42,450	1729	470	1729	936	45,400		1864	571	1864	1233
39,450	39,500	1596	302	1596	683	42,450	42,500	1731	471	1731	938	45,450	45,500	1866	573	1866	1235
39,500	39,550	1599	303	1599	685	42,500	42,550	1734	472	1734	940	45,500	45,550	1869	575	1869	1252
39,550	39,600	1601	304	1601	687	42,550	42,600	1736	474	1736	942	45,550	45,600	1871	577	1871	1254
39,600		1603	305	1603	690		42,650	1738	475	1738	945	45,600		1873	579	1873	1256
39,650		1605	306	1605	692		42,700	1740	476	1740	947	45,650		1875	581	1875	1258
39,700	39,750	1608	307	1608	694	42,700	42,750	1743	477	1743	949	45,700	45,750	1878	583	1878	1260
39,750	39,800	1610	308	1610	696	42,750	42,800	1745	479	1745	951	45,750	45,800	1880	585	1880	1263
39,800		1612	309	1612	698	42,800	42,850	1747	480	1747	953	45,800	45,850	1882	588	1882	1265
39,850		1614	310	1614	700		42,900	1749	481	1749	955	45,850		1884	590	1884	1267
39,900	,	1617	311	1617	702	42,900		1752	483	1752	957	45,900		1887	592	1887	1269
39,950		1619	312	1619	704		43,000	1754	484	1754	959	45,950		1889	594	1889	1272
	,000				7.0		,000	477.	107	477.1	400.		,000	4000	=	4000	4000
40,000	,	1621	337	1621	749	,	43,050	1756	485	1756	1004	46,000		1891	596	1891	1333
40,050		1623	338	1623	751		43,100	1758	486	1758	1006	46,050	,	1893	598	1893	1335
40,100	,	1626	339	1626	753	-	43,150	1761	488	1761	1008	46,100		1896	600	1896	1338
40,150 40,200		1628 1630	340 341	1628 1630	755 758	43,150 43 200	43,200 43,250	1763 1765	489 490	1763 1765	1010 1013	46,150 46,200	,	1898 1900	602 605	1898 1900	1340 1342
-													,				
40,250	,	1632	342	1632	760	43,250		1767	492	1767	1015	46,250		1902	607	1902	1344
40,300 40,350		1635 1637	343 344	1635 1637	762 764		43,350 43,400	1770 1772	493 494	1770 1772	1017 1019	46,300 46,350		1905 1907	609 611	1905 1907	1347 1349
40,350		1637	344 345	1637	766	-	43,400 43,450	1774	494	1774	1019	46,350		1907	613	1907	1349
40,400		1641	345	1641	768	-	43,430	1776	493	1776	1021	46,450		1909	615	1909	1351
-												-	-				
40,500		1644	372	1644	770		43,550	1779	498	1779	1025	46,500		1914	617	1914	1356
40,550 40,600		1646 1648	373 374	1646 1648	772 775		43,600 43,650	1781 1783	499 500	1781 1783	1027 1030	46,550 46,600		1916 1918	619 622	1916 1918	1358 1360
40,650	,	1650	374	1650	777		43,000	1785	500	1785	1030	46,650		1920	624	1910	1362
40,700		1653	376	1653	779		43,750	1788	502	1788	1032	46,700		1923	626	1923	1365
-						-	-					-	-				
40,750 40,800		1655 1657	377 379	1655 1657	781 783		43,800 43,850	1790 1792	504 506	1790 1792	1036 1038	46,750 46,800		1925 1927	628 630	1925 1927	1367 1369
40,800	,	1659	379	1659	785	43,800	,	1792	507	1792	1038	46,850		1927	632	1927	1309
40,900	,	1662	381	1662	787	,	43,950	1797	508	1797	1040	46,900		1932	634	1932	1374
40,950	,	1664	382	1664	789		44,000	1799	509	1799	1042	46,950	,	1934	636	1934	1376
	.000						,000						.000				
41,000		1666	409	1666	834		44,050	1801	511	1801	1102	47,000		1936	639	1936	1423
41,050	,	1668	410	1668	836	,	44,100	1803	513	1803		47,050		1938	641	1938	1425
41,100	41,150	1671	411	1671	838		44,150	1806	515	1806	1106	47,100	47,150	1941	643	1941	1428
41,150		1673	412	1673	840		44,200	1808	517	1808	1108	47,150		1943	645	1943	1430
41,200	41,250	1675	413	1675	843	44,200	44,250	1810	520	1810	1110	47,200	47,250	1945	647	1945	1432
41,250	41,300	1677	415	1677	845	44,250	44,300	1812	522	1812	1113	47,250	47,300	1947	649	1947	1434
41,300		1680	416	1680	847	,	44,350	1815	524	1815	1115	47,300		1950	651	1950	1437
41,350		1682	417	1682	849		44,400	1817	526	1817	1117	47,350		1952	653	1952	1439
41,400		1684	418	1684	851		44,450	1819	528	1819	1119	47,400		1954	656	1954	1441
41,450		1686	419	1686	853	44,450	44,500	1821	530	1821	1121	47,450	47,500	1956	658	1956	1443
41,500	,	1689	447	1689	855		44,550	1824	532	1824	1136	47,500		1959	660	1959	1446
41,550		1691	448	1691	857		44,600	1826	534	1826	1139	47,550		1961	662	1961	1448
41,600		1693	449	1693	860		44,650	1828	537	1828	1141	47,600	,	1963	664	1963	1450
41,650	,	1695	451	1695	862		44,700	1830	539 541	1830	1143 1145	47,650		1965	666	1965	1452
41,700		1698	452	1698	864		44,750	1833	541	1833	1145	47,700		1968	668	1968	1455
41,750		1700	453	1700	866		44,800	1835	543	1835	1147	47,750		1970	670	1970	1457
41,800		1702	455	1702	868		44,850	1837	545	1837	1149	47,800		1972	673	1972	1459
41,850		1704	456	1704	870 872	44,850		1839	547 540	1839	1152 1154	47,850		1974 1077	675 677	1974 1077	1461
41,900		1707 1709	457 458	1707 1709	872 874		44,950 45,000	1842 1844	549 551	1842 1844	1154 1156	47,900 47,950		1977 1979	677 679	1977 1979	1464 1466
41,950 * This								1044	<u> </u>	1044	1100	+1,900	+0,000				
INIS	COIUMI	i must a	uso pe l	iseu by	a qualify	ying wi	uow(ef)							CONTINU	ueu on t	he next	paye

If CT AG	il is **	And you	are			If CT AG	6l is **	And you	are			If CT AG	6l is **	And you	are		
More Than	Less Than or Equal To	Single	Married Filing Jointly *	Married Filing Separately	Head of Household	More Than	Less Than or Equal To	Single	Married Filing Jointly *	Married Filing Separately	Head of Household	More Than	Less Than or Equal To	Single	Married Filing Jointly *	Married Filing Separately	Head of Household
\$48	,000					\$51	,000					\$54	,000,				
48,000	48,050	1981	724	2003	1513	51,000	51,050	2163	1013	2281	1783	54,000	54,050	2451	1306	2501	2053
48,050	48,100	1983	726	2005	1515	51,050	51,100	2165	1015	2283	1785	54,050	54,100	2454	1308	2504	2055
48,100	48,150	1986	728	2008	1518	51,100	51,150	2168	1018	2286	1788	54,100		2456	1311	2506	2058
48,150		1988	730	2010	1520	51,150		2170	1020	2288	1790	54,150		2459	1313	2509	2060
48,200	48,250	1990	732	2012	1522	51,200	51,250	2172	1022	2290	1792	54,200	54,250	2461	1315	2511	2062
48,250	48,300	1992	734	2015	1524	51,250	51,300	2175	1024	2293	1794	54,250	54,300	2463	1317	2514	2064
48,300		1995	736	2017	1527	51,300		2177	1026	2295	1797	54,300		2466	1320	2516	2067
48,350		1997	738	2019	1529	51,350		2179	1029	2298	1799	54,350		2468	1322	2519	2069
48,400	-	1999	741	2021	1531	51,400		2182	1031	2300	1801	54,400		2471	1324	2521	2071
48,450	48,500	2001	743	2024	1533	51,450	51,500	2184	1033	2303	1803	54,450	54,500	2473	1326	2524	2073
48,500		2004	745	2048	1536	51,500		2210	1047	2329	1806	54,500		2501	1329	2526	2076
48,550		2006	747	2050	1538	51,550		2212	1049	2331	1808	54,550		2503	1331	2529	2078
48,600	,	2008	749	2053	1540	51,600		2215	1051	2334	1810	54,600		2506	1333	2531	2080
48,650	-	2010	751	2055	1542	51,650		2217	1054	2336	1812	54,650		2508	1335	2534	2082
48,700	-	2013	753	2057	1545	51,700	-	2219	1056	2339	1815	54,700	-	2511	1338	2536	2085
48,750	,	2015	755	2060	1547	51,750		2222	1058	2341	1817	54,750		2513	1340	2539	2087
48,800	,	2017	758	2062	1549	51,800		2224	1060	2343	1819	54,800		2516	1342	2541	2089
48,850	,	2019	760	2064	1551	51,850		2226	1062	2346	1821	54,850		2518	1344	2544	2091
48,900 48,950	,	2022 2024	762 764	2067 2069	1554 1556	51,900 51,950		2229 2231	1065 1067	2348 2351	1824 1826	54,900 54,950		2521 2523	1347 1349	2546 2549	2094 2096
		2024	/04	2007	1000			2231	1007	2001	1020			2020	1347	2047	2070
\$49 49,000	,000	2026	809	2094	1603	\$52 52,000	,000	2257	1126	2377	1873	\$00 55,000	,000	2551	1396	2551	2143
49,000 49,050	,	2028	809 811	2094 2096	1603	52,000 52,050		2257	1120	2377	1875	55,000 55,050		2551	1396	2551	2143
49,100		2020	813	2098	1603	52,000		2260	1120	2382	1878	55,100		2556	1401	2556	2143
49,150	,	2033	815	2101	1610	52,150		2264	1133	2385	1880	55,150		2559	1403	2559	2150
49,200		2035	817	2103	1612	52,200		2267	1135	2387	1882	55,200		2561	1405	2561	2152
49,250	49 300	2037	819	2105	1614	52,250	52 300	2269	1137	2390	1884	55,250	55 300	2564	1407	2564	2154
49,300	,	2040	821	2108	1617	52,300		2271	1140	2392	1887	55,300		2566	1410	2566	2157
49,350		2042	823	2110	1619	52,350		2274	1142	2395	1889	55,350	-	2569	1412	2569	2159
49,400	49,450	2044	826	2112	1621	52,400	52,450	2276	1144	2397	1891	55,400	55,450	2571	1414	2571	2161
49,450	49,500	2046	828	2115	1623	52,450	52,500	2278	1146	2400	1893	55,450	55,500	2574	1416	2574	2163
49,500	49.550	2049	830	2140	1626	52,500	52.550	2305	1149	2426	1896	55,500	55.550	2576	1419	2576	2166
49,550		2051	832	2142	1628	52,550		2307	1151	2429	1898	55,550		2579	1421	2579	2168
49,600	49,650	2053	834	2144	1630	52,600	52,650	2310	1153	2431	1900	55,600	55,650	2581	1423	2581	2170
49,650	49,700	2055	836	2147	1632	52,650	52,700	2312	1155	2434	1902	55,650	55,700	2584	1425	2584	2172
49,700	49,750	2058	838	2149	1635	52,700	52,750	2314	1158	2436	1905	55,700	55,750	2586	1428	2586	2175
49,750	49,800	2060	840	2151	1637	52,750	52,800	2317	1160	2439	1907	55,750	55,800	2589	1430	2589	2177
49,800	49,850	2062	843	2154	1639	52,800	52,850	2319	1162	2441	1909	55,800	55,850	2591	1432	2591	2179
49,850	49,900	2064	845	2156	1641	52,850	52,900	2322	1164	2444	1911	55,850	55,900	2594	1434	2594	2181
49,900		2067	847	2158	1644	52,900		2324	1167	2446	1914	55,900	-	2596	1437	2596	2184
49,950		2069	849	2161	1646	52,950		2326	1169	2449	1916	55,950		2599	1439	2599	2186
\$50							,000						,000				
50,000		2071	904	2186	1693		53,050	2353	1216	2451	1963		56,050	2601	1486	2601	2233
50,050		2073	906	2189 2101		53,050 53,100		2356	1218	2454	1965	56,050		2604	1488	2604	2235
50,100 50,150		2076 2078	908 011	2191 2193	1698 1700	53,100 53,150	,	2358 2360	1221 1223	2456 2459	1968 1970	56,100 56 150		2606 2609	1491 1493	2606 2609	2238 2240
50,150 50,200		2078	911 913	2193 2196	1700	53,150 53,200		2360	1223	2459 2461	1970	56,150 56,200		2609	1493 1495	2609 2611	2240 2242
50,250		2082	915	2198	1704	53,250		2365	1227	2464	1974	56,250		2614	1497	2614	2244
50,300 50,350		2085 2087	917 919	2200 2203	1707 1709	53,300 53,350		2368 2370	1230 1232	2466 2469	1977 1979	56,300 56,350		2616 2619	1500 1502	2616 2619	2247 2249
50,350		2087	919	2203	1709	53,350 53,400		2370	1232	2409	1979	56,400		2619	1502	2621	2249
50,450		2007	923	2203		53,450		2375	1234	2474	1983	56,450		2624	1504	2624	2253
50,500		2117	936	2233		53,500		2402	1239	2476	1986	56,500		2626	1509	2626	2256
50,500 50,550		2117	930 939	2233	1718	53,500 53,550		2402	1239	2476	1988	56,500 56,550		2626 2629	1509	2626	2256
50,600		2121	941	2230	1720	53,600		2404	1241	2481	1990	56,600		2631	1513	2631	2260
50,650		2124	943	2240	1722	53,650		2409	1245	2484	1992	56,650		2634	1515	2634	2262
50,700		2126	945	2243	1725	53,700		2412	1248	2486	1995	56,700		2636	1518	2636	2265
50,750		2128	947	2245	1727	53,750		2414	1250	2489	1997	56,750		2639	1520	2639	2267
50,800		2120	949	2245	1729	53,800		2417	1250	2407	1999	56,800		2641	1520	2641	2269
50,850		2131	952	2250		53,850		2419	1252	2494	2001	-	56,900	2644	1524	2644	2271
50,900		2135	954	2252	1734	53,900		2421	1257	2496	2004	56,900		2646	1527	2646	2274
50,950		2137	956	2255		53,950		2424	1259	2499	2006	56,950		2649	1529	2649	2276
* This	columr	must a	lso be u	ised by	a qualify									Continu	ued on t	he next	page

If CT AG	il is **	And you	are			If CT AG	6l is **	And you	are			If CT AG	6l is **	And you	are		
More Than	Less Than or Equal To	Single	Married Filing Jointly *	Married Filing Separately	Head of Household	More Than	Less Than or Equal To	Single	Married Filing Jointly *	Married Filing Separately	Head of Household	More Than	Less Than or Equal To	Single	Married Filing Jointly *	Married Filing Separately	Head of Household
\$57	.000		1			\$60	.000		1		1	\$63	.000		1	1	1
57,000		2651	1576	2651	2278		60,050	2801	1846	2801	2413		63,050	2951	2116	2951	2548
57,050		2654	1578	2654	2280	60,050		2804	1848	2804	2415	63,050		2954	2118	2954	2550
57,100	57,150	2656	1581	2656	2283	60,100	60,150	2806	1851	2806	2418	63,100	63,150	2956	2121	2956	2553
57,150		2659	1583	2659	2285	60,150		2809	1853	2809	2420	63,150		2959	2123	2959	2555
57,200	57,250	2661	1585	2661	2287	60,200	60,250	2811	1855	2811	2422	63,200	63,250	2961	2125	2961	2557
57,250	57,300	2664	1587	2664	2289	60,250	60,300	2814	1857	2814	2424	63,250	63,300	2964	2127	2964	2559
57,300	,	2666	1590	2666	2292	60,300		2816	1860	2816	2427	-	63,350	2966	2130	2966	2562
57,350		2669	1592	2669	2294	60,350		2819	1862	2819	2429	63,350	,	2969	2132	2969	2564
57,400		2671	1594	2671	2296	-	60,450	2821	1864	2821	2431		63,450	2971	2134	2971	2566
57,450	57,500	2674	1596	2674	2298	60,450	60,500	2824	1866	2824	2433	63,450	63,500	2974	2136	2974	2568
57,500	57,550	2676	1599	2676	2301	60,500	60,550	2826	1869	2826	2436	63,500	63,550	2976	2139	2976	2571
57,550		2679	1601	2679	2303	60,550		2829	1871	2829	2438	63,550		2979	2141	2979	2573
57,600		2681	1603	2681	2305	,	60,650	2831	1873	2831	2440	,	63,650	2981	2143	2981	2575
57,650		2684	1605	2684	2307		60,700	2834	1875	2834	2442	63,650	-	2984	2145	2984	2577
57,700		2686	1608	2686	2310	60,700	-	2836	1878	2836	2445	-	63,750	2986	2148	2986	2580
57,750		2689	1610	2689	2312		60,800	2839	1880	2839	2447		63,800	2989	2150	2989	2582
57,800		2691	1612	2691	2314	60,800		2841	1882	2841	2449	63,800		2991	2152	2991	2584
57,850		2694	1614	2694	2316	60,850		2844	1884	2844	2451	63,850		2994	2154	2994	2586
57,900		2696	1617	2696	2319	60,900		2846	1887	2846	2454	63,900 62,050		2996	2157	2996	2589
57,950		2699	1619	2699	2321	60,950		2849	1889	2849	2456		64,000	2999	2159	2999	2591
	,000	2701	1666	2701	2323		,000	2051	1936	2851	2458		,000 64,050	3001	2206	3001	2593
58,000 58,050		2701	1668	2701	2325	61,000 61,050		2851 2854	1936	2851	2458	64,000 64,050	,	3001	2208	3001	2593 2595
58,050	,	2704	1671	2704	2325	61,100		2856	1930	2856	2460	-	64,100 64,150	3004	2208	3004	2595
58,150		2709	1673	2700	2320	61,150		2859	1943	2859	2465	64,150		3009	2213	3009	2600
58,200		2711	1675	2711	2332	61,200		2861	1945	2861	2467	64,200		3011	2215	3011	2602
58,250	58 300	2714	1677	2714	2334	61,250	61 300	2864	1947	2864	2469	64 250	64,300	3014	2217	3014	2604
58,300		2716	1680	2716	2337	61,300		2866	1950	2866	2407	64,300	,	3014	2220	3014	2607
58,350		2719	1682	2719	2339	61,350		2869	1952	2869	2474	-	64,400	3019	2222	3019	2609
58,400		2721	1684	2721	2341	61,400		2871	1954	2871	2476	-	64,450	3021	2224	3021	2611
58,450	58,500	2724	1686	2724	2343	61,450	61,500	2874	1956	2874	2478	64,450	64,500	3024	2226	3024	2613
58,500	58 550	2726	1689	2726	2346	61,500	61 550	2876	1959	2876	2481	64 500	64,550	3026	2229	3026	2616
58,550		2729	1691	2729	2348	61,550		2879	1961	2879	2483	-	64,600	3029	2231	3029	2618
58,600		2731	1693	2731	2350	61,600		2881	1963	2881	2485	-	64,650	3031	2233	3031	2620
58,650	58,700	2734	1695	2734	2352	61,650	61,700	2884	1965	2884	2487	64,650	64,700	3034	2235	3034	2622
58,700	58,750	2736	1698	2736	2355	61,700	61,750	2886	1968	2886	2490	64,700	64,750	3036	2238	3036	2625
58,750	58,800	2739	1700	2739	2357	61,750	61,800	2889	1970	2889	2492	64,750	64,800	3039	2240	3039	2627
58,800	58,850	2741	1702	2741	2359	61,800	61,850	2891	1972	2891	2494	-	64,850	3041	2242	3041	2629
58,850	58,900	2744	1704	2744	2361	61,850	61,900	2894	1974	2894	2496	64,850	64,900	3044	2244	3044	2631
58,900		2746	1707	2746	2364	61,900		2896	1977	2896	2499	64,900	-	3046	2247	3046	2634
58,950		2749	1709	2749	2366	61,950		2899	1979	2899	2501		65,000	3049	2249	3049	2636
	,000						,000						,000				
59,000		2751	1756	2751	2368		62,050	2901	2026	2901	2503		65,050	3051	2296	3051	2638
59,050		2754	1758	2754		62,050		2904	2028	2904	2505	65,050 65,100		3054	2298	3054	2640
59,100 59,150		2756 2759	1761 1763	2756 2759	2373 2375	62,100 62,150		2906 2909	2031 2033	2906 2909	2508 2510	,	65,150 65,200	3056 3059	2301 2303	3056 3059	2643 2645
59,150 59,200		2759	1765	2761	2375	62,200		2909	2035	2909	2510	65,200		3059	2303	3059	2645
59,250 59,300	,	2764 2766	1767 1770	2764 2766	2379 2382	62,250 62,300	62,300 62,350	2914 2916	2037 2040	2914 2916	2514 2517	65,250 65,300		3064 3066	2307 2310	3064 3066	2649 2652
59,300 59,350		2760	1772	2760	2382	62,300 62,350		2910	2040 2042	2918	2517	65,300 65,350	,	3066	2310	3066	2652
59,400		2771	1774	2771		62,400		2921	2042	2921	2521	65,400		3071	2312	3071	2656
59,450		2774	1776	2774	2388		62,500	2924	2046	2924	2523	65,450		3074	2316	3074	2658
59,500		2776	1779	2776	2391	62,500		2926	2049	2926	2526		65,550	3076	2319	3076	2661
59,500 59,550		2770	1781	2779	2391	62,500		2920	2049	2920	2528	65,500 65,550	,	3078	2319	3078	2663
59,600		2781	1783	2781	2395	,	62,650	2931	2053	2931	2530	65,600		3081	2323	3081	2665
59,650		2784	1785	2784	2397	62,650		2934	2055	2934	2532	,	65,700	3084	2325	3084	2667
59,700		2786	1788	2786	2400		62,750	2936	2058	2936	2535	65,700		3086	2328	3086	2670
59,750	59.800	2789	1790	2789	2402	62,750	62,800	2939	2060	2939	2537	65,750	65,800	3089	2330	3089	2672
59,800		2791	1792	2791	2404	62,800		2941	2062	2941	2539	65,800		3091	2332	3091	2674
59,850		2794	1794	2794	2406	62,850		2944	2064	2944	2541	-	65,900	3094	2334	3094	2676
59,900		2796	1797	2796	2409	62,900		2946	2067	2946	2544	65,900	65,950	3096	2337	3096	2679
59,950	60,000	2799	1799	2799	2411	62,950	63,000	2949	2069	2949	2546	65,950	66,000	3099	2339	3099	2681
* This	column	must a	also be u	ised by	a qualify	/ing wi	dow(er)							Contin	ued on t	he next	page

If CT AG	l is **	And you	are			If CT AG	GI is **	And you	are			If CT AG	6l is **	And you	are		
More Than	Less Than or Equal To	Single	Married Filing Jointly *	Married Filing Separately	Head of Household	More Than	Less Than or Equal To	Single	Married Filing Jointly *	Married Filing Separately	Head of Household	More Than	Less Than or Equal To	Single	Married Filing Jointly *	Married Filing Separately	Head of Household
\$66	,000		1			\$69	.000		1			\$72	.000		1	1	
66,000		3101	2386	3101	2683	69,000		3251	2656	3251	2818	72,000		3401	2881	3401	2953
66,050		3104	2388	3104	2685	69,050		3254	2658	3254	2820	72,050		3404	2883	3404	2955
66,100	66,150	3106	2391	3106	2688	69,100	69,150	3256	2661	3256	2823	72,100	72,150	3406	2886	3406	2958
66,150		3109	2393	3109	2690	69,150		3259	2663	3259	2825	72,150		3409	2888	3409	2960
66,200	66,250	3111	2395	3111	2692	69,200	69,250	3261	2665	3261	2827	72,200	72,250	3411	2890	3411	2962
66,250	66,300	3114	2397	3114	2694	69,250	69,300	3264	2667	3264	2829	72,250	72,300	3414	2892	3414	2964
66,300		3116	2400	3116	2697	69,300		3266	2670	3266	2832	72,300		3416	2895	3416	2967
66,350		3119	2402	3119	2699	69,350		3269	2672	3269	2834	72,350		3419	2897	3419	2969
66,400 66,450	-	3121 3124	2404 2406	3121 3124	2701 2703	69,400 69,450		3271 3274	2674 2676	3271 3274	2836 2838	72,400 72,450	,	3421 3424	2899 2901	3421 3424	2971 2973
· ·						-	-										
66,500	-	3126	2409	3126	2706		69,550	3276	2679	3276	2841		72,550	3426	2904	3426	2976
66,550	-	3129 3131	2411 2413	3129 3131	2708 2710	69,550 69,600		3279 3281	2681 2683	3279 3281	2843 2845	72,550		3429 3431	2906 2908	3429 3431	2978 2980
66,600 66,650	-	3131	2415	3131	2710	69,600 69,650	,	3281	2685	3281	2845	72,600 72,650		3431	2908	3431	2980
66,700	-	3134	2415	3134	2712	69,700		3286	2688	3286	2850	-	72,750	3434	2910	3434	2985
66,750		3139	2420	3139	2717	-	69,800	3289	2690	3289	2852	72,750	-	3439	2915	3439	2987
66,800	-	3139 3141	2420 2422	3139 3141	2717	69,750 69,800		3289 3291	2690 2692	3289 3291	2852 2854	72,750		3439 3441	2915 2917	3439 3441	2987 2989
66,850	-	3141	2422	3141	2721	69,850		3294	2694	3294	2856	72,850		3444	2919	3444	2991
66,900	-	3146	2427	3146	2724	69,900		3296	2697	3296	2859	72,900		3446	2922	3446	2994
66,950	67,000	3149	2429	3149	2726	69,950	70,000	3299	2699	3299	2861	72,950	73,000	3449	2924	3449	2996
\$67	,000					\$70	,000					\$73	,000				
67,000		3151	2476	3151	2728	70,000		3301	2746	3301	2863	73,000		3451	2926	3451	2998
67,050	-	3154	2478	3154	2730	70,050		3304	2748	3304	2865	73,050		3454	2928	3454	3000
67,100 67,150	-	3156 3159	2481 2483	3156 3159	2733 2735	70,100 70,150		3306 3309	2751 2753	3306 3309	2868 2870	73,100 73,150		3456 3459	2931 2933	3456 3459	3003 3005
67,200		3159	2483 2485	3159	2735 2737	70,150		3309 3311	2755	3309	2870	73,150		3459 3461	2933 2935	3459 3461	3005
-							,					-	-				
67,250 67,300	-	3164 3166	2487 2490	3164 3166	2739 2742	70,250 70,300		3314 3316	2757 2760	3314 3316	2874 2877	73,250 73,300		3464 3466	2937 2940	3464 3466	3009 3012
67,300 67,350	-	3160	2490 2492	3160	2742	70,300		3310	2760	3310	2877	73,300		3460 3469	2940 2942	3466 3469	3012 3014
67,400	-	3171	2494	3171	2746	70,400		3321	2764	3321	2881	73,400		3471	2944	3471	3014
67,450	-	3174	2496	3174	2748	70,450		3324	2766	3324	2883	73,450		3474	2946	3474	3018
67,500	67.550	3176	2499	3176	2751	70,500	70,550	3326	2769	3326	2886	73,500	73,550	3476	2949	3476	3021
67,550	-	3179	2501	3179	2753		70,600	3329	2771	3329	2888	73,550		3479	2951	3479	3023
67,600	67,650	3181	2503	3181	2755	70,600	70,650	3331	2773	3331	2890	73,600	73,650	3481	2953	3481	3025
67,650	-	3184	2505	3184	2757	70,650		3334	2775	3334	2892	73,650		3484	2955	3484	3027
67,700	67,750	3186	2508	3186	2760	70,700	70,750	3336	2778	3336	2895	73,700	73,750	3486	2958	3486	3030
67,750		3189	2510	3189	2762		70,800	3339	2780	3339	2897	73,750	,	3489	2960	3489	3032
67,800		3191	2512	3191	2764	70,800	,	3341	2782	3341	2899	73,800		3491	2962	3491	3034
67,850		3194	2514	3194	2766	70,850		3344	2784	3344	2901	73,850		3494	2964	3494	3036
67,900 67,950	-	3196 3199	2517 2519	3196 3199	2769 2771	70,900 70 950	70,950 71,000	3346 3349	2787 2789	3346 3349	2904 2906	73,900 73,950		3496 3499	2967 2969	3496 3499	3039 3041
	,000	3177	2017	3177	2111		,000	5547	2107	5547	2700		,000	J J 7 7 7	2/0/	J777	
68,000		3201	2566	3201	2773		71,050	3351	2836	3351	2908	74,000		3501	2971	3501	3077
68,050		3204	2568	3204	2775	71,050	71,100	3354	2838	3354	2910	74,050		3504	2973	3504	3079
68,100	-	3206	2571	3206	2778	71,100	71,150	3356	2841	3356	2913	74,100		3506	2976	3506	3081
68,150	-	3209	2573	3209		71,150		3359	2843	3359	2915	74,150		3509	2978	3509	3084
68,200	68,250	3211	2575	3211	2782	71,200		3361	2845	3361	2917	74,200	74,250	3511	2980	3511	3086
68,250		3214	2577	3214		71,250		3364	2847	3364	2919	74,250		3514	2982	3514	3088
68,300		3216	2580	3216		71,300		3366	2850	3366	2922	74,300		3516	2985	3516	3091
68,350 68,400		3219	2582	3219	2789		71,400	3369	2852	3369	2924	74,350 74,400		3519	2987	3519	3093
68,400 68,450		3221 3224	2584 2586	3221 3224		71,400 71,450		3371 3374	2854 2856	3371 3374	2926 2928	74,400	,	3521 3524	2989 2991	3521 3524	3095 3097
68,500 68,550		3226 3229	2589 2591	3226 3229	2796 2798	71,500 71 550	71,550 71,600	3376 3379	2859 2861	3376 3379	2931 2933	74,500 74,550	74,550 74 600	3526 3529	2994 2996	3526 3529	3134 3136
68,600		3229	2593	3229		71,600		3381	2863	3381	2935	74,550		3529	2990	3529	3130
68,650		3234	2595	3234	2802	71,650		3384	2865	3384	2937	74,650		3534	3000	3534	3141
68,700	-	3236	2598	3236		71,700		3386	2868	3386	2940	74,700		3536	3003	3536	3143
68,750	68,800	3239	2600	3239	2807	71,750	71,800	3389	2870	3389	2942	74,750	74,800	3539	3005	3539	3145
68,800	-	3241	2602	3241	2809	71,800		3391	2872	3391	2944	74,800		3541	3007	3541	3148
68,850	-	3244	2604	3244	2811	71,850	71,900	3394	2874	3394	2946		74,900	3544	3009	3544	3150
68,900		3246	2607	3246		71,900		3396	2877	3396	2949	74,900		3546	3012	3546	3152
68,950		3249	2609	3249	~~~~~		72,000	3399	2879	3399	2951	74,950	75,000	3549	3014	3549	3154
* This	column	n must a	also be u	ised by	a qualify	/ing wi	dow(er)							Contin	ued on t	he next	page

If CT AG	il is **	And you	are			If CT AG	6l is **	And you	are			If CT AG	6l is **	And you	are		
More Than	Less Than or Equal To	Single	Married Filing Jointly *	Married Filing Separately	Head of Household	More Than	Less Than or Equal To	Single	Married Filing Jointly *	Married Filing Separately	Head of Household	More Than	Less Than or Equal To	Single	Married Filing Jointly *	Married Filing Separately	Head of Household
\$75	.000		L			\$78	.000		1			\$81	.000		1	1	1
75,000	•••••••••••••••••••••••••••••••••••••••	3551	3016	3551	3191		78,050	3701	3151	3701	3545	81,000		3851	3286	3851	3731
75,050		3554	3018	3554	3193	78,050		3704	3153	3704	3548	81,050		3854	3288	3854	3734
75,100	75,150	3556	3021	3556	3196	78,100	78,150	3706	3156	3706	3550	81,100	81,150	3856	3291	3856	3736
75,150		3559	3023	3559	3198	78,150		3709	3158	3709	3553	81,150		3859	3293	3859	3739
75,200	75,250	3561	3025	3561	3200	78,200	78,250	3711	3160	3711	3555	81,200	81,250	3861	3295	3861	3741
75,250	75,300	3564	3027	3564	3203	78,250	78,300	3714	3162	3714	3558	81,250	81,300	3864	3297	3864	3744
75,300	,	3566	3030	3566	3205	78,300		3716	3165	3716	3560	81,300		3866	3300	3866	3746
75,350		3569	3032	3569	3207	78,350		3719	3167	3719	3563	81,350	-	3869	3302	3869	3749
75,400		3571	3034	3571	3210	78,400	,	3721	3169	3721	3565	81,400		3871	3304	3871	3751
75,450		3574	3036	3574	3212	78,450	78,500	3724	3171	3724	3568	81,450	81,500	3874	3306	3874	3754
75,500		3576	3039	3576	3249		78,550	3726	3174	3726	3606	81,500		3876	3309	3876	3756
75,550		3579	3041	3579	3251	78,550		3729	3176	3729	3609	81,550		3879	3311	3879	3759
75,600		3581	3043	3581	3254	78,600		3731	3178	3731	3611	81,600	,	3881	3313	3881	3761
75,650 75,700		3584 3586	3045 3048	3584 3586	3256 3258	78,650 78 700	78,700	3734 3736	3180 3183	3734 3736	3614 3616	81,650 81,700	-	3884 3886	3315 3318	3884 3886	3764 3766
-	-					-	-					-	-				
75,750		3589	3050	3589	3261	78,750		3739	3185	3739	3619	81,750		3889	3320	3889	3769
75,800 75,850		3591 3594	3052 3054	3591 3594	3263 3265	78,800 78,850		3741 3744	3187 3189	3741 3744	3621 3624	81,800 81,850		3891 3894	3322 3324	3891 3894	3771 3774
75,850 75,900		3594 3596	3054 3057	3594 3596	3265 3268	78,850 78,900		3744 3746	3189	3744 3746	3624 3626	81,850 81,900		3894 3896	3324 3327	3894 3896	3774
75,950	,	3599	3059	3599	3200	78,950		3740	3192	3740	3629	81,950		3899	3327	3899	3779
	,000						,000	L			= .		,000				
76,000		3601	3061	3601	3307		79,050	3751	3196	3751	3631	82,000		3901	3331	3901	3781
76,050	,	3604	3063	3604	3310	79,050		3754	3198	3754	3634	82,050		3904	3333	3904	3784
76,100		3606	3066	3606	3312	79,100		3756	3201	3756	3636	82,100	82,150	3906	3336	3906	3786
76,150		3609	3068	3609	3314	79,150		3759	3203	3759	3639	82,150	-	3909	3338	3909	3789
76,200	76,250	3611	3070	3611	3317	79,200	79,250	3761	3205	3761	3641	82,200	82,250	3911	3340	3911	3791
76,250	76,300	3614	3072	3614	3319	79,250	79,300	3764	3207	3764	3644	82,250	82,300	3914	3342	3914	3794
76,300		3616	3075	3616	3321	79,300	-	3766	3210	3766	3646	82,300	-	3916	3345	3916	3796
76,350		3619	3077	3619	3324	79,350		3769	3212	3769	3649	82,350		3919	3347	3919	3799
76,400		3621	3079	3621	3326		79,450	3771	3214	3771	3651	82,400		3921	3349	3921	3801
76,450	-	3624	3081	3624	3329	79,450	-	3774	3216	3774	3654	82,450	-	3924	3351	3924	3804
76,500		3626	3084	3626	3366		79,550	3776	3219	3776	3656	82,500		3926	3354	3926	3806
76,550		3629	3086	3629	3368	79,550		3779	3221	3779	3659	82,550		3929	3356	3929	3809
76,600		3631	3088	3631	3371	79,600		3781	3223	3781	3661	82,600		3931	3358	3931	3811
76,650 76,700		3634 3636	3090 3093	3634 3636	3373 3376	79,650 79,700		3784 3786	3225 3228	3784 3786	3664 3666	82,650 82,700		3934 3936	3360 3363	3934 3936	3814 3816
-	-					-	-					-	-				
76,750		3639	3095	3639	3378	,	79,800	3789	3230	3789	3669	82,750	,	3939	3365	3939	3819
76,800 76,850		3641 3644	3097 3099	3641 3644	3380 3383	79,800 79,850		3791 3794	3232 3234	3791 3794	3671 3674	82,800 82,850		3941 3944	3367 3369	3941 3944	3821 3824
76,900	,	3646	3102	3646	3385	79,900		3796	3234	3796	3676	82,900		3946	3372	3946	3826
76,950	-	3649	3102	3649	3388	79,950	-	3799	3239	3799	3679	82,950	-	3949	3374	3949	3829
\$77							,000		-				,000				
77,000		3651	3106	3651	3425	80,000		3801	3241	3801	3681	83,000		3951	3376	3951	3831
77,050		3654	3108	3654	3428	80,050	80,100	3804	3243	3804	3684	83,050	83,100	3954	3378	3954	3834
77,100		3656	3111	3656	3430	80,100		3806	3246	3806	3686	83,100	,	3956	3381	3956	3836
77,150		3659	3113	3659	3433	80,150		3809	3248	3809	3689	83,150		3959	3383	3959	3839
77,200	11,250	3661	3115	3661	3435	80,200		3811	3250	3811	3691	83,200		3961	3385	3961	3841
77,250		3664	3117	3664	3437		80,300	3814	3252	3814	3694	83,250		3964	3387	3964	3844
77,300		3666	3120	3666		80,300		3816	3255	3816	3696	83,300		3966	3390	3966	3846
77,350		3669	3122	3669	3442	80,350 80,400		3819	3257	3819	3699	83,350 83,400		3969 2071	3392	3969 2071	3849
77,400 77,450		3671 3674	3124 3126	3671 3674	3445 3447	80,400 80,450	,	3821 3824	3259 3261	3821 3824	3701 3704	83,400 83,450	,	3971 3974	3394 3396	3971 3974	3851 3854
						-	-										
77,500 77,550		3676 3679	3129	3676	3485	80,500 80,550		3826	3264	3826	3706	83,500 83,550		3976 2070	3399 3401	3976 3979	3856
77,600		3679 3681	3131 3133	3679 3681	3488 3490	80,550 80,600		3829 3831	3266 3268	3829 3831	3709 3711	83,550 83,600		3979 3981	3401 3403	3979 3981	3859 3861
77,650		3684	3135	3684	3492	80,650		3834	3270	3834	3714	83,650	,	3984	3405	3984	3864
77,700		3686	3138	3686	3495	80,700	,	3836	3273	3836	3716	83,700		3986	3408	3986	3866
77,750		3689	3140	3689	3497	80,750		3839	3275	3839	3719	83,750		3989	3410	3989	3869
77,800		3691	3140	3691	3500	80,800		3841	3275	3841	3721	83,800		3991	3412	3991	3871
77,850		3694	3144	3694		80,850		3844	3279	3844	3724	83,850		3994	3414	3994	3874
77,900		3696	3147	3696	3505		80,950	3846	3282	3846	3726	83,900		3996	3417	3996	3876
77,950		3699	3149	3699	3507	80,950		3849	3284	3849	3729	83,950		3999	3419	3999	3879
* This	column	n must a	ilso be u	ised by	a qualify	ying wi	dow(er)							Continu	ued on t	he next	page

If CT AG	l is **	And you	are			If CT AG	6l is **	And you	are			If CT AG	6l is **	And you	are		
More Than	Less Than or Equal To	Single	Married Filing Jointly *	Married Filing Separately	Head of Household	More Than	Less Than or Equal To	Single	Married Filing Jointly *	Married Filing Separately	Head of Household	More Than	Less Than or Equal To	Single	Married Filing Jointly *	Married Filing Separately	Head of Household
\$84	.000		11			\$87	.000				1	\$90	.000		1	1	1
84,000		4001	3421	4001	3881	87,000		4151	3556	4151	4031		90,050	4301	3691	4301	4181
84,050		4004	3423	4004	3884	87,050		4154	3558	4154	4034	90,050		4304	3693	4304	4184
84,100	84,150	4006	3426	4006	3886	87,100	87,150	4156	3561	4156	4036	90,100	90,150	4306	3696	4306	4186
84,150		4009	3428	4009	3889	87,150		4159	3563	4159	4039	90,150		4309	3698	4309	4189
84,200	84,250	4011	3430	4011	3891	87,200	87,250	4161	3565	4161	4041	90,200	90,250	4311	3700	4311	4191
84,250		4014	3432	4014	3894	87,250		4164	3567	4164	4044	90,250	90,300	4314	3702	4314	4194
84,300	,	4016	3435	4016	3896	87,300	,	4166	3570	4166	4046		90,350	4316	3705	4316	4196
84,350		4019	3437	4019	3899	87,350		4169	3572	4169	4049	90,350	,	4319	3707	4319	4199
84,400 84,450		4021 4024	3439 3441	4021 4024	3901 3904	87,400 87,450		4171 4174	3574 3576	4171 4174	4051 4054		90,450 90,500	4321 4324	3709 3711	4321 4324	4201 4204
												-	-				
84,500		4026 4029	3444	4026 4029	3906 3909	87,500		4176 4179	3579 3581	4176 4179	4056 4059	-	90,550	4326 4329	3714 3716	4326 4329	4206
84,550 84,600		4029 4031	3446 3448	4029 4031	3909 3911	87,550 87,600		4179	3583	4179	4059	-	90,600 90,650	4329 4331	3718	4329 4331	4209 4211
84,650	,	4034	3450	4034	3914	87,650		4184	3585	4184	4064	90,650	,	4334	3720	4334	4211
84,700		4036	3453	4034	3916	87,700		4186	3588	4186	4066		90,750	4336	3723	4336	4216
84,750		4039	3455	4039	3919	87,750	-	4189	3590	4189	4069	-	90,800	4339	3725	4339	4219
84,800		4037	3455	4039	3921	87,800		4107	3592	4107	4009	90,800	,	4337	3723	4337	4217
84,850		4044	3459	4044	3924	87,850		4194	3594	4194	4074	90,850	,	4344	3729	4344	4224
84,900	,	4046	3462	4046	3926	87,900		4196	3597	4196	4076	90,900	,	4346	3732	4346	4226
84,950	85,000	4049	3464	4049	3929	87,950	-	4199	3599	4199	4079	90,950	91,000	4349	3734	4349	4229
	,000						,000,						,000				
85,000		4051	3466	4051	3931	,	88,050	4201	3601	4201	4081	91,000	- ,	4351	3736	4351	4231
85,050		4054	3468	4054	3934	88,050		4204	3603	4204	4084	91,050		4354	3738	4354	4234
85,100 85,150		4056 4059	3471 3473	4056 4059	3936 3939	88,100 88,150		4206 4209	3606 3608	4206 4209	4086 4089	91,100 91,150		4356 4359	3741 3743	4356 4359	4236 4239
85,200		4059	3475	4039	3939 3941	88,200		4209	3610	4209	4089	91,200	-	4359	3745	4359	4239
85,250		4064	3477	4064	3944	88,250	-	4214	3612	4214	4094	91,250	-	4364	3747	4364	4244
85,300	,	4064	3477	4064	3944 3946	88,300		4214	3612	4214	4094 4096	91,250 91,300		4364 4366	3747	4364	4244 4246
85,350		4069	3482	4069	3949	88,350		4210	3617	4219	4099	91,350	-	4369	3752	4369	4249
85,400		4071	3484	4071	3951	88,400		4221	3619	4221	4101	91,400		4371	3754	4371	4251
85,450	85,500	4074	3486	4074	3954	88,450	88,500	4224	3621	4224	4104	91,450	91,500	4374	3756	4374	4254
85,500	85.550	4076	3489	4076	3956	88,500	88.550	4226	3624	4226	4106	91.500	91,550	4376	3759	4376	4256
85,550	85,600	4079	3491	4079	3959	88,550		4229	3626	4229	4109	91,550		4379	3761	4379	4259
85,600	85,650	4081	3493	4081	3961	88,600	88,650	4231	3628	4231	4111	91,600	91,650	4381	3763	4381	4261
85,650		4084	3495	4084	3964	88,650		4234	3630	4234	4114	91,650		4384	3765	4384	4264
85,700	85,750	4086	3498	4086	3966	88,700	88,750	4236	3633	4236	4116	91,700	91,750	4386	3768	4386	4266
85,750		4089	3500	4089	3969	88,750		4239	3635	4239	4119	91,750		4389	3770	4389	4269
85,800		4091	3502	4091	3971	88,800	,	4241	3637	4241	4121	91,800		4391	3772	4391	4271
85,850		4094	3504	4094	3974	88,850	,	4244	3639	4244	4124	91,850	- /	4394	3774	4394	4274
85,900 85,950		4096 4099	3507 3509	4096 4099	3976 3979	88,900 88.950	89,000	4246 4249	3642 3644	4246 4249	4126 4129	91,900 91,950	-	4396 4399	3777 3779	4396 4399	4276 4279
	,000				5.17		,000						,000		5.17		
86,000		4101	3511	4101	3981		89,050	4251	3646	4251	4131	92,000		4401	3781	4401	4281
86,050	,	4104	3513	4104	3984	89,050		4254	3648	4254	4134	92,050		4404	3783	4404	4284
86,100	,	4106	3516	4106	3986	89,100		4256	3651	4256	4136	92,100	,	4406	3786	4406	4286
86,150	,	4109	3518	4109	3989	89,150	,	4259	3653	4259	4139	92,150		4409	3788	4409	4289
86,200		4111	3520	4111	3991	89,200		4261	3655	4261	4141		92,250	4411	3790	4411	4291
86,250	,	4114	3522	4114	3994		89,300	4264	3657	4264	4144	92,250		4414	3792	4414	4294
86,300		4116	3525	4116	3996	89,300	,	4266	3660	4266	4146	92,300		4416	3795	4416	4296
86,350 86,400		4119 4121	3527 3529	4119 4121	3999 4001	89,350 89.400	89,400 89,450	4269 4271	3662 3664	4269 4271	4149 4151	92,350 92 400	92,400 92,450	4419 4421	3797 3799	4419 4421	4299 4301
86,450		4121	3531	4121	4001	-	89,450 89,500	4271	3666	4271	4151	92,400 92,450		4421	3799	4421	4301
					4004							-	-		3804	4426	4304
86,500 86,550		4126 4129	3534 3536	4126 4129	4006 4009	89,500 89,550	89,550 89,600	4276 4279	3669 3671	4276 4279	4156 4159	92,500 92,550	92,550 92,600	4426 4429	3804 3806	4426 4429	4306 4309
86,600		4127	3538	4129	4009	89,600		4277	3673	4279	4157		92,650 92,650	4427	3808	4427	4307
86,650		4134	3540	4134	4014	89,650		4284	3675	4284	4164	92,650		4434	3810	4434	4314
86,700		4136	3543	4136	4016		89,750	4286	3678	4286	4166	92,700		4436	3813	4436	4316
86,750	86,800	4139	3545	4139	4019	89,750	89,800	4289	3680	4289	4169	92,750	92,800	4439	3815	4439	4319
86,800		4141	3547	4141	4021	89,800		4291	3682	4291	4171	92,800		4441	3817	4441	4321
86,850		4144	3549	4144		89,850		4294	3684	4294	4174	-	92,900	4444	3819	4444	4324
86,900		4146	3552	4146		89,900		4296	3687	4296	4176		92,950	4446	3822	4446	4326
86,950		4149	3554	4149	4029		90,000	4299	3689	4299	4179	92,950	93,000	4449	3824	4449	4329
* This	column	n must a	also be u	ised by	a qualify	/ing wi	dow(er)							Contin	ued on t	he next	page

If CT AG	il is **	And you	are			If CT AG	31 is **	And you	are			If CT AG	31 is **	And you	are		I
More	Less Than or	Single	Married Filing	Married Filing	Head of	More	Less Than or	Single	Married	Married Filing	Head of	More	Less Than or	Single	Married Filing	Married Filing	Head of
Than	Equal To	Single	Jointly *	Separately	Household	Than	Equal To	Single	Filing Jointly *	Separately	Household	Than	Equal To	Single	Jointly *	Separately	Household
\$93	,000					\$96	,000					\$99	,000				
93,000	93,050	4451	3826	4451	4331	96,000	96,050	4601	4005	4601	4481	99,000	99,050	4751	4415	4751	4631
93,050		4454	3828	4454	4334	96,050		4604	4007	4604	4484	99,050	-	4754	4417	4754	4634
93,100		4456	3831	4456	4336	96,100		4606	4010	4606	4486	99,100	-	4756	4420	4756	4636
93,150		4459	3833	4459	4339	96,150		4609	4012	4609	4489	99,150	-	4759	4422	4759	4639
93,200		4461	3835	4461	4341	96,200	-	4611	4014	4611	4491	99,200	-	4761	4424	4761	4641
93,250		4464	3837	4464	4344	96,250	,	4614	4017	4614	4494	99,250 99,300		4764	4427	4764	4644
93,300 93,350		4466 4469	3840 3842	4466 4469	4346 4349	96,300 96,350		4616 4619	4019 4021	4616 4619	4496 4499	99,300 99.350	,	4766 4769	4429 4432	4766 4769	4646 4649
93,400		4409	3844	4407	4347	96,330 96,400		4617	4021	4621	4477	99,400	,	4707	4432	4709	4651
93,450		4474	3846	4474	4354	96,450	,	4624	4026	4624	4504	99,450		4774	4437	4774	4654
93,500	93.550	4476	3849	4476	4356	96,500	96.550	4626	4072	4626	4506	99,500	99.550	4776	4485	4776	4656
93,550		4479	3851	4479	4359	96,550		4629	4074	4629	4509	99,550	,	4779	4487	4779	4659
93,600	93,650	4481	3853	4481	4361	96,600	96,650	4631	4077	4631	4511	99,600	99,650	4781	4490	4781	4661
93,650		4484	3855	4484	4364	96,650	-	4634	4079	4634	4514	99,650	-	4784	4492	4784	4664
93,700	93,750	4486	3858	4486	4366	96,700	96,750	4636	4081	4636	4516	99,700	99,750	4786	4495	4786	4666
93,750		4489	3860	4489	4369	96,750		4639	4084	4639	4519	99,750	-	4789	4497	4789	4669
93,800		4491	3862	4491	4371	96,800		4641	4086	4641	4521	99,800	,	4791	4499	4791	4671
93,850	,	4494	3864	4494	4374	96,850	-	4644	4088	4644	4524	99,850	,	4794	4502	4794	4674
93,900 93,950		4496 4499	3867 3869	4496 4499	4376 4379	96,900 96,950		4646 4649	4091 4093	4646 4649	4526 4529	99,900 99,950	99,950 100,000	4796 4799	4504 4507	4796 4799	4676 4679
	.000				1077		,000	1077	1070	1,101	1027		D,000		1007		
94,000		4501	3871	4501	4381	97,000		4651	4140	4651	4531		100,050	4801	4555	4801	4681
94,050	,	4504	3873	4504	4384	97,050		4654	4142	4654	4534		100,100	4804	4558	4804	4684
94,100		4506	3876	4506	4386	97,100	-	4656	4144	4656	4536	-	100,150	4806	4560	4806	4686
94,150	,	4509	3878	4509	4389	97,150		4659	4147	4659	4539	100,150	-	4809	4563	4809	4689
94,200		4511	3880	4511	4391	97,200	-	4661	4149	4661	4541		100,250	4811	4565	4811	4691
94,250	,	4514	3882	4514	4394	97,250	-	4664	4151	4664	4544	-	100,300	4814	4568	4814	4694
94,300		4516 4519	3885 3887	4516 4519	4396 4399	97,300	-	4666	4154	4666	4546 4549	-	100,350	4816	4570 4573	4816 4819	4696 4699
94,350 94,400		4519	3889	4519	4399 4401	97,350 97,400		4669 4671	4156 4158	4669 4671	4549 4551		100,400 100,450	4819 4821	4575	4819	4699 4701
94,450		4524	3891	4524	4404	97,450	-	4674	4161	4674	4554	-	100,500	4824	4578	4824	4704
94,500		4526	3894	4526	4406	97,500		4676	4208	4676	4556		100,550	4826	4626	4826	4706
94,550		4529	3896	4529	4409	97,550		4679	4210	4679	4559		100,600	4829	4629	4829	4700
94,600		4531	3898	4531	4411	97,600		4681	4212	4681	4561	-	100,650	4831	4631	4831	4711
94,650	94,700	4534	3900	4534	4414	97,650	97,700	4684	4215	4684	4564	100,650	100,700	4834	4634	4834	4714
94,700	94,750	4536	3903	4536	4416	97,700	97,750	4686	4217	4686	4566	100,700	100,750	4836	4636	4836	4716
94,750	94,800	4539	3905	4539	4419	97,750	97,800	4689	4219	4689	4569	100,750	100,800	4839	4639	4839	4719
94,800	,	4541	3907	4541	4421	97,800	,	4691	4222	4691	4571	-	100,850	4841	4641	4841	4721
94,850		4544	3909	4544	4424	97,850	-	4694	4224	4694	4574		100,900	4844	4644	4844	4724
94,900 94,950		4546 4549	3912 3914	4546 4549	4426 4429	97,900 97,950		4696 4699	4226 4229	4696 4699	4576 4579		100,950 101,000	4846 4849	4646 4649	4846 4849	4726 4729
	95,000 ,000	7047	3714	4047	7727		,000	4077	7227	4077	+J/7		1,000	7047	4047	4047	7127
95,000		4551	3916	4551	4431	98,000		4701	4276	4701	4581	101,000		4851	4651	4851	4731
95,050		4554	3918	4554	4434	98,050		4704	4279	4704	4584		101,100	4854	4654	4854	4734
95,100	95,150	4556	3921	4556	4436	98,100	98,150	4706	4281	4706	4586	101,100	101,150	4856	4656	4856	4736
95,150		4559	3923	4559	4439	98,150	,	4709	4283	4709	4589		101,200	4859	4659	4859	4739
95,200		4561	3925	4561	4441	98,200		4711	4286	4711	4591		101,250	4861	4661	4861	4741
95,250		4564	3927	4564	4444	98,250		4714	4288	4714	4594		101,300	4864	4664	4864	4744
95,300 95,350		4566	3930	4566	4446	98,300		4716	4290	4716	4596		101,350	4866	4666	4866	4746
95,350 95,400		4569 4571	3932 3934	4569 4571	4449 4451	98,350 98,400		4719 4721	4293 4295	4719 4721	4599 4601	-	101,400 101,450	4869 4871	4669 4671	4869 4871	4749 4751
95,450		4574	3936	4574	4454	98,450		4724	4298	4724	4604	-	101,500	4874	4674	4874	4754
95,500		4576	3939	4576	4456	98,500		4726	4345	4726	4606		101,550	4876	4676	4876	4756
95,550		4579	3939	4579	4459	98,550 98,550		4720	4345	4720	4609		101,550	4870	4679	4870	4750
95,600		4581	3943	4581	4461	98,600		4731	4350	4731	4611		101,650	4881	4681	4881	4761
95,650		4584	3945	4584	4464	98,650	,	4734	4352	4734	4614		101,700	4884	4684	4884	4764
95,700	95,750	4586	3948	4586	4466	98,700	98,750	4736	4355	4736	4616	101,700	101,750	4886	4686	4886	4766
95,750		4589	3950	4589	4469	98,750		4739	4357	4739	4619	-	101,800	4889	4689	4889	4769
95,800		4591	3952	4591	4471	98,800		4741	4360	4741	4621	-	101,850	4891	4691	4891	4771
95,850		4594	3954	4594	4474	98,850		4744	4362	4744	4624	-	101,900	4894	4694	4894	4774
95,900 95,950		4596 4599	3957 3959	4596 4599	4476 4479	98,900 98,950		4746 4749	4364 4367	4746 4749	4626 4629	-	101,950 102,000	4896 4899	4696 4699	4896 4899	4776 4779
					a qualify			4/47	4307	4/47							IEDULE
11115	SOLUHI	i iliuəl d		acu by	u yuani)	mig wi	uow(el)	<u></u>			ψıU	-,000 1			JULAII		FUCE

Table A - Exemptions for 2005 Taxable Year

Use your filing status shown on the front of your return and your CONNECTICUT AGI (from *Tax Calculation Schedule*, *Line 1*) to determine your exemption.

		Single			d Filing Joi lified Widov		Marrie	d Filing Sep	parately	Hea	d of House	hold
CON	NECT	ICUT AGI		CONNEC	FICUT AGI		CONNEC	TICUT AGI		CONNECT	FICUT AGI	
More	Than	Less Than	Exemption	More Than	Less Than	Exemption	More Than	Less Than	Exemption	More Than	Less Than	Exemption
		or Equal To			or Equal To			or Equal To	••••		or Equal To	
\$	0	\$25,250	\$12,625	\$ 0	\$48,000	\$24,000	\$ 0	\$24,000	\$12,000	\$ 0	\$38,000	\$19,000
\$25	250	\$26,250	\$11,625	\$48,000	\$49,000	\$23,000	\$24,000	\$25,000	\$11,000	\$38,000	\$39,000	\$18,000
\$26	,250	\$27,250	\$10,625	\$49,000	\$50,000	\$22,000	\$25,000	\$26,000	\$10,000	\$39,000	\$40,000	\$17,000
\$27		\$28,250	\$ 9,625	\$50,000	\$51,000	\$21,000	\$26,000	\$27,000	\$ 9,000	\$40,000	\$41,000	\$16,000
\$28		\$29,250	\$ 8,625	\$51,000	\$52,000	\$20,000	\$27,000	\$28,000	\$ 8,000	\$41,000	\$42,000	\$15,000
\$29		\$30,250	\$ 7,625	\$52,000	\$53,000	\$19,000	\$28,000	\$29,000	\$ 7,000	\$42,000	\$43,000	\$14,000
\$30		\$31,250	\$ 6,625	\$53,000	\$54,000	\$18,000	\$29,000	\$30,000	\$ 6,000	\$43,000	\$44,000	\$13,000
\$31		\$32,250	\$ 5,625	\$54,000	\$55,000	\$17,000	\$30,000	\$31,000	\$ 5,000	\$44,000	\$45,000	\$12,000
\$32		\$33,250	\$ 4,625	\$55,000	\$56,000	\$16,000	\$31,000	\$32,000	\$ 4,000	\$45,000	\$46,000	\$11,000
\$33		\$34,250	\$ 3,625	\$56,000	\$57,000	\$15,000	\$32,000	\$33,000	\$ 3,000	\$46,000	\$47,000	\$10,000
\$34		\$35,250	\$ 2,625	\$57,000	\$58,000	\$14,000	\$33,000	\$34,000	\$ 2,000	\$47,000	\$48,000	\$ 9,000
\$35		\$36,250	\$ 1,625	\$58,000	\$59,000	\$13,000	\$34,000	\$35,000	\$ 1,000	\$48,000	\$49,000	\$ 8,000
\$36		\$37,250	\$ 625	\$59,000	\$60,000	\$12,000	\$35,000	and up	\$0	\$49,000	\$50,000	\$ 7,000
\$37	,250	and up	\$0	\$60,000	\$61,000	\$11,000				\$50,000	\$51,000	\$ 6,000
				\$61,000 \$62,000	\$62,000 \$63,000	\$10,000 \$9,000				\$51,000 \$52,000	\$52,000 \$53,000	\$ 5,000 \$ 4,000
				\$63,000	\$63,000		-			\$52,000	\$53,000	
				\$63,000	\$65,000	\$ 8,000 \$ 7,000				\$53,000	\$54,000 \$55,000	\$ 3,000 \$ 2,000
				\$65,000	\$66,000	\$ 6,000				\$55,000	\$56,000	\$ 2,000 \$ 1,000
				\$65,000	\$67.000 \$67.000	\$ 5,000				\$55,000	\$56,000 and up	\$ 1,000
				\$67,000	\$68,000	\$ 4,000	1			\$30,000	and up	φU
				\$68,000	\$69,000	\$ 3,000						
				\$69,000	\$09,000 \$70,000	\$ 2,000						
				\$70,000	\$71,000	\$ 1,000						
				\$71,000	and up	\$ 1,000	1					

Table B - Connecticut Income Tax for 2005 Taxable Year

Use your filing status shown on the front of your return.

Single or Married Filing Separately If the amount on Line 3 of the Tax Calculation Schedule is: Less than or equal to \$10,000 3.0% More than \$10,000	EXAMPLE:	If the amount on Line 3 is \$13,000, enter \$450 on Line 4. \$13,000 - \$10,000 = \$3,000 \$3,000 x .05 = \$150 \$150 + \$300 = \$450
Head of Household If the amount on Line 3 of the Tax Calculation Schedule is: Less than or equal to \$16,000	EXAMPLE	: If the amount on Line 3 is \$20,000, enter \$680 on Line 4. \$20,000 - \$16,000 = \$4,000 \$4,000 x .05 = \$200 \$200 + \$480 = \$680
Married Filing Joint or Qualifying Widow(er) If the amount on Line 3 of the Tax Calculation Schedule is: Less than or equal to \$20,000	EXAMPLE	: If the amount on Line 3 is \$22,500, enter \$725 on Line 4. \$22,500 - \$20,000 = \$2,500 \$2,500 x .05 = \$125 \$125 + \$600 = \$725

Table C - Personal Tax Credits for 2005 Taxable Year

Use your filing status shown on the front of your return and your CONNECTICUT AGI (from *Tax Calculation Schedule, Line 1*) to determine your decimal amount.

Single			Married Filing Jointly or Qualified Widow(er)			Married Filing Separately			Head of Household			
CONNEC	TICUT AGI		CONNECT	CONNECTICUT AGI			FICUT AGI		CONNEC	FICUT AGI		
More Than	Less Than or Equal To	Decimal Amount	More Than	Less Than or	Decimal Amount	More Than	Less Than or Equal To	Decimal Amount	More Than	Less Than or Equal To	Decimal Amount	
040.005			*•••••••••••••	Equal To								
\$12,625	\$15,750	.75	\$24,000	\$30,000	.75	\$12,000	\$15,000	.75	\$19,000	\$24,000	.75	
\$15,750	\$16,250	.70	\$30,000	\$30,500	.70	\$15,000	\$15,500	.70	\$24,000	\$24,500	.70	
\$16,250	\$16,750	.65	\$30,500	\$31,000	.65	\$15,500	\$16,000	.65	\$24,500	\$25,000	.65	
\$16,750	\$17,250	.60	\$31,000	\$31,500	.60	\$16,000	\$16,500	.60	\$25,000	\$25,500	.60	
\$17,250	\$17,750	.55	\$31,500	\$32,000	.55	\$16,500	\$17,000	.55	\$25,500	\$26,000	.55	
\$17,750	\$18,250	.50	\$32,000	\$32,500	.50	\$17,000	\$17,500	.50	\$26,000	\$26,500	.50	
\$18,250	\$18,750	.45	\$32,500	\$33,000	.45	\$17,500	\$18,000	.45	\$26,500	\$27,000	.45	
\$18,750	\$19,250	.40	\$33,000	\$33,500	.40	\$18,000	\$18,500	.40	\$27,000	\$27,500	.40	
\$19,250	\$21,050	.35	\$33,500	\$40,000	.35	\$18,500	\$20,000	.35	\$27,500	\$34,000	.35	
\$21,050	\$21,550	.30	\$40,000	\$40,500	.30	\$20,000	\$20,500	.30	\$34,000	\$34,500	.30	
\$21,550	\$22,050	.25	\$40,500	\$41,000	.25	\$20,500	\$21,000	.25	\$34,500	\$35,000	.25	
\$22,050	\$22,550	.20	\$41,000	\$41,500	.20	\$21,000	\$21,500	.20	\$35,000	\$35,500	.20	
\$22,550	\$26,300	.15	\$41,500	\$50,000	.15	\$21,500	\$25,000	.15	\$35,500	\$44,000	.15	
\$26,300	\$26,800	.14	\$50,000	\$50,500	.14	\$25,000	\$25,500	.14	\$44,000	\$44,500	.14	
\$26,800	\$27,300	.13	\$50,500	\$51,000	.13	\$25,500	\$26,000	.13	\$44,500	\$45,000	.13	
\$27,300	\$27,800	.12	\$51,000	\$51,500	.12	\$26,000	\$26,500	.12	\$45,000	\$45,500	.12	
\$27,800	\$28,300	.11	\$51,500	\$52,000	.11	\$26,500	\$27,000	.11	\$45,500	\$46,000	.11	
\$28,300	\$50,500	.10	\$52,000	\$96,000	.10	\$27,000	\$48,000	.10	\$46,000	\$74,000	.10	
\$50,500	\$51,000	.09	\$96,000	\$96,500	.09	\$48,000	\$48,500	.09	\$74,000	\$74,500	.09	
\$51,000	\$51,500	.08	\$96,500	\$97,000	.08	\$48,500	\$49,000	.08	\$74,500	\$75,000	.08	
\$51,500	\$52,000	.07	\$97,000	\$97,500	.07	\$49,000	\$49,500	.07	\$75,000	\$75,500	.07	
\$52,000	\$52,500	.06	\$97,500	\$98,000	.06	\$49,500	\$50,000	.06	\$75,500	\$76,000	.06	
\$52,500	\$53,000	.05	\$98,000	\$98,500	.05	\$50,000	\$50,500	.05	\$76,000	\$76,500	.05	
\$53,000	\$53,500	.04	\$98,500	\$99,000	.04	\$50,500	\$51,000	.04	\$76,500	\$77,000	.04	
\$53,500	\$54,000	.03	\$99,000	\$99,500	.03	\$51,000	\$51,500	.03	\$77,000	\$77,500	.03	
\$54,000	\$54,500	.02	\$99,500	\$100,000	.02	\$51,500	\$52,000	.02	\$77,500	\$78,000	.02	
\$54,500	\$55,000	.01	\$100,000	\$100,500	.01	\$52,000	\$52,500	.01	\$78,000	\$78,500	.01	
\$55,000	and up	.00	\$100,500	and up	.00	\$52,500	and up	.00	\$78,500	and up	.00	

Tax Calculation Schedule

 Enter CONNECTICUT AGI (Form CT-1040EZ, Line 3; Form CT-1040, Line 5; or Form CT-1040NR/PY, Line 7). Form CT-1040NR/PY filers must enter income from Connecticut sources if it exceeds Connecticut adjusted gross income. 	1	00
2. Enter Personal Exemption (From Table A, Exemptions).	2	00
3. Connecticut Taxable Income (Subtract Line 2 from Line 1. If less than zero, enter "0.")	3	00
4. Connecticut Income Tax (See Table B, Connecticut Income Tax.)	4	00
5. Enter Decimal Amount (From Table C, Personal Tax Credits). If zero, enter "0."	5	
6. Multiply the amount on Line 4 by the decimal amount on Line 5.	6	00
 Income Tax (Subtract Line 6 from Line 4.) Enter here and on Form CT-1040EZ, Line 4; Form CT-1040, Line 6; or Form CT-1040NR/PY, Line 8. 	7	00



Need help completing this schedule?

Visit the DRS Web site at **www.ct.gov/DRS** and have your income tax instantly calculated for you.



FORM CT-1040X

Amended Connecticut Income Tax Return and Instructions

Purpose: Use this form to amend a 2001 Connecticut income tax return for individuals. This form may not be used to amend any other year's return. Do not use this form to amend **Form CT-1041**, **Form CT-1065**, or **Form CT-1120SI**.

If **Form CT-1040X** is filed to have an overpayment of Connecticut income tax refunded or credited, it must be filed before the Connecticut statute of limitations expires. Generally, the Connecticut statute of limitations for refunding or crediting any Connecticut income tax overpayment expires three years after the due date of the return, but if a timely request for an extension of time to file a return was filed, the statute of limitations expires three years after the extended due date of the return, or three years after the date of filing the return, whichever is earlier. If you were required to file an amended return, but failed to do so, a penalty may be imposed. Interest will also be assessed on any additional Connecticut income tax not paid on or before the due date.

The following circumstances require the filing of Form CT-1040X:

1. The IRS or federal courts change or correct your federal income tax return, and the change or correction results in your Connecticut income tax being overpaid or underpaid.	File Form CT-1040X no later than 90 days after the final determination. If you file Form CT-1040X no later than 90 days after the final determination, any Connecticut income tax overpayment resulting from the final determination will be refunded or credited to you, even if the Connecticut statute of limitations has otherwise expired.
2. You filed a timely amended federal income tax return, and the amendment results in your Connecticut income tax being overpaid or underpaid.	File Form CT-1040X no later than 90 days after the date you filed your timely amended federal return. If you file Form CT-1040X no later than 90 days after the date of filing the timely amended federal income tax return, any Connecticut income tax overpayment resulting from filing the timely amended federal income tax return will be refunded or credited to you, even if the Connecticut statute of limitations has otherwise expired.
3. You claimed a credit for income tax paid to a qualifying jurisdiction on your original income tax return and the tax officials or courts of that qualifying jurisdiction made a change or correction to your income tax return and the change or correction results in your Connecticut income tax being overpaid or underpaid (by increasing or decreasing the amount of your allowable credit).	File Form CT-1040X no later than 90 days after the final determination. If you file Form CT-1040X no later than 90 days after the final determination, any Connecticut income tax overpayment resulting from the final determination will be refunded or credited to you, even if the Connecticut statute of limitations has otherwise expired.
4. You claimed a credit for income tax paid to a qualifying jurisdiction on your original income tax return and you filed a timely amended income tax return with that qualifying jurisdiction, and the amendment results in your Connecticut income tax being overpaid or underpaid (by increasing or decreasing the amount of your allowable credit).	File Form CT-1040X no later than 90 days after the date you filed your amended return with the qualifying jurisdiction. If you file Form CT-1040X no later than 90 days after the final determination, any Connecticut income tax overpayment resulting from the final determination will be refunded or credited to you, even if the Connecticut statute of limitations has otherwise expired.
5. If none of the above circumstances apply, but you made a mistake or omission on your Connecticut income tax return, and the mistake or omission results in your Connecticut income tax being overpaid or underpaid.	File Form CT-1040X no later than three years after the due date of your return, or if you filed a timely request for an extension of time to file, three years after the date of filing the return, or three years after the extended due date, whichever is earlier.

Do not file Form CT-1040X for any of the following reasons:

• To have an overpayment refunded instead of applied to next year's estimated tax or to change contributions made to designated contributions. The elections that you made on your original return cannot be changed by filing **Form CT-1040X**.

 To amend your Connecticut income tax return for an earlier year in order to claim a credit for income tax paid on income which was included in your Connecticut adjusted gross income for that year and which you repaid in a later taxable year. File Schedule CT-1040CRC, Claim of Right Credit, with your Connecticut income tax return for the later taxable year. **Financial Disability:** If you are financially disabled, as defined in I.R.C. §6511(h)(2), the time for having an overpayment of Connecticut income tax refunded or credited to you is extended for as long as you are financially disabled. You are considered financially disabled if you are unable to manage your own affairs by reason of a medically determinable physical or mental impairment that has lasted or can be expected to last for a continuous period of not less than 12 months. You are not considered financially disabled during any period that your spouse or any other person is authorized to act on your behalf in financial matters.

The Connecticut 2001 Tax Calculation Schedule, instructions for amending your Schedule 1 - Modifications to Federal Adjusted Gross Income, and Schedule 3 - Credit for Property Taxes Paid on Your Primary Residence and/or Motor Vehicle, are included with this form. Instructions for Schedule 2 - Credit for Income Taxes Paid to Qualifying Jurisdictions, are included in the instructions for Form CT-1040 and Form CT-1040NR/PY.

Steps to Completing Form CT-1040X

Step 1 - Refer to your original return and identify all changes that need to be made.

Step 2 - Find corresponding line items on **Form CT-1040X.** Line numbers on **Form CT-1040X** may be different from the line numbers on your original return.

Step 3 - Complete *Schedule 1* if changes will be reported on Line 2 or Line 4 of **Form CT-1040X**. Complete *Schedule 2* if changes will be reported on Line 11. Complete *Schedule 3* if changes will be reported on Line 15.

Step 4 - Use Column A to enter the amounts shown on your original or previously adjusted return. Line numbers on **Form CT-1040X** may be different from the line numbers on your original return. For example, if you telefiled your Connecticut income tax return, add the amounts reported on **Connecticut Telefile Tax Return**, Line 11 and Line 12, and subtract the amount reported on Line 9 from the total. Enter the result on **Form CT-1040X**, Line 10, Column A.

Step 5 - Use Column B to enter the net increase or decrease for each line that you are changing.

Step 6 - Explain each change in the space provided on the front of **Form CT-1040X**.

Step 7 - Use Column C to report the corrected amounts for each line. If there is no change, enter the amount from Column A in Column C.

Form CT-1040X Instructions

Filing Status

Generally, your filing status must match your federal income tax filing status for the year. However, when one spouse is a **Connecticut resident** or a **nonresident** and the other spouse is a **part-year resident**, **each** spouse who is required to file a Connecticut income tax return **must** file as "*married filing separately*." When one spouse is a **Connecticut resident** and the other is a **nonresident**, each spouse who is required to file a Connecticut income tax return **must** file as "*married filing separately*," **unless** they file jointly for federal income tax purposes, **and** they elect to be treated as if both were Connecticut residents for the entire taxable year. See *Special Rules for Married Individuals*, in the instructions to **Form CT-1040EZ**, **Form CT-1040**, or **Form CT-1040NR/PY**.

Line 2 and Line 4 - If you are changing your modifications to Federal Adjusted Gross Income, you must complete **Form CT-1040X**, *Schedule 1 - Modifications to Federal Adjusted Gross Income*.

Lines 6 through 9 - Nonresidents and Part-Year Residents: Refer to your previously filed Form CT-1040NR/PY when completing this section.

Line 8 - Calculate the tax on the amount you entered on Line 7, Column C, using the *2001 Tax Calculation Schedule* on Page 3. Enter the result on Line 8, Column C.

Line 10 - Residents: Calculate the tax on the amount you entered on Line 5, Column C, using the *2001 Tax Calculation Schedule* on Page 3. Enter the result on Line 10, Column C.

Nonresidents and Part-Year Residents: Multiply Line 9, Column C by Line 8, Column C. Enter the result on Line 10, Column C.

Line 11 - Residents and Part-Year Residents: If you are changing your credit for income taxes paid to qualifying jurisdictions, you must complete Form CT-1040X, *Schedule 2* -*Credit for Income Taxes Paid to Qualifying Jurisdictions*. Enter the amount from Line 57 on Line 11, Column C. See instructions to Form CT-1040 or Form CT-1040NR/PY.

Line 13 - If changes are being made to your Connecticut Alternative Minimum Tax, you must complete a corrected Form CT-6251 and attach it to Form CT-1040X. Write the word *"AMENDED"* across the top of Form CT-6251.

Line 15 - Residents: If you are changing your property tax credit, you must complete **Form CT-1040X**, *Schedule 3 - Credit for Property Taxes Paid on Your Primary Residence and/or Motor Vehicle*. This credit may not exceed **\$500**.

Nonresidents and Part-Year Residents: Enter "0" on Line 15, Column C.

Line 17 - If changes are being made to your Adjusted Net Connecticut Minimum Tax Credit, you must complete a corrected **Form CT-8801** and attach it to **Form CT-1040X**. Write the word *"AMENDED"* across the top of **Form CT-8801**.

Line 19 - If changes are being made to your Connecticut Individual Use Tax, you must complete a corrected individual use tax schedule or worksheet and attach it to **Form CT-1040X**. You must write the word *"AMENDED"* across the top of the individual use tax schedule or worksheet.

Line 21 - If changes are being made to your Connecticut income tax withholding, attach supporting documentation such as W-2s, W-2Cs, W-2Gs, or 1099s.

Interest

Interest at the rate of 1% (.01) per month or fraction of a month will continue to accrue from the original due date until the tax is paid in full. A month is measured from the 16th day of the first month to the 15th day of the next month. Any fraction of a month is considered a whole month.

Schedule 1 - Modifications to Federal Adjusted Gross Income (Complete Only if Changed)

Enter the corrected amounts (including any amounts that were previously correct on your original return). Enter all amounts as positive numbers. See instructions for **Form CT-1040** or **Form CT-1040NR/PY**.

Line 31 - Interest on State and Local Government Obligations Other Than Connecticut

Enter the total amount of interest income derived from state and municipal government obligations (other than obligations of the State of Connecticut or its municipalities) which is not taxed for federal income tax purposes. Do not enter interest income derived from government obligations of Puerto Rico, Guam, American Samoa, or U.S. Virgin Islands.

Line 32 - Exempt-Interest Dividends From a Mutual Fund Derived From State or Municipal Government Obligations Other Than Connecticut

Enter the total amount of exempt-interest dividends received from a mutual fund that are derived from state and municipal government obligations, other than obligations of the State of Connecticut or its municipalities. If the exempt-interest dividends are derived from obligations of Connecticut and other states, enter only the percentage derived from non-Connecticut obligations. Do not enter exempt-interest dividends derived from government obligations of Puerto Rico, Guam, American Samoa, or U.S. Virgin Islands. Line 33 and Line 44 - Shareholder's Pro Rata Share of S Corporation Nonseparately Computed Income or Loss (This modification is only for shareholders of an S corporation that was subject to the Connecticut corporation business tax for its taxable year beginning during 2000 and the S corporation's taxable year for federal income tax purposes is other than the calendar year.)

S corporations are no longer subject to the Connecticut corporation business tax for taxable years beginning on or after January 1, 2001. Therefore, shareholders of such corporations are no longer required to make a modification in computing Connecticut adjusted gross income.

However, if you are a shareholder of an S corporation that is subject to the Connecticut corporation business tax for the 2000 taxable year and the S corporation's taxable year for federal income tax purposes is other than the calendar year, multiply 30% of your pro rata share of the S corporation's nonseparately computed income or loss by the S corporation's Connecticut corporation business tax apportionment percentage. If the amount is related to a loss, enter it on Line 33. If the amount is related to income, enter it on Line 44. Your pro rata share of the S corporation's nonseparately computed income or loss will be reported on federal Form 1120S, Schedule K-1. This form and the Connecticut corporation business tax apportionment percentage are furnished to you by the S corporation.

If any federal limitations apply, add back only 30% of the net loss included on federal Schedule E, multiplied by the S corporation's Connecticut corporation business tax apportionment percentage. If you have deductible losses from a prior year or other adjustments, subtract only 30% of the net income included on federal Schedule E, multiplied by the S corporation's Connecticut corporation business tax apportionment percentage.

Line 34 - Taxable Amount of Lump-Sum Distributions From Qualified Plans Not Included in Federal AGI

If you filed federal Form 4972, Tax On Lump-Sum Distributions, with your federal Form 1040 to compute the tax on any part of a distribution from a gualified plan, enter on Line 34 that part of the distribution. Do not enter any part of the distribution reported on federal Form 1040A, Line 12a; federal Form 1040, Line 16a; or federal Form 1040, Schedule D.

Line 35 and Line 45 - Beneficiary's Share of **Connecticut Fiduciary Adjustment**

If you have any income from an estate or trust, your share of any Connecticut modifications (that is, your share of the Connecticut fiduciary adjustment) that apply to such income will be shown on Form CT-1041, Connecticut Income Tax

Return for Trusts and Estates, Schedule B, Column 5. Your share of these modifications should be provided to you by the fiduciary. If your share of these modifications is an amount greater than zero, enter the amount on Line 35. If the amount is less than zero, enter on Line 45.

If you are a beneficiary of more than one trust or estate, enter the net amount of all such modifications, if greater than zero, on Line 35. If the net amount is less than zero, enter on Line 45.

Line 36 - Loss on Sale of Connecticut State and Local **Government Bonds**

Enter the total losses from the sale or exchange of notes, bonds, or other obligations of the State of Connecticut or its municipalities used in determining gain (loss) for federal income tax purposes, whether or not the entire loss is used in computing federal adjusted gross income.

Line 37 and Line 47 - Other

See instructions for Form CT-1040 or Form CT-1040NR/PY for information.

Line 39 - Interest on United States Government Obligations

Enter the total amount of interest income (to the extent includible in federal adjusted gross income) derived from U.S. government obligations, which federal law prohibits states from taxing (for example, U.S. government bonds such as Savings Bonds Series EE and Series HH, U.S. Treasury bills and notes).

For Series EE U.S. Savings Bonds, you may include only the amount of interest subject to federal income tax after exclusion of the amounts reported on federal Form 8815. In general, you will report the net taxable amount on federal Form 1040, Schedule B or federal Form 1040A, Schedule 1.

Do not enter the amount of interest income derived from Federal National Mortgage Association (Fannie Mae) bonds, Government National Mortgage Association (Ginnie Mae) bonds, and Federal Home Loan Mortgage Corporation (Freddie Mac) securities. Federal law does not prohibit states from taxing interest income derived from these obligations, and this interest income is taxable for Connecticut income tax purposes. Do not enter the amount of interest paid on any federal income tax refund.

Line 40 - Exempt Dividends From Certain Qualifying **Mutual Funds Derived From U.S. Government Obligations**

Enter the total amount of exempt dividends received from a qualifying mutual fund that are derived from U.S. government obligations. A mutual fund is a qualifying fund if, at the close of EACH quarter of its taxable year, at least 50% of the value of its assets consists of U.S. government obligations. The

1.	Residents: Enter the amount from 2001 Form CT-1040X, Line 5, Column C. Nonresidents and Part-Year Residents: Enter the amount from 2001 Form CT-1040X, Line 7, Column C.	1.		
2.	Enter Personal Exemption (See TABLE A, Page 6)	2.		
3.	Connecticut Taxable Income (Subtract Line 2 from Line 1. If less than zero, enter "0.")	3.		
4.	Enter Connecticut Income Tax (See TABLE B, Page 6)	4.		
5.	Enter Decimal Amount (See TABLE C, Page 6. If zero, enter "0.")	5.	•	
6.	Multiply the amount on Line 4 by the decimal amount on Line 5.	6.		
7.	CONNECTICUT INCOME TAX (Subtract Line 6 from Line 4) Residents: Enter this amount on 2001 Form CT-1040X, Line 10, Column C. Nonresidents and Part-Year Residents: Enter this amount on Form CT-1040X, Line 8, Column C.	7.		

2001 TAX CALCULATION SCHEDULE

percentage of dividends that are exempt dividends should be reported to you by the mutual fund.

Do not enter the amount of dividend income derived from Federal National Mortgage Association (Fannie Mae) bonds, Government National Mortgage Association (Ginnie Mae) bonds, and Federal Home Loan Mortgage Corporation (Freddie Mac) securities. Federal law does not prohibit states from taxing income derived from these obligations, and this income is taxable for Connecticut income tax purposes.

Line 41 - Social Security Benefit Adjustment

If your filing status is Single or Married Filing Separately and the amount reported on Form CT-1040X, Line 1, Column C is less than \$50,000; or Married Filing Jointly or Head of Household and the amount reported on Form CT-1040X, Line 1, Column C is less that \$60,000, enter on Line 41 the amount of federally taxable Social Security benefits from 2001 federal Form 1040, Line 20b or federal Form 1040A, Line 14b. If your federal adjusted gross income is above the threshold for your filing status, and you used the worksheets contained in the instructions to federal Form 1040A or federal Form 1040 to calculate the amount of taxable Social Security benefits. complete the Social Security Benefit Adjustment Worksheet below and enter the amount from Line F on Line 41. If you did not use these worksheets, but instead used worksheets contained in federal Publication 590 or federal Publication 915, see Announcement 2001(4), Taxability of Social Security Benefits for Connecticut Income Tax Purposes.

Line 42 - Refunds of State and Local Income Taxes

Enter the amount of taxable refunds of state and local income taxes reported on Line 10 of your federal Form 1040. If Line 10 of your federal Form 1040 is blank, or if you filed federal Forms 1040A, 1040EZ, or telefiled your federal return, enter "0."

Line 43 - Tier 1 and Tier 2 Railroad Retirement Benefits and Supplemental Annuities

If you received Tier 1 or Tier 2, or both, railroad retirement benefits and supplemental annuities during 2001, you may deduct the

amount included in your federal adjusted gross income. Enter on Line 43 the amount of benefits reported on federal Form 1040, Line 16b or Line 20b, or federal Form 1040A, Line 12b or Line 14b. Enter the amount of railroad unemployment benefits, including sickness benefits paid in lieu of unemployment benefits, to the extent included in your federal adjusted gross income.

Line 46 - Gain on Sale of Connecticut State and Local Government Bonds

Enter the total of all gains from the sale or exchange of notes, bonds, or other obligations of the State of Connecticut or its municipalities used in determining gain (loss) for federal income tax purposes.

For Further Information

Please call the Department of Revenue Services during business hours, 8:00 a.m. to 5:00 p.m., Monday through Friday:

- 1-800-382-9463 (toll-free within Connecticut), or
- 860-297-5962 (from anywhere).

TTY, TDD, and Text Telephone users only may transmit inquiries 24 hours a day by calling 860-297-4911.

Forms and Publications

Forms and publications are available all day, seven days a week:

- Internet: preview and download forms and publications from the DRS Web site: www.drs.state.ct.us
- DRS TAX-FAX: call 860-297-5698 from the handset attached to your fax machine and select from the menu
- Telephone: Call 860-297-4753 (from anywhere), or 1-800-382-9463 (toll-free within Connecticut) and select Option 2 from a touch-tone phone

LINE 41 - SOCIAL SECURITY BENEFIT ADJUSTMENT WORKSHEET See instructions above to determine if you must complete this worksheet.		
A. Enter the amount reported on your 2001 federal Social Security Benefits Worksheet, Line 1. (If Line A is zero or less, stop here and enter "0" on Line 41. Otherwise, go to Line B.)	А.	
B. Enter the amount reported on your 2001 federal Social Security Benefits Worksheet, Line 9. (If Line B is zero or less, stop here and enter "0" on Line 41. Otherwise, go to Line C.)	В.	
C. Enter the lesser of Line A or Line B.	C.	
D. Multiply Line C by 25% (.25).	D.	
E. Taxable amount of Social Security benefits reported on your 2001 federal Social Security Benefits Worksheet, Line 18.	E.	
F. Social Security Benefit Adjustment - Subtract Line D from Line E. Enter the amount here and on Form CT-1040X, <i>Schedule 1</i> , Line 41. (If Line D is greater than or equal to Line E, enter "0.")	F.	

(Rev. 12/01)

Form CT-1040X

AMENDED CONNECTICUT INCOME TAX RETURN FOR INDIVIDUALS

2001

For the year	January 1 - December 31, 2001, or other taxable year \blacktriangleright beginning _	, 2001,	ending	,					
	Your First Name and Middle Initial Last Name		Social Security	Number					
			• •						
Please	If a JOINT Return, Spouse's First Name and Middle Initial Last Name		Spouse's Social	Security Number					
Print			· i						
or Turne	Home Address (number and street), Apartment Number, PO Box Your Telephone Number								
Туре			()						
	City, Town, or Post Office State	ZIP Code	DEPARTMENT USE						
			_	- 20					
Filing Status	: On original return: Control Single Control Married filing jointly/qualify Control Married filing jointly/qualify	ing widow(er)		► Head of household					
	On this return: ► Single ► Married filing jointly/qualify	- · · B		► Head of household					
	ending your return as a result of federal or another state's changes?	· / -		NO					
,	r the date of federal change / / OR enter the dat ittach a copy of the IRS audit results, federal Form 1040X, the other state	te of other state's change e's audit results or amenge		orting documentation					
	e space below the line number for each item you are changin schedules for items changed. Write your name and Social S	• •	•	Attach supporting					
	sonearies for hemo changea. White your hame and coolar e								
			B. Natakara in an	0.0					
		A. Original amount or as previously adjusted	B. Net change increase or (decrease)	C. Correct amount					
	1. Federal Adjusted Gross Income (from federal Form 1040,								
	Line 33; Form 1040A, Line 19; Form 1040EZ, Line 4; or								
	federal TeleFile Tax Record, Line I)								
Income	 Additions, if any (If changed, see instructions)								
	4. Subtractions, if any (If changed, see instructions)								
Residents	5. Connecticut Adjusted Gross Income (Subtract Line 4 from Line 3) 5 s go to Line 10; Nonresidents and Part-Year Residents go to Line 6								
	6. Enter your income from Connecticut sources from								
Nonresidents	Schedule CT-SI; (If less than or equal to zero, enter "0.") 6			▶					
and	7. Enter the greater of Line 5 or Line 6 (If zero, go to Line 10								
Part-Year	and enter "0.")								
Residents	 8. Income Tax (From Tax Calculation Schedule, <i>see instructions</i>)8 9. Divide Line 6 by Line 5 (If Line 6 is equal to or greater than 		777777777777777777777777777777777777777						
Only	Line 5, enter 1.0000.)	•		▶ •					
	10. Income Tax (See instructions)			▶					
	11. Credit for income taxes paid to qualifying jurisdictions (If changed,								
	see instructions) Residents and Part-Year Residents only 11								
	12. Subtract Line 11 from Line 10 12								
	13. Connecticut Alternative Minimum Tax (from Form CT-6251) 13								
Тах	14. Add Line 12 and Line 13								
	 Credit for property tax paid on your primary residence and/or motor vehicle. Residents only (See instructions)								
	16. Subtract Line 15 from Line 14 (If less than or equal to zero, enter "0.") 16			►					
	17. Adjusted Net Connecticut Minimum Tax Credit (from Form CT-8801) 17			►					
	18. Connecticut Income Tax (Subtract Line 17 from Line 16)			•					
	19. Individual Use Tax (If changed, see instructions)			▶					
	20. Total Tax (Add Line 18 and Line 19)								
	21. Connecticut tax withheld (If changed, see instructions)			•					
	22. All 2001 estimated Connecticut income tax payments (including any								
	overpayments applied from a prior year) and extension payments 22								
Payments	 Amounts paid with original return, plus additional tax paid after it was filed								
	24. Total Payments (Add Lines 21, 22, and 23)								
	25. Overpayment, if any, as shown on original return (or as previously a	diusted)	25						
	26. Subtract Line 25 from Line 24	• •							
D () 1	27. If Line 26, Column C, is greater than Line 20, Column C, enter the		REFUND 27						
	28. If Line 20, Column C, is greater than Line 26, Column C, enter the	•							
Amount	29. Interest (Multiply Line 28 by number of months or fraction thereof, f	•							
Tou Owe	30. Amount vou owe with this return (Add Line 28. Column C. and Lin								

ATTACH A COPY OF ALL APPLICABLE SCHEDULES AND FORMS TO THIS RETURN SEE MAILING INSTRUCTIONS ON REVERSE – TAXPAYERS MUST SIGN DECLARATION ON REVERSE

SCHEDULE 1 MODIFICATIONS TO FEDERAL ADJUSTED GROSS INCOME (Enter all amounts as positive numbers)

Additions to Federal	31.	Interest on state and local government obligations other than Connecticut	31	
	32. Exempt-interest dividends from a mutual fund derived from state or municipal government obligations other than Connecticut 32			
Adjusted	33.	Shareholder's pro rata share of S corporation nonseparately computed loss (See instructions, Page 3)	33	
Gross Income	34.	Taxable amount of lump-sum distributions from qualified plans not included in federal adjusted gross income	34	
(See instructions,	35.	Beneficiary's share of Connecticut fiduciary adjustment (Enter only if greater than zero)	35	
Page 2)	36.	Loss on sale of Connecticut state and local government bonds	36	
	37.	Other - specify	37	
	38.	TOTAL ADDITIONS (Add Lines 31 through 37); Enter here and on Line 2, Column C, on the front of this form.	38	
	39	Interest on United States government obligations	39	
	40.	Exempt dividends from certain qualifying mutual funds derived from United States government obligations	40	
Subtractions	41.	Social Security benefit adjustment (See Social Security Benefit Adjustment Worksheet, Page 4)	41	
From Federal	42.	Refunds of state and local income taxes	42	
Adjusted	43	Tier 1 and Tier 2 railroad retirement benefits and supplemental annuities	43	
Gross Income	44.	Shareholder's pro rata share of S corporation nonseparately computed income (See instructions, Page 3)	44	
(See instructions, Page 2)	45.	Beneficiary's share of Connecticut fiduciary adjustment (Enter only if less than zero)	45	
	46.	Gain on sale of Connecticut state and local government bonds	46	
	47.	Other - specify (Do not include out-of-state income)	47	
	48.	TOTAL SUBTRACTIONS (Add Lines 39 through 47); Enter here and on Line 4, Column C, on the front of this form.	48	

SCHEDULE 2 CREDIT FOR INCOME TAXES PAID TO QUALIFYING JURISDICTIONS (See instructions for Form CT-1040 or Form CT-1040NR/PY)

49

49. MODIFIED CONNECTICUT ADJUSTED GROSS INCOME	
--	--

					COLUMN B		
of your return filed with the	FOR EACH COLUMN, ENTER THE FOLLOWING:	Name	Code		Name	Code	
	50. Enter qualifying jurisdiction's name and two-letter code	50					
	51. Non-Connecticut income included on Line 49 and reported on a qualifying jurisdiction's income tax return (from <i>Schedule 2 Worksheet</i>)	51					
	52. Divide Line 51 by Line 49 (may not exceed 1.0000) 52		•	•		•	
jurisdiction(s) or your credit	53. Income tax liability (Subtract Line 15, Column C, from Line 10, Column C)	53					
	54. Multiply Line 52 by Line 53	54					
disallowed.	55. Income tax paid to a qualifying jurisdiction	55					
	56. Enter the lesser of Line 54 or Line 55	56					
	57. TOTAL CREDIT (Add Line 56, all columns) Enter here and on Line 11, Column C, on the front of this form.	57					
	(Commentions Desidents Only) OPEDIT FOR PROPERTY TAYES DAID			-01			

SCHEDULE 3 (Connecticut Residents Only) - CREDIT FOR PROPERTY TAXES PAID ON YOUR PRIMARY RESIDENCE AND/OR MOTOR VEHICLE - Failure to complete this schedule could result in the disallowance of this credit.

		COLUMN A	COLUMN B	COLUMN C	COLUMN D		COLUMN E	
QUALIFYING PROPERTY		NAME OF CONNECTICUT TAX TOWN OR DISTRICT	DESCRIPTION OF PROPERTY If primary residence, enter street address If motor vehicle, enter year, make, and model	LIST OR BILL NUMBER (if available)	DATE(S) PAID (Enter date(s) you paid property tax.)		AMOUNT PAID (Enter amount o property tax paid	
PRIMARY RESIDENCE						58		
AUTO 1						59		
Married Filing Jointly Only - AUTO 2				60				
	61.	TOTAL PROPER	RTY TAX PAID (Add all amounts for Column E)			61		
Property	Property 62. MAXIMUM PROPERTY TAX CREDIT ALLOWED							00
Tax Credit	63.	Enter the Lesser	63					
Calculation	64.	Limitation - Ent	64					
65. Subtract Line 64 from Line 63. Enter here and on Line 15, Column C, on the front of this form.								
				84 6 11	TO: Dementment	- 4 D	O	

Make your check or money order payable to:	Commissioner of Revenue Services	MAIL TO:	Department of Revenue Services PO Box 2978
Write your Social Security Number(s) and "200	1 Form CT-1040X" on your check or money order.		Hartford CT 06104-2978

I declare under penalty of law that I have examined this return (including any accompanying schedules and statements) and, to the best of my knowledge and belief, it is true, complete, and correct. I understand that the penalty for willfully delivering a false return to DRS is a fine of not more than \$5,000, or imprisonment for not more than five years, or both. The declaration of a paid preparer other than the taxpayer is based on all information of which the preparer has any knowledge.

Sign	Your Signature	Date	Spouse's Signature (if joint return)	Date
Here				
Keep a	Paid Preparer's Signature	Date	Telephone Number	Preparer's SSN or PTIN
copy for			()	
your	Firm's Name, Address, and ZIP Code			FEIN
records.				

Schedule 3 - (Connecticut Residents Only) Credit for Property Taxes Paid on Your Primary Residence and/or Motor Vehicle (Complete Only if Changed)

Enter the corrected amounts (including any amounts that were previously correct on your original return). The credit is for property taxes paid during 2001 to a Connecticut political subdivision on a primary residence and/or a privately owned or leased motor vehicle. If you entered "0" on **Form CT-1040X**, Line 14, Column C, **DO NOT** complete this schedule. See **Informational Publication 2001(25)**, *Q & A: Income Tax Credit* for Property Taxes Paid to a Connecticut Political Subdivision.

Which Property Tax Bills Qualify?

You may take credit against your 2001 Connecticut income tax liability for property tax payments that you made on your primary residence and/or privately owned or leased motor vehicle to a Connecticut political subdivision. Generally, property tax bills that were due and paid during 2001 qualify for this credit. This includes any installment payments that you made during 2001 that were due in 2001 and any installments that you prepaid during 2001 that were due in 2002. Supplemental property tax bills that were due during 2001 or 2002 also qualify if paid during 2001. However, the late payment of any property tax bills or the payment of any interest, fees, or charges related to the property tax bill do not qualify for the credit.

A husband and wife who file a joint Connecticut income tax return may consider property tax bills for which the husband or wife, or both, are liable.

You may take credit for a leased motor vehicle if you had a written lease agreement for a term of more than one year and the property tax became due and was paid during 2001 (either by the leasing company or by you). Refer to your January 2002 billing statement from the leasing company in order to determine the amount of property taxes that may be eligible for the credit. Your statement will either indicate the amount of property taxes paid on your leased motor vehicle or provide you with a toll-free number that you may call to obtain the necessary information. If you do not receive a billing statement in January 2002, contact your leasing company for the appropriate property tax information.

LINE 64 - PROPERTY TAX CREDIT LIMITATION WORKSHEET (Connecticut Residents ONLY)

Enter the amount from **Form CT-1040X**, *Schedule 3*, Line 63, on Line 65 and **do not** complete this worksheet if your filing status is:

- Single and your Connecticut AGI is \$54,500, or less;
- Married Filing Jointly and your Connecticut AGI is \$100,500, or less;
- Married Filing Separately and your Connecticut AGI is \$50,250, or less; or
- Head of Household and your Connecticut AGI is \$78,500, or less.

Otherwise, complete this worksheet and enter the amount from Line 5 on **Form CT-1040X**, *Schedule 3*, Line 64.

1. Enter the amount reported on Form CT-1040X, Schedule 3, Line 63	1.		
2. Credit allowed (not subject to limitation)	2.	100.	.00
3. Subtract Line 2 from Line 1	3.		
4. Enter the decimal amount from the <i>Property</i> <i>Tax Credit Limitation Table</i> exactly as it appears in the chart at right. (If zero, stop here, your credit is not limited.)	4.	•	
 Multiply Line 3 by Line 4. Enter the result here and on Form CT-1040X, Schedule 3, Line 64. 	5.		

Maximum Credit Allowed

- 5 -

The **maximum** credit allowed (on your primary residence and/or motor vehicle) is **\$500** per return, regardless of filing status. If you paid more than \$100 in property tax you may be subject to a limitation based on your Connecticut Adjusted Gross Income (Connecticut AGI).

This credit cannot exceed the amount of qualifying property taxes paid or the amount of tax entered on **Form CT-1040X**, Line 14, Column C. To be allowed to take this credit, you **must** complete *Schedule 3*, in its entirety.

Motor Vehicle Credit Restrictions

The number of motor vehicles eligible for this credit depends on your filing status as shown on the front of your Connecticut income tax return. Individuals whose filing status is *Single, Married Filing Separately*, or *Head of Household* is limited to the property tax paid on **one** motor vehicle, even if the individual sells a motor vehicle and purchases a replacement motor vehicle during the taxable year. Individuals whose filing status is *Married Filing Jointly* are limited to the property taxes paid on **two** motor vehicles.

Schedule 3 Instructions

Line 58 - Primary Residence

Enter the total amount of property tax paid on your primary residence.

Line 59 - Auto 1

Enter the total amount of property tax paid on your motor vehicle.

Line 60 - Married Filing Jointly Only - Auto 2

Enter the total amount of property tax paid on your second motor vehicle.

Line 64 - Limitation

Enter "0" on Line 64 and go to Line 65 if your filing status is Single and your Connecticut AGI is \$54,500 or less; Married Filing Jointly and your Connecticut AGI is \$100,500 or less; Married Filing Separately and your Connecticut AGI is \$50,250 or less; or Head of Household and your Connecticut AGI is \$78,500 or less. Otherwise, you must complete the *Property Tax Credit Limitation Worksheet* below.

PROPERTY TAX CREDIT LIMITATION TABLE Use your filing status shown on Form CT-1040X and your Connecticut AGI - Form CT-1040X, Line 5, Column C.

	Single		Marr	ied Filing Jo	ointly
Connecti	cut AGI is:		Connecti	cut AGI is:	
More	Less Than	Decimal	More	Less Than	Decimal
<u>Than</u>	<u>or Equal to</u>	<u>Amount</u>	<u>Than</u>	<u>or Equal to</u>	<u>Amount</u>
\$ 0	\$ 54,500	0	\$ 0	\$100,500	0
\$ 54,500	\$ 64,500	.10	\$100,500	\$110,500	.10
\$ 64,500	\$ 74,500	.20	\$110,500	\$120,500	.20
\$ 74,500	\$ 84,500	.30	\$120,500	\$130,500	.30
\$ 84,500	\$ 94,500	.40	\$130,500	\$140,500	.40
\$ 94,500	\$104,500	.50	\$140,500	\$150,500	.50
\$104,500	\$114,500	.60	\$150,500	\$160,500	.60
\$114,500	\$124,500	.70	\$160,500	\$170,500	.70
\$124,500	\$134,500	.80	\$170,500	\$180,500	.80
\$134,500	\$144,500	.90	\$180,500	\$190,500	.90
\$144,500	and up	1.00	\$190,500	and up	1.00

Married Filing Separately

Head of Household

Connecti	cut AGI is:		Connecti	cut AGI is:	
More	Less Than	Decimal	More	Less Than	Decimal
<u>Than</u>	<u>or Equal to</u>	Amount	<u>Than</u>	<u>or Equal to</u>	Amount
\$ 0	\$ 50,250	0	\$ 0	\$ 78,500	0
\$ 50,250	\$ 55,250	.10	\$ 78,500	\$ 88,500	.10
\$ 55,250	\$ 60,250	.20	\$ 88,500	\$ 98,500	.20
\$ 60,250	\$ 65,250	.30	\$ 98,500	\$108,500	.30
\$ 65,250	\$ 70,250	.40	\$108,500	\$118,500	.40
\$ 70,250	\$ 75,250	.50	\$118,500	\$128,500	.50
\$ 75,250	\$ 80,250	.60	\$128,500	\$138,500	.60
\$ 80,250	\$ 85,250	.70	\$138,500	\$148,500	.70
\$ 85,250	\$ 90,250	.80	\$148,500	\$158,500	.80
\$ 90,250	\$ 95,250	.90	\$158,500	\$168,500	.90
\$ 95,250	and up	1.00	\$168,500	and up	1.00

TABLE A - EXEMPTIONS FOR 2001 TAXABLE YEAR

Use your filing status shown on the front of Form CT-1040X and your CONNECTICUT AGI (From Tax Calculation Schedule, Line 1) to determine your exemption.

Single		Married Filing Jointly/Qualified Widow(er)			Married Filing Separately			Head of Household			
CONNEC ⁻	TICUT AGI		CONNEC.	TICUT AGI		CONNECT	TICUT AGI		CONNECT	TICUT AGI	
More Than	Less Than Or Equal To	EXEMPTION	More Than	Less Than Or Equal To	EXEMPTION	More Than	Less Than Or Equal To	EXEMPTION	More Than	Less Than Or Equal To	EXEMPTION
\$ 0 \$25,000 \$26,000 \$27,000 \$29,000 \$30,000 \$31,000 \$33,000 \$33,000 \$34,000 \$35,000 \$36,000 \$37,000	\$25,000 \$26,000 \$27,000 \$28,000 \$30,000 \$31,000 \$32,000 \$33,000 \$34,000 \$35,000 \$36,000 \$37,000 and up	\$12,500 \$10,500 \$9,500 \$8,500 \$7,500 \$6,500 \$5,500 \$4,500 \$3,500 \$2,500 \$1,500 \$00 \$00 \$00 \$00 \$00 \$00 \$00 \$00 \$00	\$ 0 \$48,000 \$50,000 \$51,000 \$52,000 \$53,000 \$55,000 \$55,000 \$57,000 \$57,000 \$57,000 \$59,000 \$60,000 \$61,000 \$62,000 \$63,000 \$66,000 \$66,000 \$66,000 \$66,000 \$66,000 \$66,000 \$66,000 \$66,000 \$66,000 \$66,000 \$66,000 \$67,000 \$64,000 \$67,000 \$66,000 \$66,000 \$66,000 \$66,000 \$66,000 \$67,000 \$66,000 \$66,000 \$66,000 \$66,000 \$66,000 \$66,000 \$66,000 \$66,000 \$66,000 \$66,000 \$66,000 \$66,000 \$66,000 \$66,000 \$67,000 \$66,000 \$67,000 \$66,000 \$67,000 \$60,0000\$60,0000\$60,0000\$60,0000\$60,0000\$60,0000\$60,0000\$60,0000\$60,0000\$60,0000\$60,0000\$60,0000\$60,0000\$60,0000\$60,0000\$60,0000\$60,0000\$60,0000\$60,000\$60,0000\$60,0000\$60,0000\$60,0000\$60,0000\$60,0000\$60,0000\$60,0000\$60	\$48,000 \$50,000 \$51,000 \$53,000 \$54,000 \$55,000 \$56,000 \$56,000 \$57,000 \$60,000 \$61,000 \$62,000 \$63,000 \$64,000 \$64,000 \$65,000 \$66,000 \$66,000 \$67,000 \$67,000 \$67,000 \$67,000 \$67,000 \$67,000 \$61,0000\$61,00	\$24,000 \$23,000 \$22,000 \$21,000 \$19,000 \$18,000 \$17,000 \$16,000 \$14,00	\$ 0 \$24,000 \$26,000 \$27,000 \$28,000 \$30,000 \$30,000 \$32,000 \$33,000 \$33,000 \$33,000 \$35,000	\$24,000 \$25,000 \$26,000 \$27,000 \$28,000 \$30,000 \$31,000 \$32,000 \$33,000 \$34,000 \$35,000 and up	\$12,000 \$10,000 \$9,000 \$7,000 \$6,000 \$5,000 \$4,000 \$3,000 \$2,000 \$1,000 \$0 \$0 \$000 \$1,000 \$000 \$1,000	\$ 0 \$38,000 \$40,000 \$41,000 \$42,000 \$44,000 \$44,000 \$44,000 \$46,000 \$47,000 \$47,000 \$47,000 \$47,000 \$50,000 \$51,000 \$52,000 \$55,000 \$56,000	\$38,000 \$40,000 \$41,000 \$42,000 \$44,000 \$44,000 \$45,000 \$47,000 \$47,000 \$48,000 \$50,000 \$50,000 \$51,000 \$52,000 \$53,000 \$55,000 \$55,000 \$55,000 and up	\$19,000 \$18,000 \$17,000 \$15,000 \$14,000 \$13,000 \$12,000 \$11,000 \$11,000 \$11,000 \$11,000 \$11,000 \$11,000 \$5,0000\$5,000

TABLE B - CONNECTICUT INCOME TAX FOR 2001 TAXABLE YEAR

Use your filing status shown on the front of Form CT-1040X.

Single/Married Filing Separately	Married Filing Jointly/Qualifying Widow(er)	Head of Household
If the amount on Line 3 of the Tax Calculation Schedule is:	If the amount on Line 3 of the Tax Calculation Schedule is:	If the amount on Line 3 of the Tax Calculation Schedule is:
Less than or equal to \$10,000, multiply by .03.	Less than or equal to \$20,000, multiply by .03.	Less than or equal to \$16,000, multiply by .03.
More than \$10,000, multiply the excess over \$10,000 by .045 and add \$300.00.	More than \$20,000, multiply the excess over \$20,000 by .045 and add \$600.00.	More than \$16,000, multiply the excess over \$16,000 by .045 and add \$480.00.
EXAMPLE: If the amount on Line 3 is \$13,000 enter \$435.00 on Line 4. \$13,000 - \$10,000 = \$3,000 \$3,000 x .045 = \$135.00 \$135.00 + \$300.00 = \$435.00	EXAMPLE: If the amount on Line 3 is \$22,500 enter \$712.50 on Line 4. \$22,500 - \$20,000 = \$2,500 \$2,500 x .045 = \$112.50 \$112.50 + \$600.00 = \$712.50	EXAMPLE: If the amount on Line 3 is \$20,000 enter \$660.00 on Line 4. \$20,000 - \$16,000 = \$4,000 \$4,000 x .045 = \$180.00 \$180.00 + \$480.00 = \$660.00

TABLE C - PERSONAL TAX CREDITS FOR 2001 TAXABLE YEAR

Use your filing status shown on the front of Form CT-1040X and your CONNECTICUT AGI (From Tax Calculation Schedule, Line 1) to determine your decimal amount.

Single			Married Filing Jointly/Qualified Widow(er)			Married Filing Separately			Head of Household		
CONNECT	CONNECTICUT AGI DECIMAL		CONNECTICUT AGI		TICUT AGI DECIMAL		FICUT AGI	DECIMAL	CONNEC	TICUT AGI	DECIMAL
More Than	Less Than Or Equal To	AMOUNT	More Than	Less Than Or Equal To	AMOUNT	More Than	Less Than Or Equal To	AMOUNT	More Than	Less Than Or Equal To	AMOUNT
\$12,500	\$15,600	.75	\$24,000	\$30,000	.75	\$12,000	\$15,000	.75	\$19,000	\$24,000	.75
\$15,600	\$16,100	.70	\$30,000	\$30,500	.70	\$15,000	\$15,500	.70	\$24,000	\$24,500	.70
\$16,100	\$16,600	.65	\$30,500	\$31,000	.65	\$15,500	\$16,000	.65	\$24,500	\$25,000	.65
\$16,600	\$17,100	.60	\$31,000	\$31,500	.60	\$16,000	\$16,500	.60	\$25,000	\$25,500	.60
\$17,100	\$17,600	.55	\$31,500	\$32,000	.55	\$16,500	\$17,000	.55	\$25,500	\$26,000	.55
\$17,600	\$18,100	.50	\$32,000	\$32,500	.50	\$17,000	\$17,500	.50	\$26,000	\$26,500	.50
\$18,100	\$18,600	.45	\$32,500	\$33,000	.45	\$17,500	\$18,000	.45	\$26,500	\$27,000	.45
\$18,600	\$19,100	.40	\$33,000	\$33,500	.40	\$18,000	\$18,500	.40	\$27,000	\$27,500	.40
\$19,100	\$20,800	.35	\$33,500	\$40,000	.35	\$18,500	\$20,000	.35	\$27,500	\$34,000	.35
\$20,800	\$21,300	.30	\$40,000	\$40,500	.30	\$20,000	\$20,500	.30	\$34,000	\$34,500	.30
\$21,300	\$21,800	.25	\$40,500	\$41,000	.25	\$20,500	\$21,000	.25	\$34,500	\$35,000	.25
\$21,800	\$22,300	.20	\$41,000	\$41,500	.20	\$21,000	\$21,500	.20	\$35,000	\$35,500	.20
\$22,300	\$26,000	.15	\$41,500	\$50,000	.15	\$21,500	\$25,000	.15	\$35,500	\$44,000	.15
\$26,000	\$26,500	.14	\$50,000	\$50,500	.14	\$25,000	\$25,500	.14	\$44,000	\$44,500	.14
\$26,500	\$27,000	.13	\$50,500	\$51,000	.13	\$25,500	\$26,000	.13	\$44,500	\$45,000	.13
\$27,000	\$27,500	.12	\$51,000	\$51,500	.12	\$26,000	\$26,500	.12	\$45,000	\$45,500	.12
\$27,500	\$28,000	.11	\$51,500	\$52,000	.11	\$26,500	\$27,000	.11	\$45,500	\$46,000	.11
\$28,000	\$50,000	.10	\$52,000	\$96,000	.10	\$27,000	\$48,000	.10	\$46,000	\$74,000	.10
\$50,000	\$50,500	.09	\$96,000	\$96,500	.09	\$48,000	\$48,500	.09	\$74,000	\$74,500	.09
\$50,500	\$51,000	.08	\$96,500	\$97,000	.08	\$48,500	\$49,000	.08	\$74,500	\$75,000	.08
\$51,000	\$51,500	.07	\$97,000	\$97,500	.07	\$49,000	\$49,500	.07	\$75,000	\$75,500	.07
\$51,500	\$52,000	.06	\$97,500	\$98,000	.06	\$49,500	\$50,000	.06	\$75,500	\$76,000	.06
\$52,000	\$52,500	.05	\$98,000	\$98,500	.05	\$50,000	\$50,500	.05	\$76,000	\$76,500	.05
\$52,500	\$53,000	.04	\$98,500	\$99,000	.04	\$50,500	\$51,000	.04	\$76,500	\$77,000	.04
\$53,000	\$53,500	.03	\$99,000	\$99,500	.03	\$51,000	\$51,500	.03	\$77,000	\$77,500	.03
\$53,500	\$54,000	.02	\$99,500	\$100,000	.02	\$51,500	\$52,000	.02	\$77,500	\$78,000	.02
\$54,000	\$54,500	.01	\$100,000	\$100,500	.01	\$52,000	\$52,500	.01	\$78,000	\$78,500	.01
\$54,500	and up	.00	\$100,500	and up	.00	\$52,500	and up	.00	\$78,500	and up	.00

Form CT-1040TCS (Rev. 12/01)

Form CT-1040X

Amended Connecticut Income Tax Return and Instructions

Purpose: Use this form to amend a 2002 Connecticut income tax return for individuals. This form may not be used to amend any other year's return. Do not use this form to amend **Form CT-1041**, **Form CT-1065**, or **Form CT-1120SI**.

If **Form CT-1040X** is filed to have an overpayment of Connecticut income tax refunded or credited, it must be filed before the Connecticut statute of limitations expires. Generally, the Connecticut statute of limitations for refunding or crediting any Connecticut income tax overpayment expires three years

after the due date of the return, but if a timely request for an extension of time to file a return was filed, the statute of limitations expires three years after the extended due date of the return, or three years after the date of filing the return, whichever is earlier. If you were required to file an amended return, but failed to do so, a penalty may be imposed. Interest will also be assessed on any additional Connecticut income tax not paid on or before the due date.

The following circumstances require the filing of Form CT-1040X:

1. The IRS or federal courts change or correct your federal income tax return, and the change or correction results in your Connecticut income tax being overpaid or underpaid.	File Form CT-1040X no later than 90 days after the final determination. If you file Form CT-1040X no later than 90 days after the final determination, any Connecticut income tax overpayment resulting from the final determination will be refunded or credited to you, even if the Connecticut statute of limitations has otherwise expired.
2. You filed a timely amended federal income tax return, and the amendment results in your Connecticut income tax being overpaid or underpaid.	File Form CT-1040X no later than 90 days after the date you filed your timely amended federal return. If you file Form CT-1040X no later than 90 days after the date of filing the timely amended federal income tax return, any Connecticut income tax overpayment resulting from filing the timely amended federal income tax return will be refunded or credited to you, even if the Connecticut statute of limitations has otherwise expired.
3. You claimed a credit for income tax paid to a qualifying jurisdiction on your original income tax return and the tax officials or courts of that qualifying jurisdiction made a change or correction to your income tax return and the change or correction results in your Connecticut income tax being overpaid or underpaid (by increasing or decreasing the amount of your allowable credit).	File Form CT-1040X no later than 90 days after the final determination. If you file Form CT-1040X no later than 90 days after the final determination, any Connecticut income tax overpayment resulting from the final determination will be refunded or credited to you, even if the Connecticut statute of limitations has otherwise expired.
4. You claimed a credit for income tax paid to a qualifying jurisdiction on your original income tax return and you filed a timely amended income tax return with that qualifying jurisdiction, and the amendment results in your Connecticut income tax being overpaid or underpaid (by increasing or decreasing the amount of your allowable credit).	File Form CT-1040X no later than 90 days after the date you filed your amended return with the qualifying jurisdiction. If you file Form CT-1040X no later than 90 days after the final determination, any Connecticut income tax overpayment resulting from the final determination will be refunded or credited to you, even if the Connecticut statute of limitations has otherwise expired.
5. If none of the above circumstances apply, but you made a mistake or omission on your Connecticut income tax return, and the mistake or omission results in your Connecticut income tax being overpaid or underpaid.	File Form CT-1040X no later than three years after the due date of your return, or if you filed a timely request for an extension of time to file, three years after the date of filing the return, or three years after the extended due date, whichever is earlier.

Do not file Form CT-1040X for any of the following reasons:

- To have an overpayment refunded instead of applied to next year's estimated tax or to change contributions made to designated contributions. The elections that you made on your original return cannot be changed by filing Form CT-1040X.
- To amend your Connecticut income tax return for an earlier year in order to claim a credit for income tax paid on income which was included in your Connecticut adjusted gross income for that year and which you repaid in a later taxable year. File **Schedule CT-1040CRC**, *Claim of Right Credit*, with your Connecticut income tax return for the later taxable year.

Financial Disability: If you are financially disabled, as defined in I.R.C. §6511(h)(2), the time for having an overpayment of Connecticut income tax refunded or credited to you is extended for as long as you are financially disabled. You are considered financially disabled if you are unable to manage your own affairs by reason of a medically determinable physical or mental impairment that has lasted or can be expected to last for a continuous period of not less than 12 months. You are not considered financially disabled during any period that your spouse or any other person is authorized to act on your behalf in financial matters.

Instructions for *Schedule 2 - Credit for Income Taxes Paid to Qualifying Jurisdictions,* are included in the instructions for **Form CT-1040 RPP**.

Steps to Completing Form CT-1040X

Step 1 - Refer to your original return and identify all changes that need to be made.

Step 2 - Find corresponding line items on **Form CT-1040X.** Line numbers on **Form CT-1040X** may be different from the line numbers on your original return.

Step 3 - Complete *Schedules 1, 2,* and *3.* Enter the corrected amounts for each line. If you are not making corrections, enter the amounts reported on your original return.

Step 4 - Use Column A to enter the amounts shown on your original or previously adjusted return. Line numbers on **Form CT-1040X** may be different from the line numbers on your original return. For example, if you telefiled your Connecticut income tax return, add the amounts reported on **Connecticut Telefile Tax Return**, Line 11 and Line 12, and subtract the amount reported on Line 9 from the total. Enter the result on **Form CT-1040X**, Line 10, Column A.

Step 5 - Use Column B to enter the net increase or decrease for each line that you are changing.

Step 6 - Explain each change in the space provided on the front of **Form CT-1040X.**

Step 7 - Use Column C to report the corrected amounts for each line. If there is no change, enter the amount from Column A in Column C.

Form CT-1040X Instructions

Filing Status

Generally, your filing status must match your federal income tax filing status for the year. However, when one spouse is a **Connecticut resident** or a **nonresident** and the other spouse is a **part-year resident**, **each** spouse who is required to file a Connecticut income tax return **must** file as "*married filing separately*." When one spouse is a **Connecticut resident** and the other is a **nonresident**, each spouse who is required to file a Connecticut income tax return **must** file as "*married filing separately*," **unless** they file jointly for federal income tax purposes, **and** they elect to be treated as if both were Connecticut residents for the entire taxable year. See *Special Rules for Married Individuals*, in the instructions to **Form CT-1040EZ**, **Form CT-1040**, or **Form CT-1040NR/PY**. Line 2 and Line 4 - Enter the amount from *Schedule 1*, Line 38 on Line 2, Column C and the amount from *Schedule 1*, Line 48 on Line 4, Column C.

Lines 6 through 9 - Nonresidents and Part-Year Residents Only: Refer to your previously filed Form CT-1040NR/PY when completing this section. Attach a copy of your corrected Schedule CT-SI, Nonresident or Part-Year Resident Schedule of Income from Connecticut Sources.

Part-Year Residents Only: Also attach a copy of your corrected Schedule CT-1040AW, Part-Year Resident Income Allocation.

Line 8 - Calculate the tax on the amount you entered on Line 7, Column C, using the *2002 Tax Calculation Schedule,* below. Enter the result on Line 8, Column C.

Line 10 - Residents: Calculate the tax on the amount you entered on Line 5, Column C, using the *2002 Tax Calculation Schedule,* below. Enter the result on Line 10, Column C.

Nonresidents and Part-Year Residents: Multiply Line 9, Column C by Line 8, Column C. Enter the result on Line 10, Column C.

Line 11 - Residents and Part-Year Residents: Enter the amount from *Schedule 2*, Line 57 on Line 11, Column C. See instructions to Form CT-1040 or Form CT-1040NR/PY.

Line 13 - If changes are being made to your Connecticut Alternative Minimum Tax, you must complete a corrected Form CT-6251. Write the word *"AMENDED"* across the top, and attach it to Form CT-1040X.

Line 15 - Residents: Enter the amount from *Schedule 3,* Line 65 on Line 15, Column C.

Nonresidents and Part-Year Residents: Enter "0" on Line 15, Column C.

Line 17 - If changes are being made to your Adjusted Net Connecticut Minimum Tax Credit, you must complete a corrected **Form CT-8801**. Write the word *"AMENDED"* across the top, and attach it to **Form CT-1040X**.

Line 19 - If changes are being made to your Connecticut Individual Use Tax, you must complete a corrected individual use tax schedule or worksheet. Write the word *"AMENDED"* across the top, and attach it to **Form CT-1040X**.

Line 21 - If changes are being made to your Connecticut income tax withholding, attach supporting documentation such as W-2s, W-2Cs, W-2Gs, or 1099s.

2002 TAX CALCULATION SCHEDULE

1. Residents: Enter the amount from 2002 Form CT-1040X, Line 5, Column C. Nonresidents and Part-Year Residents: Enter the amount from 2002 Form CT-1040X, Line 7, Column C.	1.		
2. Enter Personal Exemption (See TABLE A , Page 6)	2.		
3. Connecticut Taxable Income (Subtract Line 2 from Line 1. If less than zero, enter "0.")	3.		
4. Enter Connecticut Income Tax (See TABLE B, Page 6)	4.		
5. Enter Decimal Amount (See TABLE C, Page 6. If zero, enter "0.")	5.	•	
6. Multiply the amount on Line 4 by the decimal amount on Line 5.	6.		
 CONNECTICUT INCOME TAX (Subtract Line 6 from Line 4) Residents: Enter this amount on 2002 Form CT-1040X, Line 10, Column C. Nonresidents and Part-Year Residents: Enter this amount on Form CT-1040X, Line 8, Column C. 	7.		

Interest

Interest at 1% (.01) per month or fraction of a month will continue to accrue from the original due date until the tax is paid in full. A month is measured from the 16th day of the first month to the 15th day of the next month. Any fraction of a month is considered a whole month.

Schedule 1 - Modifications to Federal Adjusted Gross Income

Enter the corrected amounts for each line. If you are not making corrections, enter the amounts reported on your original return. Enter all amounts as positive numbers. See instructions for **Form CT-1040** or **Form CT-1040NR/PY**.

Additions to Federal Adjusted Gross Income

Line 31 - Interest on State and Local Government Obligations Other Than Connecticut

Enter the total amount of interest income derived from state and municipal government obligations (other than obligations of the State of Connecticut or its municipalities) which is not taxed for federal income tax purposes. Do not enter interest income derived from government obligations of Puerto Rico, Guam, American Samoa, or U.S. Virgin Islands.

Line 32 - Exempt-Interest Dividends From a Mutual Fund Derived From State or Municipal Government Obligations Other Than Connecticut

Enter the total amount of exempt-interest dividends received from a mutual fund that are derived from state and municipal government obligations, other than obligations of the State of Connecticut or its municipalities. If the exempt-interest dividends are derived from obligations of Connecticut and other states, enter only the percentage derived from non-Connecticut obligations. Do not enter exempt-interest dividends derived from government obligations of Puerto Rico, Guam, American Samoa, or U.S. Virgin Islands.

Line 33 - Special Depreciation Allowance for Qualified Property

If you filed federal Form 4562, Depreciation and Amortization (Including Information on Listed Property), and claimed a special 30% depreciation allowance for certain property placed in service after September 10, 2001, enter on Line 33 the sum of the amounts you entered on federal Form 4562, Line 14 and Line 25. See **Special Notice 2002(12)**, *2002 Legislation Affecting the Connecticut Income Tax*.

Line 34 - Taxable Amount of Lump-Sum Distributions From Qualified Plans Not Included in Federal AGI

If you filed federal Form 4972, Tax On Lump-Sum Distributions, with your federal Form 1040 to compute the tax on any part of a distribution from a qualified plan, enter **that** part of the distribution on Line 34. Do not enter any part of the distribution reported on federal Form 1040, Line 16a; federal Form 1040A, Line 12a; or federal Form 1040, Schedule D.

Line 35 - Beneficiary's Share of Connecticut Fiduciary Adjustment

If you have any income from an estate or trust, your share of any Connecticut modifications (that is, your share of the Connecticut fiduciary adjustment) that apply to such income will be shown on **Form CT-1041**, *Connecticut Income Tax Return for Trusts and Estates, Schedule B*, Part 1, Column 5. Your share of these modifications should be provided to you by the fiduciary. If your share of these modifications is an amount greater than zero, enter the amount on Line 35. If the amount is less than zero, enter the amount on Line 45. If you are a beneficiary of more than one trust or estate, enter the net amount of all such modifications, if greater than zero, on Line 35.

Line 36 - Loss on Sale of Connecticut State and Local Government Bonds

Enter the total losses from the sale or exchange of notes, bonds, or other obligations of the State of Connecticut or its municipalities used in determining gain (loss) for federal income tax purposes, whether or not the entire loss is used in computing federal adjusted gross income.

Line 37 - Other

See instructions for $\ensuremath{\textit{Form CT-1040}}$ or $\ensuremath{\textit{Form CT-1040NR/PY}}$ for information.

Subtractions From Federal Adjusted Gross Income

Line 39 - Interest on U.S. Government Obligations

Enter the total amount of interest income (to the extent includible in federal adjusted gross income) derived from U.S. government obligations, which federal law prohibits states from taxing (for example, U.S. government bonds such as Savings Bonds Series EE and Series HH, U.S. Treasury bills and notes).

For Series EE U.S. Savings Bonds, you may include **only** the amount of interest subject to federal income tax after exclusion of the amounts reported on federal Form 8815. In general, you will report the net taxable amount on federal Form 1040, Schedule B or federal Form 1040A, Schedule 1.

Do not enter the amount of interest income derived from Federal National Mortgage Association (Fannie Mae) bonds, Government National Mortgage Association (Ginnie Mae) bonds, and Federal Home Loan Mortgage Corporation (Freddie Mac) securities. Federal law does not prohibit states from taxing interest income derived from these obligations, and this interest income is taxable for Connecticut income tax purposes. Do not enter the amount of interest paid on any federal income tax refund.

Line 40 - Exempt Dividends From Certain Qualifying Mutual Funds Derived From U.S. Government Obligations

Enter the total amount of exempt dividends received from a qualifying mutual fund that are derived from U.S. government obligations. A mutual fund is a qualifying fund if, **at the close of EACH quarter** of its taxable year, at least 50% of the value of its assets consists of U.S. government obligations. The percentage of dividends that are exempt dividends should be reported to you by the mutual fund.

Do not enter the amount of dividend income derived from Federal National Mortgage Association (Fannie Mae) bonds, Government National Mortgage Association (Ginnie Mae) bonds, and Federal Home Loan Mortgage Corporation (Freddie Mac) securities. Federal law does not prohibit states from taxing income derived from these obligations, and this income is taxable for Connecticut income tax purposes.

Line 41 - Social Security Benefit Adjustment

If your filing status is **Single** or **Married Filing Separately** and the amount reported on **Form CT-1040X**, Line 1, Column C is **less than \$50,000**; or **Married Filing Jointly** or **Head of Household** and the amount reported on **Form CT-1040X**, Line 1, Column C is **less than \$60,000**, enter on Line 41 the amount of federally taxable Social Security benefits from 2002 federal Form 1040, Line 20b, or federal Form 1040A, Line 14b. If your federal adjusted gross income is above the threshold for your filing status, and you used the worksheets contained in the instructions to federal Form 1040 or federal Form 1040A to calculate the amount of taxable Social Security benefits, complete the *Social Security Benefit Adjustment Worksheet* below and enter the amount from Line F on Line 41. If you did not use these worksheets, but instead used worksheets contained in federal Publication 590 or federal Publication 915, see **Announcement 2001(4)**, *Taxability of Social Security Benefits for Connecticut Income Tax Purposes*.

Line 42 - Refunds of State and Local Income Taxes

Enter the amount of taxable refunds of state and local income taxes reported on Line 10 of your federal Form 1040. If Line 10 of your federal Form 1040 is blank, or if you filed federal Forms 1040A, 1040EZ, or telefiled your federal return, enter "0."

Line 43 - Tier 1 and Tier 2 Railroad Retirement Benefits and Supplemental Annuities

If you received Tier 1 or Tier 2, or both, railroad retirement benefits and supplemental annuities during 2002, you may deduct the amount included in your federal adjusted gross income. Enter on Line 43 the amount of benefits reported on federal Form 1040, Line 16b or Line 20b, or federal Form 1040A, Line 12b or Line 14b. Enter the amount of railroad unemployment benefits, including sickness benefits paid in lieu of unemployment benefits, to the extent included in your federal adjusted gross income.

Line 44 - Do not use. Line reserved for future use.

Line 45 - Beneficiary's Share of Connecticut Fiduciary Adjustment

If you have any income from an estate or trust, your share of any Connecticut modifications (that is, your share of the Connecticut fiduciary adjustment) that apply to such income will be shown on **Form CT-1041**, *Connecticut Income Tax Return for Trusts and Estates, Schedule B*, Part 1, Column 5. Your share of these modifications should be provided to you by the fiduciary. If your share of these modifications is an amount less than zero, enter the amount on Line 45. If the amount is greater than zero, enter the amount on Line 35.

If you are a beneficiary of more than one trust or estate, enter the net amount of all such modifications, if less than zero, on Line 45.

Line 46 - Gain on Sale of Connecticut State and Local Government Bonds

Enter the total of all gains from the sale or exchange of notes, bonds, or other obligations of the State of Connecticut or its municipalities used in determining gain (loss) for federal income tax purposes.

Line 47 - Other

See instructions for Form CT-1040 or Form CT-1040NR/PY for information.

Schedule 2 - Credit for Income Taxes Paid to Qualifying Jurisdictions

Enter the corrected amounts for each line. If you are not making corrections, enter the amounts reported on your original return. Instructions for *Schedule 2 - Credit for Income Taxes Paid to Qualifying Jurisdictions,* are included in the instructions for **Form CT-1040** and **Form CT-1040NR/PY**.

LINE 41 - SOCIAL SECURITY BENEFIT ADJUSTMENT WORKSHEET								
Enter the amount from Form CT-1040X, Line 1, Column C.								
If your filing status is Single or Married Filing Separately , is the amount on Line 1 \$50,000 or more?								
Yes: Complete this worksheet.								
No: Do not complete this worksheet. Enter the amount of federally taxable Social Security Benefits yo Form 1040, Line 20b, or federal Form 1040A, Line 14b, on Line 41.								
If your filing status is Married Filing Jointly or Head of Household, is the amount on Line 1 \$60,000 or more?								
Yes: Complete this worksheet.								
No: Do not complete this worksheet. Enter the amount of federally taxable Social Security Benefits Form 1040, Line 20b, or federal Form 1040A, Line 14b, on Line 41.	s you	reported on federal						
A. Enter the amount reported on your 2002 federal Social Security Benefits Worksheet, Line 1. A.								
(If Line A is zero or less, stop here and enter "0" on Line 41. Otherwise, go to Line B.)								
B. Enter the amount reported on your 2002 federal Social Security Benefits Worksheet, Line 9.	В.							
If Line B is zero or less, stop here and enter "0" on Line 41. Otherwise, go to Line C.								
C. Enter the lesser of Line A or Line B.	C.							
D. Multiply Line C by 25% (.25).	D.							
E. Taxable amount of Social Security benefits reported on your 2002 federal Social Security Benefits Worksheet, Line 18.	E.							
F. Social Security Benefit Adjustment - Subtract Line D from Line E. Enter the amount here and on Form CT-1040X, <i>Schedule 1</i> , Line 41. (If Line D is greater than or equal to Line E, enter "0.")	F.							

(Rev. 12/02)

Form CT-1040X

AMENDED CONNECTICUT INCOME TAX RETURN FOR INDIVIDUALS

2002

For the year	January 1 - December 31, 2002, or other taxable year <pre>beginning_</pre>	, 2002	l, ▶ ending	,
	Your First Name and Middle Initial Last Name		Social Security	Number
	▶		▶	
	If a JOINT Return, Spouse's First Name and Middle Initial Last Name	Spouse's Socia	Security Number	
Please Print	▶	▶ :		
or	Home Address (number and street), Apartment Number, PO Box		Your Telephone Num	ber
Туре			()	
	City, Town, or Post Office State	ZIP Code		- 20
Filing Status	: On original return: Image: Ima Image: Image: Ima	ving widow(er)	Arried filing separately	► Head of household
	On this return: ► Single ► Married filing jointly/qualify	ving widow(er)	Narried filing separately	► Head of household
Are you ame	ending your return as a result of federal or another state's changes?	(See instructions)	YES 🕨 🗖 I	NO
		te of other state's chan		
	ttach a copy of the IRS audit results, federal Form 1040X, the other stat			
	e space below the line number for each item you are changir			Attach supporting
forms and	schedules for items changed. Write your name and Social S	Security Number on a	all attachments.	
			T	
		A. Original amount or as	B. Net change increase	C. Correct amount
	1. Federal Adjusted Gross Income (from federal Form 1040,	previously adjusted	or (decrease)	
	Line 35; Form 1040A, Line 21; Form 1040EZ, Line 4; or			
	federal TeleFile Tax Record, Line I)1			
	2. Additions, if any (See instructions) 2			
Income	3. Add Line 1 and Line 23			▶
	4. Subtractions, if any (See instructions) 4			
	5. Connecticut Adjusted Gross Income (Subtract Line 4 from Line 3) 5			
Resident	s go to Line 10; Nonresidents and Part-Year Residents go to Line 6			
	 Enter your income from Connecticut sources from Schedule CT-SI; (If less than or equal to zero, enter "0.")			
Nonresidents and	7. Enter the greater of Line 5 or Line 6 (If zero, go to Line 10			_
Part-Year	and enter "0.")			
Residents	8. Income Tax (From Tax Calculation Schedule, <i>see instructions</i>) 8			
Only	9. Divide Line 6 by Line 5 (If Line 6 is equal to or greater than Line 5, enter 1.0000.)	•		▶ •
	10. Income Tax (See instructions)10			•
	11. Credit for income taxes paid to qualifying jurisdictions (See instructions) Residents and Part-Year Residents only			
	12. Subtract Line 11 from Line 10			
	13. Connecticut Alternative Minimum Tax (from Form CT-6251) 13			
	14. Add Line 12 and Line 13			
Tax	15. Credit for property tax paid on your primary residence and/or			
	motor vehicle. Residents only (See instructions)			
	16. Subtract Line 15 from Line 14 (If less than or equal to zero, enter "0.") 16			
	17. Adjusted Net Connecticut Minimum Tax Credit (from Form CT-8801) 17			►
	18. Connecticut Income Tax (Subtract Line 17 from Line 16)			▶
	19. Individual Use Tax (See instructions)19			►
	20. Total Tax (Add Line 18 and Line 19)20			►
	21. Connecticut tax withheld (See instructions)			▶
	22. All 2002 estimated Connecticut income tax payments (including any			
	overpayments applied from a prior year) and extension payments 22			
Payments	 Amounts paid with original return, plus additional tax paid after it was filed23 			
	24. Total Payments (Add Lines 21, 22, and 23)			
	25. Overpayment, if any, as shown on original return (or as previously a			
	26. Subtract Line 25 from Line 24			
Refund	27. If Line 26, Column C, is greater than Line 20, Column C, enter the	amount overpaid	REFUND 27	
Amount	28. If Line 20, Column C, is greater than Line 26, Column C, enter the	-		
You Owe	29. Interest (Multiply Line 28 by number of months or fraction thereof,			
	30. Amount you owe with this return (Add Line 28, Column C, and Lir	ne 29, Column C) AMO	UNT YOU OWE 30	

ATTACH A COPY OF ALL APPLICABLE SCHEDULES AND FORMS TO THIS RETURN SEE MAILING INSTRUCTIONS ON REVERSE – TAXPAYERS MUST SIGN DECLARATION ON REVERSE

SCHEDULE 1 MODIFICATIONS TO FEDERAL ADJUSTED GROSS INCOME (Enter all amounts as positive numbers)

	31. Interest on state and local government obligations other than Connecticut	31		
Additions to Federal	32. Exempt-interest dividends from a mutual fund derived from state or municipal government obligations other than Connecticut	32		
Adjusted	33. Special depreciation allowance for qualified property 3	33		
Gross Income	34. Taxable amount of lump-sum distributions from qualified plans not included in federal adjusted gross income	34		
	35. Beneficiary's share of Connecticut fiduciary adjustment (Enter only if greater than zero)	35		
Page 3)	36. Loss on sale of Connecticut state and local government bonds	36		
	37. Other - specify 3	37		
	38. TOTAL ADDITIONS (Add Lines 31 through 37); Enter here and on Line 2, Column C, on the front of this form.	38		
	39. Interest on U.S. government obligations 3	39		
	40. Exempt dividends from certain qualifying mutual funds derived from U.S. government obligations	40		
Subtractions	41. Social Security benefit adjustment (See Social Security Benefit Adjustment Worksheet, Page 4)	41		
From Federal	42. Refunds of state and local income taxes 4	42		
Adjusted	43. Tier 1 and Tier 2 railroad retirement benefits and supplemental annuities	43		
Gross Income (See instructions,	44. Do not use. Line reserved for future use 4	44		
(See Instructions, Page 3)	45. Beneficiary's share of Connecticut fiduciary adjustment (Enter only if less than zero)	45		
	46. Gain on sale of Connecticut state and local government bonds 4	46		
	47. Other - specify (Do not include out-of-state income) 4	47		
	48. TOTAL SUBTRACTIONS (Add Lines 39 through 47); Enter here and on Line 4, Column C, on the front of this form. 4	48		
	CREDIT FOR INCOME TAYES DAID TO OUAL JEVING JUDISDICTIONS (See instructions for Form CT 10	140	or Form CT 1040NE	

SCHEDULE 2 CREDIT FOR INCOME TAXES PAID TO QUALIFYING JURISDICTIONS (See instructions for Form CT-1040 or Form CT-1040NR/PY)

	49. MODIFIED CONNECTICUT ADJUSTED GROSS INCOME		49					
		COLUMN A			COLUMN B			
Important:	FOR EACH COLUMN, ENTER THE FOLLOWING:		Name	С	ode	Name		Code
You must attach a copy	50. Enter qualifying jurisdiction's name and two-letter code	50						
of your return filed with the	51. Non-Connecticut income included on Line 49 and reported on a qualifying jurisdiction's income tax return (from <i>Schedule 2 Worksheet</i>)	51						
	52. Divide Line 51 by Line 49 (may not exceed 1.0000)	•		•				
jurisdiction(s) or your credit	53. Income tax liability (Subtract Line 15, Column C, from Line 10, Column C)	53		_				
will be	54. Multiply Line 52 by Line 53	54						
disallowed.	55. Income tax paid to a qualifying jurisdiction	55						
	56. Enter the lesser of Line 54 or Line 55	56						
	57. TOTAL CREDIT (Add Line 56, all columns) Enter here and on Line 11, Column C, on the front of this form.			57				
		~				10-		

SCHEDULE 3 (Connecticut Residents Only) - CREDIT FOR PROPERTY TAXES PAID ON YOUR PRIMARY RESIDENCE AND/OR MOTOR VEHICLE - Failure to complete this schedule could result in the disallowance of this credit.

		COLUMN A	COLUMN B	COLUMN C	COLUMN D		COLUMN E	
QUALIFYING PROPERTY		NAME OF CONNECTICUT TAX TOWN OR DISTRICT	DESCRIPTION OF PROPERTY If primary residence, enter street address If motor vehicle, enter year, make, and model	LIST OR BILL NUMBER (if available)	DATE(S) PAID (Enter date(s) you paid property tax.)		AMOUNT PAID Enter amount roperty tax pai	of
PRIMARY RESIDENCE						58		
AUTO 1						59		
Married Filing Jointly Only - A	UTO 2					60		
	61.	TOTAL PROPER	RTY TAX PAID (Add all amounts for Column E)			61		
Property	62.	MAXIMUM PRO	PERTY TAX CREDIT ALLOWED			62	500	00
Tax Credit	63.	Enter the Lesser	of Line 61 or Line 62. (If \$100 or less, enter this arr	ount on Line 65. If great	er than \$100, go to Line 64.)	63		
Calculation	64.	Limitation - Ent	64					
Property 62. MAXIMUM PROPERTY TAX CREDIT ALLOWED 62 Tax Credit 63. Enter the Lesser of Line 61 or Line 62. (If \$100 or less, enter this amount on Line 65. If greater than \$100, go to Line 64.) 63 Calculation 64. Limitation - Enter the result from the Property Tax Credit Limitation Worksheet (See Page 5) 64 65. Subtract Line 64 from Line 63. Enter here and on Line 15, Column C, on the front of this form. 65								
						(D	<u> </u>	

Make your check or money order payable to: "Commissioner of Revenue Services"	MAIL TO:	Department of Revenue Services
To ensure proper posting of your payment, write your Social Security Number(s) and		PO Box 2978
"2002 Form CT-1040X" on your check or money order.		Hartford CT 06104-2978

I declare under penalty of law that I have examined this return (including any accompanying schedules and statements) and, to the best of my knowledge and belief, it is true, complete, and correct. I understand that the penalty for willfully delivering a false return to DRS is a fine of not more than \$5,000, or imprisonment for not more than five years, or both. The declaration of a paid preparer other than the taxpayer is based on all information of which the preparer has any knowledge.

-

Schedule 3 - (Connecticut Residents Only) Credit for Property Taxes Paid on Your Primary Residence and/or Motor Vehicle

Enter the corrected amounts for each line. If you are not making corrections, enter the amounts reported on your original return. The credit is for property taxes paid during 2002 to a Connecticut political subdivision on a primary residence and/or a privately owned or leased motor vehicle. If you entered "0" on **Form CT-1040X**, Line 14, Column C, **DO NOT** complete this schedule. See **Informational Publication 2002(23)**, *Q & A: Income Tax Credit for Property Taxes Paid to a Connecticut Political Subdivision.*

Which Property Tax Bills Qualify

You may take credit against your 2002 Connecticut income tax liability for property tax payments that you made on your primary residence and/or privately owned or leased motor vehicle to a Connecticut political subdivision. Generally, property tax bills that were due and paid during 2002 qualify for this credit. This includes any installment payments that you made during 2002 that were due in 2002 and any installments that you prepaid during 2002 that were due in 2003. Supplemental property tax bills that were due during 2002 or 2003 also qualify if paid during 2002. However, the late payment of any property tax bills or the payment of any interest, fees, or charges related to the property tax bill do not qualify for the credit.

A husband and wife who file a joint Connecticut income tax return may consider property tax bills for which the husband or wife, or both, are liable.

You may take credit for a leased motor vehicle if you had a written lease agreement for a term of more than one year and the property tax became due and was paid during 2002 (either by the leasing company or by you). Refer to your January 2003 billing statement from the leasing company in order to determine the amount of property taxes that may be eligible for the credit. Your statement will either indicate the amount of property taxes paid on your leased motor vehicle or provide you with a toll-free number that you may call to obtain the necessary information. If you do not receive a billing statement in January 2003, contact your leasing company for the appropriate property tax information.

LINE 64 - PROPERTY TAX CREDIT LIMITATION WORKSHEET (Connecticut Residents ONLY)

Enter the amount from **Form CT-1040X**, *Schedule 3*, Line 63, on Line 65 and **do not** complete this worksheet if your filing status is:

- Single and your Connecticut AGI is \$54,500, or less;
- Married Filing Jointly and your Connecticut AGI is \$100,500, or less;
- Married Filing Separately and your Connecticut AGI is \$50,250, or less; or
- Head of Household and your Connecticut AGI is \$78,500, or less.

Otherwise, complete Lines 1 through 5 below and enter the amount from Line 5 on **Form CT-1040X**, *Schedule 3*, Line 64.

1. Enter the amount reported on Form CT-1040X, Schedule 3, Line 63	1.		
2. Credit allowed (not subject to limitation)	2.	100	.00
3. Subtract Line 2 from Line 1	3.		
4. Enter the decimal amount from the <i>Property</i> <i>Tax Credit Limitation Table</i> exactly as it appears in the chart at right. (If zero, stop here, your credit is not limited.)	4.	•	
5. Multiply Line 3 by Line 4. Enter the result here and on Form CT-1040X, <i>Schedule 3</i> , Line 64.	5.		

Maximum Credit Allowed

The **maximum** credit allowed (on your primary residence and/or motor vehicle) is **\$500** per return, regardless of filing status. If you paid more than \$100 in property tax you may be subject to a limitation based on your Connecticut Adjusted Gross Income (Connecticut AGI).

This credit cannot exceed the amount of qualifying property taxes paid or the amount of tax entered on **Form CT-1040X**, Line 14, Column C. To be allowed to take this credit, you **must** complete *Schedule 3*, in its entirety.

Motor Vehicle Credit Restrictions

The number of motor vehicles eligible for this credit depends on your filing status as shown on the front of your Connecticut income tax return. Individuals whose filing status is **Single**, **Married Filing Separately**, or **Head of Household** is limited to the property tax paid on **one** motor vehicle, even if the individual sells a motor vehicle and purchases a replacement motor vehicle during the taxable year. Individuals whose filing status is **Married Filing Jointly** are limited to the property taxes paid on **two** motor vehicles.

Schedule 3 - Line Instructions

Line 58 - Primary Residence

Enter the total amount of property tax paid on your primary residence.

Line 59 - Auto 1

Enter the total amount of property tax paid on your motor vehicle.

Line 60 - Married Filing Jointly Only - Auto 2

Enter the total amount of property tax paid on your second motor vehicle.

Line 64 - Limitation

Enter "0" on Line 64 and go to Line 65 if your:

Filing status is:	Connecticut adjusted gross income is:
	\$ 54,500 or less
	\$100,500 or less
Married Filing Separatel	y\$ 50,250 or less
Head of Household	\$ 78,500 or less

Otherwise, you **must** complete the *Property Tax Credit Limitation Worksheet* below.

PROPERTY TAX CREDIT LIMITATION TABLE Use your filing status shown on **Form CT-1040X** and your Connecticut AGI - **Form CT-1040X**, Line 5, Column C.

	Single		Marr	ied Filing Jo	ointly
Connecti	cut AGI is:		Connecti	cut AGI is:	
More <u>Than</u>	Less Than <u>or Equal to</u>	Decimal <u>Amount</u>	More <u>Than</u>	Less Than <u>or Equal to</u>	Decimal <u>Amount</u>
\$ 0	\$ 54,500	0	\$ 0	\$100,500	0
\$ 54,500	\$ 64,500	.10	\$100,500	\$110,500	.10
\$ 64,500	\$ 74,500	.20	\$110,500	\$120,500	.20
\$ 74,500	\$ 84,500	.30	\$120,500	\$130,500	.30
\$ 84,500	\$ 94,500	.40	\$130,500	\$140,500	.40
\$ 94,500	\$104,500	.50	\$140,500	\$150,500	.50
\$104,500	\$114,500	.60	\$150,500	\$160,500	.60
\$114,500	\$124,500	.70	\$160,500	\$170,500	.70
\$124,500	\$134,500	.80	\$170,500	\$180,500	.80
\$134,500	\$144,500	.90	\$180,500	\$190,500	.90
\$144,500	and up	1.00	\$190,500	and up	1.00

Married Filing Separately

Head of Household

Connecti	cut AGI is:		Connecti	cut AGI is:	
More	Less Than	Decimal	More	Less Than	Decimal
<u>Than</u>	<u>or Equal to</u>	<u>Amount</u>	<u>Than</u>	<u>or Equal to</u>	<u>Amount</u>
\$ 0	\$ 50,250	0	\$ 0	\$ 78,500	0
\$ 50,250	\$ 55,250	.10	\$ 78,500	\$ 88,500	.10
\$ 55,250	\$ 60,250	.20	\$ 88,500	\$ 98,500	.20
\$ 60,250	\$ 65,250	.30	\$ 98,500	\$108,500	.30
\$ 65,250	\$ 70,250	.40	\$108,500	\$118,500	.40
\$ 70,250	\$ 75,250	.50	\$118,500	\$128,500	.50
\$ 75,250	\$ 80,250	.60	\$128,500	\$138,500	.60
\$ 80,250	\$ 85,250	.70	\$138,500	\$148,500	.70
\$ 85,250	\$ 90,250	.80	\$148,500	\$158,500	.80
\$ 90,250	\$ 95,250	.90	\$158,500	\$168,500	.90
\$ 95,250	and up	1.00	\$168,500	and up	1.00

TABLE A - EXEMPTIONS FOR 2002 TAXABLE YEAR

Use your filing status shown on the front of Form CT-1040X and your CONNECTICUT AGI (From Tax Calculation Schedule, Line 1) to determine your exemption.

Single			Married Filing Jointly/Qualified Widow(er)			Marr	ied Filing Sepa	rately	Head of Household		
CONNEC ⁻	FICUT AGI			TICUT AGI		CONNECT	TICUT AGI		CONNECT		
More Than	Less Than Or Equal To	EXEMPTION	More Than	Less Than Or Equal To	EXEMPTION	More Than	Less Than Or Equal To	EXEMPTION	More Than	Less Than Or Equal To	EXEMPTION
\$ 0 \$25,000 \$26,000 \$27,000 \$29,000 \$30,000 \$31,000 \$33,000 \$33,000 \$34,000 \$35,000 \$36,000 \$37,000	\$25,000 \$26,000 \$27,000 \$28,000 \$30,000 \$31,000 \$32,000 \$33,000 \$34,000 \$35,000 \$36,000 \$37,000 and up	\$12,500 \$11,500 \$9,500 \$8,500 \$7,500 \$6,500 \$5,500 \$4,500 \$3,500 \$2,500 \$1,500 \$0 \$0 \$0 \$0 \$0 \$0 \$0 \$0 \$0 \$0 \$0 \$0 \$	\$ 0 \$48,000 \$50,000 \$51,000 \$52,000 \$55,000 \$55,000 \$56,000 \$57,000 \$57,000 \$57,000 \$60,000 \$61,000 \$62,000 \$63,000 \$64,000 \$66,000 \$66,000 \$66,000 \$66,000 \$66,000 \$66,000 \$66,000 \$66,000 \$66,000 \$66,000 \$66,000 \$66,000 \$66,000 \$67,000 \$64,000 \$67,000 \$66,000 \$64,000 \$67,000 \$66,000 \$66,000 \$67,000 \$66,000 \$66,000 \$67,000 \$66,000 \$66,000 \$67,000 \$66,000 \$66,000 \$67,000 \$66,000 \$66,000 \$67,000 \$66,000 \$67,000 \$60,0000\$60,0000\$60,0000\$60,0000\$60,0000\$60,0000\$60,0000\$60,0000\$60,0000\$60,0000\$60,0000\$60,0000\$60,0000\$60,0000\$60,0000\$60,0000\$60,0000\$60,0000\$60,0000\$60,000\$60,0000\$60,0000\$60,0000\$60,0000\$60,0000\$60,0000\$60,0000\$60,0000\$60	\$48,000 \$50,000 \$51,000 \$52,000 \$55,000 \$55,000 \$56,000 \$57,000 \$60,000 \$61,000 \$62,000 \$63,000 \$64,000 \$65,000 \$66,000 \$66,000 \$67,000 \$67,000 \$67,000 \$67,000 \$67,000 \$67,000 \$67,000 \$67,000 \$67,000 \$67,000 \$67,000 \$67,000 \$67,000 \$61,0000\$61,00	\$24,000 \$22,000 \$21,000 \$19,000 \$18,000 \$17,000 \$16,000 \$15,000 \$14,000 \$14,000 \$14,000 \$14,000 \$12,000 \$14,000 \$10,000 \$14,000 \$10,00	\$ 0 \$24,000 \$25,000 \$26,000 \$28,000 \$30,000 \$30,000 \$32,000 \$33,000 \$33,000 \$33,000 \$33,000	\$24,000 \$25,000 \$27,000 \$28,000 \$30,000 \$31,000 \$32,000 \$33,000 \$33,000 \$34,000 \$35,000 and up	\$12,000 \$11,000 \$9,000 \$8,000 \$7,000 \$6,000 \$5,000 \$4,000 \$3,000 \$2,000 \$1,000 \$0 \$0 \$0 \$1,000	\$ 0 \$38,000 \$40,000 \$41,000 \$42,000 \$44,000 \$44,000 \$44,000 \$44,000 \$47,000 \$47,000 \$47,000 \$51,000 \$51,000 \$52,000 \$53,000 \$55,000 \$56,000	\$38,000 \$40,000 \$41,000 \$42,000 \$44,000 \$44,000 \$45,000 \$46,000 \$47,000 \$48,000 \$50,000 \$50,000 \$51,000 \$52,000 \$55,000 \$55,000 \$55,000 and up	\$19,000 \$18,000 \$17,000 \$15,000 \$14,000 \$13,000 \$12,000 \$11,000 \$11,000 \$11,000 \$11,000 \$11,000 \$11,000 \$5,0000\$5,000 \$5,0000\$5,00

TABLE B - CONNECTICUT INCOME TAX FOR 2002 TAXABLE YEAR

Use your filing status shown on the front of Form CT-1040X.

Single/Married Filing Separately	Married Filing Jointly/Qualifying Widow(er)	Head of Household
If the amount on Line 3 of the Tax Calculation Schedule is:	If the amount on Line 3 of the Tax Calculation Schedule is:	If the amount on Line 3 of the Tax Calculation Schedule is:
Less than or equal to \$10,000, multiply by .03.	Less than or equal to \$20,000, multiply by .03.	Less than or equal to \$16,000, multiply by .03.
More than \$10,000, multiply the excess over \$10,000 by .045 and add \$300.00.	More than \$20,000, multiply the excess over \$20,000 by .045 and add \$600.00.	More than \$16,000, multiply the excess over \$16,000 by .045 and add \$480.00.
EXAMPLE: If the amount on Line 3 is \$13,000 enter \$435.00 on Line 4. \$13,000 - \$10,000 = \$3,000 \$3,000 x .045 = \$135.00 \$135.00 + \$300.00 = \$435.00	EXAMPLE: If the amount on Line 3 is \$22,500 enter \$712.50 on Line 4. \$22,500 - \$20,000 = \$2,500 \$2,500 x .045 = \$112.50 \$112.50 + \$600.00 = \$712.50	EXAMPLE: If the amount on Line 3 is \$20,000 enter \$660.00 on Line 4. \$20,000 - \$16,000 = \$4,000 \$4,000 x .045 = \$180.00 \$180.00 + \$480.00 = \$660.00

TABLE C - PERSONAL TAX CREDITS FOR 2002 TAXABLE YEAR

Use your filing status shown on the front of Form CT-1040X and your CONNECTICUT AGI (From Tax Calculation Schedule, Line 1) to determine your decimal amount.

Single Ma		Married Filing	g Jointly/Qualifi	ied Widow(er)	Married Filing Separately Head of House			ead of Househo	old		
CONNECT			CONNECTICUT AGI		DECIMAL	CONNECT	FICUT AGI	DECIMAL	CONNEC	TICUT AGI	DECIMAL
More Than	Less Than Or Equal To	AMOUNT	More Than	Less Than Or Equal To	AMOUNT	More Than	Less Than Or Equal To	AMOUNT	More Than	Less Than Or Equal To	AMOUNT
\$12,500	\$15,600	.75	\$24,000	\$30,000	.75	\$12,000	\$15,000	.75	\$19,000	\$24,000	.75
\$15,600	\$16,100	.70	\$30,000	\$30,500	.70	\$15,000	\$15,500	.70	\$24,000	\$24,500	.70
\$16,100	\$16,600	.65	\$30,500	\$31,000	.65	\$15,500	\$16,000	.65	\$24,500	\$25,000	.65
\$16,600	\$17,100	.60	\$31,000	\$31,500	.60	\$16,000	\$16,500	.60	\$25,000	\$25,500	.60
\$17,100	\$17,600	.55	\$31,500	\$32,000	.55	\$16,500	\$17,000	.55	\$25,500	\$26,000	.55
\$17,600	\$18,100	.50	\$32,000	\$32,500	.50	\$17,000	\$17,500	.50	\$26,000	\$26,500	.50
\$18,100	\$18,600	.45	\$32,500	\$33,000	.45	\$17,500	\$18,000	.45	\$26,500	\$27,000	.45
\$18,600	\$19,100	.40	\$33,000	\$33,500	.40	\$18,000	\$18,500	.40	\$27,000	\$27,500	.40
\$19,100	\$20,800	.35	\$33,500	\$40,000	.35	\$18,500	\$20,000	.35	\$27,500	\$34,000	.35
\$20,800	\$21,300	.30	\$40,000	\$40,500	.30	\$20,000	\$20,500	.30	\$34,000	\$34,500	.30
\$21,300	\$21,800	.25	\$40,500	\$41,000	.25	\$20,500	\$21,000	.25	\$34,500	\$35,000	.25
\$21,800	\$22,300	.20	\$41,000	\$41,500	.20	\$21,000	\$21,500	.20	\$35,000	\$35,500	.20
\$22,300	\$26,000	.15	\$41,500	\$50,000	.15	\$21,500	\$25,000	.15	\$35,500	\$44,000	.15
\$26,000	\$26,500	.14	\$50,000	\$50,500	.14	\$25,000	\$25,500	.14	\$44,000	\$44,500	.14
\$26,500	\$27,000	.13	\$50,500	\$51,000	.13	\$25,500	\$26,000	.13	\$44,500	\$45,000	.13
\$27,000	\$27,500	.12	\$51,000	\$51,500	.12	\$26,000	\$26,500	.12	\$45,000	\$45,500	.12
\$27,500	\$28,000	.11	\$51,500	\$52,000	.11	\$26,500	\$27,000	.11	\$45,500	\$46,000	.11
\$28,000	\$50,000	.10	\$52,000	\$96,000	.10	\$27,000	\$48,000	.10	\$46,000	\$74,000	.10
\$50,000	\$50,500	.09	\$96,000	\$96,500	.09	\$48,000	\$48,500	.09	\$74,000	\$74,500	.09
\$50,500	\$51,000	.08	\$96,500	\$97,000	.08	\$48,500	\$49,000	.08	\$74,500	\$75,000	.08
\$51,000	\$51,500	.07	\$97,000	\$97,500	.07	\$49,000	\$49,500	.07	\$75,000	\$75,500	.07
\$51,500	\$52,000	.06	\$97,500	\$98,000	.06	\$49,500	\$50,000	.06	\$75,500	\$76,000	.06
\$52,000	\$52,500	.05	\$98,000	\$98,500	.05	\$50,000	\$50,500	.05	\$76,000	\$76,500	.05
\$52,500	\$53,000	.04	\$98,500	\$99,000	.04	\$50,500	\$51,000	.04	\$76,500	\$77,000	.04
\$53,000	\$53,500	.03	\$99,000	\$99,500	.03	\$51,000	\$51,500	.03	\$77,000	\$77,500	.03
\$53,500	\$54,000	.02	\$99,500	\$100,000	.02	\$51,500	\$52,000	.02	\$77,500	\$78,000	.02
\$54,000	\$54,500	.01	\$100,000	\$100,500	.01	\$52,000	\$52,500	.01	\$78,000	\$78,500	.01
\$54,500	and up	.00	\$100,500	and up	.00	\$52,500	and up	.00	\$78,500	and up	.00

Form CT-1040TCS (Rev. 12/02)

Form CT-1040X

Amended Connecticut Income Tax Return and Instructions

Purpose: Use this form to amend a 2003 Connecticut income tax return for individuals. This form may not be used to amend any other year's return. Do not use this form to amend **Form CT-1041**, **Form CT-1065**, or **Form CT-1120SI**.

If **Form CT-1040X** is filed to have an overpayment of Connecticut income tax refunded or credited, it must be filed before the Connecticut statute of limitations expires. Generally, the Connecticut statute of limitations for refunding or crediting any Connecticut income tax overpayment expires three years

after the due date of the return, but if a timely request for an extension of time to file a return was filed, the statute of limitations expires three years after the extended due date of the return, or three years after the date of filing the return, whichever is earlier. If you were required to file an amended return, but failed to do so, a penalty may be imposed. Interest will also be assessed on any additional Connecticut income tax not paid on or before the due date.

The following circumstances require the filing of Form CT-1040X:

1. The IRS or federal courts change or correct your federal income tax return, and the change or correction results in your Connecticut income tax being overpaid or underpaid.	File Form CT-1040X no later than 90 days after the final determination. If you file Form CT-1040X no later than 90 days after the final determination, any Connecticut income tax overpayment resulting from the final determination will be refunded or credited to you, even if the Connecticut statute of limitations has otherwise expired.
2. You filed a timely amended federal income tax return, and the amendment results in your Connecticut income tax being overpaid or underpaid.	File Form CT-1040X no later than 90 days after the date you filed your timely amended federal return. If you file Form CT-1040X no later than 90 days after the date of filing the timely amended federal income tax return, any Connecticut income tax overpayment resulting from filing the timely amended federal income tax return will be refunded or credited to you, even if the Connecticut statute of limitations has otherwise expired.
3. You claimed a credit for income tax paid to a qualifying jurisdiction on your original income tax return and the tax officials or courts of that qualifying jurisdiction made a change or correction to your income tax return and the change or correction results in your Connecticut income tax being overpaid or underpaid (by increasing or decreasing the amount of your allowable credit).	File Form CT-1040X no later than 90 days after the final determination. If you file Form CT-1040X no later than 90 days after the final determination, any Connecticut income tax overpayment resulting from the final determination will be refunded or credited to you, even if the Connecticut statute of limitations has otherwise expired.
4. You claimed a credit for income tax paid to a qualifying jurisdiction on your original income tax return and you filed a timely amended income tax return with that qualifying jurisdiction, and the amendment results in your Connecticut income tax being overpaid or underpaid (by increasing or decreasing the amount of your allowable credit).	File Form CT-1040X no later than 90 days after the date you filed your amended return with the qualifying jurisdiction. If you file Form CT-1040X no later than 90 days after the final determination, any Connecticut income tax overpayment resulting from the final determination will be refunded or credited to you, even if the Connecticut statute of limitations has otherwise expired.
5. If none of the above circumstances apply, but you made a mistake or omission on your Connecticut income tax return, and the mistake or omission results in your Connecticut income tax being overpaid or underpaid.	File Form CT-1040X no later than three years after the due date of your return, or if you filed a timely request for an extension of time to file, three years after the date of filing the return, or three years after the extended due date, whichever is earlier.

Do not file Form CT-1040X for any of the following reasons:

- To have an overpayment refunded instead of applied to next year's estimated tax or to change contributions made to designated contributions. The elections that you made on your original return cannot be changed by filing Form CT-1040X.
- To amend your Connecticut income tax return for an earlier year in order to claim a credit for income tax paid on income which was included in your Connecticut adjusted gross income for that year and which you repaid in a later taxable year. File **Schedule CT-1040CRC**, *Claim of Right Credit*, with your Connecticut income tax return for the later taxable year.

Financial Disability: If you are financially disabled, as defined in I.R.C. §6511(h)(2), the time for having an overpayment of Connecticut income tax refunded or credited to you is extended for as long as you are financially disabled. You are considered financially disabled if you are unable to manage your own affairs by reason of a medically determinable physical or mental impairment that has lasted or can be expected to last for a continuous period of not less than 12 months. You are not considered financially disabled during any period that your spouse or any other person is authorized to act on your behalf in financial matters.

Instructions for *Schedule 2 - Credit for Income Taxes Paid to Qualifying Jurisdictions,* are included in the instructions for **Form CT-1040 RPP**.

Steps to Completing Form CT-1040X

Step 1 - Refer to your original return and identify all changes that need to be made.

Step 2 - Find corresponding line items on **Form CT-1040X**. Line numbers on **Form CT-1040X** may be different from the line numbers on your original return.

Step 3 - Complete *Schedules 1, 2,* and *3.* Enter the corrected amounts for each line. If you are not making corrections, enter the amounts reported on your original return.

Step 4 - Use Column A to enter the amounts shown on your original or previously adjusted return. Line numbers on **Form CT-1040X** may be different from the line numbers on your original return. For example, if you telefiled your Connecticut income tax return, add the amounts reported on **Connecticut Telefile Tax Return**, Line 11 and Line 12, and subtract the amount reported on Line 9 from the total. Enter the result on **Form CT-1040X**, Line 10, Column A.

Step 5 - Use Column B to enter the net increase or decrease for each line that you are changing.

Step 6 - Explain each change in the space provided on the front of **Form CT-1040X.**

Step 7 - Use Column C to report the corrected amounts for each line. If there is no change, enter the amount from Column A in Column C.

Form CT-1040X Instructions

Filing Status

Generally, your filing status must match your federal income tax filing status for the year. However, when one spouse is a **Connecticut resident** or a **nonresident** and the other spouse is a **part-year resident**, **each** spouse who is required to file a Connecticut income tax return **must** file as "*married filing separately*." When one spouse is a **Connecticut resident** and the other is a **nonresident**, each spouse who is required to file a Connecticut income tax return **must** file as "*married filing separately*," **unless** they file jointly for federal income tax purposes, **and** they elect to be treated as if both were Connecticut residents for the entire taxable year. See *Special Rules for Married Individuals*, in the instructions to **Form CT-1040EZ, Form CT-1040**, or **Form CT-1040NR/PY**. Line 2 and Line 4 - Enter the amount from *Schedule 1*, Line 38 on Line 2, Column C and the amount from *Schedule 1*, Line 48 on Line 4, Column C.

Lines 6 through 9 - Nonresidents and Part-Year Residents Only: Refer to your previously filed Form CT-1040NR/PY when completing this section. Attach a copy of your corrected Schedule CT-SI, Nonresident or Part-Year Resident Schedule of Income from Connecticut Sources. Part-Year Residents: Also attach a copy of your corrected Schedule CT-1040AW, Part-Year Resident Income Allocation.

Line 8 - Calculate the tax on the amount you entered on Line 7, Column C, using the *2003 Tax Calculation Schedule,* below. Enter the result on Line 8, Column C.

Line 10 - Residents: Calculate the tax on the amount you entered on Line 5, Column C, using the *2003 Tax Calculation Schedule,* below. Enter the result on Line 10, Column C.

Nonresidents and Part-Year Residents: Multiply Line 9, Column C by Line 8, Column C. Enter the result on Line 10, Column C.

Line 11 - Residents and Part-Year Residents: Enter the amount from *Schedule 2*, Line 57 on Line 11, Column C. See instructions to Form CT-1040 or Form CT-1040NR/PY.

Line 13 - If changes are being made to your Connecticut Alternative Minimum Tax, you must complete a corrected Form CT-6251. Write the word *"AMENDED"* across the top, and attach it to Form CT-1040X.

Line 15 - Residents: Enter the amount from *Schedule 3*, Line 65 on Line 15, Column C.

Nonresidents and Part-Year Residents: Enter "0" on Line 15, Column C.

Line 17 - If changes are being made to your Adjusted Net Connecticut Minimum Tax Credit, you must complete a corrected **Form CT-8801**. Write the word *"AMENDED"* across the top, and attach it to **Form CT-1040X**.

Line 19 - If changes are being made to your Connecticut Individual Use Tax, you must complete a corrected individual use tax schedule or worksheet. Write the word *"AMENDED"* across the top, and attach it to **Form CT-1040X**.

Line 21 - If changes are being made to your Connecticut income tax withholding, complete a corrected **Schedule CT-1040WH**, *Connecticut Income Tax Withholding*. Write the word *"AMENDED"* across the top, and attach it to **Form CT-1040X.** Also attach federal Forms W-2, W-2C, W-2G, and 1099.

2003 TAX CALCULATION SCHEDULE

1. Residents: Enter the amount from 2003 Form CT-1040X, Line 5, Column C. Nonresidents and Part-Year Residents: Enter the amount from 2003 Form CT-1040X, Line 7, Column C.	1.		
2. Enter Personal Exemption (See TABLE A , Page 6)	2.		
3. Connecticut Taxable Income (Subtract Line 2 from Line 1. If less than zero, enter "0.")	3.		
4. Enter Connecticut Income Tax (See TABLE B, Page 6)	4.		
5. Enter Decimal Amount (See TABLE C, Page 6. If zero, enter "0.")	5.	•	
6. Multiply the amount on Line 4 by the decimal amount on Line 5.	6.		
 CONNECTICUT INCOME TAX (Subtract Line 6 from Line 4) Residents: Enter this amount on 2003 Form CT-1040X, Line 10, Column C. Nonresidents and Part-Year Residents: Enter this amount on Form CT-1040X, Line 8, Column C. 	7.		

Interest

Interest at 1% (.01) per month or fraction of a month will continue to accrue from the original due date until the tax is paid in full. A month is measured from the 16th day of the first month to the fifteenth day of the next month. Any fraction of a month is considered a whole month.

Schedule 1 - Modifications to Federal Adjusted Gross Income

Enter the corrected amounts for each line. If you are not making corrections, enter the amounts reported on your original return. Enter all amounts as positive numbers. See instructions for **Form CT-1040** or **Form CT-1040NR/PY**.

Additions to Federal Adjusted Gross Income

Line 31 - Interest on State and Local Government Obligations Other Than Connecticut

Enter the total amount of interest income derived from state and municipal government obligations (other than obligations of the State of Connecticut or its municipalities) which is not taxed for federal income tax purposes. Do not enter interest income derived from government obligations of Puerto Rico, Guam, American Samoa, or U.S. Virgin Islands.

Line 32 - Mutual Fund Exempt-Interest Dividends From Non-Connecticut State or Municipal Government Obligations Other Than Connecticut

Enter the total amount of exempt-interest dividends received from a mutual fund that are derived from state and municipal government obligations, other than obligations of the State of Connecticut or its municipalities. If the exempt-interest dividends are derived from obligations of Connecticut and other states, enter only the percentage derived from non-Connecticut obligations. Do not enter exempt-interest dividends derived from government obligations of Puerto Rico, Guam, American Samoa, or U.S. Virgin Islands.

Line 33 - Special Depreciation Allowance for Qualified Property Placed in Service During This Year

If you filed federal Form 4562, Depreciation and Amortization (Including Information on Listed Property), and claimed a special depreciation allowance for qualified property placed in service during the 2003 taxable year, you will be required to add back all or part of that bonus depreciation on Line 33. See **Special Notice 2003(21)**, *2003 Legislation Affecting the Connecticut Income Tax.*

Line 34 - Taxable Amount of Lump-Sum Distributions From Qualified Plans Not Included in Federal AGI

If you filed federal Form 4972, Tax On Lump-Sum Distributions, with your federal Form 1040 to compute the tax on any part of a distribution from a qualified plan, enter **that** part of the distribution on Line 34. Do not enter any part of the distribution reported on federal Form 1040, Line 16a; federal Form 1040A, Line 12a; or federal Form 1040, Schedule D.

Line 35 - Beneficiary's Share of Connecticut Fiduciary Adjustment

If you have any income from an estate or trust, your share of any Connecticut modifications (that is, your share of the Connecticut fiduciary adjustment) that apply to such income will be shown on **Form CT-1041**, *Connecticut Income Tax Return for Trusts and Estates, Schedule B*, Part 1, Column 5. Your share of these modifications should be provided to you by the fiduciary. If your share of these modifications is an amount greater than zero, enter the amount on Line 35. If the amount is less than zero, enter the amount on Line 45. If you are a beneficiary of more than one trust or estate, enter the net amount of all such modifications, if greater than zero, on Line 35.

Line 36 - Loss on Sale of Connecticut State and Local Government Bonds

Enter the total losses from the sale or exchange of notes, bonds, or other obligations of the State of Connecticut or its municipalities used in determining gain (loss) for federal income tax purposes, whether or not the entire loss is used in computing federal adjusted gross income.

Line 37 - Other

See instructions for Form CT-1040 or Form CT-1040NR/PY for information.

Subtractions From Federal Adjusted Gross Income

Line 39 - Interest on U.S. Government Obligations

Enter the total amount of interest income (to the extent includible in federal adjusted gross income) derived from U.S. government obligations, which federal law prohibits states from taxing (for example, U.S. government bonds such as Savings Bonds Series EE and Series HH, U.S. Treasury bills and notes).

For Series EE U.S. Savings Bonds, you may include **only** the amount of interest subject to federal income tax after exclusion of the amounts reported on federal Form 8815. In general, you will report the net taxable amount on federal Form 1040, Schedule B or federal Form 1040A, Schedule 1.

Do not enter the amount of interest income derived from Federal National Mortgage Association (Fannie Mae) bonds, Government National Mortgage Association (Ginnie Mae) bonds, and Federal Home Loan Mortgage Corporation (Freddie Mac) securities. Federal law does not prohibit states from taxing interest income derived from these obligations, and this interest income is taxable for Connecticut income tax purposes. Do not enter the amount of interest paid on any federal income tax refund.

Line 40 - Exempt Dividends From Certain Qualifying Mutual Funds Derived From U.S. Government Obligations

Enter the total amount of exempt dividends received from a qualifying mutual fund that are derived from U.S. government obligations. A mutual fund is a qualifying fund if, **at the close of EACH quarter** of its taxable year, at least 50% of the value of its assets consists of U.S. government obligations. The percentage of dividends that are exempt dividends should be reported to you by the mutual fund.

Do not enter the amount of dividend income derived from Federal National Mortgage Association (Fannie Mae) bonds, Government National Mortgage Association (Ginnie Mae) bonds, and Federal Home Loan Mortgage Corporation (Freddie Mac) securities. Federal law does not prohibit states from taxing income derived from these obligations, and this income is taxable for Connecticut income tax purposes.

Line 41 - Social Security Benefit Adjustment

If your filing status is **Single** or **Married Filing Separately** and the amount reported on **Form CT-1040X**, Line 1, Column C is **less than \$50,000**; or **Married Filing Jointly** or **Head of Household** and the amount reported on **Form CT-1040X**, Line 1, Column C is **less than \$60,000**, enter on Line 41 the amount of federally taxable Social Security benefits from 2003 federal Form 1040, Line 20b, or federal Form 1040A, Line 14b. If your federal adjusted gross income is above the threshold for your filing status, and you used the worksheets contained in the instructions to federal Form 1040 or federal Form 1040A to calculate the amount of taxable Social Security benefits, complete the *Social Security Benefit Adjustment Worksheet* below and enter the amount from Line F on Line 41. If you did not use these worksheets, but instead used worksheets contained in federal Publication 590 or federal Publication 915, see **Announcement 2001(4)**, *Taxability of Social Security Benefits for Connecticut Income Tax Purposes.*

Line 42 - Refunds of State and Local Income Taxes

Enter the amount of taxable refunds of state and local income taxes reported on Line 10 of your federal Form 1040. If Line 10 of your federal Form 1040 is blank, or if you filed federal Forms 1040A, 1040EZ, or telefiled your federal return, enter "0."

Line 43 - Tier 1 and Tier 2 Railroad Retirement Benefits and Supplemental Annuities

If you received Tier 1 or Tier 2, or both, railroad retirement benefits and supplemental annuities during 2003, you may deduct the amount included in your federal adjusted gross income but only to the extent such benefits were not already subtracted from federal adjusted gross income on Line 41 (Social Security Benefit Adjustment). See **Special Notice 2003(21)**, *2003 Legislation Affecting the Connecticut Income Tax*. Enter on Line 43 the balance not already subtracted on Line 41 of Tier 1 and Tier 2 railroad retirement benefits reported on federal Form 1040, Line 16b or Line 20b, or federal Form 1040A, Line 12b or Line 14b. Likewise, enter the amount of railroad unemployment benefits, including sickness benefits paid in lieu of unemployment benefits, to the extent included in your federal adjusted gross income.

Line 44 - Special Depreciation Allowance for Qualified Property Placed in Service During the Preceding Year If you added bonus depreciation to your federal adjusted gross income on Line 32 of your 2002 Form CT-1040, you may subtract 25% of that bonus depreciation amount. See **Special Notice 2003(21)**, *2003 Legislation Affecting the Connecticut Income Tax.*

Line 45 - Beneficiary's Share of Connecticut Fiduciary Adjustment

If you have any income from an estate or trust, your share of any Connecticut modifications (that is, your share of the Connecticut fiduciary adjustment) that apply to such income will be shown on **Form CT-1041**, *Connecticut Income Tax Return for Trusts and Estates, Schedule B*, Part 1, Column 5. Your share of these modifications should be provided to you by the fiduciary. If your share of these modifications is an amount less than zero, enter the amount on Line 45. If the amount is greater than zero, enter the amount on Line 35.

If you are a beneficiary of more than one trust or estate, enter the net amount of all such modifications, if less than zero, on Line 45.

Line 46 - Gain on Sale of Connecticut State and Local Government Bonds

Enter the total of all gains from the sale or exchange of notes, bonds, or other obligations of the State of Connecticut or its municipalities used in determining gain (loss) for federal income tax purposes.

Line 47 - Other

See instructions for Form CT-1040 or Form CT-1040NR/PY for information.

Schedule 2 - Credit for Income Taxes Paid to Qualifying Jurisdictions

Enter the corrected amounts for each line. If you are not making corrections, enter the amounts reported on your original return. Instructions for *Schedule 2 - Credit for Income Taxes Paid to Qualifying Jurisdictions*, are included in the instructions for **Form CT-1040** and **Form CT-1040NR/PY**.

LINE 41 - SOCIAL SECURITY BENEFIT ADJUSTMENT WORKSHEET				
Enter the amount from Form CT-1040X, Line 1, Column C.				
If your filing status is Single or Married Filing Separately , is the amount on Line 1 \$50,000 or more?				
Yes: Complete this worksheet.				
No: Do not complete this worksheet. Enter the amount of federally taxable Social Security Benefits yo Form 1040, Line 20b, or federal Form 1040A, Line 14b, on Line 41.	u rep	orted on federal		
If your filing status is Married Filing Jointly or Head of Household, is the amount on Line 1 \$60,000 or more?				
Yes: Complete this worksheet.				
No: Do not complete this worksheet. Enter the amount of federally taxable Social Security Benefits Form 1040, Line 20b, or federal Form 1040A, Line 14b, on Line 41.	s you	reported on federal		
A. Enter the amount reported on your 2003 federal Social Security Benefits Worksheet, Line 1.	Α.			
(If Line A is zero or less, stop here and enter "0" on Line 41. Otherwise, go to Line B.)				
B. Enter the amount reported on your 2003 federal Social Security Benefits Worksheet, Line 9.	В.			
If Line B is zero or less, stop here and enter "0" on Line 41. Otherwise, go to Line C.				
C. Enter the lesser of Line A or Line B.	C.			
D. Multiply Line C by 25% (.25).				
E. Taxable amount of Social Security benefits reported on your 2003 federal Social Security Benefits E.				
F. Social Security Benefit Adjustment - Subtract Line D from Line E. Enter the amount here and on Form CT-1040X, <i>Schedule 1</i> , Line 41. (If Line D is greater than or equal to Line E, enter "0.")	F.			

(Rev. 12/03)

Form CT-1040X

AMENDED CONNECTICUT INCOME TAX RETURN FOR INDIVIDUALS

2003

For the year	January 1 - December 31, 2003, or other taxable year >> beginnin	g , 200)3, Þ	ending	,	
	Your First Name and Middle Initial Last Name		[Social Security	Number	
	•					
Please	If a <i>JOINT</i> Return, Spouse's First Name and Middle Initial Last Name			Spouse's Socia	Security Numb	er
Print or	Home Address (number and street), Apartment Number, PO Box			Your Telephone Num	•	<u> </u>
Туре					bei	
	City, Town, or Post Office State	ZIP Code			- 20	
Filing Status	Con original return: ► Single ► Married filing jointly/qua On this return: ► Single ► Married filing jointly/qua				 Head of hou Head of hou 	
Are you am	ending your return as a result of federal or another state's change					
-		date of other state's char			10	
You must a	attach a copy of the IRS audit results, federal Form 1040X, the other st	ate's audit results or am	ended	returns, and supp	porting documenta	ation.
	e space below the line number for each item you are change				Attach suppor	rting
forms and	schedules for items changed. Write your name and Social	Security Number on	all at	tachments.		
		A. Original amount or as	s B I	let change increase	C. Correct amount	
		previously adjusted		or (decrease)	C. Conect amount	
	1. Federal Adjusted Gross Income (from federal Form 1040, Line 34; Form 1040A, Line 21; Form 1040EZ, Line 4; or					
	federal TeleFile Tax Record, Line I)	. 1			►	00
	2. Additions, if any (See instructions)	. 2			►	00
Income	3. Add Line 1 and Line 2				►	00
	4. Subtractions, if any (See instructions)		_		►	00
Pooidont	5. Connecticut Adjusted Gross Income (Subtract Line 4 from Line 3) s go to Line 10; Nonresidents and Part-Year Residents go to Line 6	5				00
nesidem	6. Enter your income from Connecticut sources from					
Nonresidents	Schedule CT-SI: (If less than or equal to zero, enter "0,")	. 6			►	00
and	7. Enter the greater of Line 5 or Line 6 (If zero, go to Line 10 and enter "0.")	7				00
Part-Year Residents	8. Income Tax (From Tax Calculation Schedule, see instructions)		-		►	00
Only	9. Divide Line 6 by Line 5 (If Line 6 is equal to or greater than	I			-	
	Line 5, enter 1.0000.)					
	10. Income Tax (See instructions)	10	_		Þ	00
	11. Credit for income taxes paid to qualifying jurisdictions (See instructions) Residents and Part-Year Residents only	11			►	00
	12. Subtract Line 11 from Line 10	12			•	00
	13. Connecticut Alternative Minimum Tax (from Form CT-6251)	13			►	00
Тах	14. Add Line 12 and Line 13	14			►	00
	15. Credit for property tax paid on your primary residence and/or motor vehicle. Residents only (See instructions)	15			•	00
	16. Subtract Line 15 from Line 14 (If less than or equal to zero, enter "0.") 1	16			►	00
	17. Adjusted Net Connecticut Minimum Tax Credit (from Form CT-8801)	17	_		►	00
	18. Connecticut Income Tax (Subtract Line 17 from Line 16)		_			00
	19. Individual Use Tax (See instructions)		_			00
	20. Total Tax (Add Line 18 and Line 19)		_			00
	21. Connecticut tax withheld <i>(See instructions)</i>				►	
	22. All 2003 estimated Connecticut income tax payments (including any overpayments applied from a prior year) and extension payments					00
Payments	23. Amounts paid with original return, plus additional tax paid after it was filed	23				00
	24. Total Payments (Add Lines 21, 22, and 23)	24				00
	25. Overpayment, if any, as shown on original return (or as previousl	y adjusted)		25		00
	26. Subtract Line 25 from Line 24					00
Refund	27. If Line 26, Column C, is greater than Line 20, Column C, enter t			REFUND 27		00
Amount	28. If Line 20, Column C, is greater than Line 26, Column C, enter the					00
You Owe	29. Interest (Multiply Line 28 by number of months or fraction thereo					00
1	30. Amount you owe with this return (Add Line 28, Column C, and	Ling 20 Column C) AM(DUNT	YOU OWE 30		00

ATTACH A COPY OF ALL APPLICABLE SCHEDULES AND FORMS TO THIS RETURN SEE MAILING INSTRUCTIONS ON REVERSE – TAXPAYERS MUST SIGN DECLARATION ON REVERSE

SCHEDULE 1 MODIFICATIONS TO FEDERAL ADJUSTED GROSS INCOME (Enter all amounts as positive numbers)

	31. Interest on state and local government obligations other than Connecticut	31	00
Additions to Federal	32. Mutual fund exempt-interest dividends from non-Connecticut state or municipal government obligations other than Connecticut	32	00
Adjusted	33. Special depreciation allowance for qualified property placed in service during this year	33	00
Gross Income	34. Taxable amount of lump-sum distributions from qualified plans not included in federal adjusted gross income	34	00
(See instructions,	35. Beneficiary's share of Connecticut fiduciary adjustment (Enter only if greater than zero)	35	00
Page 3)	36. Loss on sale of Connecticut state and local government bonds	36	00
	37. Other - specify	37	00
	38. TOTAL ADDITIONS (Add Lines 31 through 37); Enter here and on Line 2, Column C, on the front of this form.	38	00
	39. Interest on U.S. government obligations	39	00
	40. Exempt dividends from certain qualifying mutual funds derived from U.S. government obligations	40	00
Subtractions	41. Social Security benefit adjustment (See Social Security Benefit Adjustment Worksheet, Page 4)	41	00
From Federal	42. Refunds of state and local income taxes	42	00
Adjusted	43. Tier 1 and Tier 2 railroad retirement benefits and supplemental annuities	43	00
Gross Income (See instructions, Page 3)	44. Special depreciation allowance for qualified property placed in service during the preceding year	44	00
	45. Beneficiary's share of Connecticut fiduciary adjustment (Enter only if less than zero)	45	00
	46. Gain on sale of Connecticut state and local government bonds	46	00
	47. Other - specify (Do not include out-of-state income)	47	00
	48. TOTAL SUBTRACTIONS (Add Lines 39 through 47); Enter here and on Line 4, Column C, on the front of this form	48	00

SCHEDULE 2 CREDIT FOR INCOME TAXES PAID TO QUALIFYING JURISDICTIONS (See instructions for Form CT-1040 or Form CT-1040NR/PY)

	49. MODIFIED CONNECTICUT ADJUSTED GROSS INCOME		49		00	
			COLUMN	A	COLUN	IN B
Important:	FOR EACH COLUMN, ENTER THE FOLLOWING:		Name	Code	Name	Code
You must attach a copy	50. Enter qualifying jurisdiction's name and two-letter code	50				
	51. Non-Connecticut income included on Line 49 and reported on a qualifying jurisdiction's income tax return (from <i>Schedule 2 Worksheet</i>)	51		00		00
qualifying	52. Divide Line 51 by Line 49 (may not exceed 1.0000)		•		•	
jurisdiction(s)	53. Income tax liability (Subtract Line 15, Column C, from Line 10, Column C)	53		00		00
or your credit will be	54. Multiply Line 52 by Line 53	54		00		00
disallowed.	55. Income tax paid to a qualifying jurisdiction	55		00		00
	56. Enter the lesser of Line 54 or Line 55	56		00		00
	57. TOTAL CREDIT (Add Line 56, all columns) Enter here and on Line 11, Column C, on the front of this form.		•	57		00
SCHEDI II E 3	(Connecticut Besidents Only) - CREDIT FOR PROPERTY TAXES PAID					

SCHEDULE 3 (Connecticut Residents Only) - CREDIT FOR PROPERTY TAXES PAID ON YOUR PRIMARY RESIDENCE AND/OR MOTOR VEHICLE - Failure to complete this schedule could result in the disallowance of this credit.

		COLUMN A	COLUMN B	COLUMN C	COLUMN D		COLUMN E	
QUALIFYII PROPERT		NAME OF CONNECTICUT TAX TOWN OR DISTRICT	DESCRIPTION OF PROPERTY If primary residence, enter street address If motor vehicle, enter year, make, and model	LIST OR BILL NUMBER (if available)	DATE(S) PAID (Enter date(s) you paid property tax.)		AMOUNT PAID Enter amount roperty tax pai	
PRIMARY RESIDENCE						58		00
AUTO 1						59		00
Married Filing Jointly Only - A	UTO 2					60		00
	61.	TOTAL PROPER	RTY TAX PAID (Add all amounts for Column E)			61		00
Property	62.	MAXIMUM PRO	PERTY TAX CREDIT ALLOWED			62	350	00
Tax Credit	63.	Enter the Lesser	of Line 61 or Line 62.			63		00
Calculation	64.	Limitation - Ent	er the result from the Property Tax Credit Limita	ation Worksheet (See F	Page 5)	64		00
	65. Subtract Line 64 from Line 63. Enter here and on Line 15, Column C, on the front of this form.		this form.	65		00		
Males was aba	-1		united and a second state of the second seco		TO: Donartmant	of D	avanua Sarvi	~~~~

Make your check or money order payable to: "Commissioner of Revenue Services"	MAIL TO:	Department of Revenue Services
To ensure proper posting of your payment, write your Social Security Number(s) and		PO Box 2978
"2003 Form CT-1040X" on your check or money order.		Hartford CT 06104-2978

I declare under penalty of law that I have examined this return (including any accompanying schedules and statements) and, to the best of my knowledge and belief, it is true, complete, and correct. I understand that the penalty for willfully delivering a false return to DRS is a fine of not more than \$5,000, or imprisonment for not more than five years, or both. The declaration of a paid preparer other than the taxpayer is based on all information of which the preparer has any knowledge.

	· · · · · · · · · · · · · · · · · · ·		· · · · · · · · · · · · · · · · · · ·	
Sign	Your Signature	Date	Spouse's Signature (if joint return)	Date
Here				
Keep a	Paid Preparer's Signature	Date	Telephone Number	Preparer's SSN or PTIN
copy for				
your	Firm's Name, Address, and ZIP Code			FEIN
records.				

Enter the corrected amounts for each line. If you are not making corrections, enter the amounts reported on your original return. The credit is for property taxes paid during 2003 to a Connecticut political subdivision on a primary residence and/or a privately owned or leased motor vehicle. If you entered "0" on **Form CT-1040X**, Line 14, Column C, **DO NOT** complete this schedule. See **Informational Publication 2003(24)**, *Q & A: Income Tax Credit for Property Taxes Paid to a Connecticut Political Subdivision.*

Which Property Tax Bills Qualify

You may take credit against your 2003 Connecticut income tax liability for property tax payments that you made on your primary residence and/or privately owned or leased motor vehicle to a Connecticut political subdivision. Generally, property tax bills that were due and paid during 2003 qualify for this credit. This includes any installment payments that you made during 2003 that were due in 2003 and any installments that you prepaid during 2003 that were due in 2004. Supplemental property tax bills that were due during 2003 or 2004 also qualify if paid during 2003. However, the late payment of any property tax bills or the payment of any interest, fees, or charges related to the property tax bill do not qualify for the credit.

A husband and wife who file a joint Connecticut income tax return may consider property tax bills for which the husband or wife, or both, are liable.

You may take credit for a leased motor vehicle if you had a written lease agreement for a term of more than one year and the property tax became due and was paid during 2003 (either by the leasing company or by you). Refer to your January 2004 billing statement from the leasing company in order to determine the amount of property taxes that may be eligible for the credit. Your statement will either indicate the amount of property taxes paid on your leased motor vehicle or provide you with a toll-free number that you may call to obtain the necessary information. If you do not receive a billing statement in January 2004, contact your leasing company for the appropriate property tax information.

LINE 64 - PROPERTY TAX CREDIT LIMITATION WORKSHEET (Connecticut Residents ONLY)

Enter the amount from **Form CT-1040X**, *Schedule 3*, Line 63, on Line 65 and **do not** complete this worksheet if your filing status is:

- Single and your Connecticut AGI is \$54,500, or less;
- Married Filing Jointly and your Connecticut AGI is \$100,500, or less;
- Married Filing Separately and your Connecticut AGI is \$50,250, or less; or
- Head of Household and your Connecticut AGI is \$78,500, or less.

Otherwise, complete Lines 1 through 3 below and enter the amount from Line 3 on **Form CT-1040X**, *Schedule 3*, Line 64.

1. Enter the amount reported on Form CT-1040X, Schedule 3, Line 63	1.	
2. Enter the decimal amount from the <i>Property Tax Credit Limitation Table</i> exactly as it appears in the chart at right. (If zero, stop here, your credit is not limited .)	2.	
3. Multiply Line 1 by Line 2. Enter the result here and on Form CT-1040X , <i>Schedule 3</i> , Line 64.	3.	

– 5 – Maximum Credit Allowed

The **maximum** credit allowed (on your primary residence and/or motor vehicle) is **\$350** per return, regardless of filing status. This credit cannot exceed the amount of qualifying property taxes paid or the amount of tax entered on **Form CT-1040X**, Line 14, Column C and is phased-out depending upon your Connecticut adjusted gross income. To be allowed to take this credit, you **must** complete *Schedule 3*, in its entirety.

Motor Vehicle Credit Restrictions

The number of motor vehicles eligible for this credit depends on your filing status as shown on the front of your Connecticut income tax return. Individuals whose filing status is **Single**, **Married Filing Separately**, or **Head of Household** is limited to the property tax paid on **one** motor vehicle, even if the individual sells a motor vehicle and purchases a replacement motor vehicle during the taxable year. Individuals whose filing status is **Married Filing Jointly** are limited to the property taxes paid on **two** motor vehicles.

Schedule 3 - Line Instructions

Line 58 - Primary Residence

Enter the total amount of property tax paid on your primary residence.

Line 59 - Auto 1

Enter the total amount of property tax paid on your motor vehicle.

Line 60 - Married Filing Jointly Only - Auto 2

Enter the total amount of property tax paid on your second motor vehicle.

Line 64 - Limitation

Enter "0" on Line 64 and go to Line 65 if your:

Filing status is:	Connecticut adjusted gross income is:
Single	\$ 54,500 or less
Married Filing Jointly	\$100,500 or less
Married Filing Separately	/\$ 50,250 or less
Head of Household	\$ 78,500 or less

Otherwise, you **must** complete the *Property Tax Credit Limitation Worksheet* below.

PROPERTY TAX CREDIT LIMITATION TABLE Use your filing status shown on **Form CT-1040X** and your Connecticut AGI - **Form CT-1040X**, Line 5, Column C.

	Single		Marr	ied Filing Jo	ointly
Connecti	cut AGI is:		Connecti	cut AGI is:	
More <u>Than</u>	Less Than <u>or Equal to</u>	Decimal <u>Amount</u>	More <u>Than</u>	Less Than <u>or Equal to</u>	Decimal <u>Amount</u>
\$ 0	\$ 54,500	0	\$ 0	\$100,500	0
\$ 54,500	\$ 64,500	.10	\$100,500	\$110,500	.10
\$ 64,500	\$ 74,500	.20	\$110,500	\$120,500	.20
\$ 74,500	\$ 84,500	.30	\$120,500	\$130,500	.30
\$ 84,500	\$ 94,500	.40	\$130,500	\$140,500	.40
\$ 94,500	\$104,500	.50	\$140,500	\$150,500	.50
\$104,500	\$114,500	.60	\$150,500	\$160,500	.60
\$114,500	\$124,500	.70	\$160,500	\$170,500	.70
\$124,500	\$134,500	.80	\$170,500	\$180,500	.80
\$134,500	\$144,500	.90	\$180,500	\$190,500	.90
\$144,500	and up	1.00	\$190,500	and up	1.00

Married Filing Separately

Head of Household

Connecti	cut AGI is:		Connecti	cut AGI is:	
More <u>Than</u>	Less Than <u>or Equal to</u>	Decimal <u>Amount</u>	More <u>Than</u>	Less Than <u>or Equal to</u>	Decimal <u>Amount</u>
\$ 0	\$ 50,250	0	\$ 0	\$ 78,500	0
\$ 50,250	\$ 55,250	.10	\$ 78,500	\$ 88,500	.10
\$ 55,250	\$ 60,250	.20	\$ 88,500	\$ 98,500	.20
\$ 60,250	\$ 65,250	.30	\$ 98,500	\$108,500	.30
\$ 65,250	\$ 70,250	.40	\$108,500	\$118,500	.40
\$ 70,250	\$ 75,250	.50	\$118,500	\$128,500	.50
\$ 75,250	\$ 80,250	.60	\$128,500	\$138,500	.60
\$ 80,250	\$ 85,250	.70	\$138,500	\$148,500	.70
\$ 85,250	\$ 90,250	.80	\$148,500	\$158,500	.80
\$ 90,250	\$ 95,250	.90	\$158,500	\$168,500	.90
\$ 95,250	and up	1.00	\$168,500	and up	1.00

TABLE A - EXEMPTIONS FOR 2003 TAXABLE YEAR

Use your filing status shown on the front of Form CT-1040X and your CONNECTICUT AGI (From Tax Calculation Schedule, Line 1) to determine your exemption.

Single			Married Filing Jointly/Qualified Widow(er)		Marr	ied Filing Sepa	rately	Head of Household			
CONNEC	FICUT AGI			TICUT AGI			FICUT AGI		CONNECT	ICUT AGI	
More Than	Less Than Or Equal To	EXEMPTION	More Than	Less Than Or Equal To	EXEMPTION	More Than	Less Than Or Equal To	EXEMPTION	More Than	Less Than Or Equal To	EXEMPTION
\$ 0 \$25,000 \$26,000 \$27,000 \$29,000 \$30,000 \$31,000 \$33,000 \$33,000 \$34,000 \$35,000 \$36,000 \$37,000	\$25,000 \$26,000 \$27,000 \$29,000 \$30,000 \$31,000 \$32,000 \$33,000 \$34,000 \$35,000 \$36,000 \$37,000 and up	\$12,500 \$11,500 \$9,500 \$8,500 \$6,500 \$5,500 \$4,500 \$3,500 \$2,500 \$1,500 \$0 \$0 \$0 \$0 \$0 \$0 \$0 \$0 \$0 \$0 \$0 \$0 \$	\$ 0 \$48,000 \$50,000 \$51,000 \$52,000 \$52,000 \$55,000 \$55,000 \$56,000 \$57,000 \$57,000 \$57,000 \$60,000 \$61,000 \$62,000 \$63,000 \$66,000 \$66,000 \$66,000 \$66,000 \$66,000 \$66,000 \$66,000 \$66,000 \$66,000 \$66,000 \$67,000 \$67,000 \$67,000 \$71,000	\$48,000 \$50,000 \$51,000 \$53,000 \$54,000 \$55,000 \$55,000 \$57,000 \$57,000 \$60,000 \$61,000 \$62,000 \$63,000 \$64,000 \$64,000 \$65,000 \$66,000 \$67,000 \$67,000 \$67,000 \$67,000 \$67,000 \$67,000 \$67,000 \$67,000 \$67,000 \$61,0000\$61,00	\$24,000 \$23,000 \$22,000 \$20,000 \$19,000 \$18,000 \$17,000 \$16,000 \$15,000 \$14,000 \$14,000 \$14,000 \$14,000 \$14,000 \$14,000 \$12,000 \$14,000 \$10,00	\$ 0 \$24,000 \$26,000 \$27,000 \$29,000 \$30,000 \$32,000 \$32,000 \$33,000 \$33,000 \$33,000 \$35,000	\$24,000 \$25,000 \$27,000 \$28,000 \$30,000 \$31,000 \$32,000 \$33,000 \$34,000 \$35,000 and up	\$12,000 \$10,000 \$9,000 \$8,000 \$7,000 \$6,000 \$5,000 \$4,000 \$3,000 \$2,000 \$1,000 \$0 \$0 \$000 \$1,000 \$000 \$1,000 \$000 \$	\$ 0 \$38,000 \$40,000 \$41,000 \$42,000 \$44,000 \$44,000 \$44,000 \$44,000 \$47,000 \$47,000 \$47,000 \$47,000 \$51,000 \$51,000 \$52,000 \$53,000 \$55,000 \$56,000	\$38,000 \$40,000 \$41,000 \$42,000 \$44,000 \$44,000 \$45,000 \$47,000 \$47,000 \$50,000 \$50,000 \$51,000 \$52,000 \$53,000 \$55,000 \$55,000 \$55,000 and up	\$19,000 \$18,000 \$17,000 \$15,000 \$15,000 \$14,000 \$13,000 \$12,000 \$11,000 \$11,000 \$11,000 \$11,000 \$11,000 \$11,000 \$9,000 \$9,000 \$5,000\$5,000 \$5,000\$5,00

TABLE B - CONNECTICUT INCOME TAX FOR 2003 TAXABLE YEAR

Use your filing status shown on the front of Form CT-1040X.

Single/Married Filing Separately	Married Filing Jointly/Qualifying Widow(er)	Head of Household
If the amount on Line 3 of the Tax Calculation Schedule is:	If the amount on Line 3 of the Tax Calculation Schedule is:	If the amount on Line 3 of the Tax Calculation Schedule is:
Less than or equal to \$10,000, multiply by .03.	Less than or equal to \$20,000, multiply by .03.	Less than or equal to \$16,000, multiply by .03.
More than \$10,000, multiply the excess over \$10,000 by .05 and add \$300.00.	More than \$20,000, multiply the excess over \$20,000 by .05 and add \$600.00.	More than \$16,000, multiply the excess over \$16,000 by .05 and add \$480.00.
EXAMPLE: If the amount on Line 3 is \$13,000 enter \$450.00 on Line 4. \$13,000 - \$10,000 = \$3,000 \$3,000 x .05 = \$150.00 \$150.00 + \$300.00 = \$450.00	EXAMPLE: If the amount on Line 3 is \$22,500 enter \$725.00 on Line 4. \$22,500 - \$20,000 = \$2,500 \$2,500 x .05 = \$125.00 \$125.00 + \$600.00 = \$725.00	EXAMPLE: If the amount on Line 3 is \$20,000 enter \$680.00 on Line 4. \$20,000 - \$16,000 = \$4,000 \$4,000 x .05 = \$200.00 \$200.00 + \$480.00 = \$680.00

TABLE C - PERSONAL TAX CREDITS FOR 2003 TAXABLE YEAR

Use your filing status shown on the front of Form CT-1040X and your CONNECTICUT AGI (From Tax Calculation Schedule, Line 1) to determine your decimal amount.

	Single		Married Filing	Filing Jointly/Qualified Widow(er)		(er) Married Filing Separately Head of Househo			Dintly/Qualified Widow(er) Married Filing Separate		ld
CONNECT	TICUT AGI	DECIMAL	CONNEC.	TICUT AGI	DECIMAL	CONNECT	FICUT AGI	DECIMAL	CONNEC	TICUT AGI	DECIMAL
More Than	Less Than Or Equal To	AMOUNT	More Than	Less Than Or Equal To	AMOUNT	More Than	Less Than Or Equal To	AMOUNT	More Than	Less Than Or Equal To	AMOUNT
\$12,500	\$15,600	.75	\$24,000	\$30,000	.75	\$12,000	\$15,000	.75	\$19,000	\$24,000	.75
\$15,600	\$16,100	.70	\$30,000	\$30,500	.70	\$15,000	\$15,500	.70	\$24,000	\$24,500	.70
\$16,100	\$16,600	.65	\$30,500	\$31,000	.65	\$15,500	\$16,000	.65	\$24,500	\$25,000	.65
\$16,600	\$17,100	.60	\$31,000	\$31,500	.60	\$16,000	\$16,500	.60	\$25,000	\$25,500	.60
\$17,100	\$17,600	.55	\$31,500	\$32,000	.55	\$16,500	\$17,000	.55	\$25,500	\$26,000	.55
\$17,600	\$18,100	.50	\$32,000	\$32,500	.50	\$17,000	\$17,500	.50	\$26,000	\$26,500	.50
\$18,100	\$18,600	.45	\$32,500	\$33,000	.45	\$17,500	\$18,000	.45	\$26,500	\$27,000	.45
\$18,600	\$19,100	.40	\$33,000	\$33,500	.40	\$18,000	\$18,500	.40	\$27,000	\$27,500	.40
\$19,100	\$20,800	.35	\$33,500	\$40,000	.35	\$18,500	\$20,000	.35	\$27,500	\$34,000	.35
\$20,800	\$21,300	.30	\$40,000	\$40,500	.30	\$20,000	\$20,500	.30	\$34,000	\$34,500	.30
\$21,300	\$21,800	.25	\$40,500	\$41,000	.25	\$20,500	\$21,000	.25	\$34,500	\$35,000	.25
\$21,800	\$22,300	.20	\$41,000	\$41,500	.20	\$21,000	\$21,500	.20	\$35,000	\$35,500	.20
\$22,300	\$26,000	.15	\$41,500	\$50,000	.15	\$21,500	\$25,000	.15	\$35,500	\$44,000	.15
\$26,000	\$26,500	.14	\$50,000	\$50,500	.14	\$25,000	\$25,500	.14	\$44,000	\$44,500	.14
\$26,500	\$27,000	.13	\$50,500	\$51,000	.13	\$25,500	\$26,000	.13	\$44,500	\$45,000	.13
\$27,000	\$27,500	.12	\$51,000	\$51,500	.12	\$26,000	\$26,500	.12	\$45,000	\$45,500	.12
\$27,500	\$28,000	.11	\$51,500	\$52,000	.11	\$26,500	\$27,000	.11	\$45,500	\$46,000	.11
\$28,000	\$50,000	.10	\$52,000	\$96,000	.10	\$27,000	\$48,000	.10	\$46,000	\$74,000	.10
\$50,000	\$50,500	.09	\$96,000	\$96,500	.09	\$48,000	\$48,500	.09	\$74,000	\$74,500	.09
\$50,500	\$51,000	.08	\$96,500	\$97,000	.08	\$48,500	\$49,000	.08	\$74,500	\$75,000	.08
\$51,000	\$51,500	.07	\$97,000	\$97,500	.07	\$49,000	\$49,500	.07	\$75,000	\$75,500	.07
\$51,500	\$52,000	.06	\$97,500	\$98,000	.06	\$49,500	\$50,000	.06	\$75,500	\$76,000	.06
\$52,000	\$52,500	.05	\$98,000	\$98,500	.05	\$50,000	\$50,500	.05	\$76,000	\$76,500	.05
\$52,500	\$53,000	.04	\$98,500	\$99,000	.04	\$50,500	\$51,000	.04	\$76,500	\$77,000	.04
\$53,000	\$53,500	.03	\$99,000	\$99,500	.03	\$51,000	\$51,500	.03	\$77,000	\$77,500	.03
\$53,500	\$54,000	.02	\$99,500	\$100,000	.02	\$51,500	\$52,000	.02	\$77,500	\$78,000	.02
\$54,000	\$54,500	.01	\$100,000	\$100,500	.01	\$52,000	\$52,500	.01	\$78,000	\$78,500	.01
\$54,500	and up	.00	\$100,500	and up	.00	\$52,500	and up	.00	\$78,500	and up	.00

Form CT-1040TCS (Rev. 12/03)

Form CT-1040X

Amended Connecticut Income Tax Return and Instructions

Purpose: Use this form to amend a previously-filed 2004 Connecticut income tax return for individuals. This form may not be used to amend any other year's return. Do not use this form to amend **Form CT-1041** or **Form CT-1065/CT-1120SI**.

If **Form CT-1040X** is filed to have an overpayment of Connecticut income tax refunded or credited, it must be filed before the Connecticut statute of limitations expires. Generally, the Connecticut statute of limitations for refunding or crediting

any Connecticut income tax overpayment expires three years after the due date of the return, but if a timely request for an extension of time to file a return was filed, the statute of limitations expires three years after the extended due date of the return, or three years after the date of filing the return, whichever is earlier. If you were required to file an amended return, but failed to do so, a penalty may be imposed. Interest will also be assessed on any additional Connecticut income tax not paid on or before the due date.

The following circumstances require the filing of Form CT-1040X:

	$\mathbf{E}^{\mathbf{H}}_{\mathbf{h}}$ = $\mathbf{E}_{\mathbf{h}}$ = $\mathbf{E}_$
1. The IRS or federal courts change or correct your federal income tax return, and the change or correction results in your Connecticut income tax being overpaid or underpaid.	File Form CT-1040X no later than 90 days after the final determination. If you file Form CT-1040X no later than 90 days after the final determination, any Connecticut income tax overpayment resulting from the final determination will be refunded or credited to you, even if the Connecticut statute of limitations has otherwise expired.
2. You filed a timely amended federal income tax return, and the amendment results in your Connecticut income tax being overpaid or underpaid.	File Form CT-1040X no later than 90 days after the date you filed your timely amended federal return. If you file Form CT-1040X no later than 90 days after the date of filing the timely amended federal income tax return, any Connecticut income tax overpayment resulting from filing the timely amended federal income tax return will be refunded or credited to you, even if the Connecticut statute of limitations has otherwise expired.
3. You claimed a credit for income tax paid to a qualifying jurisdiction on your original income tax return and the tax officials or courts of that qualifying jurisdiction made a change or correction to your income tax return and the change or correction results in your Connecticut income tax being overpaid or underpaid (by increasing or decreasing the amount of your allowable credit).	File Form CT-1040X no later than 90 days after the final determination. If you file Form CT-1040X no later than 90 days after the final determination, any Connecticut income tax overpayment resulting from the final determination will be refunded or credited to you, even if the Connecticut statute of limitations has otherwise expired.
4. You claimed a credit for income tax paid to a qualifying jurisdiction on your original income tax return and you filed a timely amended income tax return with that qualifying jurisdiction, and the amendment results in your Connecticut income tax being overpaid or underpaid (by increasing or decreasing the amount of your allowable credit).	File Form CT-1040X no later than 90 days after the date you filed your amended return with the qualifying jurisdiction. If you file Form CT-1040X no later than 90 days after the final determination, any Connecticut income tax overpayment resulting from the final determination will be refunded or credited to you, even if the Connecticut statute of limitations has otherwise expired.
5. If none of the above circumstances apply, but you made a mistake or omission on your Connecticut income tax return, and the mistake or omission results in your Connecticut income tax being overpaid or underpaid.	File Form CT-1040X no later than three years after the due date of your return, or if you filed a timely request for an extension of time to file, three years after the date of filing the return, or three years after the extended due date, whichever is earlier.

Do not file Form CT-1040X for any of the following reasons:

- To have an overpayment refunded instead of applied to next year's estimated tax or to change your contributions to designated charities. The elections that you made on your original return cannot be changed by filing Form CT-1040X.
- To amend your Connecticut income tax return for an earlier year in order to claim a credit for income tax paid on income which was included in your Connecticut adjusted gross income for that year and which you repaid in a later taxable year. File **Schedule CT-1040CRC**, *Claim of Right Credit*, with your Connecticut income tax return for the later taxable year.

Financial Disability: If you are financially disabled, as defined in I.R.C. §6511(h)(2), the time for having an overpayment of Connecticut income tax refunded or credited to you is extended for as long as you are financially disabled. You are considered financially disabled if you are unable to manage your own affairs by reason of a medically determinable physical or mental impairment that has lasted or can be expected to last for a continuous period of not less than 12 months. You are not considered financially disabled during any period that your spouse or any other person is authorized to act on your behalf in financial matters.

Instructions for Schedule 2 - Credit for Income Taxes Paid to Qualifying Jurisdictions, are included in the instructions for Form CT-1040 and Form CT-1040NR/PY.

Steps to Completing Form CT-1040X

Step 1 - Refer to your original return and identify all changes that need to be made.

Step 2 - Find corresponding line items on **Form CT-1040X**. Line numbers on **Form CT-1040X** may be different from the line numbers on your original return.

Step 3 - Complete *Schedules 1, 2,* and *3.* Enter the corrected amounts for each line. If you are not making corrections, enter the amounts reported on your original return.

Step 4 - Use Column A to enter the amounts shown on your original or previously adjusted return. Line numbers on **Form CT-1040X** may be different from the line numbers on your original return. For example, if you telefiled your Connecticut income tax return, add the amounts reported on **Connecticut Telefile Tax Return**, Line 11 and Line 12, and subtract the amount reported on Line 9 from the total. Enter the result on **Form CT-1040X**, Line 10, Column A.

Step 5 - Use Column B to enter the net increase or decrease for each line that you are changing.

Step 6 - Explain each change in the space provided on the front of **Form CT-1040X.**

Step 7 - Use Column C to report the corrected amounts for each line. If there is no change, enter the amount from Column A in Column C.

Form CT-1040X Instructions

Filing Status

Generally, your filing status must match your federal income tax filing status for the year. However, when one spouse is a **Connecticut resident** or a **nonresident** and the other spouse is a **part-year resident**, **each** spouse who is required to file a Connecticut income tax return **must** file as "*married filing separately*." When one spouse is a **Connecticut resident** and the other is a **nonresident**, each spouse who is required to file a Connecticut income tax return **must** file as "*married filing separately*," **unless** they file jointly for federal income tax purposes, **and** they elect to be treated as if both were Connecticut residents for the entire taxable year. See *Special Rules for Married Individuals*, in the instructions to **Form CT-1040EZ**, **Form CT-1040**, or **Form CT-1040NR/PY**. Line 2 and Line 4 - Enter the amount from *Schedule 1*, Line 39 on Line 2, Column C and the amount from *Schedule 1*, Line 50 on Line 4, Column C.

Lines 6 through 9 - Nonresidents and Part-Year Residents Only: Refer to your previously filed Form CT-1040NR/PY when completing this section. Attach a copy of your corrected Schedule CT-SI, Nonresident or Part-Year Resident Schedule of Income from Connecticut Sources. Part-Year Residents: Also attach a copy of your corrected Schedule CT-1040AW, Part-Year Resident Income Allocation.

Line 8 - Calculate the tax on the amount you entered on Line 7, Column C, using the *2004 Tax Calculation Schedule,* below. Enter the result on Line 8, Column C.

Line 10 - Residents: Calculate the tax on the amount you entered on Line 5, Column C, using the 2004 Tax Calculation Schedule, below. Enter the result on Line 10, Column C.

Nonresidents and Part-Year Residents: Multiply Line 9, Column C by Line 8, Column C. Enter the result on Line 10, Column C.

Line 11 - Residents and Part-Year Residents: Enter the amount from *Schedule 2*, Line 59 on Line 11, Column C. See instructions to Form CT-1040 or Form CT-1040NR/PY.

Line 13 - If changes are being made to your Connecticut Alternative Minimum Tax, you must complete a corrected Form CT-6251. Write the word *"AMENDED"* across the top, and attach it to Form CT-1040X.

Line 15 - Residents: Enter the amount from *Schedule 3,* Line 68 on Line 15, Column C.

Nonresidents and Part-Year Residents: Enter "0" on Line 15, Column C.

Line 17 - If changes are being made to your Adjusted Net Connecticut Minimum Tax Credit, you must complete a corrected Form CT-8801. Write the word *"AMENDED"* across the top, and attach it to Form CT-1040X.

Line 19 - If changes are being made to your Connecticut Individual Use Tax, you must complete a corrected individual use tax schedule or worksheet. Write the word *"AMENDED"* across the top, and attach it to **Form CT-1040X**.

Line 21 - If changes are being made to your Connecticut income tax withholding, complete a corrected **Schedule CT-1040WH**, *Connecticut Income Tax Withholding*. Write the word *"AMENDED"* across the top, and attach it to **Form CT-1040X**. Also attach federal Forms W-2, W-2C, W-2G, and 1099.

2004 TAX CALCULATION SCHEDULE

1. Residents: Enter the amount from 2004 Form CT-1040X, Line 5, Column C. Nonresidents and Part-Year Residents: Enter the amount from 2004 Form CT-1040X, Line 7, Column C.	1.		
2. Enter Personal Exemption (See TABLE A , Page 6)	2.		
3. Connecticut Taxable Income (Subtract Line 2 from Line 1. If less than zero, enter "0.")	3.		
4. Enter Connecticut Income Tax (See TABLE B, Page 6)	4.		
5. Enter Decimal Amount (See TABLE C , Page 6. If zero, enter "0.")	5.	•	
6. Multiply the amount on Line 4 by the decimal amount on Line 5.	6.		
 CONNECTICUT INCOME TAX (Subtract Line 6 from Line 4) Residents: Enter this amount on 2004 Form CT-1040X, Line 10, Column C. Nonresidents and Part-Year Residents: Enter this amount on Form CT-1040X, Line 8, Column C. 	7.		

Interest

Interest at 1% (.01) per month or fraction of a month will continue to accrue from the original due date until the tax is paid in full. A month is measured from the 16th day of the first month to the fifteenth day of the next month. Any fraction of a month is considered a whole month.

Schedule 1 - Modifications to Federal Adjusted Gross Income

Enter the corrected amounts for each line. If you are not making corrections, enter the amounts reported on your original return. Enter all amounts as positive numbers. See instructions for **Form CT-1040** or **Form CT-1040NR/PY**.

Additions to Federal Adjusted Gross Income

Line 31 - Interest on State and Local Government Obligations Other Than Connecticut

Enter the total amount of interest income derived from state and municipal government obligations (other than obligations of the State of Connecticut or its municipalities) which is not taxed for federal income tax purposes. Do not enter interest income derived from government obligations of Puerto Rico, Guam, American Samoa, or U.S. Virgin Islands.

Line 32 - Mutual Fund Exempt-Interest Dividends From Non-Connecticut State or Municipal Government Obligations Other Than Connecticut

Enter the total amount of exempt-interest dividends received from a mutual fund that are derived from state and municipal government obligations, other than obligations of the State of Connecticut or its municipalities. If the exempt-interest dividends are derived from obligations of Connecticut and other states, enter only the percentage derived from non-Connecticut obligations. Do not enter exempt-interest dividends derived from government obligations of Puerto Rico, Guam, American Samoa, or U.S. Virgin Islands.

Line 33 - Special Depreciation Allowance for Qualified Property Placed in Service Prior to September 11, 2004

If you filed federal Form 4562, Depreciation and Amortization (Including Information on Listed Property), and claimed a special depreciation allowance for qualified property placed in service during the 2004 taxable year, you will be required to add back all or part of that bonus depreciation on Line 33. See **Special Notice 2003(21)**, *2003 Legislation Affecting the Connecticut Income Tax*.

Line 34 - Taxable Amount of Lump-Sum Distributions From Qualified Plans Not Included in Federal AGI

If you filed federal Form 4972, Tax On Lump-Sum Distributions, with your federal Form 1040 to compute the tax on any part of a distribution from a qualified plan, enter **that** part of the distribution on Line 34. Do not enter any part of the distribution reported on federal Form 1040, Line 16a; federal Form 1040A, Line 12a; or federal Form 1040, Schedule D.

Line 35 - Beneficiary's Share of Connecticut Fiduciary Adjustment

If you have any income from an estate or trust, your share of any Connecticut modifications (that is, your share of the Connecticut fiduciary adjustment) that apply to such income will be shown on **Form CT-1041**, *Connecticut Income Tax Return for Trusts and Estates, Schedule B*, Part 1, Column 5. Your share of these modifications should be provided to you by the fiduciary. If your share of these modifications is an amount greater than zero,

enter the amount on Line 35. If the amount is less than zero, enter the amount on Line 46. If you are a beneficiary of more than one trust or estate, enter the net amount of all such modifications, if greater than zero, on Line 35.

Line 36 - Loss on Sale of Connecticut State and Local Government Bonds

Enter the total losses from the sale or exchange of notes, bonds, or other obligations of the State of Connecticut or its municipalities used in determining gain (loss) for federal income tax purposes, whether or not the entire loss is used in computing federal adjusted gross income.

Line 38 - Other

See instructions for Form CT-1040 or Form CT-1040NR/PY for information.

Subtractions From Federal Adjusted Gross Income

Line 40 - Interest on U.S. Government Obligations

Enter the total amount of interest income (to the extent includible in federal adjusted gross income) derived from U.S. government obligations, which federal law prohibits states from taxing (for example, U.S. government bonds such as Savings Bonds Series EE and Series HH, U.S. Treasury bills and notes).

For Series EE U.S. Savings Bonds, you may include **only** the amount of interest subject to federal income tax after exclusion of the amounts reported on federal Form 8815. In general, you will report the net taxable amount on federal Form 1040, Schedule B or federal Form 1040A, Schedule 1.

Do not enter the amount of interest income derived from Federal National Mortgage Association (Fannie Mae) bonds, Government National Mortgage Association (Ginnie Mae) bonds, and Federal Home Loan Mortgage Corporation (Freddie Mac) securities. Federal law does not prohibit states from taxing interest income derived from these obligations, and this interest income is taxable for Connecticut income tax purposes. Do not enter the amount of interest paid on any federal income tax refund.

Line 41 - Exempt Dividends From Certain Qualifying Mutual Funds Derived From U.S. Government Obligations

Enter the total amount of exempt dividends received from a qualifying mutual fund that are derived from U.S. government obligations. A mutual fund is a qualifying fund if, **at the close of EACH quarter** of its taxable year, at least 50% of the value of its assets consists of U.S. government obligations. The percentage of dividends that are exempt dividends should be reported to you by the mutual fund.

Do not enter the amount of dividend income derived from Federal National Mortgage Association (Fannie Mae) bonds, Government National Mortgage Association (Ginnie Mae) bonds, and Federal Home Loan Mortgage Corporation (Freddie Mac) securities. Federal law does not prohibit states from taxing income derived from these obligations, and this income is taxable for Connecticut income tax purposes.

Line 42 - Social Security Benefit Adjustment

If your filing status is **Single** or **Married Filing Separately** and the amount reported on **Form CT-1040X**, Line 1, Column C is **less than \$50,000**; or **Married Filing Jointly** or **Head of Household** and the amount reported on **Form CT-1040X**, Line 1, Column C is **less than \$60,000**, enter on Line 42 the amount of federally taxable Social Security benefits from 2004 federal Form 1040, Line 20b, or federal Form 1040A, Line 14b. If your federal adjusted gross income is above the threshold for your filing status, and you used the worksheets contained in the instructions to federal Form 1040 or federal Form 1040A to calculate the amount of taxable Social Security benefits, complete the *Social Security Benefit Adjustment Worksheet* below and enter the amount from Line F on Line 42. If you did not use these worksheets, but instead used worksheets contained in federal Publication 590 or federal Publication 915, see **Announcement 2001(4)**, *Taxability of Social Security Benefits for Connecticut Income Tax Purposes.*

Line 43 - Refunds of State and Local Income Taxes

Enter the amount of taxable refunds of state and local income taxes reported on Line 10 of your federal Form 1040. If Line 10 of your federal Form 1040 is blank, or if you filed federal Forms 1040A, 1040EZ, or telefiled your federal return, enter "0."

Line 44 - Tier 1 and Tier 2 Railroad Retirement Benefits and Supplemental Annuities

If you received Tier 1 or Tier 2, or both, railroad retirement benefits and supplemental annuities during 2004, you may deduct the amount included in your federal adjusted gross income but only to the extent such benefits were not already subtracted from federal adjusted gross income on Line 42 (Social Security Benefit Adjustment). Enter on Line 44 the balance not already subtracted on Line 42 of Tier 1 and Tier 2 railroad retirement benefits reported on federal Form 1040, Line 16b or Line 20b, or federal Form 1040A, Line 12b or Line 14b. Likewise, enter the amount of railroad unemployment benefits, including sickness benefits paid in lieu of unemployment benefits, to the extent included in your federal adjusted gross income.

Line 45 - Special Depreciation Allowance for Qualified Property Placed in Service During the Preceding Year If you added bonus depreciation to your federal adjusted gross income on Line 32 of your 2003 Form CT-1040, you may subtract 25% of that bonus depreciation amount. See Special Notice **2003(21)**, 2003 Legislation Affecting the Connecticut Income Tax.

Line 46 - Beneficiary's Share of Connecticut Fiduciary Adjustment

If you have any income from an estate or trust, your share of any Connecticut modifications (that is, your share of the Connecticut fiduciary adjustment) that apply to such income will be shown on **Form CT-1041**, *Connecticut Income Tax Return for Trusts and Estates, Schedule B*, Part 1, Column 5. Your share of these modifications should be provided to you by the fiduciary. If your share of these modifications is an amount less than zero, enter the amount on Line 46. If the amount is greater than zero, enter the amount on Line 35.

If you are a beneficiary of more than one trust or estate, enter the net amount of all such modifications, if less than zero, on Line 46.

Line 47 - Gain on Sale of Connecticut State and Local Government Bonds

Enter the total of all gains from the sale or exchange of notes, bonds, or other obligations of the State of Connecticut or its municipalities used in determining gain (loss) for federal income tax purposes.

Line 49 - Other

See instructions for Form CT-1040 or Form CT-1040NR/PY for information.

Schedule 2 - Credit for Income Taxes Paid to Qualifying Jurisdictions

Enter the corrected amounts for each line. If you are not making corrections, enter the amounts reported on your original return. Instructions for *Schedule 2 - Credit for Income Taxes Paid to Qualifying Jurisdictions*, are included in the instructions for **Form CT-1040** and **Form CT-1040NR/PY**.

LINE 42 - SOCIAL SECURITY BENEFIT ADJUSTMENT WORKSHEET						
Enter the amount from Form CT-1040X, Line 1, Column C.						
If your filing status is Single or Married Filing Separately , is the amount on Line 1 \$50,000 or more?						
Yes: Complete this worksheet.						
No: Do not complete this worksheet. Enter the amount of federally taxable Social Security Benefits yo Form 1040, Line 20b, or federal Form 1040A, Line 14b, on Line 42.	u rep	orted on federal				
If your filing status is Married Filing Jointly or Head of Household, is the amount on Line 1 \$60,000 or more?						
Yes: Complete this worksheet.						
No: Do not complete this worksheet. Enter the amount of federally taxable Social Security Benefits Form 1040, Line 20b, or federal Form 1040A, Line 14b, on Line 42.	s you	reported on federal				
A. Enter the amount reported on your 2004 federal Social Security Benefits Worksheet, Line 1.	А.					
(If Line A is zero or less, stop here and enter "0" on Line 42. Otherwise, go to Line B.)						
B. Enter the amount reported on your 2004 federal Social Security Benefits Worksheet, Line 9.	B.					
If Line B is zero or less, stop here and enter "0" on Line 42. Otherwise, go to Line C.						
C. Enter the lesser of Line A or Line B.	C.					
D. Multiply Line C by 25% (.25).	D.					
E. Taxable amount of Social Security benefits reported on your 2004 federal Social Security Benefits Worksheet, Line 18.	E.					
F. Social Security Benefit Adjustment - Subtract Line D from Line E. Enter the amount here and on Form CT-1040X, Schedule 1, Line 42. (If Line D is greater than or equal to Line E, enter "0.")	F.					

Form CT-1040X

AMENDED CONNECTICUT INCOME TAX RETURN FOR INDIVIDUALS

2004

(Rev. 12/04)	AMENDED CONNECTICUT INCOM	E TAX RETURN FO	R INDIVIDUALS	
For the year	January 1 - December 31, 2004, or other taxable year > beginnir	ıg , 2		,
	Your First Name and Middle Initial Last Name		Social Security	y Number
-				
Please	If a <i>JOINT</i> Return, Spouse's First Name and Middle Initial Last Name			ial Security Number
Print or	Home Address (number and street), Apartment Number, PO Box		▶ Your Telephone Nu	•
Туре	Home Address (number and sireet), Apartment Number, PO Box			Inder
	City, Town, or Post Office State	ZIP Code	DRS USE ONLY	
			► -	- 20
Filing Status	:: On original return:	ualifying widow(er)	Married filing separately	✓ ► ☐ Head of household
	On this return: ► Single ► Married filing jointly/qu			✓ ► ☐ Head of household
Are you ame	ending your return as a result of federal or another state's chang	es? (See instructions)	► YES ►	NO
,	6	e date of other state's cl	0	1
	ttach a copy of the IRS audit results, federal Form 1040X, the other s			
	e space below the line number for each item you are char schedules for items changed. Write your name and Socia			e. Attach supporting
	schedules for items changed. Write your name and socia	a Security Number (n an attachments.	
			r as B. Net change increas	
		A. Original amount or previously adjuste		
	1. Federal Adjusted Gross Income (from federal Form 1040,			
	Line 36; Form 1040A, Line 21; Form 1040EZ, Line 4; or federal TeleFile Tax Record, Line I)	1		▶ 00
	2. Additions, if any (See instructions)			► 00
Income	3. Add Line 1 and Line 2			► 00
	4. Subtractions, if any (See instructions)			► 00
	5. Connecticut Adjusted Gross Income (Subtract Line 4 from Line 3			
Resident	s go to Line 10; Nonresidents and Part-Year Residents go to Line 6			▶ 00
Nonresidents	 Enter your income from Connecticut sources from Schedule CT-SI; (If less than or equal to zero, enter "0.") 	6		▶ 00
and Part-Year	7. Enter the greater of Line 5 or Line 6 (If zero, go to Line 10 and enter "0.")	7		▶ 00
Residents	8. Income Tax (From Tax Calculation Schedule, see instructions).	8		▶ 00
Only	9. Divide Line 6 by Line 5 (If Line 6 is equal to or greater than Line 5, enter 1.0000.)	9 •		
	10. Income Tax (See instructions)			▶ 00
	11. Credit for income taxes paid to qualifying jurisdictions			
	(See instructions) Residents and Part-Year Residents only			► <u>00</u>
	12. Subtract Line 11 from Line 10			► <u>00</u>
	13. Connecticut Alternative Minimum Tax (from Form CT-6251)			► <u>00</u>
Тах	14. Add Line 12 and Line 13	.14		▶ 00
	 Credit for property tax paid on your primary residence and/or motor vehicle. Residents only (See instructions) 	. 15		▶ 00
	16. Subtract Line 15 from Line 14 (If less than or equal to zero, enter "0.")	. 16		▶ 00
	17. Adjusted Net Connecticut Minimum Tax Credit (from Form CT-8801)	. 17		▶ 00
	18. Connecticut Income Tax (Subtract Line 17 from Line 16)	. 18		▶ 00
	19. Individual Use Tax (See instructions)	. 19		▶ 00
	20. Total Tax (Add Line 18 and Line 19)	. 20		▶ 00
	21. Connecticut tax withheld (See instructions)	.21		▶ 00
	 All 2004 estimated Connecticut income tax payments (including an overpayments applied from a prior year) and extension payments 			00
Payments	 Amounts paid with original return, plus additional tax paid after it was filed 	. 23		00
	24. Total Payments (Add Lines 21, 22, and 23)	. 24		00
	25. Overpayment, if any, as shown on original return (or as previous			
	26. Subtract Line 25 from Line 24		2	
Refund	27. If Line 26, Column C, is greater than Line 20, Column C, enter	the amount overpaid	REFUND 2	27 • 00
Amount	28. If Line 20, Column C, is greater than Line 26, Column C, enter	-		
You Owe	29. Interest (Multiply Line 28 by number of months or fraction there	of, then by 1% (.01))		
	30. Amount you owe with this return (Add Line 28, Column C, and	Line 29, Column C) A	MOUNT YOU OWE 3	30 ► 00

ATTACH A COPY OF ALL APPLICABLE SCHEDULES AND FORMS TO THIS RETURN SEE MAILING INSTRUCTIONS ON REVERSE – TAXPAYERS MUST SIGN DECLARATION ON REVERSE

SCHEDULE 1 MODIFICATIONS TO FEDERAL ADJUSTED GROSS INCOME (Enter all amounts as positive numbers)

	31. Interest on state and local government obligations other than Connecticut	31	00
	 Mutual fund exempt-interest dividends from non-Connecticut state or municipal government obligations other than Connecticut 	32	00
Adjusted	33. Special depreciation allowance for qualified property placed in service prior to September 11, 2004	33	00
Gross Income	34. Taxable amount of lump-sum distributions from qualified plans not included in federal adjusted gross income	34	00
(See instructions,	35. Beneficiary's share of Connecticut fiduciary adjustment (Enter only if greater than zero)	35	00
Page 3)	36. Loss on sale of Connecticut state and local government bonds	36	 00
	37. Allocated for future use	37	
	38. Other - specify	38	00
	39. TOTAL ADDITIONS (Add Lines 31 through 38); Enter here and on Line 2, Column C, on the front of this form.	39	00
	40. Interest on U.S. government obligations	40	00
Subtractions	41. Exempt dividends from certain qualifying mutual funds derived from U.S. government obligations	41	00
From Federal	42. Social Security benefit adjustment (See Social Security Benefit Adjustment Worksheet, Page 4)	42	00
Adjusted	43. Refunds of state and local income taxes	43	00
Gross Income (See instructions,	44. Tier 1 and Tier 2 railroad retirement benefits and supplemental annuities	44	00
Page 3)	45. Special depreciation allowance for qualified property placed in service during the preceding year	45	00
0	46. Beneficiary's share of Connecticut fiduciary adjustment (Enter only if less than zero)	46	00
	47. Gain on sale of Connecticut state and local government bonds	47	 00
	48. Allocated for future use	48	 [[]]]]]]
	49. Other - specify (Do not include out-of-state income)	49	00
	50. TOTAL SUBTRACTIONS (Add Lines 40 through 49); Enter here and on Line 4, Column C, on the front of this form.	50	00

SCHEDULE 2 CREDIT FOR INCOME TAXES PAID TO QUALIFYING JURISDICTIONS (See instructions for Form CT-1040 or Form CT-1040NR/PY)

	51. MODIFIED CONNECTICUT ADJUSTED GROSS INCOME		51		00	
		COLUMN A	4	COLUMN B		
Important:	FOR EACH COLUMN, ENTER THE FOLLOWING:		Name	Code	Name	Code
You must attach a copy	52. Enter qualifying jurisdiction's name and two-letter code	52				
of your return filed with the	53. Non-Connecticut income included on Line 51 and reported on a qualifying jurisdiction's income tax return (from <i>Schedule 2 Worksheet</i>)	53		00		00
qualifying	54. Divide Line 53 by Line 51 (may not exceed 1.0000)	54	•	1	•	
jurisdiction(s) or your credit	55. Income tax liability (Subtract Line 15, Column C, from Line 10, Column C)	55		00		00
will be	56. Multiply Line 54 by Line 55	56		00		00
disallowed.	57. Income tax paid to a qualifying jurisdiction	57		00		00
	58. Enter the lesser of Line 56 or Line 57	58		00		00
	59. TOTAL CREDIT (Add Line 58, all columns) Enter here and on Line 11, Column C, on the front of this form.			59		00
Make your check or money order payable to: "Commissioner of Revenue Services" To ensure proper posting of your payment, write your Social Security Number(s) and "2004 Form CT-1040X" on your check or money order.			d P	O Box 2	ent of Revenue Se 978 CT 06104-2978	rvices

I declare under penalty of law that I have examined this return (including any accompanying schedules and statements) and, to the best of my knowledge and belief, it is true, complete, and correct. I understand the penalty for willfully delivering a false return to DRS is a fine of not more than \$5,000, or imprisonment for not more than five years, or both. The declaration of a paid preparer other than the taxpayer is based on all information of which the preparer has any knowledge.

Sign	Your Signature	Date	Spouse's Signature (if joint return)	Date
Here				
Keep a	Paid Preparer's Signature	Date	Telephone Number	Preparer's SSN or PTIN
copy for				
	Firm's Name, Address, and ZIP Code			FEIN
records.				

Schedule 3 - (Connecticut Residents Only) Credit for Property Taxes Paid on Your Primary Residence and/or Motor Vehicle PROPERTY TAX CREDIT WORKSHEET (Connecticut Residents Only)

Qualifying Property	Primary Residence		Auto 1		Auto 2 (Married Filing Jointly On	ıly)
Name of Connecticut Tax Town or District						
Description of Property If primary residence, enter street address. If motor vehicle, enter year, make, and model.						
List or Bill Number (if available)						
Date(s) Paid (See instructions, below)	/_ / 2004		/_ / 2004		// 2004	
	/_ / 2004		// 2004		// 2004	
Amount Paid	60.	00	61.	00	62.	00
63. Total Property Tax Paid (add Lines 60,	61, and 62.)				63.	00
64. Maximum property tax credit allowed					64. 350	00
65. Enter the lesser of Line 63 or Line 64					65.	00
66. Enter the decimal amount for your filin as it appears below . (If zero, your cro				/	66.	
67. Multiply Line 65 by Line 66					67.	00
68. Subtract Line 67 from Line 65. Enter	here and on Line 15, Column C, o	n the	e front of this form.		68.	00

Line Instructions

Enter the corrected amounts for each line. If you are not making corrections, enter the amounts reported on your original return. Instructions for *Schedule 3 - Property Tax Credit Worksheet,* are included in the instructions for **Form CT-1040, Form CT-1040EZ,** or **Connecticut Telefile Tax Return**.

Line 60 - Primary Residence

Enter the total amount of property tax paid on your primary residence.

Line 61 - Auto 1

Enter the total amount of property tax paid on your motor vehicle.

Line 62 - Married Filing Jointly Only - Auto 2

Enter the total amount of property tax paid on your second motor vehicle.

Line 66 - Decimal Amount

Enter "0" on Line 66 and enter the amount from Line 65 on Line 68 if your:

Filing status is:	Connecticut adjusted gross income is:
Single	\$ 55,000 or less
Married Filing Jointly	y\$100,500 or less
Married Filing Sepa	rately\$ 50,250 or less
Head of Household .	\$ 78,500 or less

Otherwise, enter the decimal amount from the *Property Tax Credit Table* (below) on **Form CT-1040X**, *Schedule 3*, Line 66.

PROPERTY TAX CREDIT TABLE										
Use your	filing status shown on F	orm CT-1040X and y	our Con	necticut AGI - I	Form CT-1040X, Line 5,	Column C.				
Connecticut	AGI is:			Connecticut	AGI is:					
More Than	Less Than or Equal to	Decimal Amount	<u>></u>			Decimal Amount				
\$0	\$55,000	0	ut I	\$0	\$100,500	0				
\$55,000	\$65,000	.10	o.	\$100,500	\$110,500	.10				
\$65,000	\$75,000	.20	<u>ح</u>	\$110,500	\$120,500	.20				
\$75,000	\$85,000	.30	bu	\$120,500	\$130,500	.30				
\$85,000	\$95,000	.40	- E	\$130,500	\$140,500	.40				
\$95,000	\$105,000	.50		\$140,500	\$150,500	.50				
\$105,000	\$115,000	.60	p	\$150,500	\$160,500	.60				
\$115,000	\$125,000	.70	Ŀ.	\$160,500	\$170,500	.70				
\$125,000	\$135,000	.80	ar	\$170,500	\$180,500	.80				
\$135,000	\$145,000	.90	Š	\$180,500	\$190,500	.90				
\$145,000	and up	1.00		\$190,500	and up	1.00				
Connecticut	AGI is:			Connecticut	AGI is:					
		Decimal Amount	σ			Decimal Amount				
\$0	\$50,250	0	ō	\$0	\$78,500	0				
\$50,250	\$55,250	.10	Ę	\$78,500	\$88,500	.10				
\$55,250	\$60,250	.20	Se	\$88,500	\$98,500	.20				
\$60,250	\$65,250	.30	n	\$98,500	\$108,500	.30				
\$65,250	\$70,250	.40	Ĕ	\$108,500	\$118,500	.40				
\$70,250	\$75,250	.50		\$118,500	\$128,500	.50				
\$75,250	\$80,250	.60		\$128,500	\$138,500	.60				
\$80,250	\$85,250	.70	g	\$138,500	\$148,500	.70				
\$85,250	\$90,250	.80	e e	\$148,500	\$158,500	.80				
\$90,250	\$95,250	.90	I	\$158,500	\$168,500	.90				
\$95,250	and up	1.00		\$168,500	and up	1.00				
	Connecticut More Than \$0 \$55,000 \$65,000 \$75,000 \$105,000 \$105,000 \$115,000 \$115,000 \$115,000 \$1145,000 \$135,000 \$145,000 \$145,000 \$145,000 \$55,250 \$60,250 \$60,250 \$65,250 \$60,250 \$65,250 \$70,250 \$75,250 \$80,250 \$80,250	Connecticut AGI is:More ThanLess Than or Equal to $\$0$ \$55,000 $\$55,000$ \$65,000 $\$55,000$ \$65,000 $\$65,000$ \$75,000 $\$75,000$ \$85,000 $\$75,000$ \$85,000 $\$85,000$ \$95,000 $\$105,000$ \$105,000 $\$105,000$ \$115,000 $\$115,000$ \$1125,000 $\$115,000$ \$135,000 $\$135,000$ \$145,000 $\$145,000$ and upConnecticut AGI is:More ThanLess Than or Equal to $\$0$ \$50,250 $\$50,250$ \$60,250 $\$60,250$ \$65,250 $\$65,250$ \$70,250 $\$70,250$ \$75,250 $\$70,250$ \$75,250 $\$75,250$ \$80,250 $\$80,250$ \$85,250 $\$85,250$ \$90,250 $\$90,250$ \$95,250	Use your filing status shown on Form CT-1040X and yound of the second status of the s	Use your filing status shown on Form CT-1040X and your Con Connecticut AGI is: More Than Less Than or Equal to Decimal Amount More Than Less Than or Equal to Decimal Amount More Than Less Than or Equal to Decimal Amount More Than Less Than or Equal to Decimal Amount More Than Less Than or Equal to Decimal Amount More Than Less Than or Equal to 10 Set (10, 10) More Than Less Than or Equal to 10 More Than Less Than or Equal to 10 More Than Less Than or Equal to Decimal Amount More Than Less Than or Equal to Decimal Amount More Than Less Than or Equal to Decimal Amount More Than Less Than or Equal to Decimal Amount More Than Less Than or Equal to Decimal Amount More Than Less Than or Equal to Decimal Amount More Than Less Than or Equal to 10 Decimal Amount More Than Less Than or Equal to 10 Decimal Amount More Than Less Than or Equal to 10 Decimal Amount More Than Less Than or Equal to 10 Decimal Amount More Than Less Than or Equal to 10 Decimal Amount More Than Less Than or Equal to 10 More Than	Use your filing status shown on Form CT-1040X and your Connecticut AGI - F Connecticut AGI is: More Than Less Than or Equal to Decimal Amount \$0 \$55,000 \$55,000 \$55,000 \$75,000 \$75,000 \$105,000 \$105,000 \$105,000 \$105,000 \$105,000 \$105,000 \$105,000 \$115,000 \$105,000 \$115,000 \$115,000 \$115,000 \$115,000 \$115,000 \$115,000 \$115,000 \$115,000 \$115,000 \$115,000 \$115,000 \$115,000 \$115,000 \$115,000 \$115,000 \$105,000 \$105,000 \$105,000 \$105,000 \$105,000 \$105,000 \$105,000 \$105,000 \$105,000 \$105,000 \$105,000 \$105,000 \$105,000 \$105,000 \$105,000 \$105,000 \$105,000 \$115,000 \$105,000 \$105,000 \$115,000 \$100,500 \$108,000 \$100,500 \$108,000 \$108,000 \$108,500 \$50,250 \$0 \$50,250 \$0 \$50,250 \$0 \$50,250 \$0 \$50,250	Use your filing status shown on Form CT-1040X and your Connecticut AGI - Form CT-1040X, Line 5, Connecticut AGI is: Connecticut AGI is: More Than Less Than or Equal to Decimal Amount More Than Less Than or Equal to Decimal Amount More Than Less Than or Equal to Decimal Amount More Than Less Than or Equal to State \$0 \$55,000 0 \$0 \$100,500 \$110,500 \$110,500 \$120,500 \$110,500 \$120,500 \$110,500 \$120,500 \$130,500 \$140,500 \$120,500 \$140,500 \$120,500 \$140,500 \$120,500 \$140,500 \$120,500 \$140,500 \$120,500 \$140,500				

TABLE A - EXEMPTIONS FOR 2004 TAXABLE YEAR

Use your filing status shown on the front of Form CT-1040X and your CONNECTICUT AGI (From Tax Calculation Schedule, Line 1) to determine your exemption.

Single			Married Filing Jointly/Qualified Widow(er)			Married Filing Separately			Head of Household		
CONNEC	FICUT AGI			TICUT AGI		CONNEC	FICUT AGI		CONNECT	ICUT AGI	
More Than	Less Than Or Equal To	EXEMPTION	More Than	Less Than Or Equal To	EXEMPTION	More Than	Less Than Or Equal To	EXEMPTION	More Than	Less Than Or Equal To	EXEMPTION
\$ 0 \$25,250 \$26,250 \$28,250 \$30,250 \$31,250 \$31,250 \$33,250 \$33,250 \$34,250 \$36,250 \$37,250	\$25,250 \$26,250 \$27,250 \$29,250 \$30,250 \$31,250 \$32,250 \$34,250 \$34,250 \$35,250 \$36,250 \$37,250 and up	\$12,625 \$10,625 \$ 9,625 \$ 8,625 \$ 7,625 \$ 6,625 \$ 5,625 \$ 4,625 \$ 2,625 \$ 2,625 \$ 1,625 \$ 0	\$ 0 \$48,000 \$50,000 \$51,000 \$52,000 \$55,000 \$55,000 \$55,000 \$57,000 \$57,000 \$57,000 \$59,000 \$61,000 \$61,000 \$62,000 \$63,000 \$64,000 \$66,000 \$66,000 \$66,000 \$66,000 \$66,000 \$66,000 \$67,000 \$67,000 \$67,000 \$71,000	\$48,000 \$50,000 \$51,000 \$53,000 \$54,000 \$55,000 \$56,000 \$57,000 \$57,000 \$60,000 \$61,000 \$62,000 \$63,000 \$64,000 \$64,000 \$65,000 \$66,000 \$66,000 \$67,000 \$67,000 \$67,000 \$67,000 \$67,000 \$67,000 \$61,0000\$61,00	\$24,000 \$23,000 \$22,000 \$20,000 \$19,000 \$18,000 \$17,000 \$16,000 \$14,000 \$10,00	\$ 0 \$24,000 \$25,000 \$27,000 \$28,000 \$30,000 \$30,000 \$32,000 \$33,000 \$33,000 \$33,000 \$35,000	\$24,000 \$25,000 \$27,000 \$28,000 \$30,000 \$31,000 \$32,000 \$33,000 \$34,000 \$35,000 and up	\$12,000 \$11,000 \$9,000 \$8,000 \$7,000 \$6,000 \$5,000 \$4,000 \$3,000 \$2,000 \$1,000 \$0 \$0 \$0 \$1,000	\$ 0 \$38,000 \$40,000 \$41,000 \$42,000 \$44,000 \$44,000 \$44,000 \$46,000 \$47,000 \$47,000 \$47,000 \$47,000 \$51,000 \$51,000 \$51,000 \$55,000 \$55,000 \$56,000	\$38,000 \$40,000 \$41,000 \$42,000 \$44,000 \$44,000 \$45,000 \$47,000 \$47,000 \$50,000 \$50,000 \$51,000 \$52,000 \$55,000 \$55,000 \$55,000 and up	\$19,000 \$18,000 \$17,000 \$15,000 \$14,000 \$13,000 \$12,000 \$11,000 \$11,000 \$10,000 \$10,000 \$ 9,000 \$ 9,000 \$ 9,000 \$ 5,000 \$ 6,000 \$ 5,000 \$ 5,000 \$ 4,000 \$ 3,000 \$ 2,000 \$ 1,000 \$ 0 \$ 0

TABLE B - CONNECTICUT INCOME TAX FOR 2004 TAXABLE YEAR

Use your filing status shown on the front of Form CT-1040X.

Single/Married Filing Separately	Married Filing Jointly/Qualifying Widow(er)	Head of Household
If the amount on Line 3 of the Tax Calculation Schedule is:	If the amount on Line 3 of the Tax Calculation Schedule is:	If the amount on Line 3 of the Tax Calculation Schedule is:
Less than or equal to \$10,000, multiply by .03.	Less than or equal to \$20,000, multiply by .03.	Less than or equal to \$16,000, multiply by .03.
More than \$10,000, multiply the excess over \$10,000 by .05 and add \$300.00.	More than \$20,000, multiply the excess over \$20,000 by .05 and add \$600.00.	More than \$16,000, multiply the excess over \$16,000 by .05 and add \$480.00.
EXAMPLE: If the amount on Line 3 is \$13,000 enter \$450.00 on Line 4. \$13,000 - \$10,000 = \$3,000 \$3,000 x .05 = \$150.00 \$150.00 + \$300.00 = \$450.00	EXAMPLE: If the amount on Line 3 is \$22,500 enter \$725.00 on Line 4. \$22,500 - \$20,000 = \$2,500 \$2,500 x .05 = \$125.00 \$125.00 + \$600.00 = \$725.00	EXAMPLE: If the amount on Line 3 is \$20,000 enter \$680.00 on Line 4. \$20,000 - \$16,000 = \$4,000 \$4,000 x .05 = \$200.00 \$200.00 + \$480.00 = \$680.00

TABLE C - PERSONAL TAX CREDITS FOR 2004 TAXABLE YEAR

Use your filing status shown on the front of Form CT-1040X and your CONNECTICUT AGI (From Tax Calculation Schedule, Line 1) to determine your decimal amount.

Single		Married Filing	g Jointly/Qualifi	ied Widow(er)	Marr	ied Filing Separ	ately	He	ead of Househo	ld	
CONNECT	FICUT AGI	DECIMAL	DECIMAL CONNEC		DECIMAL	CONNECT	FICUT AGI	DECIMAL	CONNEC	TICUT AGI	DECIMAL
More Than	Less Than Or Equal To	AMOUNT	More Than	Less Than Or Equal To	AMOUNT	More Than	Less Than Or Equal To	AMOUNT	More Than	Less Than Or Equal To	AMOUNT
\$12,625	\$15,750	.75	\$24,000	\$30,000	.75	\$12,000	\$15,000	.75	\$19,000	\$24,000	.75
\$15,750	\$16,250	.70	\$30,000	\$30,500	.70	\$15,000	\$15,500	.70	\$24,000	\$24,500	.70
\$16,250	\$16,750	.65	\$30,500	\$31,000	.65	\$15,500	\$16,000	.65	\$24,500	\$25,000	.65
\$16,750	\$17,250	.60	\$31,000	\$31,500	.60	\$16,000	\$16,500	.60	\$25,000	\$25,500	.60
\$17,250	\$17,750	.55	\$31,500	\$32,000	.55	\$16,500	\$17,000	.55	\$25,500	\$26,000	.55
\$17,750	\$18,250	.50	\$32,000	\$32,500	.50	\$17,000	\$17,500	.50	\$26,000	\$26,500	.50
\$18,250	\$18,750	.45	\$32,500	\$33,000	.45	\$17,500	\$18,000	.45	\$26,500	\$27,000	.45
\$18,750	\$19,250	.40	\$33,000	\$33,500	.40	\$18,000	\$18,500	.40	\$27,000	\$27,500	.40
\$19,250	\$21,050	.35	\$33,500	\$40,000	.35	\$18,500	\$20,000	.35	\$27,500	\$34,000	.35
\$21,050	\$21,550	.30	\$40,000	\$40,500	.30	\$20,000	\$20,500	.30	\$34,000	\$34,500	.30
\$21,550	\$22,050	.25	\$40,500	\$41,000	.25	\$20,500	\$21,000	.25	\$34,500	\$35,000	.25
\$22,050	\$22,550	.20	\$41,000	\$41,500	.20	\$21,000	\$21,500	.20	\$35,000	\$35,500	.20
\$22,550	\$26,300	.15	\$41,500	\$50,000	.15	\$21,500	\$25,000	.15	\$35,500	\$44,000	.15
\$26,300	\$26,800	.14	\$50,000	\$50,500	.14	\$25,000	\$25,500	.14	\$44,000	\$44,500	.14
\$26,800	\$27,300	.13	\$50,500	\$51,000	.13	\$25,500	\$26,000	.13	\$44,500	\$45,000	.13
\$27,300	\$27,800	.12	\$51,000	\$51,500	.12	\$26,000	\$26,500	.12	\$45,000	\$45,500	.12
\$27,800	\$28,300	.11	\$51,500	\$52,000	.11	\$26,500	\$27,000	.11	\$45,500	\$46,000	.11
\$28,300	\$50,500	.10	\$52,000	\$96,000	.10	\$27,000	\$48,000	.10	\$46,000	\$74,000	.10
\$50,500	\$51,000	.09	\$96,000	\$96,500	.09	\$48,000	\$48,500	.09	\$74,000	\$74,500	.09
\$51,000	\$51,500	.08	\$96,500	\$97,000	.08	\$48,500	\$49,000	.08	\$74,500	\$75,000	.08
\$51,500	\$52,000	.07	\$97,000	\$97,500	.07	\$49,000	\$49,500	.07	\$75,000	\$75,500	.07
\$52,000	\$52,500	.06	\$97,500	\$98,000	.06	\$49,500	\$50,000	.06	\$75,500	\$76,000	.06
\$52,500	\$53,000	.05	\$98,000	\$98,500	.05	\$50,000	\$50,500	.05	\$76,000	\$76,500	.05
\$53,000	\$53,500	.04	\$98,500	\$99,000	.04	\$50,500	\$51,000	.04	\$76,500	\$77,000	.04
\$53,500	\$54,000	.03	\$99,000	\$99,500	.03	\$51,000	\$51,500	.03	\$77,000	\$77,500	.03
\$54,000	\$54,500	.02	\$99,500	\$100,000	.02	\$51,500	\$52,000	.02	\$77,500	\$78,000	.02
\$54,500	\$55,000	.01	\$100,000	\$100,500	.01	\$52,000	\$52,500	.01	\$78,000	\$78,500	.01
\$55,000	and up	.00	\$100,500	and up	.00	\$52,500	and up	.00	\$78,500	and up	.00

Form CT-1040X TCS (Rev. 12/04)

Form CT-1040X

Amended Connecticut Income Tax Return and Instructions

Purpose: Use this form to amend a previously-filed 2005 Connecticut income tax return for individuals. This form may not be used to amend any other year's return. **Do not** use this form to amend **Form CT-1041** or **Form CT-1065/CT-1120SI**.

If **Form CT-1040X** is filed to have an overpayment of Connecticut income tax refunded or credited, it must be filed before the Connecticut statute of limitations expires. Generally, the Connecticut statute of limitations for refunding or crediting any

Connecticut income tax overpayment expires three years after the due date of the return, but if a timely request for an extension of time to file a return was filed, the statute of limitations expires three years after the extended due date of the return or three years after the date of filing the return, whichever is earlier. If you were required to file an amended return, but failed to do so, a penalty may be imposed. Interest will also be assessed on any additional Connecticut income tax not paid on or before the due date.

The following circumstances require the filing of Form CT-1040X:

1.	The IRS or federal courts change or correct your federal income tax return and the change or correction results in your Connecticut income tax being overpaid or underpaid.	File Form CT-1040X no later than 90 days after the final determination. If you file Form CT-1040X no later than 90 days after the final determination, any Connecticut income tax overpayment resulting from the final determination will be refunded or credited to you, even if the Connecticut statute of limitations has otherwise expired.
2.	You filed a timely amended federal income tax return and the amendment results in your Connecticut income tax being overpaid or underpaid.	File Form CT-1040X no later than 90 days after the date you filed your timely amended federal return. If you file Form CT-1040X no later than 90 days after the date of filing the timely amended federal income tax return, any Connecticut income tax overpayment resulting from filing the timely amended federal income tax return will be refunded or credited to you, even if the Connecticut statute of limitations has otherwise expired.
3.	You claimed a credit for income tax paid to a qualifying jurisdiction on your original income tax return and the tax officials or courts of the qualifying jurisdiction made a change or correction to your income tax return and the change or correction results in your Connecticut income tax being overpaid or underpaid (by increasing or decreasing the amount of your allowable credit).	File Form CT-1040X no later than 90 days after the final determination. If you file Form CT-1040X no later than 90 days after the final determination, any Connecticut income tax overpayment resulting from the final determination will be refunded or credited to you, even if the Connecticut statute of limitations has otherwise expired.
4.	You claimed a credit for income tax paid to a qualifying jurisdiction on your original income tax return and you filed a timely amended income tax return with that qualifying jurisdiction and the amendment results in your Connecticut income tax being overpaid or underpaid (by increasing or decreasing the amount of your allowable credit).	File Form CT-1040X no later than 90 days after the date you filed your amended return with the qualifying jurisdiction. If you file Form CT-1040X no later than 90 days after the final determination, any Connecticut income tax overpayment resulting from the final determination will be refunded or credited to you, even if the Connecticut statute of limitations has otherwise expired.
5.	If none of the above circumstances apply, but you made a mistake or omission on your Connecticut income tax return and the mistake or omission results in your Connecticut income tax being overpaid or underpaid.	File Form CT-1040X no later than three years after the due date of your return, or if you filed a timely request for an extension of time to file, three years after the date of filing the return or three years after the extended due date, whichever is earlier.

Do not file Form CT-1040X for any of the following reasons:

- To have an overpayment refunded instead of applied to next year's estimated tax or to change your contributions to designated charities. The elections that you made on your original return cannot be changed by filing Form CT-1040X.
- To amend your Connecticut income tax return for an earlier year to claim a credit for income tax paid on income included in your Connecticut adjusted gross income for that year and repaid in a later taxable year. File Schedule CT-1040CRC, Claim of Right Credit, with your Connecticut income tax return for the later taxable year.

Financial Disability: If you are financially disabled, as defined in I.R.C. §6511(h)(2), the time for having an overpayment of Connecticut income tax refunded or credited to you is extended for as long as you are financially disabled. You are considered financially disabled if you are unable to manage your own affairs by reason of a medically determinable physical or mental impairment that has lasted or can be expected to last for a continuous period of not less than 12 months. You are not considered financially disabled during any period that your spouse or any other person is authorized to act on your behalf in financial matters.

Instructions for Schedule 2 - Credit for Income Taxes Paid to Qualifying Jurisdictions are included in the instructions for Form CT-1040 and Form CT-1040NR/PY.

Steps to Completing Form CT-1040X

Step 1 - Refer to your original return and identify all changes that need to be made.

Step 2 - Find corresponding line items on Form CT-1040X. Line numbers on Form CT-1040X may be different from the line numbers on your original return.

Step 3 - Complete *Schedules 1, 2,* and *3*. Enter the corrected amounts for each line. If you are not making corrections, enter the amounts reported on your original return.

Step 4 - Use Column A to enter the amounts shown on your original or previously adjusted return. Line numbers on Form CT-1040X may be different from the line numbers on your original return. For example, if you telefiled your Connecticut income tax return, add the amounts reported on **Connecticut Telefile Tax Return**, Line 11 and Line 12, and subtract the amount reported on Line 9 from the total. Enter the result on Form CT-1040X, Line 10, Column A.

Step 5 - Use Column B to enter the net increase or decrease for each line that you are changing.

Step 6 - Explain each change in the space provided on the front of Form CT-1040X.

Step 7 - Use Column C to report the corrected amounts for each line. If there is no change, enter the amount from Column A in Column C.

Form CT-1040X Instructions

Filing Status

Generally, your filing status must match your federal income tax filing status for the year. However, when one spouse is a Connecticut **resident** or a **nonresident** and the other spouse is a **part-year resident**, each spouse who is required to file a Connecticut income tax return **must** file as married filing separately. When one spouse is a **Connecticut resident** and the other is a **nonresident**, each spouse who is required to file a Connecticut income tax return **must** file as married filing separately, **unless** they file jointly for federal income tax purposes, **and** they elect to be treated as if both were Connecticut residents for the entire taxable year. See Special *Rules for Married Individuals* in the instructions to **Form CT-1040EZ, Form CT-1040**, or **Form CT-1040NR/PY**.

Line 2 and Line 4 - Enter the amount from *Schedule 1*, Line 39, on Line 2, Column C, and the amount from *Schedule 1*, Line 50, on Line 4, Column C.

Lines 6 through 9 - Nonresidents and Part-Year Residents Only: Refer to your previously-filed Form CT-1040NR/PY when completing this section. Attach a copy of your corrected Schedule CT-SI, Nonresident or Part-Year Resident Schedule of Income from Connecticut Sources. Part-Year Residents: Also attach a copy of your corrected Schedule CT-1040AW, Part-Year Resident Income Allocation.

Line 8 - Calculate the tax on the amount you entered on Line 7, Column C, using the *2005 Tax Calculation Schedule* below. Enter the result on Line 8, Column C.

Line 10 - Residents: Calculate the tax on the amount you entered on Line 5, Column C, using the *2005 Tax Calculation Schedule* below. Enter the result on Line 10, Column C.

Nonresidents and Part-Year Residents: Multiply Line 9, Column C, by Line 8, Column C. Enter the result on Line 10, Column C.

Line 11 - Residents and Part-Year Residents: Enter the amount from *Schedule 2*, Line 59, on Line 11, Column C. See instructions to Form CT-1040 or Form CT-1040NR/PY.

Line 13 - If changes are being made to your Connecticut Alternative Minimum Tax, you must complete a corrected **Form CT-6251**. Write the word "Amended" across the top and attach it to Form CT-1040X.

Line 15 - Residents: Enter the amount from *Schedule 3,* Line 68, on Line 15, Column C.

Nonresidents and Part-Year Residents: Enter "0" on Line 15, Column C.

Line 17 - If changes are being made to your Adjusted Net Connecticut Minimum Tax Credit, you must complete a corrected **Form CT-8801**. Write the word "Amended" across the top and attach it to Form CT-1040X.

Line 19 - If changes are being made to your Connecticut Individual Use Tax, you must complete a corrected individual use tax schedule or worksheet. Write the word "Amended" across the top and attach it to Form CT-1040X.

Line 21 - If changes are being made to your Connecticut income tax withholding, complete the *Withholding Schedule* on Form CT-1040X, Page 2, and enter the total from Line 60. You must complete all columns or your withholding will be disallowed. **Do not** send Forms W2, W2-G, 1099, or Schedule CT K-1 with your return. If the withholding you are reporting is from Schedule CT K-1, check the box on the withholding schedule. If you have more than seven federal Forms W2, W2-G, and 1099, you must complete Supplemental Schedule

2005 Tax Calculation Schedule

 Residents: Enter the amount from 2005 Form CT-1040X, Line 5, Column C. Nonresidents and Part-Year Residents: Enter the amount from 2005 Form CT-1040X, Line 7, Column C. 	1.	
2. Enter personal exemption. (See Table A, Page 5.)	2.	
3. Connecticut Taxable Income (Subtract Line 2 from Line 1. If less than zero, enter "0.")	3.	
4. Enter Connecticut income tax. (See Table B, Page 5.)	4.	
5. Enter decimal amount. (See Table C, Page 5. If zero, enter "0.")	5.	
6. Multiply the amount on Line 4 by the decimal amount on Line 5.	6.	•
 Connecticut Income Tax (Subtract Line 6 from Line 4.) Residents: Enter this amount on 2005 Form CT-1040X, Line 10, Column C. Nonresidents and Part-Year Residents: Enter this amount on Form CT-1040X, Line 8, Column C. 	7.	

CT-1040WH and attach it to the back of your amended Connecticut income tax return. Enter the total from Supplemental Schedule CT-1040WH, Line 3, on Line 60h, Column C. Forms are available from the DRS Web site at www.ct.gov/DRS.

Interest

Interest at 1% (.01) per month or fraction of a month will continue to accrue from the original due date until the tax is paid in full. A month is measured from the 16th day of the first month to the fifteenth day of the next month. Any fraction of a month is considered a whole month.

Schedule 1 - Modifications to Federal Adjusted Gross Income

Enter the corrected amounts for each line. If you are not making corrections, enter the amounts reported on your original return. Enter all amounts as positive numbers. See instructions for **Form CT-1040** or **Form CT-1040NR/PY**.

Additions to Federal Adjusted Gross Income

Line 31 - Interest on State and Local Government Obligations Other Than Connecticut

Enter the total amount of interest income derived from state and municipal government obligations (other than obligations of the State of Connecticut or its municipalities) which is not taxed for federal income tax purposes. Do not enter interest income derived from government obligations of Puerto Rico, Guam, American Samoa, or U.S. Virgin Islands.

Line 32 - Mutual Fund Exempt-Interest Dividends From Non-Connecticut State or Municipal Government Obligations Other Than Connecticut

Enter the total amount of exempt-interest dividends received from a mutual fund that are derived from state and municipal government obligations, other than obligations of the State of Connecticut or its municipalities. If the exempt-interest dividends are derived from obligations of Connecticut and other states, enter only the percentage derived from non-Connecticut obligations. Do not enter exempt-interest dividends derived from government obligations of Puerto Rico, Guam, American Samoa, or U.S. Virgin Islands.

Line 34 - Taxable Amount of Lump-Sum Distributions From Qualified Plans Not Included in Federal AGI

If you filed federal Form 4972, Tax on Lump-Sum Distributions, with your federal Form 1040 to compute the tax on any part of a distribution from a qualified plan, enter **that** part of the distribution on Line 34. Do not enter any part of the distribution reported on federal Form 1040, Line 16a; federal Form 1040A, Line 12a; or federal Form 1040, Schedule D.

Line 35 - Beneficiary's Share of Connecticut Fiduciary Adjustment

If you have any income from an estate or trust, your share of any Connecticut modifications (that is, your share of the Connecticut fiduciary adjustment) that applies to the income will be shown on **Schedule CT-1041B**, Part 1, Column 5. Your share of these modifications should be provided to you by the fiduciary. If your share of these modifications is an amount greater than zero, enter the amount on Line 35. If the amount is less than zero, enter the amount on Line 46. If you are a beneficiary of more than one trust or estate, enter the net amount of all such modifications, if greater than zero, on Line 35.

Line 36 - Loss on Sale of Connecticut State and Local Government Bonds

Enter the total losses from the sale or exchange of notes, bonds, or other obligations of the State of Connecticut or its municipalities used in determining gain (loss) for federal income tax purposes, whether or not the entire loss is used in computing federal adjusted gross income.

Line 38 - Other

See instructions for Form CT-1040 or Form CT-1040NR/PY for information.

Subtractions From Federal Adjusted Gross Income

Line 40 - Interest on U.S. Government Obligations

Enter the total amount of interest income (to the extent includible in federal adjusted gross income) derived from U.S. government obligations, which federal law prohibits states from taxing (for example, U.S. government bonds such as Savings Bonds Series EE or Series HH and U.S. Treasury bills or notes).

For Series EE U.S. Savings Bonds, you may include **only** the amount of interest subject to federal income tax after exclusion of the amounts reported on federal Form 8815. In general, you will report the net taxable amount on federal Form 1040, Schedule B, or federal Form 1040A, Schedule 1.

Do not enter the amount of interest income derived from Federal National Mortgage Association (Fannie Mae) bonds, Government National Mortgage Association (Ginnie Mae) bonds, and Federal Home Loan Mortgage Corporation (Freddie Mac) securities. Federal law does not prohibit states from taxing interest income derived from these obligations, and this interest income is taxable for Connecticut income tax purposes. Do not enter the amount of interest paid on any federal income tax refund.

Line 41 - Exempt Dividends From Certain Qualifying Mutual Funds Derived From U.S. Government Obligations

Enter the total amount of exempt dividends received from a qualifying mutual fund that are derived from U.S. government obligations. A mutual fund is a qualifying fund if, **at the close of each quarter** of its taxable year, at least 50% of the value of its assets consists of U.S. government obligations. The percentage of dividends that are exempt dividends should be reported to you by the mutual fund.

Do not enter the amount of dividend income derived from Federal National Mortgage Association (Fannie Mae) bonds, Government National Mortgage Association (Ginnie Mae) bonds, and Federal Home Loan Mortgage Corporation (Freddie Mac) securities. Federal law does not prohibit states from taxing income derived from these obligations, and this income is taxable for Connecticut income tax purposes.

Line 42 - Social Security Benefit Adjustment

If your filing status is Single or Married Filing Separately and the amount reported on Form CT-1040X, Line 1, Column C, is **less than \$50,000**; or Married Filing Jointly or Head of Household and the amount reported on Form CT-1040X, Line 1, Column C, is **less than \$60,000**, the amount of federally taxable Social Security benefits from 2005 federal Form 1040, Line 20b, or federal Form 1040A, Line 14b.

If your federal adjusted gross income is above the threshold for your filing status and you used the worksheets contained in the instructions to federal Form 1040 or federal Form 1040A to calculate the amount of taxable Social Security benefits, complete the *Social Security Benefit Adjustment Worksheet* below and enter the amount from Line F on Line 42. If you did not use these worksheets, but instead used worksheets contained in federal Publication 590 or federal Publication 915, see **Announcement 2001(4)**, *Taxability of Social Security Benefits for Connecticut Income Tax Purposes*.

Line 43 - Refunds of State and Local Income Taxes

Enter the amount of taxable refunds of state and local income taxes reported on Line 10 of your federal Form 1040. If Line 10 of your federal Form 1040 is blank, or if you filed federal Forms 1040A or 1040EZ, enter "0."

Line 44 - Tier 1 and Tier 2 Railroad Retirement Benefits and Supplemental Annuities

If you received Tier 1 or Tier 2, or both, railroad retirement benefits and supplemental annuities during 2005, you may deduct the amount included in your federal adjusted gross income but only to the extent such benefits were not already subtracted from federal adjusted gross income on Line 42 (Social Security Benefit Adjustment). Enter on Line 44 the balance not already subtracted on Line 42 of Tier 1 and Tier 2 railroad retirement benefits reported on federal Form 1040, Line 16b or Line 20b, or federal Form 1040A, Line 12b or Line 14b. Likewise, enter the amount of railroad unemployment benefits, including sickness benefits paid in lieu of unemployment benefits, to the extent included in your federal adjusted gross income.

Line 45 - Special Depreciation Allowance for Qualified Property Placed in Service During the Preceding Year

If you added bonus depreciation to your federal adjusted gross income on Line 32 of your 2002, 2003, or 2004 Form

CT-1040, you may subtract 25% of that bonus depreciation amount. See **Special Notice 2003(21)**, 2003 Legislation Affecting the Connecticut Income Tax.

Line 46 - Beneficiary's Share of Connecticut Fiduciary Adjustment

If you have any income from an estate or trust, your share of any Connecticut modifications (that is, your share of the Connecticut fiduciary adjustment) that applies to the income will be shown on Schedule CT-1041B, Part 1, Column 5. Your share of these modifications should be provided to you by the fiduciary. If your share of these modifications is an amount less than zero, enter the amount on Line 46. If the amount is greater than zero, enter the amount on Line 35.

If you are a beneficiary of more than one trust or estate, enter the net amount of all modifications, if less than zero, on Line 46.

Line 47 - Gain on Sale of Connecticut State and Local Government Bonds

Enter the total of all gains from the sale or exchange of notes, bonds, or other obligations of the State of Connecticut or its municipalities used in determining gain (loss) for federal income tax purposes.

Line 49 - Other

See instructions for Form CT-1040 or Form CT-1040NR/PY for information.

Schedule 2 - Credit for Income Taxes Paid to Qualifying Jurisdictions

Enter the corrected amounts for each line. If you are not making corrections, enter the amounts reported on your original return. Instructions for *Schedule 2 - Credit for Income Taxes Paid to Qualifying Jurisdictions* are included in the instructions for Form CT-1040 and Form CT-1040NR/PY.

Social Security Benefit Adjustment Worksheet - Line 42								
Enter the amount from Form CT-1040X, Line 1, Column C.								
If your filing status is Single or Married Filing Separately, is the amount on Line 1 \$50,000 or more?								
Yes: Complete this worksheet.								
No: Do not complete this worksheet. Enter the amount of federally taxable Social Security benefits you reported on federal Form 1040, Line 20b, or federal Form 1040A, Line 14b, on Line 42.								
If your filing status is Married Filing Jointly or Head of Household, is the amount on Line 1 \$60,000 or	more	?						
Yes: Complete this worksheet.								
■ No: Do not complete this worksheet. Enter the amount of federally taxable Social Security ber Form 1040, Line 20b, or federal Form 1040A, Line 14b, on Line 42.	efits y	ou reported on federal						
A. Enter the amount reported on your 2005 federal Social Security Benefits Worksheet, Line 1.	A.							
If Line A is zero or less, stop here and enter "0" on Line 42. Otherwise, go to Line B.								
B. Enter the amount reported on your 2005 federal Social Security Benefits Worksheet, Line 9. However, if married filing separately and you lived apart from your spouse at any time during 2005, enter the amount reported on Line 7 of your federal Social Security Benefits Worksheet.	B.							
If Line B is zero or less, stop here. Otherwise, go to Line C.								
C. Enter the lesser of Line A or Line B.	C.							
D. Multiply Line C by 25% (.25).	D. Multiply Line C by 25% (.25). D.							
E. Taxable amount of Social Security benefits reported on your 2005 federal Social Security Benefits Worksheet, Line 18.								
F. Social Security Benefit Adjustment - Subtract Line D from Line E. Enter the amount here and on Form CT-1040X, Schedule 1, Line 42. (If Line D is greater than or equal to Line E, enter "0.") F.								

Table A - Exemptions for 2005 Taxable Year

Use your filing status shown on the front of Form CT-1040X and your Connecticut AGI (From Tax Calculation Schedule, Line 1) to determine your exemption.

Single		Married Filing Jointly/Qualified Widow(er)			Married Filing Separately			Head of Household			
Connec	ticut AGI		Connec	ticut AGI		Connect	icut AGI		Connect	icut AGI	
More Than	Less Than or Equal To	Exemption	More Than	Less Than or Equal To	Exemption	More Than	Less Than or Equal To	Exemption	More Than	Less Than or Equal To	Exemption
\$ 0 \$25,250 \$26,250 \$27,250 \$30,250 \$31,250 \$33,250 \$33,250 \$33,250 \$34,250 \$35,250 \$36,250 \$37,250	\$25,250 \$26,250 \$27,250 \$29,250 \$30,250 \$31,250 \$32,250 \$34,250 \$34,250 \$36,250 \$37,250 and up	\$12,625 \$11,625 \$10,625 \$9,625 \$ 8,625 \$ 7,625 \$ 6,625 \$ 5,625 \$ 4,625 \$ 3,625 \$ 2,625 \$ 1,625 \$ 0	\$ 0 \$48,000 \$50,000 \$51,000 \$52,000 \$55,000 \$55,000 \$55,000 \$56,000 \$57,000 \$57,000 \$58,000 \$60,000 \$61,000 \$62,000 \$64,000 \$64,000 \$65,000 \$66,000 \$66,000 \$66,000 \$66,000 \$66,000 \$66,000 \$66,000 \$66,000 \$66,000 \$66,000 \$66,000 \$66,000 \$66,000 \$66,000 \$66,000 \$66,000 \$66,000 \$66,000 \$67,000 \$66,000 \$67,000 \$64,000 \$67,000 \$67,000 \$64,000 \$65,000 \$65,000 \$65,000 \$65,000 \$65,000 \$65,000 \$66,000 \$65,000 \$66,000 \$66,000 \$65,000 \$66,000 \$66,000 \$66,000 \$66,000 \$66,000 \$66,000 \$66,000 \$66,000 \$67,000 \$66,000 \$67,000 \$60,0000\$60,0000\$60,0000\$60,0000\$60,0000\$60,0000\$60,0000\$60,0000\$60,0000\$60,000\$60,0000\$60,0000\$60,0000\$60,0000\$60,0000\$60,0000\$60,0000\$60,0000\$60	\$48,000 \$49,000 \$50,000 \$51,000 \$52,000 \$54,000 \$56,000 \$56,000 \$57,000 \$58,000 \$59,000 \$60,000 \$61,000 \$62,000 \$63,000 \$64,000 \$65,000 \$66,000 \$66,000 \$66,000 \$66,000 \$66,000 \$66,000 \$66,000 \$66,000 \$67,000 \$67,000 \$71,000 \$71,000 and up	\$24,000 \$23,000 \$22,000 \$20,000 \$19,000 \$19,000 \$19,000 \$19,000 \$15,000 \$15,000 \$15,000 \$15,000 \$14,000 \$15,000 \$11,000 \$11,000 \$11,000 \$10,000 \$5,000 \$5,000 \$5,000 \$5,000 \$5,000 \$2,000 \$2,000 \$2,000 \$5,000	\$ 0 \$24,000 \$25,000 \$27,000 \$28,000 \$30,000 \$31,000 \$32,000 \$33,000 \$33,000 \$33,000 \$35,000	\$24,000 \$25,000 \$26,000 \$28,000 \$29,000 \$30,000 \$31,000 \$32,000 \$33,000 \$33,000 \$33,000 \$34,000 \$35,000 and up	\$12,000 \$11,000 \$9,000 \$8,000 \$7,000 \$6,000 \$5,000 \$4,000 \$3,000 \$2,000 \$1,000 \$0 \$0 \$0 \$1,00	\$ 0 \$38,000 \$40,000 \$41,000 \$42,000 \$43,000 \$44,000 \$45,000 \$46,000 \$47,000 \$46,000 \$47,000 \$47,000 \$50,000 \$51,000 \$55,000 \$55,000 \$55,000	\$38,000 \$40,000 \$41,000 \$42,000 \$43,000 \$44,000 \$44,000 \$46,000 \$47,000 \$47,000 \$47,000 \$47,000 \$51,000 \$51,000 \$55,000 \$55,000 \$55,000 \$55,000 and up	\$19,000 \$18,000 \$17,000 \$15,000 \$15,000 \$14,000 \$12,000 \$11,000 \$11,000 \$11,000 \$11,000 \$9,000 \$ 8,000 \$ 9,000 \$ 6,000 \$ 5,000 \$ 4,000 \$ 3,000 \$ 2,000 \$ 1,000 \$ 0 \$ 0

Table B - Connecticut Income Tax for 2005 Taxable Year

Use your filing status shown on the front of Form CT-1040X.

Single/Married Filing Separately	Married Filing Jointly/Qualifying Widow(er)	Head of Household
If the amount on Line 3 of the Tax Calculation Schedule is:	If the amount on Line 3 of the Tax Calculation Schedule is:	If the amount on Line 3 of the Tax Calculation Schedule is:
Less than or equal to \$10,000, multiply by .03.	Less than or equal to \$20,000, multiply by .03.	Less than or equal to \$16,000, multiply by .03.
More than \$10,000, multiply the excess over \$10,000 by .05 and add \$300.	More than \$20,000, multiply the excess over \$20,000 by .05 and add \$600.	More than \$16,000, multiply the excess over \$16,000 by .05 and add \$480.
Example: If the amount on Line 3 is \$13,000, enter \$450 on Line 4. \$13,000 - \$10,000 = \$3,000 \$3,000 x .05 = \$150 \$150 + \$300 = \$450	Example: If the amount on Line 3 is \$22,500, enter \$725 on Line 4. \$22,500 - \$20,000 = \$2,500 \$2,500 x .05 = \$125 \$125 + \$600 = \$725	Example: If the amount on Line 3 is \$20,000, enter \$680 on Line 4. \$20,000 - \$16,000 = \$4,000 \$4,000 x .05 = \$200 \$200 + \$480 = \$680

Table C - Personal Tax Credits for 2005 Taxable Year

Use your filing status shown on the front of Form CT-1040X and your Connecticut AGI (From Tax Calculation Schedule, Line 1) to determine your decimal amount.

Connecticut AGI Decimal Amount Connecticut AGI Decimal Amount Decimal Amount Decimal Amount Connecticut AGI Decimal Amount More Than Connecticut AGI Decimal Amount \$12,625 \$15,750 .75 \$24,000 \$30,000 .75 \$12,000 \$15,000 .75 \$19,000 \$24,000 \$15,750 \$16,250 .70 \$30,000 \$30,500 .70 \$15,000 \$15,000 .75 \$19,000 \$24,000 \$16,250 \$16,750 .65 \$30,000 \$31,000 .65 \$15,500 .70 \$24,000 \$24,000 \$17,750 \$17,750 .65 \$30,000 \$31,000 .65 \$15,500 .70 \$26,000 \$25,50 \$17,750 \$17,750 .55 \$31,000 \$32,000 .55 \$16,500 \$17,000 .55 \$26,500 \$227,000 \$24,000 \$24,000 \$24,000 \$24,500 \$22,500 \$24,000 \$24,500 \$24,000 \$24,500 \$24,500 \$24,500 \$24,500 \$24,500	To .75
More ThanLess Than or Equal ToAmountMore ThanLess Than or Equal ToAmountMore ThanLess Than or Equal ToAmountMore ThanLess Than or Equal To\$12,625\$15,750.75\$24,000\$30,000.75\$12,000\$15,000.75\$19,000\$24,000\$15,750\$16,250.70\$30,000\$30,500.70\$15,000\$15,500.70\$24,000\$24,000\$16,250\$16,750.65\$30,500\$31,000.65\$15,500\$16,000.65\$24,500\$22,500\$16,750\$17,250.60\$31,000\$31,500.60\$16,000\$16,500.60\$25,000\$25,00\$17,750\$18,250.50\$32,000\$32,500.55\$17,500\$17,000\$17,000\$17,500.50\$26,000\$18,750\$19,250.445\$32,500\$33,000.45\$17,500\$18,000.45\$26,500\$27,00\$18,750\$19,250.40\$33,000\$33,500.40\$18,000\$18,500.40\$27,000\$27,00\$19,250\$21,050.35\$33,500\$40,000.35\$18,500\$20,000\$20,500.30\$34,000\$34,50\$21,050\$22,050.25\$40,500\$41,000.25\$20,500\$21,000\$25\$34,000\$34,50\$22,050\$22,550.20\$41,000\$41,500.20\$21,500.20\$35,000\$35,00\$22,050\$22,550 <td>Amount To .75</td>	Amount To .75
\$15,750 \$16,250 .70 \$30,000 \$30,500 .70 \$15,000 \$15,500 .70 \$24,000 \$24,500 \$16,250 \$16,750 .65 \$30,500 \$31,000 .65 \$15,500 \$16,000 .65 \$24,500 \$25,00 \$16,750 \$17,250 .60 \$31,000 \$31,500 .60 \$16,000 \$16,500 .60 \$25,000 \$25,00 \$17,250 \$17,750 .55 \$31,500 \$32,000 .55 \$16,500 \$17,000 .55 \$25,500 \$26,000 \$26,500 \$27,000 \$27,000	
\$16,250 \$16,750 .65 \$30,500 \$31,000 .65 \$15,500 \$16,000 .65 \$24,500 \$25,00 \$16,750 \$17,250 .60 \$31,000 \$31,500 .60 \$16,000 \$16,500 .60 \$25,000 \$25,50 \$17,250 \$17,750 .55 \$31,500 \$32,000 .55 \$16,500 \$17,000 .55 \$25,500 \$26,000 \$26,500 \$17,750 \$18,250 .50 \$32,000 \$32,500 .50 \$17,000 \$17,500 .50 \$26,000 \$26,500 \$27,000 \$26,500 \$27,000 \$26,500 \$27,000 \$26,500 \$27,000 \$27,000 \$27,000 \$27,000 \$27,500 \$21,050 \$33,000 .33,500 .40 \$18,000 \$18,500 .40 \$27,000 \$27,500 \$27,500 \$27,000 \$27,500 \$21,050 \$21,550 .30 \$40,000 .35 \$18,500 \$20,000 .35 \$27,500 \$34,000 \$34,000 \$34,000 \$34,000 \$34,000 \$34,000 \$34,000 \$34,000 \$35,00 \$21,550 \$22,550 \$26,3	
\$16,750 \$17,250 .60 \$31,000 \$31,500 .60 \$16,000 \$16,500 .60 \$25,000 \$25,50 \$17,250 \$17,750 .55 \$31,500 \$32,000 .55 \$16,500 \$17,000 .55 \$25,500 \$26,000 \$26,000 \$17,750 \$18,250 .50 \$32,000 \$32,500 .50 \$17,000 \$17,500 .50 \$26,000 \$26,500 \$26,000 \$26,500 \$27,000 \$26,500 \$27,000 \$27,500 \$21,050 \$21,050 .35 \$33,500 \$40,000 .35 \$18,500 \$20,000 .35 \$27,500 \$34,000 \$34,000 \$34,000 \$34,000 \$34,000 \$34,000 \$35,000 \$35,000 \$35,500 \$2	.70
\$17,250 \$17,750 .55 \$31,500 \$32,000 .55 \$16,500 \$17,000 .55 \$25,500 \$26,000 \$17,750 \$18,250 .50 \$32,000 \$32,500 .50 \$17,000 \$17,500 .50 \$26,000 \$26,50 \$18,250 \$18,750 .45 \$32,500 \$33,000 .45 \$17,500 \$18,000 .45 \$26,500 \$27,000 \$27,50 \$18,750 \$19,250 .40 \$33,000 .45 \$17,500 \$18,000 .45 \$26,500 \$27,000 \$27,50 \$18,750 \$21,050 .35 \$33,500 .40 \$18,000 \$18,500 .40 \$27,000 \$27,500 \$34,000 \$34,000 \$34,000 \$34,000 \$34,000 \$34,000 \$34,000 \$34,000 \$34,000 \$35,000 \$22,050 \$22,050 \$22,050 \$22,050 \$22,050 \$24,000 \$41,000 .25 \$20,000 \$21,000 \$25 \$34,000 \$35,000 \$35,000 \$35,000 \$35,000 \$35,000 \$35,000 \$35,000 \$35,000 \$35,000 \$35,000 \$35,000 </td <td>.65</td>	.65
\$17,750 \$18,250 .50 \$32,000 \$32,500 .50 \$17,000 \$17,500 .50 \$26,000 \$26,500 \$18,250 \$18,750 .45 \$32,500 \$33,000 .45 \$17,500 \$18,000 .45 \$26,500 \$27,00 \$18,750 \$19,250 .40 \$33,000 \$33,500 .40 \$18,000 \$18,500 .40 \$27,000 \$27,500 \$27,500 \$27,500 \$24,000 \$24,000 \$34,00 \$34,00 \$34,00 \$34,00 \$34,00 \$34,00 \$34,00 \$34,00 \$34,50 \$35,00 \$22,550 \$22,050 \$22,550 \$20,000 \$21,500 \$21,000 \$21,500 \$22,500 \$35,500 <td></td>	
\$18,250 \$18,750 .45 \$32,500 \$33,000 .45 \$17,500 \$18,000 .45 \$26,500 \$27,00 \$18,750 \$19,250 .40 \$33,000 \$33,500 .40 \$18,000 \$18,500 .40 \$27,000 \$27,50 \$19,250 \$21,050 .35 \$33,500 \$40,000 .35 \$18,500 \$20,000 .35 \$27,500 \$34,000 \$34,000 \$34,000 \$34,000 \$34,500 \$34,000 \$34,500 \$34,500 \$34,500 \$34,500 \$34,500 \$34,500 \$34,500 \$35,500 \$22,050 \$22,050 .25 \$40,500 \$41,000 .25 \$20,500 \$21,000 .25 \$34,500 \$35,500 \$34,500 \$35,500 \$34,500 \$35,500 \$22,050 \$22,050 \$22,050 \$22,050 \$21,000 .25 \$34,500 \$35,500 \$34,500 \$35,500 \$34,500 \$35,500 \$34,500 \$35,500 \$34,500 \$35,500 \$34,500 \$35,500 \$34,500 \$35,500 \$34,500 \$35,500 \$34,500 \$35,500 \$34,500 \$35,500 \$34,500 \$35,500	
\$18,750 \$19,250 .40 \$33,000 \$33,500 .40 \$18,000 \$18,500 .40 \$27,000 \$27,50 \$19,250 \$21,050 .35 \$33,500 \$40,000 .35 \$18,500 \$20,000 .35 \$27,500 \$34,000 \$21,050 \$22,050 .25 \$40,000 \$40,500 .30 \$20,000 \$20,500 .30 \$34,000 \$34,500 \$34,000 \$21,050 \$22,050 .25 \$40,500 \$41,000 .25 \$20,500 \$21,000 .25 \$34,500 \$35,00 \$22,050 \$22,550 .20 \$41,000 \$41,500 .20 \$21,000 \$21,500 .20 \$35,000 \$35,500 \$22,550 \$26,300 .15 \$41,500 \$50,000 .15 \$21,500 \$25,000 .15 \$35,500 \$44,000 \$26,300 \$26,800 .14 \$50,000 \$50,500 .14 \$25,500 .14 \$44,000 \$44,500 \$26,800 \$27,300 .13 \$50,500 .14 \$26,000 .13 \$44,500 \$45,500	.50
\$19,250 \$21,050 .35 \$33,500 \$40,000 .35 \$18,500 \$20,000 .35 \$27,500 \$34,000 \$21,050 \$21,550 .30 \$40,000 \$40,500 .30 \$20,000 \$20,500 .30 \$34,000 \$34,500 \$21,550 \$22,050 .25 \$40,500 \$41,000 .25 \$20,500 \$21,000 .25 \$34,500 \$35,00 \$22,050 \$22,550 .20 \$41,000 \$41,500 .20 \$21,000 \$21,500 .20 \$35,000 \$35,00) .45) .40
\$21,050 \$21,550 .30 \$40,000 \$40,500 .30 \$20,000 \$20,500 .30 \$34,000 \$34,500 \$21,550 \$22,050 .25 \$40,500 \$41,000 .25 \$20,500 \$21,000 .25 \$34,500 \$35,00 \$22,050 \$22,550 .20 \$41,000 \$41,500 .20 \$21,500 \$21,500 .20 \$35,000 \$35,500 \$22,550 \$26,300 .15 \$41,500 \$50,000 .15 \$21,500 \$25,500 .15 \$35,500 \$44,000 \$44,500 \$26,300 \$26,800 .14 \$50,500 .14 \$25,500 .14 \$44,000 \$44,500 \$26,800 \$27,300 .13 \$50,500 .14 \$25,500 .26,000 .13 \$44,500 \$44,500 \$27,300 \$27,300 .13 \$50,500 .14 \$25,500 .14 \$44,500 \$45,00 \$27,300 \$27,800 .12 \$51,500 .12 \$26,000 .13 \$45,00 \$45,00	.40
\$21,550 \$22,050 .25 \$40,500 \$41,000 .25 \$20,500 \$21,000 .25 \$34,500 \$35,00 \$22,050 \$22,550 .20 \$41,000 \$41,500 .20 \$21,000 \$21,500 .20 \$35,000 \$35,50 \$22,550 \$26,300 .15 \$41,500 \$0,000 .15 \$21,500 \$25,000 .15 \$35,500 \$44,000 \$44,000 \$44,50 \$44,000 <t< td=""><td>.35</td></t<>	.35
\$22,050 \$22,550 .20 \$41,000 \$41,500 .20 \$21,000 \$21,500 .20 \$35,000 \$35,50 \$22,550 \$26,300 .15 \$41,500 \$50,000 .15 \$21,500 \$25,000 .15 \$35,500 \$44,00 \$26,300 \$26,800 .14 \$50,000 \$50,500 .14 \$25,000 \$25,500 .14 \$44,000 \$44,00 \$26,800 \$27,300 .13 \$50,500 .14 \$25,500 .26,000 .13 \$44,500 \$44,00 \$27,300 \$27,300 .12 \$51,000 .12 \$26,000 .13 \$44,500 \$45,00	
\$22,550 \$26,300 .15 \$41,500 \$50,000 .15 \$21,500 \$25,000 .15 \$35,500 \$44,00 \$26,300 \$26,800 .14 \$50,000 \$50,500 .14 \$25,000 \$25,500 .14 \$44,000 \$44,500 \$26,800 \$27,300 .13 \$50,500 .14 \$25,500 \$26,000 .13 \$44,500 \$44,500 \$44,500 \$44,500 \$44,500 \$44,500 \$44,500 \$44,500 \$44,500 \$45,000 \$25,700 \$26,000 .13 \$44,500 \$45,000 \$45,000 \$45,000 \$45,500 \$45,000 \$45,500 \$45,000 \$45,500 \$45,000 \$45,500 4	
\$26,300 \$26,800 .14 \$50,000 \$50,500 .14 \$25,000 \$25,500 .14 \$44,000 \$44,50 \$26,800 \$27,300 .13 \$50,500 \$51,000 .13 \$25,500 \$26,000 .13 \$44,500 \$45,00 \$27,300 \$27,800 .12 \$51,000 \$51,500 .12 \$26,000 \$26,500 .12 \$45,000 \$45,50	.20
\$26,800 \$27,300 .13 \$50,500 \$51,000 .13 \$25,500 \$26,000 .13 \$44,500 \$45,00 \$27,300 \$27,800 .12 \$51,000 \$51,500 .12 \$26,000 \$26,500 .12 \$45,000 \$45,50	.15
\$27,300 \$27,800 .12 \$51,000 \$51,500 .12 \$26,000 \$26,500 .12 \$45,000 \$45,50	
\$27 800 \$28 300 11 \$51 500 \$52 000 11 \$26 500 \$27 000 11 \$45 500 \$46 00	
	.11
\$28,300 \$50,500 .10 \$52,000 \$96,000 .10 \$27,000 \$48,000 .10 \$46,000 \$74,00	
\$50,500 \$51,000 .09 \$96,000 \$96,500 .09 \$48,000 \$48,500 .09 \$74,000 \$74,50	
\$51,000 \$51,500 .08 \$96,500 \$97,000 .08 \$48,500 \$49,000 .08 \$74,500 \$75,00	
\$51,500 \$52,000 .07 \$97,000 \$97,500 .07 \$49,000 \$49,500 .07 \$75,000 \$75,50	
\$52,000 \$52,500 .06 \$97,500 \$98,000 .06 \$49,500 \$50,000 .06 \$75,500 \$76,00	
\$52,500 \$53,000 .05 \$98,000 \$98,500 .05 \$50,000 \$50,500 .05 \$76,000 \$76,50	
\$53,000 \$53,500 .04 \$98,500 \$99,000 .04 \$50,500 \$51,000 .04 \$76,500 \$77,00	
\$53,500 \$54,000 .03 \$99,000 \$99,500 .03 \$51,000 \$51,500 .03 \$77,000 \$77,50	
\$54,000 \$54,500 .02 \$99,500 \$100,000 .02 \$51,500 \$52,000 .02 \$77,500 \$78,00	
\$55,000 .01 \$100,000 \$100,500 .01 \$52,000 \$52,500 .01 \$78,000 \$78,50	
\$55,000 and up .00 \$100,500 and up .00 \$52,500 and up .00 \$78,500 and u	.00

Form CT-1040X TCS (Rev. 12/05)

State of Connecticut
Department of Revenue Services

Department of	Revenue	001	VICO
(Rev. 12/05)			

Form CT-1040X

Amended Connecticut Income Tax Return For Individuals

For the	year	January 1 - December 31, 2005, or other taxable year >> beginning		5, ▶ ending	,	
	Your	First Name and Middle Initial Last Name	_ Check if	Social Security	Number	
Ink			L deceased	▶ <u></u>		
or] lack	lf a J	loint Return, Spouse's First Name and Middle Initial Last Name	Check if	Spouse's Socia	al Security Number	
Print or Type or Black Ink.	Moili	ng Address (number and street), Apartment Number, PO Box	deceased	Your Telephone Nur		
se F ue o		ng Address (number and street), Apartment Number, PO box			liber	
Please in Blue	City,	Town, or Post Office State 2	ZIP Code	DRS Use Only		
					- 20	
Filing S	tatus	: On original return: ► Single ► Married filing jointly/qualif On this return: ► Single ► Married filing jointly/qualif		Married filing separately Married filing separately		
-		ending your return as a result of federal or another state's changes?			No	
		the date of federal change / / or enter the date ach a copy of the IRS audit results, federal Form 1040X, the other stat	e of other state's change e's audit results or ame		porting documentation	ion
		e space below the line number for each item you are changing			-	
		schedules for items changed. Write your name and Social S				9
		if filing Form CT-1040CRC, Claim of Right Credit	A. Original amount or as	B. Net change increase	C. Correct amount	
	песк	if filing Form CT-8379, Nonobligated Spouse Claim 1. Federal Adjusted Gross Income (From federal Form 1040,	previously adjusted	or (decrease)		
		Line 37; Form 1040A, Line 21; or Form 1040EZ, Line 4.				
		Additions, if any (See instructions.)				00
Inco	me	3. Add Line 1 and Line 2			N	00
		4. Subtractions, if any (See instructions.)			N	00 00
		5. Connecticut Adjusted Gross Income (Subtract Line 4 from Line 3.) 5				00
Resi	dents	go to Line 10; Nonresidents and Part-Year Residents go to Line 6.			► (00
		 Enter your income from Connecticut sources from Schedule CT-SI; (If less than or equal to zero, enter "0.")				00
Nonresi and		7. Enter the greater of Line 5 or Line 6. (If zero, go to Line 10				00
Part-Y		and enter "0.")			► (00
Reside		8. Income Tax (From Tax Calculation Schedule, see instructions) 8				00
Onl	У	9. Divide Line 6 by Line 5. (If Line 6 is equal to or greater than Line 5, enter 1.0000.)	•		▶ •	
		10. Income Tax (See instructions.)10			► (00
		 Credit for income taxes paid to qualifying jurisdictions (See instructions.) Residents and Part-Year Residents only 11 				~~
		12. Subtract Line 11 from Line 10				00 00
		13. Connecticut Alternative Minimum Tax (From Form CT-6251)13				00
Ta		14. Add Line 12 and Line 1314				00
Ia.	^	15. Credit for property tax paid on your primary residence or				
		motor vehicle, or both. Residents only (See instructions.)15				00
		 Subtract Line 15 from Line 14. (If less than or equal to zero, enter "0.") 16 Adjusted Net Connecticut Minimum Tax Credit (From Form CT-8801) 17 				00 00
		18. Connecticut Income Tax (Subtract Line 17 from Line 16.)				00
		19. Individual Use Tax (See instructions.)				00
		20. Total Tax (Add Line 18 and Line 19.)				00
		21. Connecticut tax withheld (Enter amount from line 60.)21			▶ (00
		 All 2005 estimated Connecticut income tax payments (including any overpayments applied from a prior year) and extension payments			(00
Paym	ents	 Amounts paid with original return, plus additional tax paid after it was filed (Do not include penalty and interest.)			(00
		24. Total Payments (Add Lines 21, 22, and 23.)				00
		25. Overpayment, if any, as shown on original return (or as previously	adjusted)			00
Def		26. Subtract Line 25 from Line 24.				00
Refu		27. If Line 26, Column C, is greater than Line 20, Column C, enter the				00
Amo	uni	 If Line 20, Column C, is greater than Line 26, Column C, enter the Interest (Multiply Line 28 by number of months or fraction of a mo 	-			00 00
You C		29. Interest (Multiply Line 28 by number of months or fraction of a mo 30. Amount you owe with this return (Add Line 28, Column C, and Line 20, Column C) and Line 20, Column C, and				00

Attach a copy of all applicable schedules and forms to this return.

See mailing instructions on reverse. Taxpayers must sign declaration on reverse.

Schedule 1	Modifications to	Federal Adju	sted Gross Income	(Enter all amounts as	positive numbers.)
------------	------------------	--------------	-------------------	-----------------------	--------------------

	51	Modified Connecticut Adjusted Gross Income			
Schedul	e 2	Credit for Income Taxes Paid To Qualifying Jurisdictions (See instructions for Form CT-1040	or For	m CT-1040	NR/PY.)
	50.	Total Subtractions (Add Lines 40 through 49.) Enter here and on Line 4, Column C, on the front of this form.	50		00
		Other - specify (Do not include out-of-state income.)	49		00
Page 3.)	-	Allocated for future use	48		
(See instructions.	47.	Gain on sale of Connecticut state and local government bonds	47		00
Income	46.	Beneficiary's share of Connecticut fiduciary adjustment (Enter only if less than zero.)	46		00
Gross	45.	Special depreciation allowance for qualified property placed in service during the preceding year(s)	45		00
Adjusted	44.	Tier 1 and Tier 2 railroad retirement benefits and supplemental annuities	44		00
Federal	43.	Refunds of state and local income taxes	43		00
Subtractions From	42.	Social Security benefit adjustment (See Social Security Benefit Adjustment Worksheet, Page 4.)	42		00
	41.	Exempt dividends from certain qualifying mutual funds derived from U.S. government obligations	41		00
	40.	Interest on U.S. government obligations	40		00
	39.	Total Additions (Add Lines 31 through 38.) Enter here and on Line 2, Column C, on the front of this form.	39		00
	38.	Other - specify	38		00
Page 3.)	37.	Allocated for future use	37		
instructions,	36.	Loss on sale of Connecticut state and local government bonds	36		00
(See	35.	Beneficiary's share of Connecticut fiduciary adjustment (Enter only if greater than zero.)	35		00
Gross	34.	Taxable amount of lump-sum distributions from qualified plans not included in federal adjusted gross income	34		00
Federal Adjusted	33.	Allocated for future use	33		
Additions to	32.	Mutual fund exempt-interest dividends from non-Connecticut state or municipal government obligations other than Connecticut	32		00
	31.	Interest on state and local government obligations other than Connecticut	31		00

	51.	Modified Connecticut Adjusted Gloss Income		51			
		For each column, enter the following:	code orted on a qualifying orksheet) 0) 1 Line 10, Column C.) 55 56 57	Column A		Column B	
You must				Name	Code	Name	Code
attach a	52.	Enter qualifying jurisdiction's name and two-letter code	52				
copy of your return filed	53.	Non-Connecticut income included on Line 51 and reported on a qualifying jurisdiction's income tax return (From <i>Schedule 2 Worksheet</i>)	53		00		00
with the qualifying	54.	Divide Line 53 by Line 51. (May not exceed 1.0000)	54	•		•	
jurisdiction(s)	55.	Income tax liability (Subtract Line 15, Column C, from Line 10, Column C.)	55		00		00
, , ,	56.	Multiply Line 54 by Line 55.	56		00		00
will be	57.	Income tax paid to a qualifying jurisdiction	57		00		00
disallowed.	58.	Enter the lesser of Line 56 or Line 57.	58		00		00
	59.	Total Credit (Add Line 58, all columns.) Enter here and on Line 11, Column C, on the front of this form.			59		00

Withholding Schedule: Only enter information from your Schedule CT K-1, W-2, W-2G, and 1099 forms if Connecticut income tax was withheld.

	Colur	nn	A :	Emp	oloy	er II	DΝι	mbe	r	Colu	mn	B :	СТ	Wag	es,	Tips,	etc.	Schedule CT K-1	Column	C: CT	Income	Tax V	Vithheld
60a.] - [1										00						00
60b.] - [1										00			ĪMĒ			00
60c.] - [00						00
60d.] - [00						00
60e.] - [00						00
60f. 🗌] - [00						00
60g.] - [00			imi			00
60h. E	inter ac	lditi	ona	і ст	with	nholo	ding	rom S	Supplementa	al Sch	hedı	ule (CT-1	040	vн,	Line	3.						00
60. T o	otal Co	nne	octio	cut ir	ncor	ne ta	ax wi	thhel	d														00
To en	isure al) and	рі " 2	ope 005	er p Forr	ostii n C	ng	of y	our	yable to: 0 payment, v pur check or	vrite	yo	ur S	Soc	ial S	Secu	urity	Number	(s)	Departm PO Box 2 Hartford	978			ices
belief, it	t is true	CO	mple	ete, ar	nd co	prrect	. I un	dersta	nd the penalty	/ for w	villful	lly de	liver	ing a	false	e retur	n or docu	chedules and st ment to DRS is on all informatio	a fine of not	more th	an \$5,000	, or imp	risonment
Sign Here	Your S	igna	ature	•						D)ate					Spous	e's Signat	ture (if joint retur	n)		Date	9	
	D · · D																		-				

Keep a	Paid Preparer's Signature	Date	Telephone Number	Preparer's SSN or PTIN
copy for			()	
your				
	Firm's Name, Address, and ZIP Code			FEIN
records.				. =

Schedule 3 - Credit for Property Taxes Paid on Your Primary Residence or Motor Vehicle, or Both

(Connecticut residents only)

Qualifying Property	Primary Residence	Auto 1		Auto 2 (married filing j	jointly only)		
Name of Connecticut Tax Town or District								
Description of Property If primary residence, enter street address. If motor vehicle, enter year, make, and model.								
Date(s) Paid (See instructions, below.)	/ / 2005 / / 2005	// 2005 // 2005		// 2005 // 2005				
Amount Paid	61. 00	62.	00	63.		00		
64. Total Property Tax Paid (Add Lines	61, 62, and 63.)			64.		00		
65. Maximum property tax credit allow	red			65.	350	00		
66. Enter the lesser of Line 64 or Line	65.			66.		00		
				67.				
68. Multiply Line 66 by Line 67.	ter the decimal amount for your filing status and Connecticut AGI from the Property Tax Credit Table actly as it appears below. (If zero, your credit is not limited.) Enter amount from Line 66 on Line 69. Itiply Line 66 by Line 67.							
69. Subtract Line 68 from Line 66. En	ter here and on Line 15, Column C, o	n the front of this form.		69.		00		

Line Instructions

Enter the corrected amounts for each line. If you are not making corrections, enter the amounts reported on your original return. Instructions for *Schedule 3 - Property Tax Credit Worksheet* are included in the instructions for Form CT-1040, Form CT-1040EZ, or Connecticut Telefile Tax Return.

Line 61 - Primary Residence

Enter the total amount of property tax paid on your primary residence.

Line 62 - Auto 1

Enter the total amount of property tax paid on your motor vehicle.

Line 63 - Married Filing Jointly Only - Auto 2

Enter the total amount of property tax paid on your second motor vehicle.

Line 67 - Decimal Amount

Enter "0" on Line 67 and enter the amount from Line 66 on Line 69 if your:

Filing status is:	Connecticut adjusted gross income is:
Single	\$ 55,000 or less
Married Filing Join	ntly\$100,500 or less
Married Filing Sep	arately\$ 50,250 or less
Head of Household	d\$ 78,500 or less

Otherwise, enter the decimal amount from the *Property Tax Credit Table* (below) on Form CT-1040X, *Schedule* 3, Line 67.

	Use your fil	ing status shown on F	Property Ta orm CT-1040X and ye			rm CT-1040X, Line 5,	Column C.
Single	\$0 \$55,000 \$65,000	GI is: ess Than or Equal To \$55,000 \$65,000 \$75,000 \$85,000 \$105,000 \$115,000 \$115,000 \$125,000 \$135,000 \$145,000 and up	<u>Decimal Amount</u> 0 .10 .20 .30 .40 .50 .60 .70 .80 .90 1.00	Married Filing Jointly	Connecticut A <u>More Than L</u> \$0 \$100,500 \$110,500 \$120,500 \$130,500 \$140,500 \$150,500 \$160,500 \$170,500 \$180,500 \$190,500	GI is: ess Than or Equal To \$100,500 \$110,500 \$120,500 \$130,500 \$140,500 \$150,500 \$160,500 \$160,500 \$170,500 \$180,500 \$190,500 and up	Decimal Amount 0 .10 .20 .30 .40 .50 .60 .70 .80 .90 1.00
Married Filing Separately	Connecticut A <u>More Than L</u> \$0 \$50,250 \$55,250 \$60,250 \$65,250 \$70,250 \$70,250 \$75,250 \$80,250 \$80,250 \$85,250 \$90,250 \$95,250	GI is: <u>ess Than or Equal To</u> \$50,250 \$55,250 \$60,250 \$65,250 \$70,250 \$75,250 \$80,250 \$80,250 \$85,250 \$90,250 \$95,250 and up	D <u>ecimal Amount</u> 0 .10 .20 .30 .40 .50 .60 .70 .80 .90 1.00	Head of Household	Connecticut A <u>More Than L</u> \$0 \$78,500 \$88,500 \$98,500 \$108,500 \$118,500 \$128,500 \$138,500 \$148,500 \$168,500	GI is: <u>ess Than or Equal To</u> \$78,500 \$88,500 \$98,500 \$108,500 \$118,500 \$128,500 \$138,500 \$138,500 \$148,500 \$168,500 and up	2 <u>Decimal Amount</u> 0 .10 .20 .30 .40 .50 .60 .70 .80 .90 1.00

Form CT-1040ES

2006 Estimated Connecticut Income Tax Payment Coupon for Individuals

General Instructions

Who Should File This Coupon: Use this coupon if you are required to make estimated income tax payments for the 2006 taxable year and you do not receive a preprinted coupon package from the Department of Revenue Services (DRS). Coupon packages aremailed in mid-January to those who made estimated income tax payments in the prior year.

Pay by Credit Card: See Payment Options on Page 4.

Nonresidents and Part-Year Residents: Nonresident individuals are subject to Connecticut income tax on their Connecticut source income. Part-year residents are taxed on all income received while a resident of Connecticut and on income received from Connecticut sources while a nonresident. **Connecticut source income** includes, but is not limited to, income from a business, profession, occupation, or trade conducted in this state as well as income from the rental or sale of real or tangible property located in Connecticut.

Civil Unions: Effective for taxable years beginning on or after January 1, 2006, parties to a civil union recognized under Connecticut law must file their Connecticut income tax returns as if they were entitled to the same filing status accorded spouses under the Internal Revenue Code. This means that, for purposes of calculating their Connecticut income tax liability, parties to a civil union must recompute their federal income tax liability as married filing jointly or married filing separately. Parties to a civil union may not calculate their Connecticut income tax liability as single or, if applicable, head of household filers (although this will be their filing status for federal income tax purposes).

Who Is Required to Make Estimated Payments: You must make estimated income tax payments if your Connecticut income tax (after tax credits) minus Connecticut tax withheld is \$1,000 or more, and you expect your Connecticut income tax withheld to be less than your required annual payment for the 2006 taxable year.

Your required annual payment is the lesser of:

- 90% of the income tax shown on your 2006 Connecticut income tax return; or
- 100% of the income tax shown on your **2005 Connecticut income tax return** if you filed a 2005 Connecticut income tax return that covered a 12-month period.

You do not have to make estimated income tax payments if:

- You were a Connecticut resident during the 2005 taxable year and you did not file a 2005 income tax return because you had no Connecticut income tax liability; **or**
- You were a nonresident or part-year resident with Connecticut source income during the 2005 taxable year and you did not file a 2005 income tax return because you had no Connecticut income tax liability.

If you were a nonresident or part-year resident and you did **not** have Connecticut source income during the 2005 taxable year, then you **must** use 90% of the income tax shown on your 2006 Connecticut income tax return as your required annual payment.

When to File: Estimated payments for the 2006 taxable year are due on or before April 15, June 15, September 15, 2006, and January 15, 2007. (Fiscal year filers should follow federal filing dates.) If the due date falls on a Saturday, Sunday, or legal holiday, the next business day is the due date. An estimate will be considered timely filed if received or if the date shown by the U.S. Postal Service cancellation mark is on or before the due date.

How Much Should I Pay: Complete the 2006 Estimated Connecticut Income Tax Worksheet on Page 2 to calculate your required annual payment.

Special Rules for Farmers and Fishermen: If you are a farmer or fisherman (as defined in I.R.C. §6654(i)(2)) who is required to make estimated income tax payments, you will be required to make only **one** payment. Your installment is due on or before January 15, 2007, for the 2006 taxable year. The required installment is the lesser of 66%% of the income tax shown on your 2006 Connecticut income tax return **or** 100% of the income tax shown on your 2005 Connecticut income tax return. See **Informational Publication 2005(12)**, *Farmer's Guide to Sales and Use Taxes, Motor Vehicle Fuels Tax, Estimated Income Tax, and Withholding Tax.*

Annualized Income Installment Method: If your income varies throughout the year, you may be able to reduce or eliminate the amount of your estimated tax payment for one or more periods by using the annualized income installment method. See Informational Publication 2005(27), A Guide to Calculating Your Annualized Estimated Income Tax Installments and Worksheet CT-1040AES.

Interest: You may be charged interest if you did not pay enough tax through withholding or estimated payments, or both, by any installment due date. This is true even if you are due a refund when you file your tax return. Interest is calculated separately for each installment. Therefore, you may owe interest for an earlier installment even if you paid enough tax later to make up for the underpayment. Interest at 1% (.01) per month or fraction of a month will be added to the tax due until the **earlier** of April 15, 2007, or the date on which the underpayment is paid.

If you file your income tax return for the 2006 taxable year on or before January 31, 2007, and pay in full the amount computed on the return as payable on or before that date, you will not be charged interest for failing to make the estimated payment due January 15, 2007.

A farmer or fisherman who files a 2006 Connecticut income tax return on or before March 1, 2007, and pays in full the amount computed on the return as payable on or before that date, will not be charged interest for underpayment of estimated tax.

Worksheet Instructions

Line 2: Enter the total of your estimated allowable Connecticut modifications. (See instructions for *Schedule 1 - Modifications to Federal Adjusted Gross Income* of Form CT-1040 or Form CT-1040NR/PY, for information about allowable modifications.)

Social Security Benefit Adjustment: If you will file a federal income tax return as single or married filing separately and you expect your 2006 federal adjusted gross income will be **less than \$50,000**, enter as a subtraction the amount of federally taxable Social Security benefits you expect to report on your 2006 federal Form 1040, Line 20b, or federal Form 1040A, Line 14b. If you will file a federal income tax return as married filing jointly or head of household and you expect your federal adjusted gross income will be **less than \$60,000**, enter as a subtraction the amount of federally taxable Social Security benefits you expect to report on your 2006 federal Form 1040, Line 20b, or federal adjusted gross income will be **less than \$60,000**, enter as a subtraction the amount of federally taxable Social Security benefits you expect to report on your 2006 federal Form 1040, Line 20b, or federal Form 1040A, Line 14b. If you expect your federal adjusted gross income will be above the threshold for your filing status, complete the *Social Security Benefit Adjustment Worksheet* on Page 4 and include the amount from Line F on Line 2.

Line 3: Nonresidents and Part-Year Residents Only: If your Connecticut source income is greater than your Connecticut adjusted gross income, enter your Connecticut source income on this line.

Line 5: Apportionment Factor: Nonresidents and part-year residents, if your Connecticut source income is greater than or equal to your Connecticut adjusted gross income, enter 1.0000. If your Connecticut source income is less than your Connecticut adjusted gross income, complete the following calculation and enter the result on Line 5.

Connecticut Source Income

Connecticut Adjusted Gross Income (Line 3) = Line 5

Do not enter a number that is less than zero or greater than 1. If the result is less than zero, enter "0"; if greater than 1 enter 1.0000. Round to four decimal places.

Line 7: Residents and Part-Year Residents Only: Enter estimated allowable credit for income taxes paid to qualifying jurisdictions. Enter "0", if not applicable. (See instructions for *Schedule 2 - Credit for Income Taxes Paid to Qualifying Jurisdictions* of Form CT-1040 or Form CT-1040NR/PY.)

6. Multiply the amount on Line 4 by the decimal amount on Line 5.

2006 Estimated Connecticut Income Tax Worksheet, above.

7. Connecticut Income Tax (Subtract Line 6 from Line 4.) Enter this amount on Line 4,

Line 9: If you expect to owe federal alternative minimum tax for the 2006 taxable year, you may also owe Connecticut alternative minimum tax. Enter your estimated Connecticut alternative minimum tax liability. (See instructions for Form CT-6251, *Connecticut Alternative Minimum Tax Return - Individuals.*)

Line 11: Enter estimated allowable adjusted net Connecticut minimum tax credit.. Enter "0" if you are not entitled to a credit, or if you entered an amount on Line 9. (See instructions for Form CT-8801, *Credit for Prior Year's Connecticut Minimum Tax for Individuals, Trusts, and Estates.*)

Line 14: If your 2005 Connecticut income tax return covered a 12-month period, enter 100% of the income tax shown on your return (from Form CT-1040, Line 14; Form CT-1040EZ, Line 6; or Form CT-1040NR/PY, Line 16). If you were a resident during the 2004 taxable year and you did not file a 2005 Connecticut income tax return because you had no Connecticut income tax liability, enter "0." If you were a nonresident or part-year resident during the 2005 taxable year with Connecticut source income and you did not file a 2005 Connecticut income tax return because you had no Connecticut income tax liability, enter "0." All other taxpayers must leave Line 14 blank.

6.

7.

2006 Estimated Connecticut Income Tax Worksheet

1.	Federal adjusted gross income you expect in the 2006 taxable year (from 2006 federal Form 1040ES, 2005 Estim Tax Worksheet, Line 1)							
2.	Allowable Connecticut modifications (Additions or subtractions, see instructions, Page 1.)	2.						
3.	Connecticut adjusted gross income (Combine Line 1 and Line 2.)	3.						
	Nonresidents and Part-Year Residents: Enter your Connecticut source income if greater than your Connection	cut a	adjuste	d gross	s income			
	Connecticut income tax (Complete the Tax Calculation Schedule below.)							
5.	Apportionment factor (Connecticut residents enter 1.0000. Nonresidents and part-year residents, see instructions, al	bov	ə.) 5.		•			
	Multiply Line 5 by Line 4.							
7.	Credit for income taxes paid to qualifying jurisdictions (See instructions, above.)		7.					
8.	Subtract Line 7 from Line 6.		8.					
9.	Estimated Connecticut Alternative Minimum Tax (See instructions, above.)		9.					
10.	Add Line 8 and Line 9.	10.						
11.	Adjusted Net Connecticut Minimum Tax Credit (See instructions, above.)	11.						
12.	Total estimated income tax (Subtract Line 11 from Line 10.)	12.						
13.	13. Multiply Line 12 by 90% (663/3% for farmers and fishermen)							
14.	Enter 100% of the income tax shown on your 2005 Connecticut income tax return. (See instructions, above.)							
15.	Enter the lesser of Line 13 or Line 14. (If Line 14 is blank, enter the amount from Line 13.)							
6	This is your required annual payment. (See caution below.) ution: Generally, you may owe interest if you do not prepay (through timely estimates, withholding, or both) the lesser					hown		
on	your 2005 Connecticut income tax return or 90% of the income tax shown on your 2006 Connecticut income tax return. To In estimate is as accurate as possible. You may prefer to pay 100% of the income tax shown on your 2005 Connecticut income tax return.	avo	id intere	est charg	ges, make	e sure		
16.	Connecticut income tax withheld or expected to be withheld during the 2006 taxable year		16.					
17.	Subtract Line 16 from Line 15. If zero or less, or if Line 12 minus Line 16 is less than \$1,000, no estimated payment is red	quire	ed. 17.					
18.	Installment amount		18.		.25			
19.	19. Multiply Line 17 by Line 18. Pay this amount for each installment							
	Tax Calculation Schedule							
1.	Enter the amount from Line 3 of the 2006 Estimated Connecticut Income Tax Worksheet.	1.						
2.	Enter Personal Exemption (From Table A, Exemptions, Page 3)	2.						
3.	Connecticut taxable income (Subtract Line 2 from Line 1. If less than zero, enter "0.")	3.						
4.	Connecticut income tax (From Table B, Connecticut Income Tax, Page 3)	4.						
5.	Enter Decimal Amount (From Table C, Personal Tax Credits, Page 3). If zero, enter "0."	5.		•				

Table A - Exemptions for 2006 Taxable Year

Use the filing status you expect to report on your 2006 tax return and your CONNECTICUT AGI* (from *Tax Calculation Schedule*, Line 1) to determine your exemption.

Single			Civil Union Fili Ialified Widow		Married or Civil Union Filing Separately			Head of Household			
Connecticut AGI*			Connecticut AGI*		Connecticut AGI*			Connecticut AGI*			
More Than	Less Than or Equal To	Exemption	More Than	Less Than or Equal To	Exemption	More Than	Less Than or Equal To	Exemption	More Than	Less Than or Equal To	Exemption
\$ 0 \$25,250 \$27,250 \$27,250 \$28,250 \$30,250 \$31,250 \$33,250 \$33,250 \$35,250 \$36,250 \$37,250	\$25,250 \$26,250 \$27,250 \$29,250 \$30,250 \$31,250 \$33,250 \$34,250 \$34,250 \$35,250 \$36,250 \$37,250 and up	\$ 12,625 \$ 11,625 \$ 10,625 \$ 9,625 \$ 8,625 \$ 7,625 \$ 5,625 \$ 5,625 \$ 4,625 \$ 3,625 \$ 4,625 \$ 1,625 \$ 0 \$ 0	\$ 0 \$48,000 \$49,000 \$50,000 \$51,000 \$52,000 \$54,000 \$55,000 \$55,000 \$57,000 \$57,000 \$59,000 \$61,000 \$63,000 \$63,000 \$65,000 \$66,000 \$66,000 \$66,000 \$67,000 \$67,000 \$70,000 \$71,000	\$48,000 \$49,000 \$50,000 \$51,000 \$52,000 \$55,000 \$55,000 \$55,000 \$57,000 \$56,000 \$60,000 \$61,000 \$62,000 \$64,000 \$66,000 \$67,000 \$66,000 \$66,000 \$67,000 \$66,000 \$67,000 \$67,000 \$67,000 \$67,000 \$67,000 \$67,000 \$67,000 \$67,000 \$67,000 \$67,000 \$67,000 \$66,000 \$66,000 \$67,000 \$67,000 \$66,000 \$67,000 \$67,000 \$67,000 \$67,000 \$67,000 \$67,000 \$67,000 \$67,000 \$67,000 \$67,000 \$60,000 \$67,000 \$60,00	\$24,000 \$23,000 \$22,000 \$20,000 \$19,000 \$17,000 \$16,000 \$15,000 \$15,000 \$14,000 \$14,000 \$12,000 \$12,000 \$12,000 \$10,000 \$ 9,000 \$ 7,000 \$ 5,000 \$ 5,000 \$ 5,000 \$ 5,000 \$ 1,000 \$ 2,000 \$ 1,000 \$ 2,000 \$ 1,000 \$ 2,000 \$ 1,000 \$ 2,000 \$ 1,000 \$ 2,000 \$ 2,000 \$ 1,000 \$ 2,000 \$ 1,000 \$ 2,000 \$ 1,000 \$ 2,000 \$ 1,000 \$ 2,000 \$ 2,000 \$ 2,000 \$ 2,000 \$ 0,000 \$ 0,0000\$ 0,0000\$ 0,0000\$ 0,0000\$ 0,0000\$ 0,0000\$ 0,0000\$ 0,0000\$ 0,0000\$ 0,0000\$ 0,0000\$ 0,0000\$ 0,000\$ 0,0000\$ 0,0000\$ 0,0000\$ 0,0000\$ 0,000	\$ 0 \$24,000 \$25,000 \$26,000 \$27,000 \$28,000 \$30,000 \$31,000 \$32,000 \$33,000 \$34,000 \$35,000	\$24,000 \$25,000 \$26,000 \$27,000 \$29,000 \$30,000 \$31,000 \$32,000 \$33,000 \$34,000 \$35,000 and up	\$12,000 \$10,000 \$ 9,000 \$ 8,000 \$ 7,000 \$ 6,000 \$ 5,000 \$ 4,000 \$ 2,000 \$ 2,000 \$ 1,000 \$ 0	\$ 0 \$38,000 \$40,000 \$41,000 \$42,000 \$44,000 \$44,000 \$44,000 \$45,000 \$46,000 \$46,000 \$46,000 \$46,000 \$48,000 \$50,000 \$51,000 \$55,000 \$55,000 \$56,000	\$38,000 \$39,000 \$41,000 \$42,000 \$43,000 \$44,000 \$44,000 \$44,000 \$44,000 \$44,000 \$50,000 \$50,000 \$51,000 \$55,000 \$55,000 \$55,000 \$56,000 and up	\$19,000 \$18,000 \$17,000 \$16,000 \$15,000 \$14,000 \$14,000 \$12,000 \$11,000 \$10,000 \$10,000 \$10,000 \$7,000 \$6,000 \$7,000 \$6,000 \$5,000 \$3,000 \$2,000 \$1,000 \$000 \$000 \$1,000 \$000 \$1,0000\$1,0000\$1,

Table B - Connecticut Income Tax for 2006 Taxable Year

Single/Married Filing Separately or Civil Union Filing Separately	Married or Civil Union Filing Jointly or Qualifying Widow(er)	Head of Household			
If the amount on Line 3 of the <i>Tax</i> Calculation Schedule is:	If the amount on Line 3 of the <i>Tax Calculation Schedule</i> is:	If the amount on Line 3 of the <i>Tax</i> <i>Calculation Schedule</i> is:			
Less than or equal to \$10,000, multiply by .03. More than \$10,000, multiply the excess over \$10,000 by .05 and add \$300.00.		Less than or equal to \$16,000, multiply by .03. More than \$16,000, multiply the excess over \$16,000 by .05 and add \$480.00.			
For example, if the amount on Line 3 is \$13,000 enter \$450.00 on Line 4. \$13,000 - \$10,000 = \$3,000 \$3,000 x .05 = \$150.00 \$150.00 + \$300.00 = \$450.00		For example, if the amount on Line 3 is \$20,000 enter \$680.00 on Line 4. \$20,000 - \$16,000 = \$4,000 \$4,000 x .05 = \$200.00 \$200.00 + \$480.00 = \$680.00			

Table C - Personal Tax Credits for 2006 Taxable Year

Use the filing status you expect to report on your 2006 tax return and your CONNECTICUT AGI* (from *Tax Calculation Schedule*, Line 1), to determine your decimal amount.

Single			larried or Civil Union Filing Jointly of Qualified Widow(er)			Married or Civil Union Filing Separately			Head of Household		
Connect	Connecticut AGI*		Connec	ticut AGI*	Desimal	Connect	Connecticut AGI*		Connec	ticut AGI*	Desimal
More Than	Less Than or Equal To	Decimal Amount	More than	Less Than or Equal To	Decimal Amount	More Than	Less Than or Equal To	Decimal Amount	More Than	Less Than or Equal To	Decimal Amount
\$12,625	\$15,750	.75	\$24,000	\$30,000	.75	\$12,000	\$15,000	.75	\$19,000	\$24,000	.75
\$15,750	\$16,250	.70	\$30,000	\$30,500	.70	\$15,000	\$15,500	.70	\$24,000	\$24,500	.70
\$16,250	\$16,750	.65	\$30,500	\$31,000	.65	\$15,500	\$16,000	.65	\$24,500	\$25,000	.65
\$16,750	\$17,250	.60	\$31,000	\$31,500	.60	\$16,000	\$16,500	.60	\$25,000	\$25,500	.60
\$17,250	\$17,750	.55	\$31,500	\$32,000	.55	\$16,500	\$17,000	.55	\$25,500	\$26,000	.55
\$17,750	\$18,250	.50	\$32,000	\$32,500	.50	\$17,000	\$17,500	.50	\$26,000	\$26,500	.50
\$18,250	\$18,750	.45	\$32,500	\$33,000	.45	\$17,500	\$18,000	.45	\$26,500	\$27,000	.45
\$18,750	\$19,250	.40	\$33,000	\$33,500	.40	\$18,000	\$18,500	.40	\$27,000	\$27,500	.40
\$19,250	\$21,050	.35	\$33,500	\$40,000	.35	\$18,500	\$20,000	.35	\$27,500	\$34,000	.35
\$21,050	\$21,550	.30	\$40,000	\$40,500	.30	\$20,000	\$20,500	.30	\$34,000	\$34,500	.30
\$21,550	\$22,050	.25	\$40,500	\$41,000	.25	\$20,500	\$21,000	.25	\$34,500	\$35,000	.25
\$22,050	\$22,550	.20	\$41,000	\$41,500	.20	\$21,000	\$21,500	.20	\$35,000	\$35,500	.20
\$22,550	\$26,300	.15	\$41,500	\$50,000	.15	\$21,500	\$25,000	.15	\$35,500	\$44,000	.15
\$26,300	\$26,800	.14	\$50,000	\$50,500	.14	\$25,000	\$25,500	.14	\$44,000	\$44,500	.14
\$26,800	\$27,300	.13	\$50,500	\$51,000	.13	\$25,500	\$26,000	.13	\$44,500	\$45,000	.13
\$27,300	\$27,800	.12	\$51,000	\$51,500	.12	\$26,000	\$26,500	.12	\$45,000	\$45,500	.12
\$27,800	\$28,300	.11	\$51,500	\$52,000	.11	\$26,500	\$27,000	.11	\$45,500	\$46,000	.11
\$28,300	\$50,500	.10	\$52,000	\$96,000	.10	\$27,000	\$48,000	.10	\$46,000	\$74,000	.10
\$50,500	\$51,000	.09	\$96,000	\$96,500	.09	\$48,000	\$48,500	.09	\$74,000	\$74,500	.09
\$51,000	\$51,500	.08	\$96,500	\$97,000	.08	\$48,500	\$49,000	.08	\$74,500	\$75,000	.08
\$51,500	\$52,000	.07	\$97,000	\$97,500	.07	\$49,000	\$49,500	.07	\$75,000	\$75,500	.07
\$52,000	\$52,500	.06	\$97,500	\$98,000	.06	\$49,500	\$50,000	.06	\$75,500	\$76,000	.06
\$52,500	\$53,000	.05	\$98,000	\$98,500	.05	\$50,000	\$50,500	.05	\$76,000	\$76,500	.05
\$53,000	\$53,500	.04	\$98,500	\$99,000	.04	\$50,500	\$51,000	.04	\$76,500	\$77,000	.04
\$53,500	\$54,000	.03	\$99,000	\$99,500	.03	\$51,000	\$51,500	.03	\$77,000	\$77,500	.03
\$54,000	\$54,500	.02	\$99,500	\$100,000	.02	\$51,500	\$52,000	.02	\$77,500	\$78,000	.02
\$54,500	\$55,000	.01	\$100,000	\$100,500	.01	\$52,000	\$52,500	.01	\$78,000	\$78,500	.01
\$55,000	and up	.00	\$100,500	and up	.00	\$52,500	and up	.00	\$78,500	and up	.00

* Form CT-1040NR/PY filers must use income from Connecticut sources if it exceeds Connecticut adjusted gross income.

Form CT-1040ES (Rev. 12/05)

	Social Security Benefit Adjustment Worksheet									
En	Enter the amount you expect to enter on Form CT-1040EZ, Form CT-1040, or Form CT-1040NR/PY, Line 1.									
lf y	our filing status is single, married filing separately or civil union filing separately , is the amount on L	ine	1 \$50,000 or more?							
	Yes: Complete this worksheet.									
	No: Do not complete this worksheet. Enter the amount of federally taxable Social Security benefits yo Form 1040, Line 20b, or federal Form 1040A, Line 14b, on the 2006 Estimated Connecticut Inco									
lf y	your filing status is married filing jointly, civil union filing jointly, or head of household, is the amount on	Line	e 1 \$60,000 or more?							
	Yes: Complete this worksheet.									
	No: Do not complete this worksheet. Enter the amount of federally taxable Social Security benefits you expect to report on federal Form 1040, Line 20b, or federal Form 1040A, Line 14b, on the 2006 Estimated Connecticut Income Tax Worksheet , Line 2.									
Α.	Enter the amount you reported on federal Publication 505*, Tax Withholding and Estimated Tax,Worksheet 2.1, Line 1.If Line A is zero or less, stop here. Otherwise, go to Line B.	Α.								
В.	Enter the amount you reported on federal Publication 505*, Tax Withholding and Estimated Tax, Worksheet 2.1, Line 9. (If Line B is zero or less, stop here. Otherwise, go to Line C.)	В.								
C.	Enter the lesser of Line A or Line B.	C.								
D.	Multiply Line C by 25% (.25).	D.								
E.	Expected taxable amount of Social Security benefits you reported on federal Publication 505* , <i>Tax Withholding and Estimated Tax</i> , Worksheet 2.1, Line 18.	E.								
F.	Social Security Benefit Adjustment - Subtract Line D from Line E. Enter the amount here and as a subtraction on the 2005 Estimated Connecticut Income Tax Worksheet, Line 2. (If Line D is greater than or equal to Line E, enter "0.")	F.								

* You may obtain federal Publication 505 by calling the IRS at 1-800-829-3676 or by visiting the IRS Web site at www.irs.gov

Payment Options

You may file and pay your Connecticut estimated taxes electronically using WebFile. Visit our web site at www.ct.gov/DRS and click on the WebFile logo for more information.

If you filed a 2004 Connecticut income tax return, you may elect to pay your estimated 2006 Connecticut income tax liability using your American Express[®] card, Discover[®] card, MasterCard[®] card, or VISA[®] card. A convenience fee will be charged by the credit card service provider. The fee is 2.5% of your total tax payment. You will be informed of the amount of the fee, and you may elect to cancel the transaction. At the end of the transaction you will be given a confirmation number for your records.

To Pay by Credit Card:

- Call Official Payments Corporation toll-free at 1-800-2PAY-TAX (1-800-272-9829) and follow the instructions. You will be asked to enter the Connecticut Jurisdiction Code: 1777; or
- Visit: www.officialpayments.com and select Payment Center.

Do not send in Form CT-1040ES if you make your payment by credit card. Your payment will be effective on the date you make the charge.

To Pay by Mail:

Make your check or money order payable to: **Commissioner of Revenue Services**. To ensure proper posting of your payment, write your Social Security Number(s), optional, and "**2006 Form CT-1040ES**" on the front of your check or money order. Be sure to sign your check and paper clip it to the front of your coupon. **Do not send cash.** DRS may submit your check to your bank electronically.

Completing the Payment Coupon

Complete all required taxpayer identification information. Enter the payment amount on Line 1 of the coupon. In determining your payment amount, you may subtract from your installment amount any available overpayment of 2005 income tax. If you file this coupon, preprinted, personalized coupons will be mailed to you for the 2006 taxable year.

CT-1040ES Estimated Connecticut I			ut Income Tax Pay	/ment	2006	0
Your Social Security Number	Sp	ouse's Social Se	curity Number	Due Date		
►	▶					
Your First Name and Middle Initia	al Last Nan	ie	1. Payment Amount	•	00	
Spouse's First Name and Middle In	itial Last Nam	е				-
Home Address (number and stre	et), Apartment Numb	er, PO Box	_		Send completed	coupon and payment to
City, Town, or Post Office	State	ZIP Code			Department of PO Box 2932 Hartford CT 06	Revenue Services

• Do not file this coupon if no payment is due or if you pay by credit card (see *Payment Options* above).

- Pay total amount shown on Line 1.
- Print all information. Include your spouse's SSN, if filing jointly.
- Cut along dotted line and mail coupon and payment to the address printed on the coupon.
- Make your check or money order payable to the Commissioner of Revenue Services.
- To ensure proper posting, write your SSN(s) and "2006 Form CT-1040ES" on your check or money order.

Form CT-2210



Underpayment of Estimated Income Tax by Individuals, Trusts, and Estates

Your First Name and Middle Initial	Last Name (as shown on your income tax return)	Your Social Security Number
If a Joint Return, Spouse's First Name and Middle Initial	Last Name	Spouse's Social Security Number
Name of Estate or Trust	Fiduciary's Name	Federal Employer Identification Number
	Fluuciary's Name	

Do not file this form unless:

You checked one of the boxes in Part I below; or

· You wish to calculate and pay the interest you owe with your return.

If you do not file this form, the Department of Revenue Services (DRS) will calculate interest on any underpayment of estimated tax you owe and send you a bill. The interest on the underpayment of estimated tax will stop accruing on the **earlier** of the date you pay your total tax liability or April 15, 2006.

Purpose: Filers of Forms CT-1040, CT-1040NR/PY, CT-1041, CT-G, and CT-1065/CT-1120SI who underpaid their estimated Connecticut income tax may use this form to calculate the amount of interest due or to lower or eliminate interest that would otherwise apply.

Filers of Forms CT-G and CT-1065/CT-1120SI must complete a separate Form CT-2210 for each partner, shareholder, or beneficiary. The rate of tax is 5% for partners, shareholders, or beneficiaries included on Form CT-G or Form CT-1065/CT-1120SI.

When Are My Payments Due: In general, four equal installments of estimated tax are required on April 15, June 15, September 15, and January 15. (Fiscal year filers should follow federal filing dates.)

If the due date falls on a Saturday, Sunday, or legal holiday, the next business day is the due date.

Estates and certain trusts are required to make estimated income tax payments as stated above for any taxable year ending two or more years after the date of the decedent's death. (For additional information on when certain trusts are required to make estimated income tax payments, see I.R.C. §671 through 679.)

Are My Taxes Underpaid: In general, if you do not make timely installments of your required annual payment and your Connecticut income tax (after tax credits) minus Connecticut income tax withheld is \$1,000 or more, you will be charged interest on the underpaid amount.

Your required annual payment is the lesser of:

- 90% of the income tax shown on your 2005 Connecticut income tax return; or
- 100% of the income tax shown on your 2004 Connecticut income tax return, if you filed a 2004 income tax return that covered a 12-month period.

If either of the following applies to you, you are not underpaid and you should not file this form:

- The income tax shown on your 2005 Connecticut income tax return minus Connecticut tax withheld is less than \$1,000; or
- You did not file a 2004 Connecticut income tax return because you did not have any Connecticut income tax liability and you were a resident, nonresident, or part-year resident in 2004 with Connecticut-source income.

Interest: You may be charged interest if you did not pay enough tax through withholding, estimated tax, or both, by any installment due date. This is true even if you are due a refund when you file your tax return. Interest is calculated separately for each installment. Therefore, you may owe interest for an earlier installment even if you paid enough tax later to make up the

underpayment. Overpayment of any estimated tax will be credited against any future installment.

Interest on the underpayment of estimated income tax, at **1%** per month or fraction of a month, will continue to accrue until the earlier of April 15, 2006, or the date on which the underpayment is paid.

A taxpayer who files his or her income tax return for the taxable year on or before January 31, 2006, and pays the total amount computed on the return as payable for the taxable year, does not have to pay the January 15, 2006, estimate and will not incur interest on the underpayment of estimated income tax for the fourth required installment. Do not complete *Schedule B*, Worksheet D.

Farmers or fishermen who file Forms CT-1040, CT-1040NR/PY, CT-1041, CT-G, or CT-1065/CT-1120SI for the taxable year on or before March 1, 2006, and pay the total amount computed on the return as payable for the taxable year, do not have to pay the January 15, 2006 estimate, which is the only estimate required, and will not incur interest on the underpayment of estimated income tax.

Special Rules for Farmers and Fishermen: If you are a farmer or fisherman, as defined in I.R.C. §6654(i)(2), your required annual payment is the lesser of:

- 66 ²/₃% of the income tax shown on your 2005 Connecticut income tax return; or
- 100% of the income tax shown on your 2004 Connecticut income tax return, if you filed a 2004 income tax return that covered a 12-month period.

Farmers and fishermen are required to make only one installment of estimated income tax for the taxable year. The due date for the installment is on or before January 15 of the following taxable year.

All farmers and fishermen, as defined in I.R.C. §6654(i)(2), who have checked Box D in Part I, must complete and attach this form to their Connecticut income tax return to avoid being billed for interest on the underpayment of estimated income tax. Also check the box for Form CT-2210 on the front of Form CT-1040 or Form CT-1040NR/PY.

Name and Identifying Number:

Individuals - Enter in the space provided at the top of the form your name and Social Security Number (SSN) as it appears on your Connecticut income tax return. If you filed a joint return, also enter your spouse's name and SSN.

Trusts and Estates - Enter in the space provided at the top of the form the name of the trust or estate and the name of the fiduciary as it appears on Form CT-1041. Also enter the Federal Employer Identification Number of the trust or estate.

Part I – Reasons For Filing

If one of the following boxes applies to you, you may be able to reduce or eliminate interest charges that would otherwise accrue if we calculated the interest for you. You must check the box that applies and file this form with your tax return.

Check the boxes that apply (see instructions):

- $\hfill\square$ A. You are using the annualized income installment method.
- B. Your required annual payment is based on your 2004 tax and you filed or are filing a joint return for either 2004 or 2005, but not for both years.
- C. You had Connecticut income tax withheld and you treat it as paid for estimated tax purposes when it was actually withheld, instead of in equal amounts on the payment due dates.
- D. You are a farmer or fisherman, as defined in I.R.C. §6654(i)(2).
- E. You cannot use the prior year's tax liability as a basis for your required annual payment.

If you checked any of these boxes, also be sure to check the box for Form CT-2210 on the front page of your Connecticut income tax return and attach this form to the back of the return.

Part II – Required Annual Payment

Complete Part II to determine if you were required to make estimated payments. (See Instructions.)

1.	2005 Connecticut income tax	1	
2.	Multiply Line 1 by 90% (.90) (Farmers and fishermen, see instructions.)	2	
3.	Connecticut income tax withheld	3	
4.	Subtract Line 3 from Line 1. If the result is less than \$1,000, stop here. Do not complete or file this form	.4	
5.	Enter your 2004 Connecticut income tax (See instructions.)	5	
6.	Enter the smaller of Line 2 or Line 5. This is your required annual payment for 2005	6	
7.	Subtract Line 3 from Line 6. If the result is zero or less, stop here. Do not complete or file this form	7	

Part III – Calculate Your Underpayment and Interest for Each Calendar Quarter (See instructions.) Α В С D TOTAL 8. Enter the required annual payment, Part II, Line 6. Enter the same amount in Columns A, B, C, and D. (If you checked Part I, Box A, or Box D, see instructions.) 9. Installment percentages .25 .50 .75 1.00 10. Multiply Line 8 by Line 9. Enter each result in the appropriate column. (If you checked Part I, Box A, see instructions.) 11. Enter the total Connecticut tax withheld, Part II, Line 3. Enter the same amount in Columns A, B, C, and D. (If you checked Part I, Box C, skip this line and see instructions for Line 13.) 12. Withholding percentages 1.00 .25 .50 .75 13. Multiply Line 11 by Line 12. Enter each result in the appropriate column. (If you checked Part 1, Box C, see instructions.) 14. Subtract Line 13 from Line 10. Enter each result in the appropriate column. (If Line 13 is equal to or greater than Line 10 in any column, enter "0" in that column.) 15. Enter the estimated tax payments. (See instructions.) 16. Underpayments - Subtract Line 15 from Line 14. Enter each result in the appropriate column. (If Line 15 is equal to or greater than Line 14 in any column, enter "0" in that column.) 17. Interest - Use Worksheets A, B, C, and D of Schedule B and enter each result in the appropriate column. Add Columns A, B, C, and D. Enter the total in the Total Column and on the appropriate line of your Connecticut income tax return.

Attach this form to the back of your Connecticut income tax return.

Keep a copy of this worksheet for your records.

Schedule A Annualized Income Installment Schedule

		(a)	(b)	(c)	(d)
Trusts and estates should not use the period ending dates shown to the right. Instead, use the following: 2-28-2005, 4-30-2005, 7-31-2005, and 11-30-2005.		1-1-2005 to 3-31-2005	1-1-2005 to 5-31-2005	1-1-2005 to 8-31-2005	1-1-2005 to 12-31-2005
 Enter your Connecticut adjusted gross income for each period (See instructions.) 	1				
2. Annualization amounts (Trusts and estates, see instructions.)	2	4	2.4	1.5	1
3. Annualized income. Multiply Line 1 by Line 2.	3				
4. Enter the tax for the amount on Line 3. (See instructions.)	4				
 Credit for income taxes paid to qualifying jurisdictions Residents and Part-Year Residents only (See instructions.) 	5				
6. Subtract Line 5 from Line 4.	6				
7. Connecticut alternative minimum tax (See instructions.)	7				
8. Add Line 6 and Line 7.	8				
 Credit for property taxes paid on your primary residence or motor vehicle, or both. Residents only (See instructions.) 	9				
10. Subtract Line 9 from Line 8. (If less than zero, enter "0.")	10				
 Adjusted net Connecticut minimum tax credit (See instructions.) 	11				
12. Subtract Line 11 from Line 10.	12				
13. Applicable percentages	13	0.225	0.45	0.675	0.90
14. Multiply Line 12 by Line 13.	14				

Complete Lines 15 - 25 in one column before going to the next column.

•		 • •	
15. Add the amounts in all preceding columns of Line 21.	15		
16. Annualized income installment. Subtract Line 15 from Line 14. If zero or less, enter "0."	16		
17. Enter 25% (.25) of your required annual payment. (Form CT-2210, Part II, Line 6) in each column.	17		
18. Enter amount from Line 20 of the preceding column of this schedule.	18		
19. Add Line 17 and Line 18 and enter the total.	19		
20. If Line 19 is more than Line 16, subtract Line 16 from Line 19; otherwise enter "0."	20		
21. Enter the smaller of Line 16 or Line 19 here.	21		
22. Enter the amount from Line 21, Column (a) here and on Form CT-2210, Part III, Line 10, Column A.	22		
23. Add Line 21, Column (b) and Line 22, Column (a). Enter here and on Form CT-2210, Part III, Line 10, Column B.	23		
24. Add Line 21, Column (c) and Line 23, Column (b). Enter here and on Form CT-2210, Part III, Line 10, Column C.	24		
25. Add Line 21, Column (d) and Line 24, Column (c). Enter here and on Form CT-2210, Part III, Line 10, Column D.	25		

If you completed this schedule, attach it to Form CT-2210.

Schedule B Interest Calculation

Worksheet A — For period beginning after April 15, 2005, and ending on or before June 15, 2005.

	Date	Amount	Interest Rate	Interest
	1	2	3	4
Line a - Underpayment			.01	
Line b - Late payment	4-16-2005 to 5-15-2005			
Line c - Revised underpayme	ent		.01	
Line d - Late payment	5-16-2005 to 6-15-2005			
Line e - Total interest				

Worksheet B — For period beginning after June 15, 2005, and ending on or before September 15, 2005.

	1	2	3	4
Line a - Underpayment			.01	
Line b - Late payment	6-16-2005 to 7-15-2005			
Line c - Revised underpayment			.01	
Line d - Late payment	7-16-2005 to 8-15-2005			
Line e - Revised underpayment			.01	
Line f - Late payment	8-16-2005 to 9-15-2005			
Line g - Total interest				

Worksheet C — For period beginning after September 15, 2005, and ending on or before January 15, 2006.

	1	2	3	4
Line a - Underpayment			.01	
Line b - Late payment	9-16-2005 to 10-15-2005			
Line c - Revised underpayment			.01	
Line d - Late payment	10-16-2005 to 11-15-2005			
Line e - Revised underpayment			.01	
Line f - Late payment	11-16-2005 to 12-15-2005			
Line g - Revised underpayment			.01	
Line h - Late payment	12-16-2005 to 1-15-2006			
Line i - Total interest				

Worksheet D — For period beginning after January 15, 2006, and ending on or before April 15, 2006.

	1	2	3	4
Line a - Underpayment			.01	
Line b - Late payment	1-16-2006 to 2-15-2006			
Line c - Revised underpayment			.01	
Line d - Late payment	2-16-2006 to 3-15-2006			
Line e - Revised underpayment			.01	
Line f - Late payment	3-16-2006 to 4-15-2006			
Line g - Total interest				

Keep a copy of this schedule for your records.

Form CT-2210 Instructions

Part I - Reasons for Filing

Complete Part I **only** if one of the following boxes applies to you. By checking the box that applies to you, you may be able to reduce or eliminate interest charges that would otherwise accrue if we calculated the interest for you under the normal requirements for making estimated tax payments. If you checked any of the boxes in Part I, also be sure to check the box for Form CT-2210 on the front page of your Form CT-1040, Form CT-1041, or Form CT-1040NR/PY.

Box A - Check this box if you are using the annualized income installment method. (If your income fluctuated during the year, this method may reduce or eliminate the amount of one or more required quarterly payments. See instructions for *Schedule A*.)

Box B - Check this box if your estimated tax payments were based on your 2004 tax **and** your filing status changed from last year. See *Changes in Filing Status* in Part II, Line 5, below.

Box C - Check this box if you want income tax withheld in 2005 to be applied when it was **actually withheld** rather than in four equal installments. See instructions for Part III, Line 11 and Line 13.

Box D - Check this box if you are a farmer or fisherman, as defined in I.R.C. $\frac{6654(i)}{2}$, and:

- You are required to make only one installment of estimated Connecticut income tax; or
- You have filed your tax return for the taxable year on or before March 1, 2006, and have paid the amount computed on the return as payable for the taxable year.

If you have filed your return for the taxable year and paid the amount computed as payable on or before March 1, 2006, and therefore are not required to make an estimated income tax payment, you must check Form CT-2210, Part I, Box D. Stop there and do not complete Part II or Part III. Attach Form CT-2210 to your income tax return and check the box for Form CT-2210 on the front of Form CT-1040, Form CT-1041, or Form CT-1040NR/PY.

If you are required to make an estimated income tax payment, it is due on or before January 15, 2006. The installment is the lesser of $66 \frac{2}{3}\%$ of the income tax shown on your 2005 Connecticut income tax return or 100% of the income tax shown on your 2004 Connecticut income tax return. See the instructions for Part III, Line 8, for further information.

Box E - Check this box if you cannot use your 2004 Connecticut income tax as a basis for your required annual payment.

You may only use your 2004 Connecticut income tax if:

- You filed a 2004 Connecticut income tax return that covered a 12-month period; or
- During the 2004 taxable year, you were a resident, part-year resident, or nonresident with Connecticut source income and you did not file a 2004 Connecticut income tax return because you did not have a Connecticut income tax liability. See Part II, Line 5, for instructions on calculating your required annual payment.

If you do not meet one of the above conditions, your required annual payment must be 90% of the income tax shown on your 2005 Connecticut income tax return.

Part II - Required Annual Payment

Line 1: Enter the amount of income tax shown on your 2005 Connecticut income tax return. (Form CT-1040EZ, Line 6; Form CT-1040, Line 14; Form CT-1040NR/PY, Line 16; or Form CT-1041, Line 9.) Do not subtract estimated payments or Connecticut tax withheld in 2005.

Line 2: Farmers and fishermen multiply Line 1 by 66 2/3% (.6667).

Line 3: Enter Connecticut income tax withheld in 2005. Do not enter any estimated tax payments or taxes withheld for the IRS or other jurisdictions.

Line 5: If your filing status was the same on your 2004 and 2005 Connecticut income tax returns and your 2004 Connecticut income tax return covered a 12-month period, enter 100% of the income tax shown on your 2004 Connecticut income tax return (Form CT-1040EZ, Line 6; Form CT-1040, Line 14; or Form CT-1040NR/PY, Line 16.)

Enter "0" if you did not file a 2004 Connecticut income tax return because you did not have a Connecticut income tax liability and you were a resident, nonresident, or part-year resident in 2004 with Connecticut source income.

If you were a nonresident or part-year resident and you did not have Connecticut source income in 2004, leave Line 5 blank and enter 90% of the income tax shown on your 2005 Connecticut income tax return as the required annual payment on Line 6.

Changes in Filing Status From 2004 to 2005: If you are filing a joint Connecticut return for 2005 but filed separate Connecticut returns for 2004 as Single, Married Filing Separately, or Head of Household, you must combine your 2004 separate tax liabilities to determine your combined 2004 income tax. (If either you or your spouse did not file a 2004 Connecticut income tax return, see the instructions for Part I, Box E, to determine if you can use the prior year's tax as the basis for your required annual payment.)

If you are filing separate Connecticut returns for 2005 but filed a joint Connecticut return for 2004, you must determine your share of the 2004 tax (Form CT-1040EZ, Line 6; Form CT-1040, Line 14; or Form CT-1040NR/PY, Line 16). First calculate the 2004 tax both you and your spouse would have paid had you filed separate Connecticut returns for 2004 as married persons filing separately. Then complete the following calculation:

Your separate 2004 tax liability	v	Your 2004 joint tax liability
Both spouses' separate 2004 tax liabilities	^	Tour 2004 joint tax hability

Part III - Calculate Your Underpayment and Interest

Line 8: If you are using the annualized income installment method, skip Line 8 and Line 9 and **go on to Line 10**. Be sure you also check Part I, Box A.

If you checked Part I, Box D, because you are a **farmer** or **fisherman**, as defined in I.R.C. §6654(i)(2), and you have made only one installment of estimated income tax, complete Column **D only**.

Line 10: If you checked Part I, Box A, because you are using the annualized income installment method, enter the amounts from *Schedule A*, Lines 22 through 25, in the appropriate columns. Attach *Schedule A* to **Form CT-2210** and also include your computations of your Connecticut adjusted gross income for each period.

Line 11: Enter the total amount of **Connecticut** income tax withheld in 2005 in Columns A, B, C, and D. (**Do not** enter estimated tax payments or taxes withheld for the IRS or other jurisdictions.)

Example: If your total 2005 Connecticut income tax withheld was \$1,300, enter \$1,300 in Columns A, B, C, and D.

If you want Connecticut income tax withholding to apply when it was actually withheld, skip Line 11 and Line 12 and **go on to Line 13**. Be sure you also check Part I, Box C.

Line 13: If you want Connecticut income tax withholding to apply when it was actually withheld, enter the actual cumulative withholding amounts on Line 13.

Example: If \$600 was withheld in March, \$200 in May, \$200 in August, and \$300 in November, you would enter \$600 in Column A, \$800 in Column B, \$1,000 in Column C, and \$1,300 in Column D.

Line 15: Enter in the appropriate columns all timely installment payments you made. Timely installment payments are all payments (other than any tax withheld) made on or before the due date including any previous installment payments.

Example: If estimated Connecticut income tax payments of \$100 each were made on April 15, 2005, June 15, 2005, September 15, 2005, and January 15, 2006, then you would enter \$100 in Column A, \$200 in Column B, \$300 in Column C, and \$400 in Column D.

Schedule A Annualized Income Installment

General Instructions

You may benefit from using the annualized income installment method if your income varied throughout the year because you earned more money later in the year than you did in the early part of the year, such as from lottery winnings, investment income, or self-employment income.

By using this method, you may be able to reduce or eliminate the amount of one or more required installments.

For information on filing estimated tax payments using the annualized income installment method, see **Informational Publication 2005(27)**, *A Guide to Calculating Your Annualized Estimated Income Tax Installments* and *Worksheet CT-1040AES*. This publication is available from the DRS Web site at **www.ct.gov/DRS** or by calling the DRS Forms Unit anytime at **1-800-382-9463** (in-state) and select **Option 2** from a touch-tone phone or **860-297-4753** (from anywhere).

If you use the annualized income installment method for any installment due date, you must use this method for all installment due dates. **Form CT-2210**, *Schedule A*, automatically selects the smaller of the annualized income installment or regular installment (increased by the amount saved by using the annualized income installment method in computing earlier installments).

If you use the annualized income installment method, you are required to complete **all** of the following steps:

- 1. Check Box A on Form CT-2210, Part I;
- 2 Enter the amounts from *Schedule A*, Lines 22 through 25 in the appropriate columns on Form CT-2210, Part III, Line 10;
- 3. Attach Form CT-2210 and Schedule A to your return;
- 4. Attach your calculations of your Connecticut adjusted gross income for each period; and
- 5. Check the box for Form CT-2210 on the front of your Connecticut income tax return.

Line Instructions

Line 1: Attach a schedule showing how you computed your Connecticut adjusted gross income for each period.

Trusts and estates must enter their Connecticut taxable income and use the following period ending dates: 2-28-2005, 4-30-2005, 7-31-2005, and 11-30-2005.

Filers of **Forms CT-1065/CT-1120SI** and **CT-G** must enter the Connecticut source income for the partner, shareholder, or beneficiary.

Line 2: Trusts and estates do not use the amounts shown in Columns (a) through (d). Instead, use 6, 3, 1.71429, and 1.09091, as the annualization amounts.

Line 4: Resident individuals must compute the tax on the amount shown on Line 3 using the *Tax Tables* or the *Tax Calculation Schedule*. Resident trusts and estates must multiply Line 3 by 5% (.05).

Nonresidents and part-year resident individuals must use the schedules and worksheets for Form CT-1040NR/PY to determine Connecticut source income. Nonresident trusts and estates and part-year resident trusts must use the schedules and worksheets for Form CT-1041 to determine Connecticut source income. To calculate the tax, complete the worksheet below for each column:

a.	Annualized income from Line 3 of this schedule	
b.	Annualized Connecticut source income	
c.	Enter the greater of Line a or Line b.	
d.	Enter the tax due on Line c using the Tax Tables or the Tax Calculation Schedule. Trusts and estates: Multiply Line c by 5% (.05).	
e.	Divide Connecticut source income for the period by Connecticut adjusted gross income (Connecticut taxable income for trusts and estates) for the period. This is your allocated Connecticut income tax percentage. (If Line b is greater than Line a, enter 1.0000).	•
f.	Multiply Line d by Line e. Enter here and on <i>Schedule A,</i> Line 4.	

Filers of Forms CT-1065/CT-1120SI and CT-G must multiply Line 3 by 5% (.05).

Line 5: The credit for tax paid to a qualifying jurisdiction is based wholly or partly on the annualized income for each period.

Line 7: You must annualize your adjusted federal alternative minimum taxable income using the annualization amounts on Line 2. Use Form CT-6251 as a guide.

Line 9: Resident Individuals - Enter the credit for property taxes paid on your primary residence, motor vehicle, or both, as calculated on your 2005 Form CT-1040, *Schedule 3*.

The credit may not exceed **\$350** and may be further reduced. Refer to Form CT-1040, *Schedule 3* and instructions when calculating the credit.

Line 11: The adjusted net Connecticut minimum tax credit is based wholly or partly on the annualized income for each period.

Lines 15 through 25: You must complete Lines 15 through 25 in one column before continuing to the next column.

Schedule B Interest Calculation

General Instructions

• Complete a separate worksheet for each underpayment shown on Form CT-2210, Part III, Line 16.

Example: If the underpayment is shown in Part III, Line 16, Column A, complete Worksheet A. If no underpayment is shown in Part III, Line 16, Column B, but an underpayment is shown in Part III, Line 16, Column C, skip Worksheet B and complete Worksheet C.

• Interest at 1% (.01) per month or fraction of a month will continue to accrue until the earlier of April 15, 2006, or the date on which the underpayment is paid. A month is measured from the sixteenth day of the first month to the fifteenth day of the next month. Any fraction of a month is considered a whole month.

Line Instructions

Before calculating your interest, list all estimated payments and Connecticut tax withholding for 2005 on a separate sheet of paper. For Connecticut income tax withheld, you are considered to have paid 25% of this amount on each payment due date (4/15, 6/15, 9/15, and 1/15) unless you can show otherwise.

Worksheet A

Line a: Enter in Column 2 the underpayment shown on Form CT-2210, Part III, Line 16.

Multiply Column 2 by Column 3 and enter the result in Column 4.

Line b: Enter in Column 2 the amount paid during the period listed in Column 1. If multiple payments were made during the period listed, combine those payments and enter the total.

Line c: Subtract Line b from Line a in Column 2. Enter the result on Line c, Column 2. Multiply Column 2 by Column 3 and enter the result in Column 4.

Line d: Follow the instructions for Line b above.

Line e: Add all amounts in Column 4. Enter the total on Form CT-2210, Part III, Line 17, Column A.

Worksheets B and D

Lines a through d: Follow the instructions for these lines on Worksheet A above.

Line e: Subtract Line d from Line c in Column 2. Enter the result on Line e, Column 2. Multiply Column 2 by Column 3 and enter the result in Column 4.

Line f: Enter in Column 2 the amount paid during the period listed in Column 1. If multiple payments were made during the period listed, combine those payments and enter the total.

Line g: Add all amounts in Column 4. Enter the total on Form CT-2210, Part III, Line 17, Column B, or Part III, Line 17, Column D.

Worksheet C

Lines a through f: Follow the instructions for these lines on Worksheets B and D above.

Line g: Subtract Line f from Line e in Column 2. Enter the result on Line g, Column 2. Multiply Column 2 by Column 3 and enter the result in Column 4.

Line h: Enter in Column 2 the amount paid during the period listed in Column 1. If multiple payments were made during the period listed, combine those payments and enter the total.

Line i: Add all amounts in Column 4. Enter the total on Form CT-2210, Part III, Line 17, Column C.

Form CT-1127

Application for Extension of Time for Payment of Income Tax

	Place this form on top of your co	mpleted Connecticut in	ncome tax	return.		
	Your First Name and Middle Initial	Last Name		Your Social Security	Number	
Taxpayer	If a joint return, Spouse's First Name and Middle Initial	Last Name		Spouse's Social Security Number		
or Print)	Name of Estate, Trust, Partnership, or Entity		Federal Employer Ide	entification Number		
	Mailing Address (number and street), apartment number, PO B	OX		Daytime Telephone N	lumber	
	City, Town, or Post Office	State ZIP C	Code 🕨	DRS Use Only	- 20	
	Please read the instruc	tions on the back of thi	is form.			
Y	This form is not ar See <i>How to Get an Extension of Tim</i> ou must file this form on or before the due date	· · · · ·	dditional t		enied.	
-	-month extension of time to October 15, 2006, to uary 1, 2005, and ending December 31, 2005.	o pay my Connecticut ind	come tax o	f \$	for the year	
If you are not a	a calendar year taxpayer, complete the following s	tatement:				
	-month extension of time to and ending					
	n is necessary and payment of the tax at this time a separate sheet.)			ecause: (If more s	pace is needed,	
I am unable to	borrow money to pay the tax because:					
notes, stocks	of the need for the extension, I am attaching: (, bonds, cash value life insurance, automobile	s, and real estate) and	d liabilities	as of the last day	y of the preceding	

month (showing book and market values of assets and whether any securities are listed or unlisted); and (2) an itemized list of receipts (income) and disbursements (expenses) for the three months before the date the tax is due.

- You will be notified only if your extension request is denied. -

Declaration: I declare under penalty of law that I have examined this return (including any accompanying schedules and statements) and, to the best of my knowledge and belief, it is true, complete, and correct. I understand the penalty for willfully delivering a false return to DRS is a fine of not more than \$5,000, or imprisonment for not more than five years, or both. The declaration of a paid preparer other than the taxpayer is based on all information of which the preparer has any knowledge.

	Your Signature			Date
SIGN HERE	Spouse's Signature			Date
Кеер а сору	Paid Preparer's Signature	Date	Telephone ()	Preparer's SSN or PTIN
for your records.	Firm's Name, Address, and ZIP Code			FEIN

Form CT-1127 Instructions

Purpose

The Commissioner of Revenue Services may grant an extension of time for payment of your Connecticut income tax and your individual use tax if you can show it will cause you undue hardship to pay the tax on the date it is due. This form must be filed with the Commissioner on or before the date prescribed by law for payment of the tax.

Undue hardship means more than mere inconvenience. You must show that you will have substantial financial loss if you pay your tax on the date it is due. (For example, such a loss could be caused by having to sell property at a sacrifice price.) You must show you do not have enough cash above necessary working capital to pay the tax. In determining cash available, include anything you can convert into cash and show current market prices. Also show you are unable to borrow money to pay the tax, except under terms that will cause you severe loss and hardship.

Who May File Form CT-1127

Filers of Forms CT-1040, CT-1040EZ, CT-1040NR/PY, CT-1041, and CT-1065/CT-1120SI may file this form.

Limitation

As a general rule, an extension of time to pay any part of income tax shown on a return is limited to six months from the date that payment is due.

Security

Security satisfactory to the Commissioner may be required as a condition for granting an extension. This is to assure that the risk of loss to the State of Connecticut will be no greater at the end of the extension period than it was at the beginning. The determination of the type of security, if any is required, will depend on the circumstances in each case. You will be contacted by the Department of Revenue Services (DRS), Collection and Enforcement Division, if any security is required.

Interest and Penalty

If the extension of time for payment is approved, no penalty will be assessed if the tax due is paid on or before the end of the extension period. If the extension of time for payment is not granted or the tax due is not paid on or before the end of the extension period, a penalty of 10% (.10) of the amount of tax underpaid will be applied. In either case, monthly billing statements will be issued to you until the balance is paid in full.

If after the extension period you are subject to a penalty that you believe was unjustly assessed, you may request a penalty waiver. Requests for a penalty waiver must be in writing and contain a clear and complete explanation. Include your name, Social Security Number (SSN), name of original form filed or billing notice received, and taxable filing period on all correspondence. Mail your penalty waiver request to:

Department of Revenue Services Penalty Review Committee PO Box 5089 Hartford CT 06102-5089

Interest cannot be waived. Before a penalty waiver can be granted, you must **pay all tax and interest** due.

Where the time for payment of Connecticut income tax is extended, interest will be added at 1% (.01) per month or fraction of a month on any balance due from the original due date of the Connecticut income tax return (determined without regard to any extension of time to file) to the date of actual payment.

How to Get an Extension of Time to Pay

To request a Connecticut extension of time to pay your Connecticut income tax, you must complete Form CT-1127 in its entirety and file it on or before the 15th day of the fourth month following the close of your taxable year (April 15, if your taxable year is the calendar year). We will notify you only if your request is denied.

If you are requesting an extension of time to file your Connecticut income tax return, attach Form CT-1127 on top of your Form CT-1040 EXT.

If you are not requesting an extension of time to file your Connecticut income tax return, attach Form CT-1127 on top of your Connecticut income tax return.

If the due date falls on a Saturday, Sunday, or legal holiday, the next business day is the due date.

How to Get an Extension of Time to File

- File Form CT-1040 EXT, if you need additional time to file Form CT-1040EZ, Form CT-1040, or Form CT-1040NR/PY.
- File Form **CT-1041 EXT** if you need additional time to file Form CT-1041.
- File Form CT-1065/CT-1120SI EXT if you need additional time to file Form CT-1065/CT-1120SI.

Signature

You **must** sign this form. If you are filing a joint return, both you and your spouse must sign.

Others Who Can Sign For You

Anyone with a signed Power of Attorney may sign on your behalf.

If a taxpayer is unable by reason of illness, absence, or other good cause to sign a request for an extension, any person standing in a close personal or business relationship (including attorneys, accountants, and enrolled agents) to the taxpayer may sign the request on his or her behalf and shall be considered as a duly authorized agent for this purpose, provided the request states the reasons for signature other than by the taxpayer and the relationship existing between the taxpayer and the signer.

Paid Preparer's Signature

Anyone you pay to prepare your return **must** sign and date it. Paid preparers **must** also enter their SSN or Personal Tax Identification Number (PTIN), and their firm's Federal Employer Identification Number (FEIN) in the spaces provided.

For Further Information: Call DRS during business hours, Monday through Friday:

- 1-800-382-9463 (in-state), or
- 860-297-5962 (from anywhere)

• TTY, TDD, and Text Telephone users only may transmit inquiries anytime by calling 860-297-4911.

Form CT-8379

Nonobligated Spouse Claim



(Rev. 12/05)

Place this form on top of your completed Connecticut income tax return and

remember to check the box for Form CT-8379 on the front of your Connecticut return.

Taxpayer Information as Shown on Joint Connecticut Income Tax Return						
Your First Name and Middle Initial	Last Name	Your Socia	I Security Number	Nonobligated Spouse?		
Spouse's First Name and Middle Initial	Last Name	Spouse's S	Social Security Number	Nonobligated Spouse?		
Home Address (number and street), Apartment Nu	imber, PO Box			Your Daytime Telephone Number		
City, Town, or Post Office		State	ZIP Code	DRS USE ONLY 20		

Who may file this form? You may file this form if:

- The filing status claimed on your 2005 Connecticut income tax return is Married Filing Jointly;
- You do not want your share of a joint Connecticut income tax refund to be applied against your spouse's past-due child support or debt to any Connecticut state agency; **and**
- You meet all of the requirements under Am I a Nonobligated Spouse? on the back of this form.

In cases of child support, your spouse must be a person against whom an order (of the Superior Court or family support magistrate) for support of a minor child or children has been issued and who owes past-due child support (\$150 or more in a TANF case (Public Assistance case) or \$500 or more in a Non-TANF IV-D support case (non-Public Assistance case)).

Do not use this form if you are requesting relief from a joint Connecticut income tax liability you believe should be paid only by your spouse (or former spouse). See **Form CT-8857**, *Request for Innocent Spouse Relief (And Separation of Liability and Equitable Relief)*.

Do not use this form to claim your share of a Connecticut income tax refund that was applied to federal taxes owed to the Internal Revenue Service (IRS) by your spouse. For information regarding IRS offsets, contact the IRS Office of the Local Taxpayer Advocate in Hartford, Connecticut, at 860-756-4555.

-2, W-2	Allocation Items (See Specific Instructions on the back of this form)	Joint	Nonobligated Spouse	Obligated Spouse
≥	a. Connecticut adjusted gross income	\$	\$	\$
Attach	b. Total tax	\$		
•	 c. Connecticut income tax withheld (W-2 and 1099 forms must be attached.) 	\$	\$	\$
	d. Separate estimated Connecticut tax payments (if any)		\$	\$
	e. Joint estimated Connecticut tax payments (if any)	\$		
	f. Payments made with extension request (if any)	\$		
	g. Joint amount overpaid	\$		

The Department of Revenue Services (DRS) will calculate the amount of the refund owed to the nonobligated spouse.

Declaration: I declare under penalty of law that I have examined this return (including any accompanying schedules and statements) and, to the best of my knowledge and belief, it is true, complete, and correct. I understand the penalty for willfully delivering a false return to DRS is a fine of not more than \$5,000, or imprisonment for not more than five years, or both. The declaration of a paid preparer other than the taxpayer is based on all information of which the preparer has any knowledge.

Sign Here	Your Signature (Nonobligated Spouse)	Date		
Keep a	Paid Preparer's Signature	Date	Telephone Number	Preparer's SSN or PTIN
copy for			()	
your records.	Firm's Name, Address, and ZIP Code	m's Name, Address, and ZIP Code		FEIN

Purpose

Use **Form CT-8379**, *Nonobligated Spouse Claim*, if you are a nonobligated spouse and all or part of your overpayment was (or is expected to be) applied against your spouse's past due State of Connecticut debt (such as child support) and you want your share of the joint overpayment refunded to you.

General Instructions

Am I a Nonobligated Spouse?

You are a nonobligated spouse, if you meet **all** of the following requirements:

- You filed a joint Connecticut income tax return with a spouse who owes past-due child support or a debt to any Connecticut state agency (the obligated spouse);
- You received income (such as wages, interest, etc.) reported on the joint return;
- You made Connecticut income tax payments (such as withholding or estimated tax payments) reported on the joint return;
- You do not owe past-due child support or a debt to any Connecticut state agency; **and**
- You filed a joint return reporting an overpayment of Connecticut income tax, all or part of which was or is expected to be, applied against past-due child support or a debt to any Connecticut state agency owed by the obligated spouse.

Filing the Return: You must file Form CT-8379 with Form CT-1040, Form CT-1040EZ, Form CT-1040NR/PY, or Form CT-1040X. Remember to check the box for Form CT-8379 on the front of your Connecticut income tax return.

You must place this form on **top** of the completed Connecticut income tax return. If you have previously filed your 2005 Connecticut income tax return, mail this form separately to Department of Revenue Services, PO Box 5035, Hartford CT 06102-5035.

Important: Attach copies of all forms W-2 and 1099 showing Connecticut income tax withheld to Form CT-8379.

Specific Instructions

Taxpayer Information: Enter the taxpayer information exactly as it appears on your Connecticut income tax return. The name and Social Security Number (SSN) entered first on the joint tax return must also be entered first on Form CT-8379.

Allocation Items:

a. **Connecticut adjusted gross income** - Enter the joint amount as reported on your joint Connecticut income tax return (Form CT-1040, Line 5; Form CT-1040EZ, Line 3; Connecticut Telefile Tax Return, Line 4 minus Line 5; or Form CT-1040NR/PY, Line 5).Then separately allocate the individual income according to which spouse earned the income. The sum of these **must** equal the amount reported as joint income.

Nonresidents and Part-Year Residents only - Complete the following chart. Enter the joint amount of your Connecticut source income as reported on your

Form CT-1040NR/PY. Separately allocate the Connecticut source income according to which spouse earned the income. The sum of these **must** equal the amount reported as joint Connecticut source income.

b. Total tax - Enter the joint Connecticut tax liability as

Nonresidents and Part-Year Residents Only	Connecticut Source Income (Form CT-1040NR/PY, Line 6)
Allocation Item	
Joint	
Nonobligated Spouse	
Obligated Spouse	

reported on your joint Connecticut income tax return (Form CT-1040, Line 16; Form CT-1040EZ, Line 8; Connecticut Telefile Tax Return, Line 12; or Form CT-1040NR/PY, Line 18).

- c. **Connecticut income tax withheld** Enter the joint Connecticut withholding as reported on your joint Connecticut income tax return (Form CT-1040, Line 18; Form CT-1040EZ, Line 10; Connecticut Telefile Tax Return, Line 13; or Form CT-1040NR/PY, Line 20). List each spouse's share separately as shown on your individual withholding forms (W-2s, 1099s, etc.).
- d. **Separate estimated Connecticut tax payments** Enter any separately paid estimated Connecticut income tax payments in the appropriate spaces.
- e. Joint estimated Connecticut tax payments Enter the total amount of any joint estimated Connecticut income tax payments. Include overpayments applied from a previous year.
- f. **Payments made with extension request** Enter the joint amount as reported on your joint Connecticut income tax return (Form CT-1040, Line 20; Form CT-1040EZ, Line 12; or Form CT-1040NR/PY, Line 22).
- g. Joint amount overpaid Enter the joint amount overpaid as reported on your joint Connecticut income tax return (Form CT-1040, Line 22; Form CT-1040EZ, Line 14; Connecticut Telefile Tax Return, Line 15; or Form CT-1040NR/PY, Line 24). DRS will compute the separate overpayments for the nonobligated spouse and the obligated spouse.

Nonobligated Spouse Refund: DRS will calculate the amount of the nonobligated spouse's refund. The nonobligated spouse's share of the joint Connecticut tax overpayment cannot exceed the joint overpayment.

Signature: This form **must** be signed by the **nonobligated spouse**.

Others Who May Sign for the Nonobligated Spouse: Anyone with a signed Power of Attorney may sign on behalf of the nonobligated spouse.

Paid Preparer's Signature: Anyone you pay to prepare your return **must** sign and date it. Paid preparers **must** also enter their (SSN) or Personal Tax Identification Number (PTIN), and their firm's Federal Employer Identification Number (FEIN) in the spaces provided.

Form CT-8857 Request for Innocent Spouse Relief

(And Separation of Liability and Equitable Relief)

Do not file this form if:

- You did not file a joint return for the year(s) for which you are requesting relief.
- All or part of your overpayment was (or is expected to be) applied against your spouse's past-due debt (such as child support). Instead, file **Form CT-8379**, *Nonobligated Spouse Claim*, to apply to have your share of the overpayment refunded to you.

		Do not file Fo	orm CT-	8857 with y	our tax return.					
Part I See Spousal		Your Current Name (see instructions)				Your Social Security Number				
Notification in the Specific		Your Current Home Address (number and street),	Apartment N	lumber, PO Box		Daytime Telephone Number				
Instructions.		City, Town, or Post Office		State	ZIP Code	DRS USE ONLY 20				
		Check this box if you filed federal Form 88	57 🔲 Da	ate you filed fed	leral Form 8857					
Part II	1.	1. Enter the year(s) for which you are requesting relief from liability of Connecticut income tax: ►								
	2.	Information about the person to whom you	were marr	ed as of the en	d of the taxable year	(s) listed on Line 1.				
		Name				Social Security Number				
		Current Home Address (number and street), Apar	tment Numb	er, PO Box		· • • •				
		City, Town, or Post Office		State	ZIP Code	Daytime Telephone Number				
	3.	Do you have an Understatement of Tax (treturn and the tax that should have been should ha		S has determine	ed there is a difference	e between the tax shown on your				
		Yes. Go to Part III.		No. Go	to Part V.					
Part III	4.	Are you divorced from the person listed on	Line 2 or I	nas that person	died?					
		Yes. Go to Line 7.		No. Go	to Line 5.					
	5.	Are you legally separated from the person	listed on Li	ne 2?						
		Yes. Go to Line 7.		No. Go	to Line 6.					
	6.	Have you lived apart from the person listed	l on Line 2	at all times dur	ing the 12-month per	iod prior to filing this form?				
		Yes. Go to Line 7.		🔲 No. Go	to Part IV.					
	7.	7. If Line 4, 5, or 6 is Yes, you may request Separation of Liability by attaching a statement (see instructions).								
		Check here ► 🔲 and go to Part IV.								
Part IV	8.	Is the understatement of tax due to the Err	oneous Ite	ems of your spo	ouse (see instructions	5)?				
		Yes. You may request Innocent Spou	se Relief b	y attaching a s	statement (see instru	uctions). Go to Part V.				
		No. You may request Equitable Relief	for the un	derstatement of	tax. Check Yes in P	art V.				
Part V	9.	 Do you have an Underpayment of Tax (that is, tax properly shown on your return but not paid) or another tax liability that qualifies for Equitable Relief (see instructions)? 								
		Yes. You may request Equitable Relief by attaching a statement (see instructions).								
		No. You cannot file this form unless Line 3 is Yes .								
belief, it is true, cor	nplet	under penalty of law that I have examined this stat e, and correct. I understand the penalty for willfully declaration of a paid preparer other than the taxpa	delivering a	false statement to	DRS is a fine of not mor	e than \$5,000, or imprisonment for not more than				
Sign Here	Yo	ur Signature				Date				
Keep a copy of	Pa	id Preparer's Signature		Date	Telephone Number	Preparer's SSN or PTIN				
this return for your records	Fir	m's Name, Address, and ZIP Code			<u>. </u>	FEIN				

Form CT-8857 Instructions

General Instructions

Purpose

Use **Form CT-8857**, *Request for Innocent Spouse Relief (And Separation of Liability and Equitable Relief)*, to request relief from liability for tax, plus related penalties and interest, for which you believe only your spouse or former spouse should be held liable. You must have filed a joint return for the year(s) for which you are requesting relief. The Department of Revenue Services (DRS) will evaluate your request and tell you if you qualify.

You may be allowed one or more of these three types of relief:

- Separation of liability;
- Innocent spouse relief; or
- Equitable relief.

Definitions

Underpayment of Tax

An *underpayment* is tax that is properly shown on your return but has not been paid.

Example: Beth and Jack filed a joint return that properly reflects their income and credits, but showed an unpaid balance of \$400. Beth and Jack are getting divorced. Beth gave Jack \$200 and Jack promised to pay the full \$400, but did not. Beth and Jack are both liable for the \$400 tax not paid (underpayment).

Understatement of Tax

An *understatement of tax*, or deficiency, is the difference between the total amount of tax that DRS determines should have been shown on the Connecticut income tax return and the amount actually shown on the return.

Example: Mary and Matt filed a joint return showing \$400 tax due which they fully paid. DRS later audits their return and finds \$4,000 of income that Mary earned but did not report. This understatement results in an additional \$180 in tax. Mary and Matt are both liable for the additional tax (understatement) due to Mary's unreported income.

Joint and Several Liability

Generally, joint and several liability applies to all joint returns. This means both you and your spouse or former spouse are jointly and individually responsible for any underpayment of tax plus any understatement of tax that may become due later. This is true even if a divorce decree states your former spouse will be responsible for any amounts due on previously filed joint returns.

If you have both an underpayment and understatement of tax, you may have to request different types of relief. If you have an underpayment of tax, you may only request equitable relief. Complete Parts III and IV to see which type(s) of relief you can request for the understatement of tax.

Statement to Attach

You must attach a statement to Form CT-8857 explaining why you qualify for relief. Complete the statement using the best information you have available. Include your name and Social Security Number (SSN) on the statement.

If you are requesting relief for more than one taxable year, you only need to file one Form CT-8857. However, you must include a separate statement for each year. Clearly indicate in the statement(s) the type(s) of relief you are requesting for each year. You must provide certain information for each type of relief you are requesting. See the Specific Instructions for Parts III, IV, and V for details on the information to include with your statement(s).

Generally, DRS will request additional information from you. You can help the processing of your request for relief by completing and attaching federal Form 12510, *Questionnaire for Requesting Spouse*. To get federal Form 12510, go to www.irs.gov or call 1-800-TAX-FORM (1-800-829-3676).

When to File

File Form CT-8857 as soon as you become aware of a Connecticut income tax liability for which you believe only your spouse or former spouse should be held liable. You may become aware of a liability if:

- DRS has examined your tax return and is proposing an understatement of tax; **or**
- DRS has sent you a notice.

You must file Form CT-8857 no later than two years after DRS first began collection activity against you.

Examples of attempts to collect the tax from you are garnishment of your wages or applying your income tax refund to the tax due.

Where to File

Do not file Form CT-8857 with your tax return.

Mail Form CT-8857 and your statement (if applicable) to:

Department of Revenue Services Collections and Enforcement-Quality Control Unit 25 Sigourney Street Hartford CT 06106-5032

Part I

Enter your current name. If your current name is different from your name as shown on your tax return for any year for which you are requesting relief, enter it in parentheses after your current name. For example, enter "Jane Maple (formerly Jane Oak)."

Spousal Notification

The law requires DRS to inform your spouse or former spouse of the request for relief from liability. DRS is also required to allow your spouse or former spouse to provide information that may assist in determining the amount of relief from liability. DRS will **not** provide information to your spouse or former spouse that could infringe on your privacy. DRS will not provide your new name, address, information about your employer, phone number, or any other information that does not relate to making a determination about your request for relief from liability.

Part II

Line 1 – Enter the taxable year(s) for which you have an understatement or underpayment. **Do not** enter any year(s) that DRS used your refund to offset the understatement or underpayment.

Example: You were due a refund for taxable year 2001 on your single return but DRS applied the refund to unpaid joint taxes for taxable year 1999. You enter "1999" on Line 1.

Line 2 – Enter the current name and SSN of the person to whom you were married as of the end of the taxable year(s) listed on Line 1. If the name of the person shown on that year's tax return(s) is different from the current name, enter it in parentheses after the current name. For example, enter "Jane Maple (formerly Jane Oak)." Also enter the current home address and daytime telephone number if you know it.

Part III – Separation of Liability

You may request separation of liability for any understatement of tax shown on the joint return(s) you filed with the person listed on Line 2 if that person died or you and that person:

- Are divorced;
- Are legally separated; or
- Have lived apart at all times during the 12-month period prior to the date you file **Form CT-8857**.

Separation of liability applies only to amounts owed that are not paid. DRS will not issue you a refund of amounts already paid.

How to Request Separation of Liability

Attach a statement to Form CT-8857 that shows the total amount of the understatement of tax. For each item that resulted in an understatement of tax, explain whether the item is attributable to you, the person listed on Line 2, or both of you. For example, unreported income earned by the person listed on Line 2 would be allocated to that person.

Exception: If, at the time you signed the joint return, you knew about any item that resulted in part or all of the understatement, then your request will not apply to that part of the understatement.

Part IV – Innocent Spouse Relief

You may be allowed innocent spouse relief if **all** of the following apply:

- You filed a joint return for the year(s) entered on Line 1;
- There is an understatement of tax on the return(s) due to erroneous items of the person listed on Line 2;
- You can show that when you signed the return(s) you did not know and had no reason to know the understatement of tax existed (or the extent to which the understatement existed); **and**
- Taking into account all the facts and circumstances, it would be unfair to hold you liable for the understatement of tax.

Erroneous Items

Any income, deduction, or credit is an erroneous item if it is omitted from or incorrectly reported on the joint return.

Partial Innocent Spouse Relief

If you knew about any of the erroneous items, but did not know the full extent of the item(s), you may be allowed relief for the part of the understatement you did not know about. Explain in your statement attached to Form CT-8857 how much you knew and why you did not know, and had no reason to know, the full extent of the item(s).

How to Request Innocent Spouse Relief

Attach a statement to Form CT-8857 of why you believe you qualify. The statement will vary depending on your circumstances, but should include **all** of the following:

- The amount of the understatement of tax for which you are liable and are seeking relief;
- The amount and a detailed description of each erroneous item, including why you had no reason to know about the item or the extent to which you knew about the item; and
- Why you believe it would be unfair to hold you liable for the understatement of tax.

Part V – Equitable Relief

You may be allowed equitable relief if, taking into account all the facts and circumstances, DRS determines you should not be held liable for any understatement or underpayment of tax.

Equitable relief generally applies only to:

- An underpayment of tax; or
- Part or all of any understatement of tax that does not qualify for both separation of liability and innocent spouse relief.

You should request separation of liability or innocent spouse relief for any understatement of tax if you are eligible. DRS will consider equitable relief for any understatement of tax if it determines innocent spouse relief and separation of liability do not apply.

How to Request Equitable Relief

Attach an explanation to Form CT-8857 of why you believe it would be unfair to hold you liable for the tax instead of the person listed on Line 2. If you are attaching a statement for separation of liability or innocent spouse relief, only include any additional information you believe supports your request for equitable relief. **For Further Information:** Call DRS during business hours, Monday through Friday:

- 1-800-382-9463 (in-state), or
- 860-297-5962 (from anywhere)

TTY, TDD, and Text Telephone users only may transmit inquiries anytime by calling 860-297-4911

Forms and Publications: Forms and publications are available anytime by:

- Internet: Preview and download forms and publications from the DRS Web site at www.ct.gov/DRS
- DRS TAX-FAX: Call 860-297-5698 from the handset attached to your fax machine and select from the menu. Only forms (not publications) are available through TAX-FAX.
- Telephone: Call 860-297-4753 (from anywhere), or 1-800-382-9463 (in-state) and select Option 2 from a touch-tone phone.

Form CT-19IT

Title 19 Status Release

Place this form on top of your completed Connecticut income tax return.

Your First Name and Middle Initial	Last Name	Social Security Number
		!!
Home Address (number and street), Apartment Number, PO Box		Telephone
		()
City, Town, or Post Office	State	ZIP Code

Purpose

By completing this form, you authorize the Department of Revenue Services (DRS) to contact the Department of Social Services to verify your Title 19 status for the 2005 taxable year.

Who May File Form CT-19IT

If you are required to file a Connecticut income tax return and you meet the conditions listed below, you may file Form CT-19IT:

- 1. You were a Title 19 recipient during the taxable year;
- Medicaid assisted in the payment of your long-term care in a nursing or convalescent home or under the Connecticut Home Care for Elders; and
- You do not have the funds to pay your Connecticut income tax or income available from future earnings to pay the tax.

General Information

You are required to file a Connecticut income tax return if you meet any of the following conditions:

- You meet the gross income test (See instructions for Form CT-1040EZ, Form CT-1040, or Form CT-1040NR/PY);
- 2. You had Connecticut income taxes withheld;
- You made estimated tax payments to Connecticut; or
- 4. You had a federal alternative minimum tax liability.

Complete Form CT-19IT and place it on top of your completed Connecticut income tax return.

If the recipient has given power of attorney to another person to file Connecticut income tax returns or other Connecticut tax forms on the recipient's behalf, attach a copy of the Power of Attorney.

Signature of Recipient	Date
Signature of Person With Power of Attorney	Date
Name of Person With Power of Attorney (Print or Type)	

(Rev. 12/05)

Place this form on top of your completed Connecticut income tax return. Remember to check the box for Form CT-1040CRC on the front of your Connecticut return.

Your First Name and Middle Initial	Last Name	Your Social Security Number
If Joint Return, Spouse's First Name and Middle Initial	Last Name	Spouse's Social Security Number

Purpose

If during your 2005 taxable year you had to repay income you included in your Connecticut adjusted gross income for an earlier taxable year, and the amount you repaid is more than \$3,000, you may be able to claim a credit against your Connecticut income tax for your 2005 taxable year. If you are eligible for the *Connecticut Claim of Right Credit*, complete this schedule to claim a credit equal to the Connecticut income tax you would not have had to pay if the repaid amount had not been included in your Connecticut adjusted gross income in the earlier taxable year.

Am I Eligible for the Connecticut Claim of Right Credit

You are eligible for the Connecticut claim of right credit if you meet **all** of the following conditions:

- You were a resident, nonresident, or part-year resident individual who included income in Connecticut adjusted gross income for an earlier taxable year(s) (year(s) of receipt). A trust or estate is not eligible to claim relief for Connecticut income tax purposes;
- You were required to repay such income during your 2005 taxable year (year of repayment);
- The amount of the repayment exceeds \$3,000; and
- You determined your federal income tax liability for the year of repayment under I.R.C. §1341(a)(4) (see *Exception*) or I.R.C. §1341(a)(5).

Exception: I.R.C. §1341(a) requires you to determine your federal income tax liability by whichever of the following two methods results in the lesser federal income tax liability.

1. If you are required to determine your federal income tax liability using the **deduction method** (I.R.C. §1341(a)(4)), you may be eligible for the Connecticut claim of right credit. The deduction method involves deducting the repayment on your federal income tax return for the year of repayment. Depending on the type of income you repaid, you will either deduct the repayment in determining your federal adjusted gross income or in determining your federal taxable income. If the repayment is deducted in determining your federal adjusted gross income, you are not eligible for the Connecticut claim of right credit. See Example 2, on the back of this schedule. If the repayment is deducted in determining your federal taxable income and reported on federal Form 1040, Schedule A, you are eligible for the Connecticut claim of right credit. See Example 1, on the back of this schedule.

If the deduction results in a net operating loss for federal income tax purposes carried back to a taxable year or years preceding the year of repayment, no claim for refund is allowable for Connecticut income tax purposes for the preceding year or years on account of the loss carryback.

2. If you are required to determine your federal income tax liability using the **credit method** (I.R.C. §1341(a)(5)), you are eligible for the Connecticut claim of right credit. See *Example 1*, on the back of this schedule.

1.	Taxable year(s) in which you received the income (year(s) of receipt).	1.	
2.	Amount of income repaid during your 2005 taxable year.	2.	
3.	Type of income you repaid during your 2005 taxable year and the reason(s) for repayment.		
4.	Amount of your Connecticut income tax liability reported on your Connecticut income tax return for the year(s) of receipt.	4.	
5.	Connecticut income tax liability for the year(s) of receipt after excluding the income you were required to repay during your 2005 taxable year.	5.	
6.	Subtract Line 5 from Line 4. This is your 2005 claim of right credit. Include this amount on your 2005 Form CT-1040 , Line 13; Form CT-1040NR/PY , Line 15; or Form CT-1040X , Line 17.	6.	

Nonresidents or Part-Year Residents

If you are a nonresident or part-year resident in the year of receipt and repaid income during your 2005 taxable year, you will determine the decrease in your Connecticut income tax liability for the year of receipt by excluding the repaid income from your Connecticut adjusted gross income. To the extent the repayment is derived from or connected with sources within this state, you will also exclude this repayment from your Connecticut source income.

Form CT-1040EZ Filers

You cannot file Schedule CT-1040CRC with Form CT-1040EZ. You must file either Form CT-1040 or Form CT-1040NR/PY.

Documentation Needed to Prove My Eligibility for the Connecticut Claim of Right Credit

You must submit **all** of the following documentation with your 2005 Connecticut income tax return:

- A completed **Schedule CT-1040CRC** (placed on top of your completed Connecticut income tax return);
- A copy of your completed 2005 federal income tax return (including all schedules and attachments) that you signed and filed for your 2005 taxable year;
- Proof you were required to repay income you included in Connecticut adjusted gross income for the year(s) of receipt (such as a letter from your employer requiring you to repay sales commissions);
- A copy of your completed federal income tax return (including all schedules and attachments) that you signed and filed for the year(s) of receipt; and
- Proof you repaid the income during your 2005 taxable year (such as a copy of your cancelled check or money order).

How to Compute My Connecticut Claim of Right Credit

Your Connecticut income tax liability for the year of repayment is an amount equal to:

- The tax for the year of repayment, computed as if there was no Connecticut claim of right credit; **minus**
- The decrease in tax for the year(s) of receipt that would result solely from the exclusion of the amount of income you were subsequently required to repay from your Connecticut adjusted gross income for the year(s) of receipt.

Line Instructions

Line 1: If you repaid income during your 2005 taxable year that you included in your Connecticut adjusted gross income for an earlier taxable year(s), enter the year(s) of receipt.

Line 2: Enter the amount of income repaid during your 2005 taxable year. This income must have been previously included in your Connecticut adjusted gross income for the year(s) of receipt.

Line 3: Describe the type of income you repaid during your 2005 taxable year and the reason for repayment.

Line 4: Enter the amount of your Connecticut income tax liability reported on your Connecticut income tax return for the year(s) of receipt.

Line 5: Compute the amount of your Connecticut income tax liability for the year(s) of receipt after you exclude from your Connecticut adjusted gross income for the year(s) of receipt the income you repaid during your 2005 taxable year.

Repayments of Social Security benefits may require the recalculation of your taxable benefits in order to determine the amount to exclude from Connecticut adjusted gross income.

Line 6: Subtract Line 5 from Line 4. Include this amount on your 2005 Form CT-1040, Line 13; Form CT-1040NR/PY, Line 15; or Form CT-1040X, Line 17. This amount will be credited against your Connecticut income tax liability for your 2005 taxable year on the due date for payment of your 2005 Connecticut income tax liability. Remember to check the box for Form CT-1040CRC on the front of your Connecticut return.

Example 1: In December 2004, James, a Connecticut resident, was advanced commissions by his employer. These commissions were included in his 2004 Connecticut adjusted gross income of \$45,000. In May 2005, James's employer advised him that some of his customers had decided to cancel their purchases and he must repay \$4,000 of the commissions he received during 2004. If James was required to determine his federal income tax liability for the 2005 taxable year using the **deduction method** (I.R.C. §1341(a)(4)), he would deduct the \$4,000 as an itemized deduction on federal Form 1040, Schedule A. Assuming James's filing status on his 2004 and 2005 Connecticut income tax returns is *married filing separately* and his 2005 Connecticut adjusted gross income tax liability as follows:

2005 Connecticut income tax liability on \$50,000	\$2,161
Minus difference between:	
2004 tax payable on \$45,000	= \$1,844
and	
2004 tax payable on \$41,000 (\$45,000 - \$4,000)	= \$1,664
	- <u>\$ 180</u>
2005 Connecticut income tax liability	\$1,981

If James was required to determine his federal income tax liability for the 2005 taxable year using the **credit method** (I.R.C. \$1341(a)(5)), he would also compute his Connecticut income tax liability as shown above.

Example 2: In February 2004, Donna, a nonresident individual who works in Connecticut, realized a capital gain of \$5,000 from the sale of a capital asset. The gain was not derived from or connected with Connecticut sources. Donna included the gain in her 2004 Connecticut adjusted gross income of \$35,000. In September 2005, Donna was required to repay the purchaser of the assets \$5,000 as a result of failure to fulfill conditions of the purchase agreement. If Donna was required to determine her federal income tax liability for the 2005 taxable year using the deduction method (I.R.C. \$1341(a)(4)), she would deduct the repayment as a capital loss on her federal Form 1040, Schedule D. For Connecticut income tax purposes, Donna would not be eligible for the claim of right credit because she deducted the repayment under I.R.C. §1341(a)(4) in determining her federal adjusted gross income.

If Donna was required to determine her federal income tax liability using the **credit method** (I.R.C. §1341(a)(5)), she would be eligible for the Connecticut claim of right credit to the extent that her 2004 tax liability would be decreased as a result of excluding the \$5,000 she subsequently repaid.

(Rev. 12/05)

Form CT-1041



Connecticut Income Tax Return for Trusts and Estates

For residents, nonresidents, and part-year residents

For calend	ar ye	ar 2005, or other taxable year ► beginning, 2005, and	► ending			,			
		e of Trust or Estate	Federal Emp	loyer Ider	tification Number				
	► Nam	e and Title of Fiduciary	DRS Use Or	i NV					
		•		-	- 2				
Name		ess of Fiduciary Number and Street PO Box	Decedent's S		urity Number (For				
and Address	City,	Town, or Post Office State ZIP Code	Check applic		:				
Address					Amended	Return			
	Che	eck here if you meet the Form CT-1041 Quick-File Requirements. (See Quick-Fi	ile Requireme	e <i>nt</i> s on F	Page 13.) 🕨				
	Check here if you checked any of the boxes on Form CT-2210, Part 1.								
	Dat	e trust was created, or for an estate, date of decedent's death: 🕨							
Resident Status	lf e	state was closed or trust terminated, enter date: ►							
Jaius	Che	ck applicable box:	►	vear resid	lent trust				
<u>.</u>		► Nonresident estate	► □ Nonre	esident tr	ust				
Type of E E E E E E E E E E E E E E E E E E E	Che	eck applicable box: ►		e trust)41	Comp	lex trust			
Entity ס	Ind	cate if: Trust was created by the will of a decedent			Question A, on I	everse.)			
Full-year Resident	1.	Connecticut taxable income of fiduciary (From Schedule CT-1041C, Line 14, c	or to						
Resident only	2	Quick-File, see federal Form 1041, Line 22.)				00			
	2.	Connecticut income tax: Multiply Line 1 by 5% (.05). Allocated Connecticut income tax (From Schedule CT-1041FA, Part 1, Line 12	\ \	▶ 2		00			
Credit Credit Total Tax	3.	(nonresident estates, nonresident trusts, or part-year resident trusts only))	▶ 3		00			
	4.	Credit for income tax paid to qualifying jurisdictions by resident estates, resid trusts, or part-year resident trusts only (See instructions.)	lent	▶ 4		00			
ی Credit	5	Subtract Line 4 from Line 2 or Line 3. (See instructions.)		5		00			
5	6	Connecticut Alternative Minimum Tax (From Form CT-1041, Schedule I, Part I,	l ine 23)	► 6		00			
s Ś	7.	Add Line 5 and Line 6.	2	► 7		00			
Total Tax	8.	Adjusted Net Connecticut Minimum Tax Credit (From Form CT-8801)		▶ 8		00			
	9.	Connecticut income tax (Subtract Line 8 from Line 7.)	▶ 9		00				
o	10	Connecticut income tax (cubrad lane o nom lane r.)		► 10		00			
Payments		All 2005 estimated tax payments and any overpayment applied from a prior ye	ear	► 11		00			
6		Payments made with extension request (Form CT-1041 EXT)	cai	12		00			
orapie:)		Total payments (Add Lines 10, 11, and 12.)		13		00			
	-	If Line 13 is greater than Line 9, enter amount overpaid. (Subtract Line 9 from	line 13)	▶ 14		00			
		Amount of Line 14 you want to be applied to your 2006 estimated tax		▶ 15		00			
ນ້		Balance of overpayment (Subtract Line 15 from Line 14.)		► 16		00			
		For future use.		17					
Refund or Amount		Amount to be refunded to you (Enter the amount from Line 16.)	Refund		///////////////////////////////////////				
Due		If Line 9 is greater than Line 13, enter the amount of tax you owe. (Subtract Line 13)				00			
		If late: Enter penalty. (See instructions.)		20		00			
5		If late: Enter interest. (See instructions.)		20		00			
		Interest on underpayments of estimated tax (From Form CT-2210)		22		00			
Refund or Amount Due			nt You Owe			00			
י 	23.			▶ 23		00			
		calendar year filers): April 15, 2006 Mail to: money order payable to: Commissioner of Revenue Services Department	of Revenue S	Services					

Mail in the envelope provided with this return or to the address shown at right. It is not necessary to attach federal Form 1041 or federal Schedule K-1. Write the Federal Employer ID Number of the trust or estate and "2005 Form CT-1041" on the check or money order.

PO Box 2934

DRS may submit your check to your bank electronically.

Schedule A - Connecticut Fiduciary Adjustments - (See instructions.)

Ad	litions		
1.	Interest on state and local government obligations other than Connecticut	1	00
2.	Mutual fund exempt-interest dividends from state or municipal government obligations other than Connecticut	2	00
3.	Loss on sale of Connecticut state and local government bonds (Enter as a positive number.)	3	00
4.	Connecticut income tax payments deducted in determining federal taxable income prior to deductions relating to distributions to beneficiaries	4	00
5.	Other (Specify)	5	00
6.	Total additions (Add Lines 1 through 5.)	6	00
Su	otractions		
7.	Interest on U.S. government obligations	7	00
8.	Exempt dividends from certain qualifying mutual funds derived from U.S. government obligations	8	00
9.	Gain on sale of Connecticut state and local government bonds	9	00
10.	Refunds of Connecticut income tax	10	00
11.	Other (Specify)	11	00
12.	Total subtractions (Add Lines 7 through 11.)	12	00
13.	Connecticut fiduciary adjustment - (Subtract Line 12 from Line 6. This amount may be positive or negative.) Enter on Schedule CT-1041B, Part 1, Line f, Column 5.	13	00

Resident estates or full year resident trusts (except for those that meet the Quick-File Requirements) must attach Schedule CT-1041C and if applicable, Schedule CT-1041FA.

Questions

- A. If the trust is an inter vivos trust, enter name, address, and Social Security Number of grantor:
- B. If you checked "Part-year resident trust" on the front of this return, enter the date on which the trust became irrevocable:

Completed CT-1041 schedules **must** be attached to the back of Form CT-1041 in the following order unless the trust or estate meets the Quick-File Requirements. Also attach Form CT-8801, if applicable, and a copy of all income tax returns filed with qualifying jurisdictions, if applicable, or the credit will be disallowed.

- 1. Schedule CT-1041B
- 2. Schedule CT-1041C
- 3. Schedule CT-1041FA
- 4. Schedule I
- 5. Form CT-8801
- Credit for income taxes paid to qualifying jurisdictions Attach a copy of all income tax returns filed with qualifying jurisdictions or the credit will be disallowed.

Declaration: I declare under penalty of law that I have examined this return (including any accompanying schedules and statements) and, to the best of my knowledge and belief, it is true, complete, and correct. I understand the penalty for willfully delivering a false return or document to the Department of Revenue Services (DRS) is a fine of not more than \$5,000, or imprisonment for not more than five years, or both. The declaration of a paid preparer other than the taxpayer is based on all information of which the preparer has any knowledge.

Sign	Signature of Fiduciary or Officer Representing Fiduciary	Date	Telephone Number
Here			()
Keep a copy of	Paid Preparer's Signature		Preparer's PTIN or SSN
this return for your records	Firm's Name and Address		Federal Employer ID Number
			Telephone Number

Check this box if you used a paid preparer and do not want forms sent to you next year. ►□ This does not relieve you of your responsibility to file.

Department of Revenue Services State of Connecticut

(Rev. 12/05)

Name of Trust or Estate

Federal Employer ID Number

If you have a Connecticut fiduciary adjustment, complete Schedule CT-1041B, Part 1, to calculate the fiduciary's and each beneficiary's share of the Connecticut fiduciary adjustment. Schedule CT-1041B, Part 2, should only be completed by full-year or part-year resident inter vivos trusts with one or more nonresident noncontingent beneficiaries to calculate the resident noncontingent beneficiary percentage. Attach Schedule CT-1041B to the back of **Form CT-1041**.

Part 1 – Shares of Connecticut Fiduciary Adjustment of a Resident or a Nonresident Estate or a Resident Trust, Part-Year Resident Trust, or Nonresident Trust

(1) Name and address of each beneficiary.	(2) Identifying Number	Shares of Federa Net Income (See		(5) Shares of Connecticut Fiduciary Adjustment		
Check box below if beneficiary is a nonresident of Connecticut.	of Each Beneficiary	(3) Amount				
a)						
			00			00
b)						
			00			00
c)						
			00			00
d)						
			00			00
e) Fiduciary Resident estate or full-year resident trust: Carry Column 5 to Schedule CT-1041C, Line 5; or Nonresident estate or trust or a part-year resid amount from Column 5 to Schedule CT-1041FA, Part		00			00	
f) Total						
The amount entered on Schedule CT-1041B, Part 1, should be the same as the amount entered on Form C Line 13. (See instructions.)		00			00	

The fiduciary must provide each beneficiary with a schedule of amounts of modifications for inclusion on the applicable income tax return.

Part 2 – Percentage of Resident Noncontingent Beneficiaries (See instructions.)

1.	Enter the number, if any, of resident noncontingent beneficiaries.	1	
2.	Enter the number of nonresident noncontingent beneficiaries.	2	
3.	Add Line 1 and Line 2.	3	
4.	Divide Line 1 by Line 3 and enter as a decimal. (Round to four decimal places; see instructions.)	4	•

If a full-year resident inter vivos trust, enter the percentage from Line 4 above on Schedule CT-1041C, Line 11. If a part-year resident inter vivos trust, enter the percentage from Line 4 above on Schedule CT-1041FA, Part 1, Line 5. Schedule CT-1041C

Name of Trust or Estate

Federal Employer ID Number

:

All resident estates and full-year resident trusts (except for those that meet the Quick-File Requirements) must complete this schedule to determine the status of any nonresident beneficiaries and to calculate Connecticut taxable income. Attach Schedule CT-1041C to the back of Form CT-1041.

Type of Trust or Estate (Check applicable box.)

1. Resident estate without any nonresident beneficiaries or full-year resident trust without any nonresident beneficiaries. Complete Lines 4 through 6 and Line 14.

(Resident estates or full-year resident trusts that meet the Quick-File Requirements, see Page 13.)

Resident estate with one or more nonresident beneficiaries; full-year resident testamentary trust with one or more nonresident beneficiaries; or full-year resident inter vivos trust with one or more nonresident beneficiaries but without any nonresident noncontingent beneficiaries.
 First complete and attach Schedule CT-1041FA, Parts 3 and 2; then complete Lines 4 through 6 and Line 14.

Full-year resident inter vivos trust with one or more nonresident noncontingent beneficiaries.
 First complete and attach Schedule CT-1041FA, Parts 3 and 2; then complete Lines 4 through 14.

4. Federal taxable income of fiduciary (From federal Form 1041, Line 22)	4	00
5. Fiduciary's share of Connecticut fiduciary adjustment (From Schedule CT-1041B, Part 1, Line e, Column 5) ►	5	00
6. Connecticut gross taxable income of fiduciary as modified (Add Line 4 and Line 5.)	6	00

Full-year resident inter vivos trusts with one or more nonresident noncontingent beneficiaries, complete Lines 7 through 14; all others go to Line 14.

7. Enter the fiduciary's share of income from Connecticut so	urce	es (See instructions.)		7		00
8a. Enter the amount from Schedule CT-1041FA, Part 3, Line 4, Column B.	8a		00			
8b. Enter the amount from Schedule CT-1041FA, Part 3, Line 18, Column B.	8b		00			
8c. Subtract Line 8b from Line 8a.				8c		00
9. Income from Connecticut sources of fiduciary as modified	(Add	d Line 7 and Line 8c.)		9		00
 Connecticut taxable income of fiduciary from non-Connect (Subtract Line 9 from Line 6.) 	icut	sources as modified		10		00
 Enter as a decimal the percentage of resident nonconting Schedule CT-1041B, Part 2, Line 4). 	ent	beneficiaries (from	►	11	•	
 Connecticut taxable portion of non-Connecticut source inco Line 10 by Line 11.) 	ome	of fiduciary (Multiply		12		00
Connecticut taxable income of fiduciary of a resident inter vivos trust with one or more nonresident noncontingent beneficiaries (Add Line 9 and Line 12.)				13		00
 Connecticut taxable income of fiduciary. If an inter vivos tru nonresident noncontingent beneficiaries, enter the amount Otherwise, enter the amount from Line 6 above. The amou must also be entered on Form CT-1041, Line 1. 	fro	m Line 13 above.		14		00

Schedule CT-1041FA Fiduciary Allocation



Federal Employer ID Number

(Rev. 12/05)

Name of Trust or Estate

Complete this form as follows:

Resident estate or trust with one or more nonresident beneficiaries: complete Part 3, then complete Part 2.

Nonresident estate or trust and part-year resident trust: complete Part 3, then Part 2, and then Part 1. Attach Schedule CT-1041FA to the back of **Form CT-1041**.

Part 1 - Computation of Connecticut tax of a nonresident estate or trust and part-year resident trust

1. Federal taxable income of fiduciary (From federal Form 1041, Line 22)	▶ 1	00
 Fiduciary's share of Connecticut fiduciary adjustment (From Schedule CT-1041B, Part 1, Line e, Column 5) 	▶ 2	00
3. Gross taxable income of fiduciary as modified (Add Line 1 and Line 2.)	3	00
4. Connecticut taxable income of fiduciary from Connecticut sources (See instructions.)	4	00
Complete Lines 5 - 8 only if a part-year resident inter vivos trust with one or more nonresident noncontingent	beneficia	aries; otherwise go to Line 9.
 Enter as a decimal the percentage of resident noncontingent beneficiaries. (From Schedule CT-1041B, Part 2, Line 4) 	▶ 5	•
6. Connecticut taxable income of fiduciary from non-Connecticut sources during the residency portion of the taxable year as modified (See instructions.)	▶ 6	00
7. Connecticut taxable portion of non-Connecticut source income of fiduciary during the residency portion of the taxable year (Multiply Line 6 by Line 5.)	7	00
8. Connecticut taxable income of fiduciary of a part-year resident inter vivos trust with nonresident noncontingent beneficiaries (Add Line 4 and Line 7.)	8	00
9. If a part-year resident inter vivos trust with one or more nonresident noncontingent beneficiaries, enter the amount from Line 8. Otherwise, enter the greater of Line 3 or Line 4.	9	00
10. Connecticut income tax. Multiply Line 9 by 5% (.05). If Line 9 is less than zero, enter "0."	10	00
11. Part-year resident inter vivos trusts with one or more nonresident noncontingent beneficiarie If Line 9 is greater than zero, enter 1.00. If Line 9 is less than or equal to zero, enter "0."	s:	
All others: If Line 4 is greater than zero and greater than or equal to Line 3, enter 1.00. If Line 4 is less than Line 3, divide Line 4 by Line 3 and enter the result as a decimal on Line 11. If Line 4 is less than or equal to zero, enter "0."	11	•
12. Allocated Connecticut tax (Multiply Line 10 by Line 11, enter here and on Form CT-1041, Line 3.)	▶ 12	00

Part 2 - Fiduciary's and beneficiary's share of income from Connecticut sources (See instructions.)

Beneficiary (List in same order as on Schedule CT-1041B, Part 1.)			In Schedule CT-1041B, Part 1.) Resident Income (See instructions.) (3) Shares of Income From Connecticut Sources Identifying Number of Each Beneficiary Yes No (1) Amount (2) Percent Shares of Income From Connecticut Sources 00 00 00 00 00 00 00 00 00 00 00 00 00 00 00 00 00 00 00 00				(3)	
Name and Address		Yes	No				Income From	
a)	_				00			00
b)					00			00
c)	_				00			00
d)	_				00			00
e) Fiduciary					00			00
Total					00	100%		00

Enter the amount from Schedule CT-1041B, Part 1, Line f, Column 3, on the Total Line of Schedule CT-1041FA, Part 2, Column 1. Enter the amount from Schedule CT-1041FA, Part 3, Line 24, Column B, on the Total Line of Schedule CT-1041FA, Part 2, Column 3.

The fiduciary must provide each nonresident beneficiary with a schedule of Connecticut source income for inclusion by the nonresident beneficiary on his or her Form CT-1040NR/PY, Schedule CT-SI.

Part 3 - Details of federal distributable net income and amounts from Connecticut sources (See instructions.)

	Lines 1 - 17, Column (A), are based on the entries on federal Form 1041, Page 1, with modifications as specified in instructions	6.	(A) Federal amount as modified	(B) Amount of Column (A) from Connecticut sources
	1. Interest income (See instructions for modifications.)	1	0	0
	2. Dividends (See instructions for modifications.)	2	0	0
I N C	3. Business income (or loss)	3	0	0
	4. Capital gain (or loss)	4	0	0
0	5. Rents, royalties, partnerships, S corporations, other trusts, and estates	5	0	0
M E	6. Farm income (or loss)	6	0	0
	7. Ordinary gain (or loss)	7	0	0
	8. Other income (specify): (See instructions for modifications.)	8	0	0
	9. Total income (Add Lines 1 through 8.)	9	0	0
	10. Interest	10	0	0
D E	11. Taxes	11	0	0
D	12. Fiduciary fees	12	0	0
U C	13. Charitable deductions from federal Form 1041, Schedule A, Line 7	13	0	0
T I	14. Attorney, accountant, and return preparer's fees	14	0	0
O N	15. Other deductions	15	0	0
S	16. Total Deductions (Add Lines 10 through 15.)	16	0	0
	17. Adjusted total income (or loss) (Subtract Line 16 from Line 9.)	17	0	0
ines	18 through 24 are based on entries from federal Form 1041 schedules.			
	18. Enter the amount from federal Form 1041, Schedule D, Line 15(1).	18	0	00

18. Enter the amount from federal Form 1041, Schedule D, Line 15(1).	18	00	00
19. Enter long-term capital gain and short-term capital gain included on federal Form 1041, <i>Schedule A</i> , Line 1.	19	00	00
20. Enter the amount from federal Form 1041, Schedule A, Line 4.	20	00	00
21. If amount on Line 4 above is a loss, enter amount here (as a positive number).	21	00	00
22. Total (Add Lines 17 through 21.)	22	00	00
23. If amount on Line 4 above is a gain, enter amount here.	23	00	00
24. Distributable net income (Subtract Line 23 from Line 22.) Enter Column B amount on Part 2, Column 3, Total Line.	24	00	00

Form CT-1041 Schedule I

(Rev. 12/05)

Connecticut Alternative Minimum Tax Computation of Trusts or Estates

Any trust or estate subject to and required to pay federal alternative minimum tax must complete and attach this schedule to Form CT-1041.

Name of Trust or Estate	Federal Employer ID Number
	•
	•
	•

Part I - Computation of Connecticut Alternative Minimum Tax for Trusts and Estates

1. Fiduciary's share of federal alternative minimum taxable income (From federal Form 1041, Schedule I, Line 29) (See instructions.)	1	00
2. Enter the Connecticut modifications attributable to fiduciary. (See instructions.)	2	00
3. Combine Line 1 and Line 2.	3	00
4. Enter the sum of the fiduciary's share of Connecticut income tax and tax-exempt interest from private activity bonds. (See instructions.)	4	00
5. Tentative adjusted federal alternative minimum taxable income of fiduciary (Subtract Line 4 from Line 3.)	5	00

Complete Lines 5a through 5d if you are a full-year resident or part-year resident inter vivos trust with one or more nonresident noncontingent beneficiaries. All others go to Line 5e and enter the amount from Line 5 above.

5a. The amount of Connecticut income included in Line 5 above (See instructions.)	5a		00
5b. Enter the amount from non-Connecticut sources. (See instructions.)	5b		00
5c. Percentage of nonresident noncontingent beneficiaries. Divide the number on Schedule CT-1041B, Part 2, Line 2, by the number on Schedule CT-1041B, Part 2, Line 3. Enter the decimal here. Round to 4 decimal places.	5c	•	
5d. Multiply Line 5b by Line 5c.	5d		00
5e. Adjusted federal alternative minimum taxable income (See instructions.)	5e		00
6. Exemption amount	6	\$22,500	00
7. Phaseout of exemption amount	7	\$75,000	00
8. Subtract Line 7 from Line 5e. If zero or less, enter "0."	8		00
9. Multiply Line 8 by 25% (.25).	9		00
10. Exemption (Subtract Line 9 from Line 6. If zero or less, enter "0.")	10		00
11. Subtract Line 10 from Line 5e. If zero or less, enter "0" here and on Line 23 and skip Lines 12 through 22.	11		00
12. If you completed Part IV of federal Form 1041, Schedule I, complete Part II of this schedule and enter the amount from Line 43 here. However, if Lines 2 and 4 are zero, enter the amount from federal Form 1041, Schedule I, Line 76, here and skip Form CT-1041, Schedule I, Part II. All others: If Line 11 is \$175,000 or less, multiply Line 11 by 26% (.26). Otherwise, multiply Line 11 by 28% (.28) and subtract \$3,500 from the result.	12		00
13. Alternative minimum tax foreign tax credit (From federal Form 1041, Schedule I, Line 53)	13		00
14. Adjusted federal tentative minimum tax (Subtract Line 13 from Line 12.)	14		00
15. Multiply Line 14 by 19% (.19).	15		00
16. Multiply Line 5e by 5.5% (.055).	16		00
17. Connecticut minimum tax (Enter the lesser of Line 15 or Line 16.)	17		00
18. Apportionment factor (Connecticut residents, enter 1.0000; nonresidents and part-year residents, see instructions.)	18	•	
19 Apportioned Connecticut minimum tax (Multiply Line 17 by Line 18.)	19		00
20. Connecticut income tax (From Form CT-1041, Line 2 or Line 3)	20		00
21. Net Connecticut minimum tax (Subtract Line 20 from Line 19. If zero or less, enter "0.")	21		00
22. Credit for alternative minimum tax paid to qualifying jurisdictions for full-year and part-year Connecticut residents only (From Part III, Line 52, on the back of this schedule)	22		00
23. Connecticut alternative minimum tax (Subtract Line 22 from Line 21; if zero or less, enter "0.")			

Part II

Par							
24.	Enter the amount from Line 11.				24		00
25.	Enter the amount from federal Form 1041, Schedule I, Line 58. (See instructions.)	25		00			
26.	Enter the amount from federal Form 1041, Schedule I, Line 59. (See instructions.)	26		00			
27.	Enter the amount from federal Form 1041, Schedule I, Line 60. (See instructions.)	27		00			
28.	Enter the smaller of Line 24 or Line 27.				28		00
29.	Subtract Line 28 from Line 24.				29		00
30.	If Line 29 is $175,000$ or less, multiply Line 29 by 26% (.26). Otherwise, multipland subtract $3,500$ from the result.	ly Lir	ne 29 by 28% (.28)		30		00
31.	Maximum amount subject to the 5% (.05) rate is \$2,000.	31	\$2,000	00			\square
32.	Enter the amount from federal Form 1041, Schedule I, Line 65. (See instructions.)	32		00			
33.	Subtract Line 32 from Line 31. If zero or less, enter zero.	33		00			
34.	Enter the smaller of Line 24 or Line 25.	34		00			
35.	Enter the smaller of Line 33 or Line 34.	35		00			
36.	Multiply Line 35 by 5% (.05).				36		00
37.	Subtract Line 35 from Line 34.	37		00			
38.	Multiply Line 37 by 15% (.15).				38		00
	If Line 26 is zero or blank, skip Lines 39 and 40 and g	jo to	Line 41. Otherwise,	go t	o Lir	ne 39.	
39.	Subtract Line 34 from Line 28.	39		00			
40.	Multiply Line 39 by 25% (.25).				40		00
41.	Add Lines 30, 36, 38, and 40.				41		00
42.	If Line 24 is \$175,000 or less, multiply Line 24 by 26% (.26). Otherwise, mu and subtract \$3,500 from the result.	ltiply	Line 24 by 28% (.28)		42		00
43.	Enter the smaller of Line 41 or Line 42 here and on Line 12.				43		00

Part III - Credit for Alternative Minimum Tax Paid to Qualifying Jurisdictions

You must attach a copy of your return filed with the qualifying jurisdiction(s) or your credit will be disallowed.

For each column, onter the following		Colum	in A		Column I	В	
For each column, enter the following:		Name	Co	ode	Name	C	ode
45. Enter qualifying jurisdiction's name and two-letter code. (See below.)	45						
46. Enter the non-Connecticut adjusted federal alternative minimum taxable income included on Line 44 which is subject to a qualifying jurisdiction's alternative minimum tax.	46			00			0
47. Divide Line 46 by Line 44. (Round to four decimal places.)	47		•			•	
 Enter the Net Connecticut Minimum Tax (From Line 21 on the front of this schedule). Part-year residents, see instructions. 	48			00			0
49. Multiply Line 47 by Line 48.	49			00			C
50. Alternative minimum tax paid to a qualifying jurisdiction (See instructions.) 50			00			C
51. Enter the lesser of Line 49 or Line 50.	51			00			C

If you claim credit for alternative minimum tax paid to another state of the United States, a political subdivision within another state, or the District of Columbia, enter the appropriate two-letter code.

			S	tandard Two-Le	tter Codes	S			
California	CA	lowa	IA	Minnesota	MN	New York	NY	Wisconsin	WI
Colorado	CO	Maine	ME	Nebraska	NE	West Virginia	WV	All others	00

Purpose: Trusts or estates that are subject to and required to pay the federal alternative minimum tax are subject to the Connecticut alternative minimum tax. Use this schedule to calculate the trust's or estate's Connecticut alternative minimum tax liability and attach it to **Form CT-1041**, *Connecticut Income Tax Return for Trusts and Estates*.

Where the calculation of any individual federal item is subject to limitations, such as an alternative tax net operating loss deduction, that item may have to be recalculated if Connecticut modifications apply.

Part I

Line 1 - Fiduciary's Share of Federal Alternative Minimum Taxable Income

Enter on Line 1, the fiduciary's share of federal alternative minimum taxable income from federal Form 1041, Schedule I, Line 29. The fiduciary of a part-year resident trust must also include or exclude any tax preference items and adjustments attributable to a future year which accrued up to the time of a change in residence. If the amount on Line 1 is \$22,500 or less, **do not** complete this schedule; you are not liable for either federal or Connecticut alternative minimum tax.

Line 2 - Connecticut Modifications Attributable to Fiduciary

Enter on Line 2, the Connecticut modifications attributable to the fiduciary. Generally, this figure may be obtained from Schedule CT-1041B, Part I, Line e, Column 5 (the fiduciary adjustment). This amount can be a positive or negative number. **Do not** include amounts already included on Line 1.

To this amount include the fiduciary's share of refunds of Connecticut income tax included on federal Form 1041, Schedule I, Part I, Line 5.

Line 4

Enter the sum of the amount of Connecticut income tax attributable to the fiduciary and included on federal Form 1041, Schedule I, Part I, Line 3; **and** the fiduciary's share of the amount of federally tax-exempt interest or exempt-interest dividends, as defined in I.R.C. §852(b)(f), from private activity bonds issued after August 7, 1986, and included on federal Form 1041, Schedule I, Part I, Line 8.

Line 5 - Tentative Adjusted Federal Alternative Minimum Taxable Income of Fiduciary

Subtract Line 4 from Line 3 and enter the result on Line 5.

Lines 5a through 5d should be completed by full-year or part-year resident inter vivos trusts with one or more nonresident noncontingent beneficiaries. All others, go to Line 5e and enter the amount from Line 5.

5a. Enter the amount from Line 5 that is from Connecticut sources.

Full-Year Resident Trusts: Enter the amount from Schedule CT-1041C, Line 9, **plus** any Connecticut source exclusions and deferral items from federal Form 1041, Schedule I, Part I.

Part-Year Resident Trusts: Enter the amount from Schedule CT-1041FA, Line 4, **plus** any Connecticut source exclusions and deferral items from federal Form 1041, Schedule I, Part I, during the residency portion of the taxable year.

5b. Full-Year Resident Trusts: Subtract Line 5a from Line 5. This equals the non-Connecticut source income for full-year resident trusts.

Part-Year Resident Trusts: Enter the amount from Line 5 above from non-Connecticut sources during the residency portion of the taxable year.

Generally, this would include the amount from Schedule CT-1041FA, Part I, Line 6, **plus** any deferral items and exclusion items from non-Connecticut sources during the residency portion of the taxable year included on federal Form 1041 Schedule I, Part I. In addition, include any of the appropriate modifications to Connecticut income in determining the tentative adjusted federal alternative minimum taxable income for the fiduciary, such as private activity bonds.

5c. Percentage of nonresident noncontingent beneficiaries.

a.	Enter the amount from Schedule CT-1041B, Part 2, Line 2.	
b.	Enter the amount from Schedule CT-1041B, Part 2, Line 3.	
C.	Divide Line a by Line b and enter as a decimal (round to four places) on Form CT-1041, Schedule I, Line 5c.	•

- 5d. Multiply Line 5b by Line 5c and enter on Line 5d.
- **5e.** Adjusted federal alternative minimum taxable income of fiduciary.

Resident and part-year resident inter vivos trusts with one or more nonresident noncontingent beneficiaries subtract Line 5d from Line 5 and enter the result. **All others enter the amount from Line 5**.

Line 18 - Apportionment Factor

Resident Trusts and Estates: Enter 1.0000.

Nonresident Trusts and Estates and Part-Year Resident Trusts: Determine the amount of Line 5e derived from or connected with Connecticut sources. Then divide the Connecticut source portion of Line 5e by the **total** on Line 5e and enter the result. Round to four decimal places.

Part II

If you completed Part IV of federal Form 1041, Schedule I, complete this part and enter the amount from Form CT-1041, Schedule I, Line 43, on Line 12.

Lines 25, 26, 27, and 32

When entering an amount on Lines 25, 26, 27, and 32, include the Form CT-1041, *Schedule A*, modification for the gain or loss on the sale of Connecticut state and local government bonds, from Form CT-1041, *Schedule A*, Line 3 or Line 9.

Part III

Form CT-1041, Schedule I, Part III, may be used by Connecticut resident trusts and estates and part-year resident trusts only.

Resident Trusts and Estates: Use Form CT-1041, Schedule I, Part III, to claim a credit against the net Connecticut minimum tax liability for alternative minimum tax paid during the taxable year to a qualifying jurisdiction.

Part-Year Resident Trusts: Use Form CT-1041, Schedule I, Part III, to claim a credit against the net Connecticut minimum tax liability for alternative minimum tax paid to a qualifying

jurisdiction for the residency portion of the taxable year on items of income, gain, loss, or deduction attributable to that jurisdiction during the period of Connecticut residency.

A *qualifying jurisdiction* includes another state of the United States, a local government within another state, or the District of Columbia. A qualifying jurisdiction does not include the State of Connecticut, the United States, or a foreign country or its provinces (for example, Canada and Canadian Provinces).

No credit is allowed for any of the following:

- Alternative minimum tax paid to a jurisdiction that is not a qualifying jurisdiction;
- Alternative minimum tax paid to a qualifying jurisdiction, if you claimed credit for alternative minimum tax paid to Connecticut on that qualifying jurisdiction's alternative minimum tax return or income tax return; **or**
- Payments of alternative minimum tax made to a qualifying jurisdiction on income not subject to the Connecticut alternative minimum tax.

The allowed credit must be computed separately for each qualifying jurisdiction. Use separate columns for each qualifying jurisdiction for which you are claiming a credit. You **must** attach a copy of all alternative minimum tax returns filed with qualifying jurisdictions directly following Form CT-1041, Schedule I.

Form CT-1041, Schedule I, Part III, provides two columns, A and B, to compute the credit for two qualifying jurisdictions. If you need more than two columns, create a worksheet identical to Schedule I, Part III, and attach it to the back of your Form CT-1041, Schedule I.

If you are claiming credit for alternative minimum tax paid to a qualifying jurisdiction **and** to one of its political subdivisions, follow these rules to determine your credit:

- A. If the **same amount** of adjusted alternative minimum taxable income is taxed by both the city and the state:
 - 1. Use only **one** column of Form CT-1041, Schedule I, Part III, to calculate your credit;
 - 2. Enter the same amount of adjusted alternative minimum taxable income taxed by both the city and the state in that column on Form CT-1041, Schedule I, Part III; and
 - 3. Combine the amounts of alternative minimum tax paid to the city and the state and enter the total on Line 50 of that column.
- B. If the **amounts** of adjusted alternative minimum taxable income taxed by both the city and the state **are not the same**:
 - 1. Use two columns on Form CT-1041, Schedule I, Part III;
 - 2. Include only the same amount of adjusted alternative minimum taxable income taxed by both jurisdictions in the first column; **and**
 - 3. Include the excess amount of adjusted alternative minimum taxable income taxed by only one of the jurisdictions in the next column.

Line 44 - Modified Adjusted Federal Alternative Minimum Taxable Income

Resident Trusts and Estates: Enter the amount of adjusted federal alternative minimum taxable income from Form CT-1041, Schedule I, Part I, Line 5e. However, if this amount

includes a net loss derived from or connected with sources in more than one qualifying jurisdiction, the taxpayer must add the net loss to the amount of adjusted federal alternative minimum taxable income from Line 5e and enter the result.

Part-Year Resident Trusts: Enter the amount of adjusted federal alternative minimum taxable income from Form CT-1041, Schedule I, Part I, Line 5e, attributable to the residency portion of the taxable year. However, if a part-year resident trust's adjusted federal alternative minimum taxable income includes a net loss derived from or connected with sources in more than one qualifying jurisdiction, the taxpayer must add the net loss to the amount of adjusted federal alternative minimum taxable income from Line 5e attributable to the residency portion of the taxable year and enter the result.

Line 45 - Qualifying Jurisdiction(s)

Enter the name and two letter code of each qualifying jurisdiction to which you paid alternative minimum tax for which you are claiming credit. These codes are found below Form CT-1041, Schedule I, Part III.

Line 46 - Non-Connecticut Adjusted Federal Alternative Minimum Taxable Income

Enter the amount of the non-Connecticut adjusted federal alternative minimum taxable income included on Line 44 subject to a qualifying jurisdiction's alternative minimum tax.

Line 47

Divide the amount on Line 46 by the amount on Line 44. The result may not exceed 1.0000. Round to four decimal places.

Line 48 - Net Connecticut Minimum Tax

Resident Trusts and Estates: Enter the amount from Form CT-1041, Schedule I, Line 21.

Part-Year Resident Trusts: Enter the portion of the 2005 net Connecticut minimum tax liability attributable to the residency portion of the taxable year.

Line 50 - Alternative Minimum Tax Paid to Qualifying Jurisdiction

Resident Trusts and Estates: Enter the total amount of alternative minimum tax paid to a qualifying jurisdiction.

Part-Year Resident Trusts: Enter the amount of alternative minimum tax paid to a qualifying jurisdiction on items of income, gain, loss, or deduction derived from or connected with sources in that jurisdiction during the residency portion of the taxable year.

If the alternative minimum tax paid to that jurisdiction was also based on income earned during the nonresidency portion of the taxable year, you must prorate the amount of tax for which you are claiming credit. The proration is based upon the relationship that the income earned in that jurisdiction during the period of Connecticut residency bears to the total amount of income that the trust earned in that jurisdiction in the taxable year.

Alternative minimum tax paid means the lesser of the tax liability to that jurisdiction or the tax paid to that jurisdiction, excluding penalties and interest.

Line 52 - Total Credit

Add the amounts from Line 51A, Line 51B, and Line 51 of any additional worksheets. The amount on Line 52 cannot exceed Line 49. Enter the total on Line 52 and Line 22.

Attach a copy of the alternative minimum tax return filed with each qualifying jurisdiction to the back of your Form CT-1041, Schedule I.

2005 FORM CT-1041

This booklet contains:

- Form CT-1041
- Schedule CT-1041B
- Schedule CT-1041C
- Schedule CT-1041FA
- Form CT-1041 EXT
- Form CT-1041ES

Line references to federal Form 1041 are based on information available from the Internal Revenue Service's Web site through September 12, 2005.



Connecticut Income Tax Return for Trusts and Estates

- Resident Trusts and Estates
- Nonresident Trusts and Estates
- Part-Year Resident Trusts

Dear Customer:

Each year, the Connecticut Department of Revenue Services (DRS) strives to create quality products that give you, the taxpayer, the information you need to make tax filing as easy as possible. This booklet contains important information about tax changes that may affect you. Please read it carefully.

At DRS, our goal is to provide taxpayers with excellent customer service and a user-friendly approach to tax administration. If you have questions about Connecticut taxes or filing this return, you can reach DRS Taxpayer Services staff by e-mail, phone, or letter. The back cover of this booklet provides all the ways you can access this Agency including the DRS Web site, which is available anytime to provide you with access to forms, publications, and information.

As always, we welcome your comments and ideas about how we can improve the way we do business.

Sincerely,

Han Han

Pam Law Commissioner of Revenue Services

Taxpayer information is available on our Web site: www.ct.gov/DRS

Department of Revenue Services walk-in locations and telephone numbers are listed on the back cover.

CONN-TAX

If you have a touch-tone phone, you can obtain important tax information anytime from CONN-TAX, the Department of Revenue Services information line. Call 1-800-382-9463 (in-state) or 860-297-5962 (from anywhere), press 4 to be connected to the recorded tax information menu, then press 1 to select *Recorded Income Tax Information*. Enter the three-digit number next to the topic of your choice (listed below), or follow the prerecorded instructions.

General Income Tax Information 107 Amending a Connecticut return

- 101 Important income tax changes
- 102 How to choose the correct form and filing method
- 103 Where to get forms and assistance
- 104 Requesting a filing extension
- 105 Filing a decedent's return
- 106 Filing an error-free return

Income Tax Filing Requirements, Residency, and Filing Status

201 Who must file a Connecticut return?

202 What is gross income?

301 Individual use tax

302 Gift and estate tax

- 203 Who is a resident, nonresident, or part-year resident?
- What is Connecticut source income of a 204 nonresident?

Individual Use Tax, Gift Tax, and Other Income Tax Returns

305 Partnership information and composite income tax

407 Connecticut alternative minimum tax

409 Questions about a state tax refund

306 Group return for shareholders, partners, and beneficiaries

406 Modifications to federal adjusted gross income

- 303 Income tax on trusts and estates
- 304 S corporation information and composite income tax

Completing Form CT-1040 or Form CT-1040NR/PY

- 401 Tax status of U.S. government obligations
- 402 Tax status of state or local obligations
- 403 Residents and part-year residents who paid income tax to another jurisdiction
- 404 Deferred compensation
- 405 Pension income, Social Security benefits, and Individual Retirement Accounts

Estimated Income Tax Requirements

- 501 Who must estimate?
- 502 Withholding instead of making estimates
- 503 Estimated income tax form

601 Who is eligible to Telefile?

602 Tips for successful Telefiling

504 When to file and how much to pay

505 Annualization of income

408 Property tax credit

- 506 Interest on underpayments
- 507 Farmers and fishermen

Questions on Telefiling and Webfiling

- 604 WebFiling
 - 605 What if I make a mistake while WebFiling?
- 603 What if I make a mistake while **Telefiling**?

Extended	Telephone	Hours for	r the Filing Season:	
	λ <i>Γ</i> 1 Τ	20	$(\cdot \cdot 1 \cdot 7)$	

Monday, January 30 (until 7 p.m.)Monday, February 6 (until 7 p.m.)

Extended Telephone Personal Assistance and Walk-In Hours:

(25 Sigourney Street, Hartford Only)

Saturday, April 15 Monday, April 17

(from 9 a.m. to 12 p.m.) (until 8 p.m.)

- 205 Members of the armed forces
 - 206 Student's filing requirements

108 Getting a copy of a previously filed return

completing your federal income tax return

109 Offsets of state income tax refunds 110 Deducting Connecticut income tax when

- 208 What is your filing status?
- 207 Dependent children's filing requirements
 - 209 Title 19 recipients

Table of Contents

What's New4
Other Taxes for Which the Trust or Estate May Be Liable
Connecticut Income Tax Withholding 4 Business Entity Tax 4
Definitions5
General Information
How to Get Help
How to Get Additional Forms and Publications
Who Must File Form CT-1041
Group Returns 6
Connecticut Tax Returns for Individuals
Change of Residence of the Grantor of a Revocable Trust
Connecticut Taxable Income for Certain Inter Vivos Trusts7
How Part-Year Resident Trusts Are Taxed7
Connecticut Income Taxation of the Bankruptcy Estate of an individual
Qualified Funeral Trusts (QFT)
Composite Return 8 Reporting for a Portion of a Resident Trust8
Special Accruals
Taxable Year and Method of Accounting
When to File Form CT-10419
Using the 2005 Form CT-1041 for a Taxable Year Beginning in 2006
Extension Requests
Extension of Time to File 9 Extension of Time to Pay the Tax 10
Where to File
Estimated Tax Payments
Interest on Underpayment of Estimated Tax 11 Filing Form CT-2210 11
Interest and Penalties 11
Interest 11 Penalty for Late Payment or Late Filing 11 Penalty for Failure to File 12
Waiver of Penalty 12
Recordkeeping
Copies of Returns 12

Order in Which to Complete Form CT-1041 and Schedules	12
Instructions for Form CT-1041	
Filing Year	
Name, Address, and Federal ID Number	
Type of Return	
Final Return 13 Amended Return 13	
Residency Status	13
Type of Entity	
Rounding Off to Whole Dollars	
Negative Numbers	
Form CT-1041 Quick-File	
Requirements	13
Form CT-1041 Quick-File	
Line Instructions	
Form CT-1041 Line Instructions	
Who Must Sign the Return	
Paid Preparer Signature	
Mailing the Return	15
Credit for Income Taxes Paid to Qualifying Jurisdictions	15
Worksheet Instructions	
Worksheet for Credit for Income Taxes	
Paid to Qualifying Jurisdictions	17
Connecticut Fiduciary Adjustment	17
Instructions for Schedule A	18
Additions to Federal Taxable Income	18
Subtractions to Federal Taxable Income	19
Form CT-1041, Questions A, B, and C	19
Instructions for Schedule CT-1041B	20
Part 1 - Shares of Connecticut Fiduciary Adjustment	20
Part 2 - Percentage of Resident	
Noncontingent Beneficiaries	
Instructions for Schedule CT-1041C	21
Instructions for Schedule CT-1041FA	22
Part 1 - Computation of Connecticut Tax	
of a Nonresident Estate or Trust and Part-Year Resident Trust	22
Part 2 - Fiduciary's and Beneficiary's Share	
of Income from Connecticut Sources	23
Part 3 - Details of Federal Distributable Net	
Income and Amounts of Income Derived from or Connected with Sources within	
Connecticut	23
Amended Returns	
Financial Disability	
i manolar bloability	20

What's New

Abusive Tax Shelters

The Connecticut General Assembly enacted legislation that imposes severe penalties on participants of abusive tax shelters. Any individual or business entity that fails to disclose their participation in an abusive tax shelter designated by the Internal Revenue Service (IRS) as a *listed transaction* is subject to audit penalties of 75% of the tax deficiency that results from the tax shelter activity. To fulfill the Connecticut disclosure requirement, any taxpayer (individual or entity) that has participated in a listed transaction must file a completed **Form CT-8886**, *Connecticut Listed Transaction Disclosure Statement*, with DRS. Form CT-8886 must be filed for each taxable year for which a taxpayer participates in a listed transaction. Also, promoters of abusive tax shelters may be subject to a penalty of 50% of the gross income received from the marketing, soliciting, sale, or promotion of abusive tax shelters if such promotion affects tax returns required to be filed with the Commissioner.

The legislation also increases the time limit for conducting audits of abusive transactions from three years to six years after the return was filed.

Visit the DRS Web site at **www.ct.gov/DRS** for more information on abusive tax shelters.

Other Taxes for Which the Trust or Estate May Be Liable

The following information is a general description of other Connecticut taxes for which a trust or estate may be liable. Failure to pay these or any other taxes may subject the trust or estate to civil and criminal penalties.

To register for Connecticut income tax withholding, as well as most other Connecticut taxes administered by the Department of Revenue Services (DRS), the fiduciary of the trust or estate must complete **Form REG-1**, *Business Taxes Registration Application*. Visit the DRS Web site to register online. If the trust or estate already has a Connecticut Tax Registration Number, the fiduciary may register for any additional taxes for which it is liable by contacting the DRS Registration Unit at 860-297-4885.

Connecticut Income Tax Withholding

Any trust or estate that maintains an office or transacts business in Connecticut (regardless of the location of the payroll department) and is considered an employer for federal income tax withholding purposes must withhold Connecticut income tax from Connecticut wages as defined in Conn. Agencies Regs. §12-706(b)-1. (See **Informational Publication 2006(1**), *Connecticut Circular CT*.) There is an annual business entity tax (BET) of \$250. The BET applies to each of the following entities if the entity is required to file an annual report with the Connecticut Secretary of the State:

- S Corporation;
- Limited Liability Partnership;
- Limited Partnership; or
- Limited Liability Company that, for federal income tax purposes, is either treated as a partnership (if it has more than one member) or disregarded as an entity separate from its owner (if it has one member).

See Special Notice 2002(11), Business Entity Tax, and Informational Publication 2003(15), Q & A on the Business Entity Tax.

Definitions

For Connecticut income tax purposes, an **estate** is either a resident estate or a nonresident estate. A **trust** is either a resident trust, nonresident trust, or part-year resident trust. The residence of the fiduciary or the beneficiary does not affect the status of a trust or estate as resident or nonresident.

Fiduciary applies to a person who occupies a position of special confidence toward others, such as a trustee, executor, or administrator. A fiduciary is a person who holds in trust property in which another person has a beneficial interest or who receives and controls the income of another.

Resident estate is where a decedent was a resident of Connecticut at the time of his or her death. A resident estate also includes a bankruptcy estate of an individual who, at the beginning of the bankruptcy case, is a Connecticut resident.

Nonresident estate is an estate that is not a resident estate for any part of the year.

Trust means an arrangement ordinarily created either by a will or by an inter vivos declaration whereby a trustee or trustees take title to property to protect or conserve it for beneficiaries and classified and treated as a trust for federal income tax purposes.

Testamentary trust is a trust or portion of a trust created by the will of a decedent.

Inter vivos trust is a trust created other than by the will of a decedent.

Resident trust is any trust or portion of a trust consisting of property transferred by the will of a decedent who, at the time of death, was a resident individual. If an irrevocable trust consists of property of a grantor who is a resident of this state when the trust became irrevocable, it is a resident trust.

The criteria used to determine whether a decedent or grantor is a resident of this state, for Connecticut income tax purposes, are the same criteria used to determine whether an individual is a resident of this state.

The term resident trust also includes a trust or a portion of a trust consisting of the property of: (1) a person who was a resident of this state at the time the property was transferred to the trust if the trust was then irrevocable; (2) a person who, if the trust was revocable at the time the property was transferred to the trust and has not subsequently become irrevocable, was a resident of this state at the time the property was transferred to the trust; or (3) a person who, if the trust but the trust has subsequently become irrevocable when the property was transferred to the trust and has not subsequently become irrevocable when the property was transferred to the trust at the time the property was a resident of this state at the trust but the trust has subsequently become irrevocable, was a resident of this state at the trust become irrevocable.

For this purpose, a trust is **revocable** if it is subject to a power, exercisable immediately or at any future time, to revest title in the person (the grantor) whose property constitutes the trust. A trust becomes **irrevocable** when the possibility that such power may be exercised has ended.

Nonresident trust is a trust that is not a resident trust for any part of the year.

Part-year resident trust is a trust that meets the definition of resident trust or nonresident trust for only part of the year.

Grantor trust is a legal trust under applicable state law that is not recognized as a separate taxable entity for income tax purposes because the grantor or other substantial owners have not relinquished complete dominion and control over the trust.

Connecticut alternative minimum tax is a tax imposed on certain individuals, trusts, and estates in addition to their regular income tax. Fiduciaries who have a federal alternative minimum tax liability are subject to the Connecticut alternative minimum tax. The tax rate is the lesser of 19% of adjusted federal tentative minimum tax **or** 5½% of adjusted federal alternative minimum taxable income. For information on how to calculate the adjusted federal alternative minimum taxable income of an inter vivos trust with one or more nonresident noncontingent beneficiaries, see *Connecticut Taxable Income for Certain Inter Vivos Trusts*.

Noncontingent beneficiary is a beneficiary whose interest is not subject to a condition precedent and includes every individual to whom a trustee of an inter vivos trust during the taxable year: (1) is required to currently distribute income or corpus (or both); or (2) properly pays or credits income or corpus (or both); or (3) may, in the trustee's discretion, distribute income or corpus (or both). Noncontingent beneficiary includes every beneficiary to whom or to whose estate any of the trust's income for the taxable year must be distributed at a specified future date or event; and every beneficiary who has the unrestricted lifetime or testamentary power, exercisable currently or at some future specified date or event, to withdraw any of the trust's income for the taxable year or to appoint such income to any person including the estate of the beneficiary. This also applies to a noncontingent beneficiary which is a trust or an estate. Wherever reference is made to an individual who is a noncontingent beneficiary, that reference includes a trust or estate that is a noncontingent beneficiary, but does not include a corporation that is a noncontingent beneficiary.

Contingent beneficiary is an individual (or trust or estate) who is a beneficiary, but not a noncontingent beneficiary, of a resident inter vivos trust.

Any reference to "you" in this booklet refers to the fiduciary.

General Information

How to Get Help

DRS is ready to help you and offers several resources where you can get answers to your Connecticut tax questions. Visit the DRS Web site at **www.ct.gov/DRS** or, for personal assistance, refer to the back cover of this booklet for a list of DRS walk-in offices and telephone numbers. DRS offices are open Monday through Friday, 8:00 a.m. to 5:00 p.m. If you visit, be sure to bring:

- Copy 2 of federal Forms W-2 and any other forms showing Connecticut income tax withheld; and
- The **completed** federal Form 1041.

Personal telephone assistance is available Monday through Friday, 8:30 a.m. to 4:30 p.m. Extended hours are offered (see Page 2). Automated information may answer your questions anytime. Call CONN-TAX, the DRS information line or visit the DRS Web site for details.

How to Get Additional Forms and Publications

Download and print Connecticut tax forms and publications anytime from the DRS Web site at **www.ct.gov/DRS** Forms are also available during regular business hours at any of the DRS walk-in offices and the other sources listed on the back cover of this booklet and at most public libraries, town halls, banks, and post offices during the tax filing season. You may also download the *2005 Connecticut Package X* from the DRS Web site.

Who Must File Form CT-1041

The fiduciary of a Connecticut **resident estate** or **trust** or **part-year resident trust** must file **Form CT-1041**, *Connecticut Income Tax Return for Trusts and Estates*, if the trust or estate:

- Is required to file a federal fiduciary income tax return for the taxable year; or
- Had any Connecticut taxable income for the taxable year.

The fiduciary of a **nonresident trust** or **estate** must file Form CT-1041 if the trust or estate:

- Had income derived from or connected with sources within Connecticut;
- Incurred a net operating loss for Connecticut income tax purposes, but not for federal income tax purposes; or
- Incurred a net passive activity loss or net capital loss for Connecticut income tax purposes, but did not incur a net passive activity loss or net capital loss, respectively, for federal income tax purposes.

Income derived from or connected with sources within Connecticut includes income:

• Attributable to ownership or disposition of real or tangible personal property within Connecticut including, but not

limited to, the income from the rental or sale of the property;

- Attributable to compensation for services performed in Connecticut or income from a business, trade, profession, or occupation carried on in Connecticut;
- From a partnership doing business in Connecticut;
- From an S corporation doing business in Connecticut;
- From a trust or estate with income derived from or connected with sources within Connecticut; or
- From reportable Connecticut Lottery winnings. Winnings from the Connecticut Lottery, including Powerball, are reportable if the winner was issued a federal Form W-2G by the Connecticut Lottery Corporation. In general, the Connecticut Lottery Corporation is required to issue a federal Form W-2G to a winner if the Connecticut Lottery winnings, including Powerball, are \$600 or more and at least 300 times the amount of the wager. See **Informational Publication 2005(16)**, *Connecticut Income Tax Treatment of State Lottery Winnings Received by Residents and Nonresidents of Connecticut*.

A trust or estate carries on a business, trade, profession, or occupation within Connecticut if:

- It maintains or operates desk space, an office, shop, store, warehouse, factory, agency, or other place in Connecticut where its affairs are systematically and regularly carried on; or
- Business activities are conducted in Connecticut with a fair measure of permanency and continuity for livelihood or profit as distinguished from isolated or incidental transactions.

A **grantor trust** required to file federal Form 1041 must file Form CT-1041 in the same manner.

Federal Form 1041-A and 5227 Filers

A fiduciary required to file federal Form 1041-A or federal Form 5227, or both, is not required to file Form CT-1041. However, the fiduciary must give appropriate information to the beneficiaries to enable them to complete their individual Connecticut income tax returns. The fiduciary must disclose to the nonresident beneficiaries the amount of income derived from or connected with Connecticut sources.

Group Returns

A group return may be filed and taxes paid using **Form CT-G**, *Connecticut Group Income Tax Return*, on behalf of electing beneficiaries only by trusts or estates with two or more qualified electing nonresident individual beneficiaries in each taxable year. All qualified electing nonresident beneficiaries must have the same taxable year.

A qualified electing nonresident beneficiary is one who meets all of the following conditions:

1. The beneficiary was a nonresident individual for the entire taxable year;

- 2. The beneficiary did not maintain a permanent place of abode in Connecticut at any time during the taxable year;
- 3. The beneficiary (or his or her spouse if a joint federal income tax return is or will be filed) did not have income derived from or connected with Connecticut sources other than the beneficiary's share of trust or estate income derived from or connected with sources within Connecticut;
- 4. The beneficiary waives the right to claim any Connecticut personal exemption and any Connecticut personal credit;
- 5. The beneficiary does not have a Connecticut alternative minimum tax liability for the taxable year; **and**
- 6. The beneficiary elects to be included in Form CT-G by completing and delivering Form CT-2NA, Connecticut Nonresident Income Tax Agreement/Election to Be Included in a Group Return, to the trust or estate prior to the filing of Form CT-G by the trust or estate. By making this election, the beneficiary expressly consents to personal jurisdiction in Connecticut for Connecticut income tax purposes and waives his or her right to request, on his or her own behalf or with others making the election, an extension of time to pay Connecticut income tax.

Connecticut Tax Returns for Individuals

Every fiduciary who acts for an individual whose entire income is in his or her control (for example, a guardian or conservator for an incompetent person) must file a return for a resident individual on **Form CT-1040**, *Connecticut Resident Income Tax Return*, or for a nonresident or part-year resident on **Form CT-1040NR/PY**, *Connecticut Nonresident or Part-Year Resident Income Tax Return*. In these cases, the fiduciary must pay the tax due.

Tax Returns for Decedents

The executor, administrator, or other representative of a taxpayer who died during the taxable year must file Form CT-1040, Form CT-1040EZ, *Connecticut Resident EZ Income Tax Return*, or Form CT-1040NR/PY depending upon the decedent's resident status.

Change of Residence of the Grantor of a Revocable Trust

If the grantor of a revocable trust changes his or her domicile from or to Connecticut between the time of transfer of the property to the trust and the time it becomes irrevocable, the residence of the trust is considered changed at the date it ceases to be revocable. In this case the fiduciary must, for the taxable year in which the change of status of the trust occurs, file **Schedule CT-1041FA**, *Fiduciary Allocation*. The change of residency of a beneficiary does not affect the status of the trust.

Connecticut Taxable Income for Certain Inter Vivos Trusts

If any resident trust or portion of a resident trust, other than a testamentary trust, has one or more nonresident noncontingent beneficiaries, the Connecticut taxable income of the trust is the sum of all income derived from or connected with sources within this state **and** that portion of all other income derived by applying a fraction to all other income. The numerator of the fraction is the number of resident noncontingent beneficiaries and the denominator is the total number of noncontingent beneficiaries.

How Part-Year Resident Trusts Are Taxed

The income of a part-year resident trust derived from or connected with sources within Connecticut is the sum of the following:

- 1. The fiduciary's share of Connecticut taxable income for the period of residence computed as if the taxable year for federal income tax purposes was limited to the period of residence;
- 2. The fiduciary's share of Connecticut taxable income derived from or connected with sources within Connecticut for the period of nonresidence determined as if the taxable year for federal income tax purposes was limited to the period of nonresidence; **and**
- 3. The amount of special accruals. See Special Accruals.

Connecticut Income Taxation of the Bankruptcy Estate of an Individual

The Bankruptcy Code provides that for state and local income tax purposes, in any case of an individual under Chapters 7, 11, or 12 of the Bankruptcy Code, any income of the bankruptcy estate is computed in the same manner as the income of an estate and the tax on a bankruptcy estate is computed in the same manner as the tax on an estate. Thus, the income of the bankruptcy estate of an individual in a case under Chapters 7, 11, or 12 of the Bankruptcy Code on which Connecticut income tax is imposed is its Connecticut taxable income. The starting point in computing the bankruptcy estate's Connecticut taxable income is its federal taxable income. Items deductible in computing the federal taxable income of the bankruptcy estate of an individual, including the exemption amount deductible by the bankruptcy estate under I.R.C. \$151(d)(1), are taken into account. Items not deductible in computing the federal taxable income of the bankruptcy estate of an individual, including the deduction under I.R.C. §642(b), are not taken into account. The estate's share of the Connecticut fiduciary adjustment is added to or subtracted from the estate's federal taxable income and the estate's share of the Connecticut fiduciary adjustment is 100%. The bankruptcy estate of an individual in a case under Chapters 7, 11, or 12 of the Bankruptcy Code is also subject to the Connecticut alternative minimum tax.

Because federal Form 1041 is used only as a transmittal for the individual's federal Form 1040 by a bankruptcy estate of an individual in a case under Chapters 7 or 11 of the Bankruptcy Code, the bankruptcy estate's federal taxable income is computed on the individual's federal Form 1040. Therefore, where Form CT-1041 is filed for a bankruptcy estate of an individual in a case under Chapters 7 or 11 of the Bankruptcy Code, references in Form CT-1041 to federal taxable income of fiduciary (from federal Form 1041, Line 22) are references to the federal taxable income computed on the individual's federal Form 1040.

The Bankruptcy Code also provides that, for the estate of an individual in a case under Chapter 7 of the Bankruptcy Code, the trustee must file a state or local income tax return for the estate only if the estate has net taxable income for the entire period after the order for relief under Chapter 7 during which the case is pending. If the bankruptcy estate of an individual in a case under Chapter 7 has net taxable income for the entire period, the trustee must file Form CT-1041 for each taxable year during this period as long as the trustee would otherwise have to file a Connecticut income tax return. If the bankruptcy estate of an individual in a case under Chapter 7 does not have net taxable income for the entire period, the trustee is not required to file Form CT-1041 for each taxable year during the period even if the trustee would otherwise have to file a Connecticut income tax return.

Net taxable income. A bankruptcy estate has net taxable income for the entire period if the estate's income and gains during the period exceed its deductions and losses during the period.

Entire period after the order for relief under Chapter 7 during which the case is pending. The entire period begins with the order for relief and terminates with the conversion, dismissal, or closing of the case under Chapter 7 of the Bankruptcy Code. In a voluntary case under Chapter 7, beginning the case constitutes an order for relief. In an involuntary case under Chapter 7, the bankruptcy court enters an order for relief. The bankruptcy case is pending until it is converted to a case under another chapter of the Bankruptcy Code, dismissed, or closed. The entire period may encompass more than one taxable period.

Qualified Funeral Trusts (QFT)

A trustee that makes the election to be taxed as a QFT, for federal income tax purposes, and files federal Form 1041-QFT, U.S. Income Tax Return for Qualified Funeral Trusts, will file Form CT-1041 in the same manner as any other inter vivos trust. (See *Form CT-1041 Quick-File Requirements* on Page 13 or *Form CT-1041 Line Instructions* on Page 14.) If you do not meet the *Quick-File Requirements*, see *Form CT-1041 Line Instructions*. The trustee should write "**QFT election**" in the Type of Entity section at the top of the front of Form CT-1041.

In the case of a QFT, wherever reference is made in this booklet and on Form CT-1041 to federal Form 1041, Line 22, substitute federal Form 1041-QFT, Line 12.

Composite Return

A trustee that files one aggregate federal Form 1041-QFT for all QFTs of which he or she is the trustee must provide an attachment with Form CT-1041 to provide the following information:

- The number of QFTs included in the aggregate return;
- The name, address, and Social Security Number of the grantor(s) for each QFT; and
- All corresponding beneficiaries for each QFT.

A trustee may file one aggregate Form CT-1041 for all Connecticut resident QFTs. The trustee must be able to provide to DRS, upon request, detailed information for each separate QFT that would have been reported on Schedule CT-1041B, Part 1, and if applicable, Schedule CT-1041B, Part 2; Schedule CT-1041C; and Schedule CT-1041FA. A trustee may file one aggregate Form CT-1041 for all nonresident QFTs that have Connecticut source income. The trustee must be able to provide to DRS, upon request, detailed information for each separate QFT that would have been reported on Schedule CT-1041B, Part 1, and Schedule CT-1041FA, Parts 3, 2, and 1.

Reporting for a Portion of a Resident Trust

If a QFT has **both resident and nonresident grantors**, the trustee shall show how the resident percentage is arrived at for the QFT. This percentage should be multiplied by the federal taxable income to arrive at the amount to report on Schedule CT-1041C, Line 4.

Special Accruals

A part-year resident trust must recognize and report items of income, gain, loss, or deduction on the accrual basis regardless of the method of accounting normally used. In general, an item of income is subject to special accrual if the right to receive it is fixed and the amount to be paid is determinable with reasonable accuracy at the time the trust changes residency status.

Example: A part-year resident trust sold property on an installment basis prior to changing from a resident trust to a nonresident trust and accrued the entire gain on the sale of that property to the residency portion of the year.

If the trust became a Connecticut resident trust during the taxable year, it must accrue to the nonresidency portion of the year any item of income, gain, loss, or deduction which under an accrual method of accounting would be reportable at the time it changed its residence. No accrual is required or allowed for items of income, gain, loss, or deduction derived from or connected with sources within Connecticut.

If the trust ceases to be a Connecticut resident trust, it must accrue any item of income, gain, loss, or deduction which under an accrual method of accounting would be reportable at the time the residence was changed. This includes income or gain it elected to report on the installment basis.

Surety Bond in Lieu of Special Accruals

The fiduciary may elect to defer payment of Connecticut income tax on items of special accrual by filing a surety bond with DRS for an amount not less than the additional Connecticut income tax that would be payable if no surety bond or other security were filed. If you choose this option, you must file Form CT-1041 for the taxable year when the trust changed its residence and include a separate statement showing the nature and amount of each item of accrual as of the date of change of residence, together with a computation of the additional Connecticut income tax that would be due if the election to file a surety bond had not been made. For further information on the requirements for a surety bond, contact DRS and request a copy of Conn. Agencies Regs. §12-717(c)(4)-1, Form CT-12-717A, Change of Resident Status - Special Accruals Connecticut Surety Bond Form, and Form CT-12-717B, Change of Resident Status - Special Accruals Other Acceptable Security Form.

Taxable Year and Method of Accounting

The fiduciary of a trust or estate must use the same taxable year and method of accounting for Connecticut income tax purposes that is used for federal income tax purposes.

If the taxable year or method of accounting is changed for federal income tax purposes, the same changes must be made for Connecticut income tax purposes. If a return for a period of less than 12 months is filed for federal income tax purposes, the fiduciary must also file a short period return for Connecticut income tax purposes.

When to File Form CT-1041

Form CT-1041 is due on or before April 15, 2006. If the trust or estate is not a calendar year filer, the return is due no later than the fifteenth day of the fourth month following the close of the taxable year. If the due date falls on a Saturday, Sunday, or legal holiday, the next business day is the due date.

The return will meet the timely filed and timely payment rules if the U.S. Postal Service cancellation date or the date recorded or marked by a designated private delivery service (PDS) using a designated type of service is on or before the due date. Not all services provided by these designated PDSs qualify.

The following are the designated PDSs and designated types of service at the time of publication:

	Day Service Day 10:30 a.m. Day 12:00 p.m. Day 3:00 p.m.		
Federal Express (FedEx) • FedEx Priority Overnight • FedEx Standard Overnight • FedEx 2Day • FedEx International Priority • FedEx International First	United Parcel Service (UPS) UPS Next Day Air UPS Next Day Air Saver UPS 2nd Day Air UPS 2nd Day Air A.M. UPS Worldwide Express Plus UPS Worldwide Express		

This list is subject to change. See **Policy Statement 2005(4)**, *Designated Private Delivery Services and Designated Types of Service*.

Using the 2005 Form CT-1041 for a Taxable Year Beginning in 2006

The 2005 Form CT-1041 may be used for a taxable year beginning in 2006 if:

- 1. The trust or estate has a taxable year of less than 12 months that begins and ends in 2006; **and**
- 2. The 2006 Form CT-1041 is not available by the time the trust or estate is required to file its tax return. However, the trust or estate must enter the beginning and ending dates of the taxable year on the 2005 Form CT-1041 and incorporate any tax law changes effective for taxable years beginning on or after January 1, 2006.

The fiduciary must attach an explanatory note to the front of the return if the return is for a short year beginning and ending in 2006.

If you file your return late or do not pay all the tax due with your return, see *Interest and Penalties* to determine if you must report interest and penalty with this return.

Extension Requests

Extension of Time to File

If the trust or estate cannot meet the filing deadline, the fiduciary must file **Form CT-1041 EXT**, *Application for Extension of Time to File Connecticut Income Tax Return for Trusts and Estates,* and pay all of the tax the trust or estate expects to owe on or before the due date. Form CT-1041 EXT is contained in this booklet. Filing this form will automatically extend the due date for **six months** if a federal Application for Automatic Extension of Time (federal Form 7004) has been filed. If federal Form 7004 was not filed, the fiduciary can apply for a six-month extension to file Form CT-1041 provided there is reasonable cause for the request. You are not required to attach a copy of the federal extension request to Form CT-1041 EXT.

Form CT-1041 EXT only extends the time to **file** Form CT-1041; it **does not** extend the time to pay the tax due. See *Interest and Penalties* if you do not pay all the tax due with your request for extension.

If the fiduciary is unable to request an extension because of illness, absence, or other good cause, any person standing in a close personal or business relationship to the fiduciary (including an attorney, accountant, or enrolled agent) may sign the request on the fiduciary's behalf. This person is considered a duly authorized agent for this purpose provided the request states the reason(s) for a signature other than that of the fiduciary and states the relationship existing between the fiduciary and the signer.

Extension of Time to Pay the Tax

The fiduciary may be eligible for a six-month extension of time to pay the tax due if it can be shown that paying the tax by the due date will cause undue hardship. The fiduciary may request an extension by filing Form CT-1127, *Application for Extension of Time for Payment of Income Tax*, on or before the due date of the original return.

Attach Form CT-1127 to the front of Form CT-1041 or Form CT-1041 EXT and send it on or before the due date. As evidence of the need for extension, the fiduciary must attach:

- A statement of assets and liabilities;
- An itemized list of receipts and disbursements for the preceding three months; **and**
- An explanation of why the fiduciary cannot borrow money to pay the tax due.

If an extension of time to pay is granted and the fiduciary pays all the tax due by the end of the extension period, a penalty will not be imposed. However, interest will accrue on any unpaid tax from the original due date. The fiduciary should make payments as soon as possible to reduce the interest the trust or estate would otherwise owe. Write the Social Security Number or Federal Employer Identification Number (if applicable), and "2005 Form CT-1041" on the check or money order. Mail payments to:

Department of Revenue Services Accounts Receivable Unit PO Box 5088 Hartford CT 06102-5088

Where to File

Use the pre-addressed envelope enclosed with the return or mail to:

Department of Revenue Services PO Box 2934 Hartford CT 06104-2934

Estimated Tax Payments

Estates and certain trusts are required to make estimated income tax payments for any taxable year ending two or more years after the date of the decedent's death. (For additional information on when certain trusts are required to make estimated income tax payments, see I.R.C. §§671 through 679.)

A payment of estimated Connecticut income tax is generally required if the Connecticut income tax (after tax credits) **minus** Connecticut tax withheld is **\$1,000 or more and** it is expected the Connecticut income tax withheld will be less than the required annual payment.

Required Annual Payment

The required annual income tax payment for the 2006 taxable year is the lesser of:

- 90% of the income tax shown on the 2006 Connecticut income tax return; or
- 100% of the income tax shown on the 2005 Connecticut income tax return if the fiduciary filed a 2005 income tax return that covered a full 12-month period.

The fiduciary of a trust or estate is not required to make estimated income tax payments if a 2005 income tax return was not filed for a:

• Resident trust or estate because the resident trust or estate had no Connecticut income tax liability; **or**

2006 Estimated Tax Due Dates Due dates of installments and the amount of required payments for 2006 calendar year taxpayers are:			
April 15, 2006 25% of your required annual payment			
June 15, 2006	25% of your required annual payment (A total of 50% of your required annual payment should be paid by this date.)		
September 15, 2006	25% of your required annual payment (A total of 75% of your required annual payment should be paid by this date.)		
January 15, 2007 25% of your required annual payment (A total of 100% of your required should be paid by this date.)			
An estimate is considered timely filed if received on or before the due date, or if the date shown by the U.S. Postal Service			

cancellation mark is on or before the due date. Taxpayers who report on other than a calendar year basis should use their federal estimated tax installment due dates. If the due date falls on a Saturday, Sunday, or legal holiday, the next business day is the due date.

• Nonresident estate or trust or part-year resident trust with Connecticut source income during the 2005 taxable year because the nonresident estate or trust or part-year resident trust had no Connecticut income tax liability.

If a nonresident estate or trust or part-year resident trust did not have Connecticut source income in 2005, the fiduciary must use 90% of the income tax shown on the 2006 Connecticut income tax return as the required annual payment.

Use **Form CT-1041ES**, *Estimated Connecticut Income Tax for Trusts and Estates*, to make estimated Connecticut income tax payments for 2006.

Annualized Income Installment Method

If the trust or estate income varies throughout the year, the trust or estate may be able to reduce or eliminate the amount of an estimated tax payment for one or more periods by using the annualized income installment method. See **Informational Publication 2005(27)**, A Guide to Calculating Your Annualized Estimated Tax Installments and Worksheet CT-1040 AES, and Form CT-2210, Underpayment of Estimated Income Tax by Individuals, Trusts, and Estates.

Guidelines for Banking Institutions

Banking institutions that wish to file multiple estimated Connecticut income tax payments, see **Informational Publication 94(7)**, A Guide for Filers of Multiple Forms CT-1041ES.

Special Rules for Farmers and Fishermen

If the trust or estate is classified as a farmer or fisherman (as defined in the I.R.C. 6654(i)(2)) who is required to make estimated income tax payments, you must make only **one** payment. Your payment is due on or before January 15, 2007, for the 2006 taxable year. The required installment is the lesser of $66^{2}/_{3}$ % of the income tax shown on the 2006 Connecticut income tax return or 100% of the income tax shown on the 2005 Connecticut income tax return.

A farmer or fisherman who files a 2006 Connecticut income tax return on or before March 1, 2007, and pays in full the amount computed on the return as payable on or before that date, will not be charged interest for underpayment of estimated tax.

Farmers or fishermen who use these special rules must complete and attach Form CT-2210 to their Connecticut income tax return to avoid being billed for interest on the underpayment of estimated income tax. Form CT-2210, Part I, Box D, must be checked as well as the box for Form CT-2210 on the front of Form CT-1041. See **Informational Publication 2005(12)**, *Farmer's Guide to Sales and Use Taxes*, *Motor Vehicle Fuels Tax, Estimated Income Tax, and Withholding Tax,* and **Informational Publication 2005(8)**, *Fisherman's Guide to Sales and Use Taxes and Estimated Income Tax.*

Interest on Underpayment of Estimated Tax

If the fiduciary did not pay enough tax through withholding or estimated payments, or both, by any installment due date, the fiduciary may be charged interest. This is true even if the fiduciary is due a refund on the income tax return. Interest is calculated separately for each installment. Therefore, the fiduciary may owe interest for an earlier installment even if the fiduciary paid enough tax later to make up the underpayment. Interest at 1% (.01) per month or fraction of a month will be added to the tax due until the **earlier of** April 15, 2006, or the date on which the underpayment is paid.

A fiduciary who files a 2005 Connecticut income tax return on or before January 31, 2006, and pays in full the amount computed on the return as payable on or before that date, will not be charged interest for failing to make the estimated payment due January 15, 2006.

Filing Form CT-2210

The fiduciary may be charged interest if the 2005 Connecticut income tax (after tax credits) minus Connecticut tax withheld is \$1,000 or more. Use Form CT-2210 to calculate interest on the underpayment of estimated tax. Form CT-2210 and detailed instructions are available from DRS. However, this is a complex form and you may prefer to have DRS calculate the interest and send you a bill.

Interest and Penalties

In general, interest and penalty apply to any portion of the tax not paid on or before the original due date of the return.

Interest

If the fiduciary does not pay the tax when due, the fiduciary will owe interest at the rate of 1% (.01) per month or fraction of a month until the tax is paid in full.

If the fiduciary did not pay enough tax through withholding or estimated payments, or both, by any installment due date, interest may be charged. This is true even if you are due a refund when the income tax return is filed. See *Interest on Underpayment of Estimated Tax* above.

Interest on underpayment or late payment of tax cannot be waived.

Penalty for Late Payment or Late Filing

The penalty for late payment or underpayment of income tax is 10% (.10) of the tax due. If a request for an extension of time has been granted, the fiduciary can avoid a penalty for failure to pay the full amount due by the original due date if the fiduciary:

• Pays at least 90% (.90) of the income tax shown to be due on the return on or before the original due date of the return; and

• Pays the balance due with the return on or before the extended due date.

If no tax is due, DRS may impose a \$50 penalty for the late filing of any return or report required by law to be filed.

Penalty for Failure to File

If the fiduciary does not file the return and DRS files a return for the fiduciary, the penalty for failure to file is 10% (.10) of the balance due or \$50, whichever is greater. If the fiduciary was required to file an amended Form CT-1041 and failed to do so, a penalty may be imposed. See *Amended Returns*.

Waiver of Penalty

The fiduciary may be able to have the penalty waived if the failure to file or pay tax on time was due to a reasonable cause and was not intentional or due to neglect. Interest **cannot** be waived. Before a penalty waiver can be granted, all tax and interest must be paid. All requests must include:

- A clear and complete explanation;
- The name of the trust or estate, Federal Employer Identification Number, and Social Security Number (if applicable);
- The name of the original form filed or billing notice received;
- The taxable filing period; and
- Documentation supporting your explanation.

Attach the penalty waiver request to the **front** of the tax return or mail separately to:

Department of Revenue Services Penalty Waiver Unit PO Box 5089 Hartford CT 06102-5089

Recordkeeping

Make a copy of the tax return, worksheets you used, and records of all items appearing on the return (such as W-2 and 1099 forms) until the statute of limitations expires for that return. Usually, this is three years from the date the return was due or filed, whichever is later. You may need this information to prepare future returns or to file amended returns.

Copies of Returns

Copies of previously-filed Connecticut income tax returns may be requested from DRS by completing LGL-002, *Request for Disclosure of Tax Return or Tax Return Information*. Requests are normally processed in three weeks.

Order in Which to Complete Form CT-1041 and Schedules

For trusts or estates that do not meet the Quick-File Requirements (See Form CT-1041 *Quick-File Requirements*.)

Complete Form CT-1041 and the schedules for resident and nonresident estates, full-year resident and nonresident trusts, and part-year resident trusts in the following order.

1. Resident trust or estate with resident beneficiaries:

- Schedule A;
- Schedule CT-1041B, Part 1;
- Schedule CT-1041C;
- The front of Form CT-1041 excluding Line 3; and
- Schedule I, Parts 1 and 2, as necessary.
- 2. Resident estate or full-year resident testamentary trust with any nonresident beneficiaries or a full-year resident inter vivos trust with nonresident contingent beneficiaries but without nonresident noncontingent beneficiaries:
 - Schedule A;
 - Schedule CT-1041B, Part 1;
 - Schedule CT-1041FA, Parts 3 and 2;
 - Schedule CT-1041C;
 - The front of Form CT-1041 excluding Line 3; and
 - Schedule I, Parts 1 and 2, as necessary.
- 3. Full-year resident inter vivos trust with nonresident noncontingent beneficiaries:
 - Schedule A;
 - Schedule CT-1041B, Parts 1 and 2;
 - Schedule CT-1041FA, Parts 3 and 2;
 - Schedule CT-1041C;
 - The front of Form CT-1041 excluding Line 3; and
 - Schedule I, Parts 1 and 2, as necessary.
- 4. Nonresident estate, full-year nonresident trust, or part-year resident inter vivos trust without nonresident noncontingent beneficiaries:
 - Schedule A;
 - Schedule CT-1041B, Part 1;
 - Schedule CT-1041FA, Parts 3, 2, and 1;
 - The front of Form CT-1041 starting at Line 3; and
 - Schedule I, Parts 1 and 2, as necessary.
- 5. Part-year resident inter vivos trust with nonresident noncontingent beneficiaries:
 - Schedule A;
 - Schedule CT-1041B, Parts 1 and 2;
 - Schedule CT-1041FA, Parts 3, 2, and 1;
 - The front of Form CT-1041 starting at Line 3; and
 - Schedule I, Parts 1 and 2, as necessary.

Form CT-8801, *Credit for Prior Year's Connecticut Minimum Tax for Individuals, Trusts, and Estates,* must be completed as necessary for all types of trusts and estates that expect a credit or credit carryforward of alternative minimum tax paid in a prior year.

Instructions for Form CT-1041

Filing Year

All information on **Form CT-1041**, *Connecticut Income Tax Return for Trusts and Estates*, should be for the calendar year January 1 through December 31, 2005, or any fiscal year beginning in 2005. If filing for a fiscal year or short taxable year, enter the month and day the taxable year began and the month, day, and year it ended at the top of the front page.

Name, Address, and Federal ID Number

Enter the name of the trust or estate and the name and address of the fiduciary in the spaces at the top of the return. Also, enter the Federal Employer Identification Number (FEIN) of the trust or estate in the space provided. If it is necessary to file without an FEIN, notify DRS once the number has been obtained from the Internal Revenue Services (IRS). If an estate, also enter the decedent's Social Security Number (SSN).

Enter the name of the trust or estate and the FEIN on all applicable schedules in the spaces provided.

Type of Return

Final Return

Check this box if this is a final return because the trust or estate has been terminated.

Amended Return

Check this box if this is an amended return.

Residency Status

Enter the date the trust or estate was created and the date the trust or estate was terminated (if applicable) in the space provided.

Check only one applicable box to identify the resident status of the trust or estate.

The trust would be a part-year resident trust if:

- A trust was revocable when property was transferred to the trust but subsequently has become irrevocable; and
- The residency status of the grantor (whether as a resident or nonresident individual) during the taxable year the trust became irrevocable differs from the residency status of the grantor during the taxable year that property was transferred to the trust.

Type of Entity

Check the applicable box to identify the type of trust or estate. If a trust was created by the will of a decedent, check the additional box.

Rounding Off to Whole Dollars

You must round off cents to the nearest whole dollar on your return and schedules. Round down to the next lowest dollar all amounts that include 1 through 49 cents. Round up to the next highest dollar all amounts that include 50 through 99 cents. However, if you need to add two or more amounts to compute the amount to enter on a line, include cents when adding and round off only the total. If you do not round, DRS will disregard the cents.

Example: Add two amounts (\$1.29 + \$3.21) to compute the total (\$4.50) to enter on a line. \$4.50 is rounded to \$5.00 and entered on the line.

Negative Numbers

When entering a negative number, you must precede the number with a minus sign or bracket the amount.

Form CT-1041 Quick-File Requirements

The fiduciary of a resident estate or full-year resident trust may Quick-File Form CT-1041 if all of the following are true for taxable years beginning on or after January 1, 2000. The resident estate or full-year resident trust has no:

- Nonresident beneficiaries;
- Schedule A, Connecticut fiduciary adjustments;
- Connecticut alternative minimum tax; and
- Adjusted net Connecticut minimum tax credit.

A trustee that files one aggregate federal Form 1041-QFT, U.S. Income Tax Return for Qualified Funeral Trusts, for all QFTs, may Quick-File one aggregate Form CT-1041 for all Connecticut resident QFTs as long as all grantors and all beneficiaries of every QFT are Connecticut residents.

Form CT-1041 Quick-File Line Instructions

Line 1 - Connecticut Taxable Income of Fiduciary

Enter federal taxable income of fiduciary (from federal Form 1041, *Line 22*).

Line 2 - Connecticut Income Tax

Multiply Line 1 by 5% (.05) and enter the result.

Line 3 - Allocated Connecticut Income Tax

Do not complete Line 3.

Line 4 - Credit for Income Tax Paid to Qualifying Jurisdictions

(Resident Estates and Full-Year Resident Trusts Only)

Enter the amount from *Worksheet for Credit for Income Taxes Paid to Qualifying Jurisdictions*, Line 8. You must attach a copy of all income tax returns filed with qualifying jurisdictions to the back of your Form CT-1041.

Line 5

Subtract Line 4 from Line 2. If Line 4 is greater than Line 2, enter "0."

Line 6 - Connecticut Alternative Minimum Tax

Do not complete Line 6.

Line 7

Enter the amount from Line 5.

Line 8 - Adjusted Net Connecticut Minimum Tax Credit

Do not complete Line 8.

Line 9 - Connecticut Income Tax

Enter the amount from Line 7.

Lines 10 - 23

To complete Lines 10 through 23, see *Form CT-1041 Line Instructions*, below.

See *Who Must Sign the Return, Paid Preparer Signature*, and *Mailing the Return* on Page 15.

Form CT-1041 Line Instructions

For trusts or estates that do not meet the Quick-File Requirements.

Line 1 - Connecticut Taxable Income of Fiduciary

(Resident Estate or Full-Year Resident Trust Only) Enter the amount from Schedule CT-1041C, Line 14.

Line 2 - Connecticut Income Tax

(Resident Estate or Full-Year Resident Trust Only) Multiply Line 1 by 5% (.05) and enter the result.

Line 3 - Allocated Connecticut Income Tax

(Nonresident Estates or Trusts and Part-Year Resident Trusts Only)

Enter the amount from Schedule CT-1041FA, Part 1, Line 12.

Line 4 - Credit for Income Tax Paid to Qualifying Jurisdictions

(Resident Estates and Full or Part-Year Resident Trusts Only)

Enter the amount from *Worksheet for Credit for Income Taxes Paid to Qualifying Jurisdictions*, Line 8. You must attach a copy of all income tax returns filed with qualifying jurisdictions to the back of your Form CT-1041.

Line 5

Resident Estates and Trusts

Subtract Line 4 from Line 2.

Part-Year Resident Trusts

Subtract Line 4 from Line 3. If the result is less than zero, enter "0."

Line 6 - Connecticut Alternative Minimum Tax

If you were required to pay federal alternative minimum tax for 2005, you must file Form CT-1041, Schedule I. Enter the amount from Form CT-1041, Schedule I, Part 1, Line 23. Contact the DRS Forms Unit to obtain Schedule I. See *How to Get Additional Forms and Publications*.

Line 7

Add Line 5 and Line 6 and enter the total.

Line 8 - Adjusted Net Connecticut Minimum Tax Credit

Enter the amount from the appropriate line of **Form CT-8801**, *Credit for Prior Year's Connecticut Minimum Tax for Individuals, Trusts, and Estates.* If you did not pay Connecticut alternative minimum tax in a prior year or you entered an amount on Line 6 of this form, enter "0."

Line 9 - Connecticut Income Tax

Subtract Line 8 from Line 7 and enter the result.

Line 10 - Connecticut Tax Withheld

This amount must total the Connecticut income taxes withheld as indicated on your copies of W-2, W-2G, Schedule CT K-1, and certain 1099 forms. Enter only Connecticut income tax withheld. Be sure you staple the **copy** of all W-2 forms and any other forms showing Connecticut tax withheld to the front of your return or your claim of amounts withheld will not be allowed.

Line 11 - Estimated Tax Paid

Enter the total of all 2005 estimated income tax payments and any 2004 income tax overpayment credited to 2005. Be sure to include any 2005 estimated income tax payments made in 2006.

Line 12 - Payments Made With Extension Request

If you filed **Form CT-1041 EXT**, *Application for Extension of Time to File Connecticut Income Tax Return for Trusts and Estates*, for 2005, enter the amount you paid with Form CT-1041 EXT.

If this is an amended return, also include the amount paid with the original return.

Line 13 - Total Payments

Add Lines 10, 11, and 12 and enter the total.

Line 14 - Amount Overpaid

If Line 13 is greater than Line 9, subtract Line 9 from Line 13 and enter the result. This is the amount of your overpayment. To properly allocate your overpayment, go to Lines 15 and 18. If Line 13 is less than Line 9, go to Line 19.

Line 15 - Amount of Line 14 to Be Applied to Your 2006 Estimated Tax

Enter the amount of your 2005 overpayment you wish to apply to your 2006 Connecticut estimated income tax. It will be treated as an estimate filed on April 15, 2006, if your return is filed on time or if you filed a timely request for extension and your return is filed within the extension period. For fiscal year filers, it will be treated as an estimate filed on the fifteenth day of the fourth month of the 2006 taxable year.

Your decision to apply this amount to 2006 estimated income tax is irrevocable.

Line 16 - Balance of Overpayment

Subtract Line 15 from Line 14 and enter the result.

Line 17 - For Future Use

Line 18 - Amount to Be Refunded to You

Enter the amount from Line 16. This is the amount of your refund.

Line 19 - Amount of Tax You Owe

If Line 9 is greater than Line 13, subtract Line 13 from Line 9 and enter the result.

Line 20 - Penalty for Late Payment or Filing

If you are making a late payment or filing the return after the due date of the return, see *Interest and Penalties*.

Line 21 - Interest for Late Payment or Filing

If you fail to pay the tax when due, see Interest and Penalties.

Line 22 - Interest on Underpayments of Estimated Tax

If Line 9 minus Line 10 is \$1,000 or more, you may owe interest on estimated income tax you either underpaid or paid late. Form CT-2210, Underpayment of Estimated Income Tax by Individuals, Trusts, and Estates, can help you find

out if you did underestimate and help you calculate the interest.

If you prefer to have DRS calculate the interest, do not file Form CT-2210; leave Line 22 blank and we will bill you. Interest on underpayment of estimated income tax stops accruing on the **earlier** of the day you pay your tax or April 15, 2006.

Line 23 - Amount Due

Add Lines 19 through 22 and enter the total. Pay the amount in full with the return. Make your check or money order payable to: **Commissioner of Revenue Services**. DRS may submit your check to your bank electronically. Write the FEIN and **"2005 Form CT-1041"** on the check or money order in the lower left corner. Do not send cash.

Who Must Sign the Return

The fiduciary or an officer representing the fiduciary must sign and date Form CT-1041 on the back of the return.

Paid Preparer Signature

Anyone the fiduciary pays to prepare the return must sign and date it. Paid preparers must also enter their SSN or Preparer Tax Identification Number (PTIN), their firm's FEIN, and their firm's address and telephone number in the spaces provided.

Mailing the Return

Make a copy of this return for the records of the trust or estate. Attach copies of any required schedules and forms to this return. Do **not** attach copies of the federal income tax return or federal schedules. Use the envelope provided when mailing the return.

Credit for Income Taxes Paid to Qualifying Jurisdictions

Resident estates, full-year resident trusts, and part-year resident trusts use the worksheet on Page 17 to calculate a credit against the Connecticut income tax liability for income taxes paid for the taxable year to another state or a political subdivision of that state or to the District of Columbia. Credit may only be claimed if the income on which taxes were paid was derived from or connected with sources within the qualifying jurisdiction. For part-year resident trusts, the credit is allowed only for that portion of the taxable year in which a taxpayer was a Connecticut resident trust.

No credit is allowed for any of the following:

- Income tax payments made to a qualifying jurisdiction on income not included in Connecticut taxable income;
- Income tax paid to a jurisdiction that is not a qualifying jurisdiction, including a foreign country or its provinces (for example, Canada and Canadian provinces);
- Alternative minimum tax paid to a qualifying jurisdiction;

- Income tax paid to a qualifying jurisdiction if the fiduciary claimed credit on that other jurisdiction's income tax return for income taxes paid to Connecticut; or
- Penalties or interest on income taxes the fiduciary paid to a qualifying jurisdiction.

The allowed credit must be separately computed for each qualifying jurisdiction. Use separate columns for each jurisdiction for which you are claiming a credit. If you need more than two columns, you should create an identical worksheet. Attach a copy of all income tax returns filed with qualifying jurisdictions to the back of your Form CT-1041 or the credit will be disallowed.

If you are claiming credit for income taxes paid to another state **and** to one of its political subdivisions, follow these rules to determine your credit:

- A. If the **same amount** of income is taxed by both the city and state:
 - 1. Use only **one** column of the worksheet to calculate your credit;
 - 2. Enter the same income taxed by both the city and state on Line 2 on the worksheet; **and**
 - 3. Combine the amounts of tax paid to the city and the state on that income and enter the total on Line 6.
- B. If the **amounts** of income taxed by both the city and state **are not the same**:
 - 1. Use two columns on the worksheet;
 - 2. Enter only the income taxed by both jurisdictions on Line 2 in the first column; **and**
 - 3. Enter the excess income taxed by only one of the jurisdictions in the next column.

The credit claimed cannot exceed the amount of tax due to Connecticut on that portion of income taxed in another jurisdiction.

Worksheet Instructions

Line 1 - Connecticut Taxable Income of Fiduciary

Resident Trust or Estate

Enter:

- 1. The Connecticut taxable income of the fiduciary from Form CT-1041, Line 1; and
- 2. Any net loss derived from or connected with sources in one or more qualifying jurisdictions where you were subject to income taxation (whether or not income tax was actually paid to the jurisdictions).

Example: Taxpayer B, a resident trust, has taxable income of \$70,000, which includes income of \$15,000 from business activities conducted in Massachusetts and a net loss of \$15,000 from a business conducted in Rhode Island. The fiduciary of this trust must add the \$15,000 net loss to the \$70,000 and enter \$85,000 on Line 1.

Part-Year Resident Trust

Enter the amount from Schedule CT-1041FA, Part 1, Line 9, with the following exceptions:

- 1. Add to the amount from Schedule CT-1041FA, Part 1, Line 9, any **net** loss derived from or connected with sources in one or more qualifying jurisdiction(s) where you were subject to income taxation whether or not income tax was actually paid to the jurisdiction(s).
- 2. For the period the trust is a Connecticut resident trust, add back any item of loss or deduction and subtract any item of income or gain that is an item of special accrual.

Enter the modified amount on Line 1 of the worksheet.

Example: Taxpayer L, a part-year resident trust, has taxable income from its residency period of \$60,000, which includes income of \$15,000 from business activities conducted in Massachusetts and a net loss of \$20,000 from a business conducted in Rhode Island. The fiduciary of this trust must add the \$20,000 net loss to the \$60,000 and enter \$80,000 on Line 1.

Line 2 - Non-Connecticut Income

Resident Trust or Estate

Enter the total non-Connecticut income included on Line 1 and reported on another jurisdiction's income tax return.

Part-Year Resident Trust

Enter the total non-Connecticut income for the period of Connecticut residency included on Line 1 and reported on another jurisdiction's income tax return.

For the period the trust is a Connecticut resident trust, add back any item of loss or deduction and subtract any item of income or gain that is an item of special accrual.

Line 3

Resident and Part-Year Resident Trust

Divide Line 2 by Line 1. The result cannot exceed 1.0000. Round to four decimal places.

Line 4 - Connecticut Income Tax Liability

Resident Trust or Estate

Enter the Connecticut tax liability as shown on Form CT-1041, Line 2.

Part-Year Resident Trust

Enter the allocated Connecticut income tax liability as shown on Schedule CT-1041FA, Line 12. To determine the Connecticut income tax liability of a part-year resident trust, the tax applies to the income derived from or connected with sources within this state. The income derived from or connected with sources within this state for a part-year resident trust is the sum of the trust's Connecticut taxable income during the residency

Worksheet for Credit for Income Taxes Paid to Qualifying Jurisdictions

Resident estates and full or part-year resident trusts only.

	Column A	Column B
1. Connecticut taxable income of fiduciary 1.		
Enter name of each qualifying jurisdiction.		
2. Non-Connecticut income included on Line 1 above 2.		
3. Divide Line 2 by Line 1 (may not exceed 1.0000) 3.	•	•
4. Connecticut tax liability		
5. Multiply Line 3 by Line 45.		
6. Income tax paid to a qualifying jurisdiction		
7. Enter the lesser of Line 5 or Line 6		
8. Total Credit (Add the amount on Line 7 for each column.)		.00

portion of the taxable year **and** the trust's income derived from or connected with sources within Connecticut during the nonresidency portion of the taxable year.

Line 5

Multiply Line 3 by Line 4 and enter the result.

Line 6 - Income Tax Paid to Qualifying Jurisdictions

Resident Trust or Estate

Enter the total amount of income tax paid to a qualifying jurisdiction for the taxable year.

Income tax paid means the lesser of the tax liability to that jurisdiction or the tax the trust or estate paid to that jurisdiction as reported on a return filed with that jurisdiction excluding any penalty or interest. Do not report taxes withheld for the qualifying jurisdiction.

Part-Year Resident Trust

Enter the total amount of income tax paid to a qualifying jurisdiction for the period of Connecticut residency only.

If the tax the trust paid to that jurisdiction was also based on income earned during the nonresidency period, prorate the amount of tax for which you are claiming credit. The proration is based upon the relationship that the income earned in that jurisdiction during the period of Connecticut residency bears to the total amount of income the trust earned in that jurisdiction in the taxable year.

Example: Taxpayer H, a part-year resident trust, conducted business in Rhode Island all year and paid \$1,200 in Rhode Island tax in 2005. The trust's total Rhode Island income for 2005 was \$20,000 of which \$15,000 was earned while the

trust was a Connecticut resident trust. The income tax paid to Rhode Island during the Connecticut residency period is:

$$\frac{515,000}{520,000}$$
 X $$1,200 = 900

The fiduciary of this trust should enter \$900 on Line 6.

Income tax paid means the lesser of the trust's tax liability to the qualifying jurisdiction or the tax the trust paid to that jurisdiction as reported on a return filed with that jurisdiction excluding any penalty or interest. Do not report taxes withheld for the qualifying jurisdiction.

Line 7

Enter the lesser of Line 5 or Line 6.

Line 8 - Total Credit for Income Taxes Paid to Qualifying Jurisdictions

Add the amounts from Line 7A, Line 7B, and Line 7 of any additional worksheets. The amount on Line 8 cannot exceed the amount on Line 5. Enter the total here and on Form CT-1041, Line 4.

Attach a copy of the income tax return filed with each qualifying jurisdiction to your Connecticut income tax return or the credit will be disallowed.

Connecticut Fiduciary Adjustment

Use *Schedule A* to compute the Connecticut fiduciary adjustment, which is then allocated among the trust or estate and its beneficiaries in Schedule CT-1041B, Part 1. The fiduciary adjustment is the net amount of the additions and subtractions enumerated on *Schedule A*, which relate to items of income, gain, loss, or deduction of the trust or estate.

Amount Paid or Set Aside for Charitable Purposes

When calculating the fiduciary adjustment on *Schedule A*, do not include the modifications for any amount paid or set aside for a charitable purpose during the taxable year. (See instructions for federal Form 1041-A, U.S. Information Return Trust Accumulation of Charitable Amounts, and federal Form 5227, Split-Interest Trust Information Return, for information on charitable deductions.)

Member of a Pass-Through Entity

If the trust or estate has income as a member of a pass-through entity, any additions or subtractions that apply to the income should be included on *Schedule A*. You may obtain the trust's or estate's share of the entity's items from Schedule CT K-1, *Member's Share of Certain Connecticut Items*.

Beneficiary of Another Trust or Estate

If the trust or estate is a beneficiary of another trust or estate, you may generally obtain the share of the fiduciary adjustment of the other trust or estate to be included on *Schedule A* from its fiduciary.

The trust or estate must make the additions and subtractions for its taxable year within which the taxable year of any S corporation, partnership, or trust or estate of which it is a shareholder, partner, or beneficiary, respectively, ends.

Entering Additions and Subtractions

Enter on Line 11 any expense related to the amounts entered on *Schedule A*, Lines 1 through 4, to the extent deductible in determining federal taxable income prior to the deductions related to distributions to beneficiaries. Do not net the expenses against the amounts entered on Lines 1 through 4.

Enter on Line 5 any expense related to the amounts entered on *Schedule A*, Lines 7 through 10, to the extent deductible in determining federal taxable income prior to the deductions related to distributions to beneficiaries. Do not net the expenses against the amounts entered on Lines 7 through 10.

Example: To the extent deductible in determining federal taxable income prior to the deductions relating to distributions to beneficiaries, interest expenses on indebtedness incurred to purchase:

- 1. State and local government bonds, the interest from which is subject to Connecticut income tax but exempt from federal income tax, is entered on Line 11 (and not netted against the amount entered on Line 1).
- 2. U.S. government bonds, the interest from which is subject to federal income tax but exempt from Connecticut income tax, is entered on Line 5 (and not netted against the amount entered on Line 7).

Instructions for Schedule A

See **Policy Statement 2005(2)**, *Connecticut Income Tax on Bonds or Obligations Issued by the United States Government, by State Governments, or Municipalities,* to determine if you are required to make an adjustment.

Additions to Federal Taxable Income

Enter all amounts as positive numbers.

Line 1 - Interest on State and Local Government Obligations Other Than Connecticut

Enter the total amount of interest income derived from state and municipal government obligations, other than obligations of the State of Connecticut or its municipalities, which is not taxed for federal income tax purposes. Do not enter interest income derived from government obligations of Puerto Rico, Guam, American Samoa, or U.S. Virgin Islands.

Line 2 - Exempt-Interest Dividends Received From a Mutual Fund Derived From State or Municipal Government Obligations Other Than Connecticut

Enter the total amount of exempt-interest dividends received from a mutual fund derived from state and municipal

government obligations other than obligations of the State of Connecticut or its municipalities. If the exempt-interest dividends are derived from obligations of Connecticut or other states, enter only the percentage derived from non-Connecticut obligations. Do not enter exempt-interest dividends derived from government obligations of Puerto Rico, Guam, American Samoa, or U.S. Virgin Islands.

Example: A fund invests in obligations of many states, including Connecticut. Assuming that 20% of the distribution is from Connecticut obligations, the remaining 80% would be added back on Line 2.

Line 3 - Loss on Sale of Connecticut State and Local Government Bonds

Enter the total amount of losses from the sale or exchange of notes, bonds, or other obligations of the State of Connecticut or its municipalities.

Line 4 - Connecticut Income Tax Payments Deducted in Determining Federal Taxable Income

Add back any Connecticut income tax paid or accrued to the extent deductible in determining federal taxable income prior to deductions relating to distributions to beneficiaries.

Line 5 - Other

Use Line 5 to add back any:

- 1. Expenses paid or incurred for the production (including management, conservation, and maintenance of property held for the production) or collection of income exempt from Connecticut income tax to the extent deductible in determining federal taxable income prior to deductions relating to distributions to beneficiaries;
- 2. Amortizable bond premium on bonds producing interest income exempt from Connecticut income tax to the extent deductible in determining federal taxable income prior to deductions relating to distributions to beneficiaries;
- 3. Interest or dividend income on obligations or securities of any authority, commission, or instrumentality of the United States which federal law exempts from federal income tax but does not exempt from state income taxes; or
- 4. Interest expenses on indebtedness incurred or continued to purchase or carry obligations or securities, the income from which is exempt from Connecticut income tax, to the extent deductible in determining federal taxable income prior to deductions relating to distributions to beneficiaries.

Line 6 - Total Additions

Add Lines 1 through 5.

Subtractions to Federal Taxable Income

Enter all amounts as positive numbers.

Line 7 - Interest on U.S. Government Obligations

Enter the total of any interest income (to the extent includable in federal taxable income) derived from U.S. government obligations which federal law prohibits states from taxing (for example, U.S. government bonds such as Savings Bonds Series EE and Series HH or U.S. Treasury bills and notes).

Do not enter the amount of interest earned on Federal National Mortgage Association (Fannie Mae) bonds, Government National Mortgage Association (Ginnie Mae) bonds, and Federal Home Loan Mortgage Corporation (Freddie Mac) securities. Federal law does not prohibit states from taxing interest income derived from these obligations and this interest income is taxable for Connecticut income tax purposes. Do not enter the amount of interest paid to you on any federal income tax refund.

Line 8 - Exempt Dividends From Certain Mutual Funds Derived From U.S. Government Obligations

Enter the total amount of exempt dividends received from a qualifying mutual fund derived from U.S. government obligations. A mutual fund is a qualifying fund if, **at the close of each quarter of its taxable year**, at least 50% of the value of its assets consists of U.S. government obligations. The percentage of dividends that are exempt dividends should be reported to you by the mutual fund. (See Line 7 instructions above.)

Line 9 - Gain on Sale of Connecticut State and Local Government Bonds

Enter the total amount of all gains from the sale or exchange of notes, bonds, or other obligations of the State of Connecticut or its municipalities.

Line 10 - Refunds of Connecticut Income Tax

Enter the amount of taxable refunds of Connecticut income tax reported on federal Form 1041, Line 8.

Line 11 - Other

To the extent not deductible in determining federal taxable income prior to deductions relating to distributions to beneficiaries, use Line 11 to subtract:

- Any interest paid on indebtedness incurred to acquire investments that provide income taxable in Connecticut but not taxable for federal purposes;
- Expenses paid or incurred for the production (including management, conservation, and maintenance of property held for production) or collection of income taxable in Connecticut but exempt from federal income tax; or
- Any amortizable bond premium on bonds that provide interest income taxable in Connecticut but exempt from federal income tax.

Do **not** use Line 11 to subtract income subject to tax in another jurisdiction. See *Worksheet for Credit for Income Taxes Paid to Qualifying Jurisdictions,* Line 4.

Line 12 - Total Subtractions

Add Lines 7 through 11.

Line 13 - Connecticut Fiduciary Adjustment

Subtract Line 12 from Line 6. Enter here and on Schedule CT-1041B, Part 1, Line f, Column 5. This amount may be positive or negative.

If you have a Connecticut fiduciary adjustment, complete Schedule CT-1041B, Part 1, to calculate the fiduciary's and each beneficiary's share of the Connecticut fiduciary adjustment.

Schedule CT-1041B, Part 2, should only be completed by full-year resident or part-year resident inter vivos trusts with any nonresident noncontingent beneficiaries to calculate the percentage of resident noncontingent beneficiaries. The status of the beneficiaries is determined as of year end.

Form CT-1041, Questions A, B, and C

The fiduciary **must** complete Form CT-1041, Questions A, B, and C. All inter vivos trusts claiming a resident noncontingent beneficiary percentage on Schedule CT-1041B, Part 2, **must** complete Form 1041, Question A, or this percentage could be disallowed.

Part 1 - Shares of Connecticut Fiduciary Adjustment

Part 1 shows the distribution of the Connecticut fiduciary adjustment among the beneficiaries and the fiduciary of the trust or estate. The shares of the beneficiaries and of the fiduciary in the Connecticut fiduciary adjustment, *Schedule A*, Line 13, are in proportion to their respective shares of federal distributable net income of the trust or estate.

Report on Part 1 the names and addresses of all beneficiaries, both resident and nonresident, to whom income is distributable, whether or not the income is taxable to the nonresident beneficiaries. **Complete this section even if there is no distribution to the beneficiaries.**

Columns 1 and 2

Enter the name, address, and identifying number of each beneficiary of the trust or estate. If the mailing address differs from the home address, give both. If a beneficiary is a nonresident, check the appropriate box to the right of the beneficiary's name. If there are more than four beneficiaries, attach a schedule identical to Part 1 for the additional beneficiaries.

Column 3

Enter the respective share of federal distributable net income of each beneficiary and of the fiduciary on the appropriate lines. Entries must be made for all resident and nonresident beneficiaries.

If the distributable net income of a trust or estate for the taxable year is zero or less than zero, each beneficiary's share in the Connecticut fiduciary adjustment is in proportion to that beneficiary's share of the income of the trust or estate for the taxable year and any other amounts properly paid or credited or required to be distributed during the taxable year. Any balance of the fiduciary adjustment not allocable to any beneficiary is allocated to the trust or estate.

Column 4

Determine the percentage interest of each beneficiary and of the fiduciary in federal distributable net income of the trust or estate based upon amounts in Column 3. Enter that percentage on the appropriate line of Column 4.

Column 5

Enter the amount of the Connecticut fiduciary adjustment (from *Schedule A*, Line 13) as the total on Line f, Column 5. The share of each beneficiary and of the fiduciary in the total amount is determined by multiplying the total fiduciary adjustment by the Column 4 percentage.

If the trust or estate has no federal distributable net income, each beneficiary's share in the fiduciary adjustment must be in proportion to his or her share of the trust or estate income for the taxable year under local law or the governing instrument, which is required to be distributed currently, and any amounts of the income distributed during the year. Any balance of the fiduciary adjustment not allocable to beneficiaries must be allocated to the trust or estate. If the shares in the Connecticut fiduciary adjustment are apportioned in accordance with this paragraph, show the apportionment in a schedule attached to the return.

The fiduciary must provide each beneficiary with a schedule of modifications to include on *Schedule 1* of his or her Form CT-1040 or Form CT-1040NR/PY.

Part 2 - Percentage of Resident Noncontingent Beneficiaries

Complete Part 2 to calculate the resident noncontingent beneficiary percentage of a full-year resident or part-year resident inter vivos trust with nonresident noncontingent beneficiaries. These trusts are taxed on income derived from or connected with sources within Connecticut and all other income earned during the period of residency multiplied by the resident noncontingent beneficiary percentage. The percentage is a fraction. The numerator is the total number of resident noncontingent beneficiaries and the denominator is the sum of both resident noncontingent and nonresident noncontingent beneficiaries. An example follows the line instructions. (For an explanation of inter vivos trust and noncontingent beneficiary, see *Definitions*.)

Line 1

Enter the number of resident noncontingent beneficiaries, if any.

Line 2

Enter the number of nonresident noncontingent beneficiaries.

Line 3

Add Line 1 and Line 2.

Line 4

Divide Line 1 by Line 3 and enter the result as a decimal. Round to four decimal places.

If the trust is a full-year resident inter vivos trust, enter this decimal on Schedule CT-1041C, Line 11.

If the trust is a part-year resident inter vivos trust, enter this decimal on Schedule CT-1041FA, Part 1, Line 5.

Example: Mr. Jones, a Connecticut resident, established an irrevocable trust in 2002 for the benefit of his three grandchildren, beneficiaries A, B, and C. Since the trust consists of property transferred from a Connecticut resident, the trust is considered a resident trust. Because the trust was not created by the will of the decedent, the trust is an inter vivos trust. The trust agreement permits the trustee to distribute income or corpus (or both) to all three beneficiaries during the year. This makes all three beneficiaries noncontingent beneficiaries. Beneficiaries A and B are Connecticut residents, but beneficiary C is a Vermont resident. Since there are one or more nonresident noncontingent beneficiaries, the fiduciary of this trust must complete Schedule CT-1041B, Part 2, as follows:

1.	1. Indicate the number of resident noncontingent beneficiaries, if any.	
2.	Indicate the number of nonresident noncontingent beneficiaries.	1
3.	Add Lines 1 and 2.	3
4.	Divide Line 1 by Line 3 and enter decimal to four places.	0.6667
-		1 \.

The decimal on Line 4 (rounded to four decimal places) is entered on Schedule CT-1041C, Line 11.

If the trust in the example is a part-year resident trust, the amount on Line 4 is entered on Schedule CT-1041FA, Part 1, Line 5.

Instructions for Schedule CT-1041C

Verify line references from federal Form 1041 at the time you complete this schedule. See the note on the cover.

Resident estates or full-year resident trusts must complete this schedule to calculate Connecticut taxable income.

Resident Trust or Estate With or Without Nonresident Beneficiaries

Each **resident estate** or **full-year resident trust**, except for Quick-Filers, must select the applicable box pertaining to the status of its beneficiaries. Inter vivos trusts with nonresident noncontingent beneficiaries calculate Connecticut taxable income differently than other trusts. (See *Connecticut Taxable Income for Certain Inter Vivos Trusts.*)

Type of Trust or Estate

Line 1

Resident trust or estate without nonresident beneficiaries, check the box and proceed to Line 4. Skip Lines 7 through 13.

Line 2

Resident estate or a resident testamentary trust with one or more nonresident beneficiaries or an inter vivos trust with nonresident contingent beneficiaries but without nonresident noncontingent beneficiaries, check the box and complete Schedule CT-1041FA, Parts 3 and 2; proceed to Line 4. Skip Lines 7 through 13.

Line 3

Resident inter vivos trust with one or more nonresident noncontingent beneficiaries, check the box and complete Schedule CT-1041FA, Parts 3 and 2; proceed to Line 4. Complete Lines 7 through 14.

Line 4 - Federal Taxable Income of Fiduciary

Enter the amount of federal taxable income of the fiduciary from federal Form 1041, Line 22.

Line 5 - Fiduciary's Share of Connecticut Fiduciary Adjustment

Enter the fiduciary's share of the Connecticut fiduciary adjustment from Schedule CT-1041B, Part 1, Line e, Column 5. This may be a positive or negative number.

Line 6 - Connecticut Gross Taxable Income of Fiduciary as Modified

Add Line 4 and Line 5.

Full-year resident inter vivos trusts with one or more nonresident noncontingent beneficiaries, complete Lines 7 through 14; all others go to Line 14.

Line 7 - Fiduciary's Share of Income From Connecticut Sources

Enter the fiduciary's share of income derived from or connected with sources within Connecticut from Schedule CT-1041FA, Part 2, Line e, Column 3.

Line 8a

Enter the amount from Schedule CT-1041FA, Part 3, Line 4, Column B.

Line 8b

Enter the amount from Schedule CT-1041FA, Part 3, Line 18, Column B.

Line 8c

Subtract Line 8b from Line 8a.

Line 9 - Income From Connecticut Sources of Fiduciary as Modified

Add Line 7 and Line 8c.

Line 10 - Connecticut Taxable Income of Fiduciary From Non-Connecticut Sources as Modified

Subtract Line 9 from Line 6.

Line 11 - Percentage of Resident Noncontingent Beneficiaries

Enter the decimal, rounded to four places, from Schedule CT-1041B, Part 2, Line 4.

Line 12 - Connecticut Taxable Portion of Non-Connecticut Source Income of Fiduciary

Multiply Line 10 by Line 11.

Line 13 - Connecticut Taxable Income of Fiduciary of a Resident Inter Vivos Trust With One or More Nonresident Noncontingent Beneficiaries

Add Line 9 and Line 12.

Line 14 - Connecticut Taxable Income of Fiduciary

If the taxpayer is a resident inter vivos trust with one or more nonresident noncontingent beneficiaries, enter the amount from Line 13. Otherwise, enter the amount from Line 6.

The amount on Line 14 must also be entered on Form CT-1041, Line 1.

Instructions for Schedule CT-1041FA

Verify line references from federal Form 1041. See note on cover.

Schedule CT-1041FA must be completed and attached to **Form CT-1041** filed for a:

- 1. Nonresident trust or estate having income derived from or connected with sources within Connecticut;
- 2. Part-year resident trust;
- 3. Resident trust or estate with a nonresident beneficiary; or
- 4. Resident inter vivos trust with one or more nonresident noncontingent beneficiaries.

Refer to the front page of Schedule CT-1041FA to determine which parts must be completed and in what order.

Part 1 - Computation of Connecticut Tax of a Nonresident Estate or Trust and Part-Year Resident Trust

Line 1 - Federal Taxable Income of Fiduciary

Enter the federal taxable income of the fiduciary as reported on federal Form 1041, Line 22.

Line 2 - Fiduciary's Share of Connecticut Fiduciary Adjustment

Enter the amount from Schedule CT-1041B, Part 1, Line e, Column 5. This may be a positive or negative number.

Line 3 - Gross Taxable Income of Fiduciary as Modified

Add Line 1 and Line 2.

Line 4 - Connecticut Taxable Income of Fiduciary From Connecticut Sources

Part-year resident inter vivos trusts with nonresident noncontingent beneficiaries, complete Lines a through i. All others, enter Subtotal from Line c on Schedule CT-1041FA, Part 1, Line 4, and go to Line 9 of Schedule CT-1041FA.

The amount entered on Line c includes the fiduciary's share of distributable net income and certain gains derived from or connected with Connecticut sources for the residency and nonresidency portions of the taxable year. The share for the residency portion of the taxable year may include income not from Connecticut sources. If so, complete Lines d through i to determine the amount to be subtracted from the amount entered on Line c.

To determine the Connecticut taxable income of the fiduciary from Connecticut sources, complete the worksheet below:

_			
Schedule CT-1041FA - Line 4 Worksheet			
a.	Fiduciary's share of income from Connecticut sources from Schedule CT-1041FA, Part 2, Line e, Column 3.		
b.	Subtract the amount on Schedule CT-1041FA, Part 3, Line 18, Column B, from the amount on Part 3, Line 4, Column B. Enter result here.		
C.	Subtotal (Add Line a and Line b.)		.00
d.	Enter the portion of the amount on Schedule CT-1041FA, Part 3, Line 24, Column B, that was non-Connecticut source income during the residency portion of the taxable year.		
e.	Enter the percentage from Schedule CT-1041B, Part 1, Line e, Column 4.		
f.	Multiply Line d by Line e.		.00
g.	Enter the portion of Line b that was non-Connecticut source income during the residency portion of taxable year.		
h.	Subtotal (Add Line f and Line g.)		
i.	Total (Subtract Line h from Line c and enter the result here and on Schedule CT-1041FA, Part 1, Line 4.)		.00

Complete Lines 5 through 8 only for part-year resident inter vivos trusts with nonresident noncontingent beneficiaries.

Line 5 - Percentage of Resident Noncontingent Beneficiaries

Enter the decimal (rounded to four places) from Schedule CT-1041B, Part 2, Line 4.

Line 6 - Connecticut Taxable Income of Fiduciary From Non-Connecticut Sources During the Residency Portion of the Taxable Year as Modified

Enter the amount from Schedule CT-1041FA - Line 4 *Worksheet*, Line h above.

Line 7 - Connecticut Taxable Portion of Non-Connecticut Source Income of Fiduciary

Multiply Line 6 by Line 5 and enter the result.

Line 8 - Connecticut Taxable Income of Fiduciary of a Part-Year Resident Inter Vivos Trust With Nonresident Noncontingent Beneficiaries

Add Line 4 and Line 7.

Line 9

For a part-year resident inter vivos trust with nonresident noncontingent beneficiaries, enter the amount from Line 8. Otherwise, enter the greater of Line 3 or Line 4.

Line 10 - Connecticut Income Tax

Multiply Line 9 by 5% (.05) and enter the result. If Line 9 is less than zero, enter "0."

Line 11

Part-year resident inter vivos trusts with one or more nonresident noncontingent beneficiaries:

- If Line 9 is greater than zero, enter 1.0000.
- If Line 9 is less than or equal to zero, enter "0."

All others:

- If Line 4 is greater than zero and Line 4 is greater than or equal to Line 3, enter 1.0000.
- If Line 4 is greater than zero and less than Line 3, divide Line 4 by Line 3 and enter the result as a decimal. Round to four decimal places.
- If Line 4 is less than or equal to zero, enter "0."

Line 12 - Allocated Connecticut Tax

Multiply Line 10 by Line 11. Enter the result here and on Form CT-1041, Line 3.

Part 2 - Fiduciary's and Beneficiary's Share of Income From Connecticut Sources

The federal distributable net income derived from or connected with sources within Connecticut (Part 3, Line 24, Column B) is allocated in Part 2 to the trust or estate (fiduciary) and its beneficiaries in proportion to their respective shares in the federal distributable net income of the trust or estate. Do not complete Part 2 if Part 3, Line 24, Column B is zero.

Columns 1 and 2

Using Schedule CT-1041B, Part 1, Columns 3 and 4, enter the respective amount and percentage of federal distributable net income of each beneficiary and of the fiduciary on the appropriate lines of Columns 1 and 2. List beneficiaries in the same order as used on Schedule CT-1041B, Part 1, Column 1. The entries on Schedule CT-1041B, Part 1, Columns 3 and 4, and Schedule CT-1041FA, Part 2, Columns 1 and 2, are identical.

For resident beneficiaries, their entire distributable share of trust or estate income, not just the portion derived from or connected with Connecticut sources, is included in their Connecticut adjusted gross income.

Column 3

Enter on the Total Line of Column 3, the amount entered on Part 3, Line 24, Column B.

Determine the share of each nonresident beneficiary or of the fiduciary of a nonresident estate or trust or part-year resident trust in the total amount by multiplying the total in Column 3 by the percent in Column 2. For part-year resident trusts, the amounts in Column 3 for nonresident beneficiaries should not include amounts received during the residency portion of the taxable year not derived from or connected with sources within Connecticut.

The fiduciary must provide each nonresident beneficiary with a schedule of income derived from or connected with sources within Connecticut to include on his or her Form CT-1040NR/PY, Schedule CT-SI.

Part 3 - Details of Federal Distributable Net Income and Amounts of Income Derived From or Connected With Sources Within Connecticut

Enter in Column A the amount reported on federal Form 1041 as modified for the applicable items reported on *Schedule A*. For information on federal amounts which may be modified, such as the gain or loss on the sale of Connecticut state and local government bonds, see *Instructions for Schedule A*. Enter in Column B the portion of each amount in Column A that is income or deductions derived from or connected with sources within Connecticut.

Passive Activity Loss Limitations

In completing Column B, recompute any deduction for passive activity losses to determine the amounts that would be allowed if the federal taxable income took into account only items of income, gain, loss, or deduction of income derived from or connected with sources within Connecticut.

Part-Year Resident Trusts Only

For a part-year resident trust, include in Column B all income during the residency portion of the taxable year and all income derived from or connected with sources within Connecticut during the nonresidency portion of the taxable year. If the trust was a part-year resident trust, include in Column B all items of special accruals. See *Special Accruals*.

Do not include in Column B any capital loss carried over from taxable years prior to 1991.

Part-year resident inter vivos trusts with one or more nonresident noncontingent beneficiaries should create a worksheet for Schedule CT-1041FA, Part 3, Column B. This worksheet should indicate the amount from Column B attributable to non-Connecticut source income during the residency portion of the taxable year. Use this determination to complete the worksheet for Schedule CT-1041FA, Part 1, Line 4.

Line 1 and Line 2 - Interest Income and Dividends

Report on Line 1 and Line 2, Column B, income from interest and dividends included in Column A from a trade or business carried on in Connecticut. Also include amounts which relate to items of income, gain, loss, or deduction of the trust or estate derived from or connected with sources within Connecticut. Include in Column A, and if applicable Column B, interest on state and local obligations other than Connecticut and exempt-interest dividends on state and local obligations other than Connecticut.

However, do not include in Column A or Column B any income exempt from state taxes under the laws of the United States or of Connecticut, such as interest on U.S. government bonds or dividends from qualifying mutual funds derived from U.S. government obligations. A mutual fund is a qualifying fund if at the close of each quarter of its taxable year at least 50% of the value of its assets consists of U.S. government obligations.

Line 3 - Business Income (or Loss)

Enter in Column B the net income (or loss) from a trade or business carried on in Connecticut by the trust or estate. If business is carried on both within and outside of Connecticut and the Connecticut income can be adequately determined from the books and records of the business, enter on Line 3, Column B, the net income (or loss) from business carried on in Connecticut. If the Connecticut income cannot be adequately determined from the books and records of the business, refer to Form CT-1040NR/PY, Schedule CT-1040BA, for instructions on how to determine the portion related to the Connecticut business operations.

Line 4 - Capital Gain (or Loss)

Enter in Column B the amount of capital gain (or loss) from income derived from or connected with sources within Connecticut.

Part-Year Residents and Nonresidents

Do not include in Column B a capital loss carried over from taxable years prior to 1991. (See Conn. Agencies Regs. §12-711(b)-6)

Line 5 - Rents, Royalties, Pass-Through Entities (Partnerships, S Corporations), and Other Trusts and Estates

Include in Column B net rents and royalties from:

- 1. Real property situated in Connecticut whether or not used in or connected with a business;
- 2. Tangible personal property not used in or connected with a business if the property has an actual location in Connecticut; **and**
- 3. Tangible and intangible personal property used in or connected with a trade or business carried on in Connecticut by the trust or estate.

If the estate or trust received a federal Schedule K-1 and a Schedule CT K-1 from a partnership, S corporation, or other pass-through entity, use the corresponding lines on Form CT-1041FA to report the income from the pass-through entity (for example, interest, dividends, capital gains).

Line 6 - Farm Income (or Loss)

Enter in Column B the net income (or loss) from farming carried on in Connecticut by the trust or estate. If farming is carried on both within and outside of Connecticut and the Connecticut income can be adequately determined from the books and records of the farm, enter on Line 6, Column B, the net income (or loss) from farming carried on in Connecticut. If the Connecticut income cannot be adequately determined from the books and records of the farm, refer to Form CT-1040NR/PY, Schedule CT-1040BA, for instructions on how to determine the portion related to the Connecticut business operations.

Line 7 - Ordinary Gain (or Loss)

Enter in Column B the amount of any ordinary gain (or loss) from federal Form 4797 derived from or connected with sources within Connecticut.

Line 8 - Other Income

Enter in Column B any income derived from or connected with sources within Connecticut not reportable elsewhere in Part 3.

Part-Year Residents and Nonresidents

Do not include in Column B any net operating loss carried over from taxable years prior to 1991.

Line 9

Add Lines 1 through 8.

Lines 10 through 14

Enter in Column B only that portion of each item of deduction reported in Column A that relates to income derived from or connected with sources within Connecticut (as reported in Column B on Lines 1 through 8).

Line 15

Enter on Line 15, Column A, the deduction allowed to trusts and estates under I.R.C. §642(b). Use the following calculation to determine the amount of the §642 deduction to be reported on Line 15, Column B:

Line 15,	Part 3, Line 9, Column B Line 15,
Column B	Part 3, Line 9, Column A ^X Column A

Line 16

Add Lines 10 through 15.

Line 17 - Adjusted Total Income (or Loss)

Subtract Line 16 from Line 9 and enter the result.

For Lines 18 through 24, enter in Column B only that portion of Column A that relates to Connecticut sources.

Line 18

Enter on Line 18, Column A, the amount from federal Form 1041, Schedule D, Line 15(1).

Line 19

Enter on Line 19, Column A, the amount from federal Form 1041, Schedule A, Line 1 (long term and short term capital gain portion only).

Line 20

Enter on Line 20, Column A, the amount from federal Form 1041, Schedule A, Line 4.

Line 21

If the amount on Line 4 of this schedule is a loss, enter that amount on Line 21, Column A (as a positive figure). Otherwise, enter "0."

Line 22

Add Lines 17 through 21.

Line 23

If Line 4 above is a gain, enter that amount. Otherwise, enter "0."

Line 24 - Distributable Net Income

Subtract Line 23 from Line 22 and enter the result. Enter the amount from Part 3, Line 24, Column B, on Part 2, Total Line, Column 3.

Amended Return

Use **Form CT-1041** to amend a previously-filed Connecticut income tax return for trusts and estates. Check the *Amended Return* box on the front of Form CT-1041. Enter the amount paid with the original return on Line 12. If an amended Form CT-1041 is filed to have an overpayment of Connecticut income tax refunded or credited, it must be filed before the Connecticut statute of limitations expires. Generally, the Connecticut statute of limitations for refunding or crediting any Connecticut income tax overpayment expires three years after the due date of the return, but if a timely request for an extension of time to file a return was filed, the statute of limitations expires three years after the extended due date of the return or three years after the date of filing the return, whichever is earlier. If an amended return is not timely filed, a penalty may be imposed. If additional tax is due, interest will apply. See *Interest and Penalties*.

The following circumstances require the filing of an amended Form CT-1041:

1. The IRS or federal courts change or correct the federal income tax return and the change or correction results in the trust's or estate's Connecticut income tax being overpaid or underpaid.	File no later than 90 days after the final determination. If the fiduciary files an amended Form CT-1041 no later than 90 days after the final determination, any Connecticut income tax overpayment resulting from the final determination will be refunded or credited to the trust or estate even if the Connecticut statute of limitations has otherwise expired.
2. The fiduciary of the trust or estate filed a timely amended federal income tax return and the amendment results in the Connecticut income tax being overpaid or underpaid.	File no later than 90 days after the date you filed a timely amended federal income tax return. If the fiduciary files an amended Form CT-1041 no later than 90 days after the date of filing the timely amended federal income tax return, any Connecticut income tax overpayment resulting from filing the timely amended federal income tax return will be refunded or credited to the trust or estate even if the Connecticut statute of limitations has otherwise expired.
3. The fiduciary claimed a credit for income tax paid to a qualifying jurisdiction on the original income tax return and the tax officials or courts of that qualifying jurisdiction made a change or correction to the income tax return and the change or correction results in the Connecticut income tax being overpaid or underpaid (by increasing or decreasing the amount of the allowable credit).	File no later than 90 days after the final determination. If the fiduciary files an amended Form CT-1041 no later than 90 days after the final determination, any Connecticut income tax overpayment resulting from the final determination will be refunded or credited to the trust or estate even if the Connecticut statute of limitations has otherwise expired.
4. The fiduciary claimed a credit for income tax paid to a qualifying jurisdiction on the original income tax return and the fiduciary filed a timely amended income tax return with that qualifying jurisdiction and the amendment results in the Connecticut income tax being overpaid or underpaid (by increasing or decreasing the amount of the allowable credit).	File no later than 90 days after the date you filed an amended return with the qualifying jurisdiction. If the fiduciary files an amended Form CT-1041 no later than 90 days after the final determination, any Connecticut income tax overpayment resulting from the final determination will be refunded or credited to the trust or estate even if the Connecticut statute of limitations has otherwise expired.
5. None of the above circumstances apply, but the fiduciary made a mistake or omission on the Connecticut income tax return and the mistake or omission results in the Connecticut income tax being overpaid or underpaid.	File no later than three years after the due date of the return , or if you filed a timely request for an extension of time to file, three years after the date of filing the return or three years after the extended due date, whichever is earlier.

Do not file an amended Form CT-1041 to have an overpayment refunded instead of applied to next year's estimated tax. The elections you made on the original return cannot be changed by filing an amended Form CT-1041.

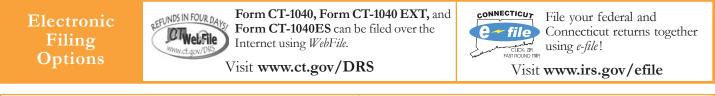
Financial Disability

If you are financially disabled, as defined in I.R.C. §6511(h)(2), the time for having an overpayment of Connecticut income tax refunded or credited to you is

extended for as long as you are financially disabled. You are considered financially disabled if you are unable to manage your own affairs by reason of a medically determinable physical or mental impairment that has lasted or can be expected to last for a continuous period of not less than 12 months. You are not considered financially disabled during any period your spouse or any other person is authorized to act on your behalf in financial matters.


Connecticut Tax Assistance

	For Tax I	nformation	Forms and	Publications	
	DRS Web site				
Internet	www.ct.gov/DRS				
	CONN-TAX		From a touch-tone pho	ne call	
AT 1	1-800-382-9463 (in-state)	or	1-800-382-9463 (in-state)	and select Option 2, or	
Telephone	860-297-5962 (from anyw	vhere)	860-297-4753 (from any	vhere)	
T [*] TY, TDD, and Text Telephone users only may tra- inquiries anytime by calling 860-297-4911.			DRS TaxFax - Call 860-297-5698 from the handset attached to your fax machine and select from the menu.		
Write	Write Department of Revenue Services Taxpayer Services Division 25 Sigourney Street Hartford CT 06106-5032				
Walk-In	Location	Add	Address		
Offices Free personal taxpayer	Bridgeport	10 Middle Street		203-336-7890	
assistance and forms are available by visiting our	Hartford	25 Sigourney Street		860-297-5962	
offices, Monday through Friday, 8:00 a.m. to 5:00 p.m.	Norwich	2 Cliff Street		860-425-4123	
Call CONN-TAX for directions to DRS offices.	Hamden	3074 Whitney Aven	ue, Building #2	203-287-8243	
If you require special accommodations, Waterbury 55 West Main Street, Suite 100		203-805-6789			
please advise the DRS representative.	* All calls are ans	swered at our Custom	t at the local office.		



Federal Tax Information	Statewide Services
For questions about federal taxes, contact the Internal	For information on statewide services and programs, visit
Revenue Service (IRS) at 1-800-829-1040 or visit www.irs.gov	the ConneCT Web site at www.ct.gov
To order federal tax forms, call 1-800-829-3676.	

Department of Revenue Services State of Connecticut 25 Sigourney Street Hartford CT 06106-5032



Form CT-1041 EXT

2005

Application for Extension of Time to File

Connecticut Income Tax Return for Trusts and Estates

Important! Please read instructions on reverse before completing this application.

	Name of Trust or Estate			Federal Employer Identification Number
				··
Taxpayer	Name and Title of Fiduciary			DRS Use Only
талраует				20
(Please Type	Address of Fiduciary	Number and Street	PO Box	Decedent's Social Security Number (For Estates Only)
or Print)				
	City, Town, or Post Office		State	ZIP Code

This is not an extension of time to pay your tax. You must include payment of any tax due or penalty and interest may apply (see instructions). However, if you expect to owe no additional Connecticut income tax for the 2005 taxable year, after taking into account any Connecticut income tax withheld or estimated Connecticut income tax payments you made, or both, and you requested an extension of time to file your 2005 federal income tax return, you are not required to file Form CT-1041 EXT.

I request a six-month extension of time to October 15, 2006, to file my Connecticut Income Tax Return for Trusts and Estates for calendar year 2005, or until_______, _____, for fiscal year ending ▶_______, _____, _____.

I have requested a federal extension on federal Form 7004, Application for 6-Month Extension of Time to File Certain Business Income Tax, Information, and Other Returns, for calendar year 2005 or fiscal year beginning ______, ____, and ending ______, ____, ____, ____, ____, ____, ____, ____, ____, ____, ____, No

If No, the reason for the Connecticut extension is _____

You will be notified only if your extension request is denied.

1.	Total Connecticut income tax liability for 2005 (You may estimate this amount.) An amount must be entered on Line 1. If you do not expect to owe income tax, enter "0." 1		00
2.	Connecticut income tax withheld 2		00
3.	2005 estimated Connecticut income tax payments including any 2004 overpayments credited to 2005 3		00
4.	Add Line 2 and Line 3 4		00
5.	Connecticut income tax balance due (Subtract Line 4 from Line 1.) Pay in full with this form. If Line 4 is greater than Line 1, enter "0."►5	1	00

Make check or money order payable to: **Commissioner of Revenue Services.** The Department of Revenue Services (DRS) may submit your check to your bank electronically.

Write the Federal Employer Identification Number (FEIN) of the trust or estate and "2005 Form CT-1041 EXT" on the check or money order.

Mail to: Department of Revenue Services PO Box 2934 Hartford CT 06104-2934

Declaration: I declare under penalty of law that I have examined this return (including any accompanying schedules and statements) and, to the best of my knowledge and belief, it is true, complete, and correct. I understand the penalty for willfully delivering a false return or document to DRS is a fine of not more than \$5,000, or imprisonment for not more than five years, or both. The declaration of a paid preparer other than the taxpayer is based on all information of which the preparer has any knowledge.

	Signature of Fiduciary or Officer Representing Fiduciary	Date	Telephone Number
Sign Here			()
Keep a copy of this	Paid Preparer's Signature	Date	Preparer's PTIN or SSN
form for	Firm's Name and Address		Federal Employer Identification Number
your records			Telephone Number

Form CT-1041 EXT Instructions

Purpose

Use Form CT-1041 EXT to request a six-month extension to file your Connecticut income tax return for trusts and estates. It is not necessary to include a reason for the Connecticut extension request if you have already filed an extension on federal Form 7004 with the Internal Revenue Service. If federal Form 7004 was not filed, the fiduciary can apply for a six-month extension to file a Connecticut income tax return provided there is reasonable cause for the request.

If you expect to owe no additional Connecticut income tax for the 2005 taxable year, after taking into account any Connecticut income tax withheld or any estimated Connecticut income tax payments you have made (or both), and you have requested an extension of time to file your 2005 federal income tax return, you are not required to file Form CT-1041 EXT.

How to Get an Extension to File

To obtain a Connecticut extension of time to file, the fiduciary **must:**

- 1. Complete Form CT-1041 EXT in its entirety;
- 2. File it on or before the due date of the return; and
- 3. Pay the amount shown on Line 5.

DRS will notify you **only** if your request is denied.

Form CT-1041 EXT **only** extends the **time to file** the Connecticut income tax return. Form CT-1041 EXT **does not** extend the **time** to pay the income tax.

You may qualify for a six-month extension of time to pay your tax. To request this extension, you must file **Form CT-1127**, *Application for Extension of Time for Payment of Income Tax*, with your timely-filed Connecticut income tax return or extension request.

Interest and Penalty

In general, interest and penalty apply to any portion of the tax not paid on or before the original due date of the return. Interest is computed at 1% (.01) per month or fraction of a month on the underpayment of tax from the original due date to the date of payment.

Late Payment Penalty: The penalty for underpayment of tax is 10% (.10) of the tax due.

Late Filing Penalty: If no tax is due, DRS may impose a \$50 penalty for the late filing of any return or report required by law to be filed.

When to File Form CT-1041 EXT

File Form CT-1041 EXT on or before April 15, 2006. If the taxable year is other than the calendar year, file Form CT-1041 EXT on or before the fifteenth day of the fourth month following the close of the taxable year. If the due date falls on a Saturday, Sunday, or legal holiday, the next business day is the due date.

Required Information

The following information must be provided when completing Form CT-1041 EXT:

- 1. Name of the trust or estate;
- 2. FEIN of the trust or estate;
- 3. Name and title of the fiduciary;
- 4. Address of the fiduciary; and
- 5. Decedent's Social Security Number (SSN) for estates only.

Signature

The fiduciary or an officer representing the fiduciary must sign this form.

Paid Preparer Information

Anyone the fiduciary pays to prepare the return must sign and date it. Paid preparers must also enter their SSN or Preparer Tax Identification Number (PTIN), and their firm's FEIN in the spaces provided.

Others Who May Sign

Anyone with a signed Power of Attorney on file may sign on your behalf.

If a fiduciary is unable by reason of illness, absence, or other good cause to sign a request for an extension, any person standing in a close personal or business relationship to the fiduciary (including attorneys, accountants, and enrolled agents) may sign the request on his or her behalf and is considered as a duly authorized agent for this purpose provided the request sets forth the reasons for a signature other than that of the fiduciary and states the relationship existing between the fiduciary and the signer.

Where to File

Make a copy of this form for your records.

Mail to: Department of Revenue Services PO Box 2934 Hartford CT 06104-2934

Form CT-1041ES



2006 Estimated Connecticut Income Tax Payment Coupon for Trusts and Estates

General Instructions

Who Should File This Coupon: Use this coupon if you must make estimated income tax payments for 2006.

Nonresident Trusts and Estates and Part-Year Resident Trusts: Nonresident trusts and estates are subject to Connecticut income tax on their Connecticut source income. Part-year resident trusts are taxed on all income received while a resident trust of Connecticut and on income received from Connecticut sources while a nonresident trust. Connecticut source income includes, but is not limited to, income from a business, profession, occupation, or trade conducted in this state as well as income from the rental or sale of real or tangible property located in Connecticut.

Who Must Make Estimated Payments: In most cases, a payment of estimated income tax is required if your Connecticut income tax (after tax credits) minus Connecticut tax withheld is \$1,000 or more and you expect your Connecticut income tax withheld to be less than your required annual payment.

Your required annual payment is the lesser of:

- 90% of the income tax shown on your 2006 Connecticut income tax return: or
- 100% of the income tax shown on your 2005 Connecticut income tax return if you filed a 2005 Connecticut income tax return that covered a 12-month period.

You do not have to make estimated income tax payments if:

- You were a Connecticut resident in 2005 and you did not file a 2005 income tax return because you had no Connecticut income tax liability; or
- You were a nonresident or part-year resident with Connecticut source income in 2005 and you did not file a 2005 income tax return because you had no Connecticut income tax liability.

If you were a nonresident or part-year resident and you did not have Connecticut source income in 2005, then you must use 90% of the income tax shown on your 2006 Connecticut income tax return as your required annual payment.

Decedents' estates and certain trusts must make estimated Connecticut income tax payments for any taxable year ending two or more years after the date of the decedent's death. See Conn. Gen. Stat. §12-722(n)(2). When to File: Estimated payments for the 2006 taxable year are due April 15, June 15, September 15, 2006, and January 15, 2007. Fiscal year filers should follow federal filing due dates. If the due date falls on a Saturday, Sunday, or legal holiday, the next business day is the due date. An estimate is considered timely filed if received or if the date shown by the U.S. Postal Service cancellation mark is on or before the due date. Taxpayers can use certain private delivery services, in addition to the U.S. Postal Service, for delivering returns, claims, statements or other documents, or payments and meet the timely mailing as timely filing/payment rules. The Department of Revenue Services (DRS) has accepted the list of private delivery services currently published by the Internal Revenue Service. This list is subject to change. See Policy Statement 2005(4), Designated Private Delivery Services and Designated Types of Service, for a list of designated private delivery services.

How Much Should I Pay: Complete the 2006 Estimated Connecticut Income Tax Worksheet on the back to calculate your required annual payment.

Estimated Payment Rules for Farmers or Fishermen: If the trust or estate is classified as a farmer or fisherman (as defined in I.R.C. §6654(i)(2)) who is required to make estimated income tax payments, you are required to make only one payment. Your installment is due on or before January 15, 2007, for the 2006 taxable year. The required installment is the lesser of 662/3% of the Connecticut income tax shown on your 2006 return or 100% of the Connecticut income tax shown on your 2005 return. See Informational Publication 2005(12), Farmer's Guide to Sales and Use Taxes, Motor Vehicles Fuels Tax, Estimated Income Tax, and Withholding Tax.

A farmer or fisherman who files a 2006 Connecticut income tax return on or before March 1, 2007, and pays the full amount computed on the return as payable on or before that date will not be charged interest for underpayment of estimated tax.

Annualized Income Installment Method: If the income from the trust or estate varies throughout the year, using the annualized income installment method may help you reduce or eliminate the amount of the estimated tax payment for one or more periods. See Informational Publication 2005(27), A Guide to Calculating Your Annualized Estimated Income Tax Installments and Worksheet CT-1040 AES.

Interest: If you did not pay enough tax through withholding or estimated payments, or both, by any installment due date, you will be charged interest even if you are due a refund when you file your tax return. Interest is figured separately for each installment. Therefore, you may owe interest for an earlier installment even if you paid enough tax later to make up for the underpayment. Interest at 1% (.01) per month or fraction of a month will be added to the tax due until the earlier of April 15, 2007, or the date on which the underpayment is paid.

If you file your income tax return for the 2006 taxable year on or before January 31, 2007, and pay the full amount computed on the return as payable for the taxable year, no interest will be calculated on the underpayment of estimated income tax for the fourth required installment. (This does not apply to taxpayers paying estimated Connecticut income taxes as farmers or fishermen.)

How to Get Help: Visit the DRS Web site at www.ct.gov/DRS or for personal assistance, contact the Taxpayer Services Division at 1-800-382-9463 (in-state) or 860-297-5962 (from anywhere). TTY, TDD, and Text Telephone users only may transmit inquiries anytime by calling 860-297-4911.

Hartford CT 06104-2934

Completing the Payment Coupon

Complete the payment coupon below. Be sure to enter all the required taxpayer identification information. Enter the payment amount on Line 1 of this coupon. In determining your payment amount, you may subtract from your installment amount any available overpayment of 2005 income tax. 8 0 out horo

(Rev. 12/05) Estimated Connecticut	Income Tax Paym	nent for Trusts and Es	totoo -	2006 1041ES
Federal Employer Identification Number		Payment	For Taxable Year End	
▶ i		4		
Name of Trust or Estate		DRS Use Only		0
		▶ -		20
Name and Title of Fiduciary		1 Dovmont Amount		0.0
		1. Payment Amount		00
Address (Number and Street)	PO Box			
City or Town, State, and ZIP Code			coupon and payme f Revenue Serv	
See instructions for filing requirements		PO Box 2934		

See instructions for filing requirements.

- Print all information.
- DRS may submit your check to your bank electronically.
- Make check or money order payable to: Commissioner of Revenue Services.
- Write the Federal Employer Identification Number of the trust or estate and "2006 Form CT-1041ES" on the check or money order.

	2006 Estimated Connecticut Income Tax Worksheet		
1.	Federal taxable income of trust or estate you expect in 2006	1.	00
2.	Allowable Connecticut fiduciary adjustments (Additions or subtractions, see instructions.)	2.	00
3.	Connecticut taxable income (Add Line 1 and Line 2.) Nonresident trusts and estates, and part-year resident trusts without any nonresident noncontingent beneficiaries: Enter your income from Connecticut sources if greater than your Connecticut taxable income	3.	00
4.	Connecticut income tax (Multiply Line 3 by .05.)	4.	00
5.	Apportionment factor (Connecticut resident trusts and estates enter 1.0000. Nonresident trusts and estates and part-year resident trusts, see instructions.)	5.	
6.	Multiply Line 4 by Line 5.	6.	00
7.	Net credit for income taxes due to qualifying jurisdictions (See instructions.)	7.	00
8.	Subtract Line 7 from Line 6.	8.	00
9.	Estimated Connecticut Alternative Minimum Tax (See instructions.)	9.	00
10.	Add Line 8 and Line 9.	10.	
11.	Adjusted Net Connecticut Minimum Tax Credit (See instructions.)	11.	
12.	Total estimated income tax (Subtract Line 11 from Line 10.)	12.	00
13.	Multiply Line 12 by 90% (0.90)	13.	00
14.	Enter 100% of the income tax shown on your 2005 Connecticut income tax return. (See instructions.)	14.	00
15.	Enter the lesser of Line 13 or Line 14. (If Line 14 is blank, enter the amount from Line 13.) This is your required annual payment. (See caution below.)	15.	00
C	aution: Generally, if you do not prepay (through timely estimates or withholding, or both) the lesser of 100% of the income connecticut income tax return or 90% of the income tax shown on your 2006 Connecticut income tax return, you may owe interest. nake sure your estimate is as accurate as possible. You may prefer to pay 100% of the income tax shown on your 2005 Connecticut income tax shown on your 20	. To a	avoid interest charges,
16.	Connecticut income tax withheld or expected to be withheld in 2006. If Line 12 minus Line 16 is \$1,000 or less, no estimated payment is required.	16.	00
17.	Subtract Line 16 from Line 15. If the result is zero or less, no estimated payment is required	17.	00
18.	Installment percentage	18.	.25
19.	Multiply Line 17 by Line 18. Pay this amount for each installment.	19.	00

Instructions for Completing Worksheet

- Line 2: Enter the total of your estimated allowable Connecticut fiduciary adjustments. (See the instruction booklet for Form CT-1041 for information about allowable adjustments.)
- Line 3: Nonresident trusts and estates and part-year resident trusts without any nonresident noncontingent beneficiaries: If your Connecticut source income is greater than your Connecticut taxable income, enter your Connecticut source income on this line.

Resident or Part-Year Resident Inter Vivos Trusts With Nonresident Noncontingent Beneficiaries:

CT Taxable CT Source	- + 1	Non-CT Source	Y	Resident Noncontingent Beneficiaries)	
Income - Income	,	Total Period of CT Residency	~	Total Noncontingent Beneficiaries	/	

Line 5: Nonresident trusts and estates and part-year resident trusts without any nonresident noncontingent beneficiaries: If your Connecticut source income is less than your Connecticut adjusted gross income, complete the calculation below and enter the result on Line 5.

 $\frac{\text{Connecticut Source Income}}{\text{Connecticut Taxable Income (Line 3)}} = \text{Line 5}$

Do not enter a number less than zero or greater than 1. If the result is less than zero, enter "0"; if greater than 1, enter 1.0000. Round to four decimal places.

- Line 7: Resident estates, resident trusts, and part-year resident trusts only: Enter estimated allowable net credit for income taxes due and paid to other jurisdictions. Enter "0" if not applicable. (See the instruction booklet for Credit for Income Taxes Paid to Qualifying Jurisdictions, Worksheet Instructions.)
- Line 9: If you expect to owe federal alternative minimum tax in 2006, you may also owe Connecticut alternative minimum tax. Enter your estimated Connecticut alternative minimum tax liability. (See instructions for Schedule I, Connecticut Alternative Minimum Tax Return Computation of Trusts and Estates.)
- Line 11: Enter estimated allowable adjusted net Connecticut minimum tax credit. Enter "0" if you are not entitled to a credit or if you entered an amount on Line 9. (See instructions for Form CT-8801, Credit for Prior Year's Connecticut Minimum Tax for Individuals, Trusts, and Estates.)
- Line 14: If your 2005 Connecticut income tax return covered a 12-month period, enter the amount from your 2005 Form CT-1041, Line 9. If you were a resident in 2005 and you did not file a 2005 Connecticut income tax return because you had no Connecticut income tax liability, enter "0." If you were a nonresident or part-year resident in 2005 with Connecticut source income and you did not file a 2005 Connecticut income tax return because you had no Connecticut income tax liability, enter "0." All other taxpayers must leave Line 14 blank.

(Rev. 12/05) Estimated Connecticut Income Tax Payment	for Trusts and Es	tates 2006 CT-1041E		
Federal Employer Identification Number	Payment	For Taxable Year Ending		
▶ i	3			
Name of Trust or Estate	DRS Use Only	20		
Name and Title of Fiduciary	1. Payment Amount	▶ 0		
Address (Number and Street) PO Box				
City or Town, State, and ZIP Code				
See instructions for filing requirements.	Send completed	coupon and payment to:		
Print all information.	Department o	f Revenue Services		
DRS may submit your check to your bank electronically.	PO Box 2934			
 Make check or money order payable to: Commissioner of Revenue Services. Write the Federal Employer Identification Number of the trust or estate and "2006 Form CT-1041ES" on the check or money order. 	Hartford CT 0	6104-2934		
\mathcal{L}		·····		
Estimated Connecticut Income Tex Devinent	for Tructo and Fo	2006		

(Rev. 12/05) Estimated Connecticut Income Tax Payment	tor trusts and Es	states	CT-1041ES
Federal Employer Identification Number Image: Second Sec	Payment 2	For Taxable Y	ear Ending
Name of Trust or Estate	DRS Use Only		20
Name and Title of Fiduciary	1. Payment Amount		00
Address (Number and Street) PO Box City or Town, State, and ZIP Code	_		
 See instructions for filing requirements. Print all information. DRS may submit your check to your bank electronically. Make check or money order payable to: Commissioner of Revenue Services. Write the Federal Employer Identification Number of the trust or estate and "2006 Form CT-1041ES" on the check or money order. 	Send completed coupon and payment to Department of Revenue Services PO Box 2934 Hartford CT 06104-2934		

(Rev. 12/05) Estimated Connecticut Income Tax Payment	for Trusts and Es	etatoc	2006 1041ES	
Federal Employer Identification Number	Payment 1	For Taxable Year End	ding	
Name of Trust or Estate	DRS Use Only	2	20	
Name and Title of Fiduciary	1. Payment Amount	•	00	
Address (Number and Street) PO Box				
City or Town, State, and ZIP Code				
See instructions for filing requirements.	Send completed coupon and payment to:			
 Print all information. DRS may submit your check to your bank electronically. 	-	f Revenue Serv	ices	
 Make check or money order payable to: Commissioner of Revenue Services. 	PO Box 2934	C404 0004		
 Write the Federal Employer Identification Number of the trust or estate and "2006 Form CT-1041ES" on the check or money order. 	Hartford CT 0	6104-2934		

Form CT-1065/CT-1120SI **Connecticut Composite Income Tax Return**

See instructions before completing this form.

Fo	r calendar year 2005, or other taxable year ►	beginning	, 2005, a	nd▶ending						
Na	me of Pass-Through Entity (PE)			Federal Emp	loyer ID	Number				
	mber and Street		PO Box	DRS Use On	lv					
			10.000		.,	- 20				
Cit	ty or Town	State	ZIP Code	Connecticut	Tax Reg	istration Num	ber			
-	A PE is a partnership, an LLC treat	ed as a partnership	for federal income	tax purposes.	oran	S corporat	ion.			
 Ty	pe of PE:			S Corporation			-			
_	ass-Through Entity Information (Cor	•	.,	•		e B.)				
	Check here if: Amended Return									
В.	Change of Address (See instructions, F	^D age 11.)								
C.	Total number of noncorporate members as	s of the close of the	PE's taxable year:	Resident	►					
				Nonresident	►					
D.	Enter the amount from federal Form 1065	or federal Form 112	OS, Schedule K, Line	e 1: ►						
E.	Date business began:	Date b	usiness began in C	onnecticut:						
-		interest in Connecti	ent and another entry?			Yes	No			
	Does this PE own, directly or indirectly, an									
G.	G. Was a controlling interest in the PE transferred?									
	and Social Security Number (SSN) or Fed									
Н.	Did this PE transfer a controlling interest in									
	Connecticut real property?					▶□				
	If Yes , enter entity name					-				
	and FEIN					-				
Pa	art I Schedule A – PE Computation	of Composite Ta	x Due							
1.	Total Connecticut source income included (From Part I, Schedule B, Line 8, Column			►	1			00		
2.	Tax liability: Multiply Line 1 by 5% (.05)			►	2			00		
3.	Payments made with Form CT-1065/CT-1	120SI ES			3			00		
4.	Payment made with Form CT-1065/CT-11	20SI EXT			4			00		
5.	Amount from parent PE Schedule CT K-1	(s) (See instructions	.)		5			00		
6.	Add Lines 3 through 5.				6			00		
7.	Overpayment: If Line 6 is more than Line 2, s	subtract Line 2 from Li	ne 6		7			00		
8.	Amount of tax owed: If Line 2 is more that	n Line 6, subtract Lin	e 6 from Line 2		8			00		
9.	If late: Enter penalty. (See instructions.)				9			00		
10	. If late: Enter interest. Multiply the amount by the number of months or fraction of a r	on Line 8 by 1% (.01). Multiply the result					00		
11.	. Interest on underpayment of estimated tax							00		
	. Balance due with this return: Add Lines 8							00		

Partnership: Attach a complete copy of federal Form 1065 (excluding K-1s). **S corporation:** Attach a complete copy of federal Form 1120S. Include all schedules; exclude K-1s.

Α	В	C Connecticut		D		E		F	
Member # (From Part IV)	Identification Number (See instructions.)	Source Income (See instructions.		Tax Liability (Column C X .05	5)	Payments Made by PE		Interest (Form CT-2210))
1.	•	•	00		00	(00		00
2.	•		00		00	(00		00
3.	•	•	00		00	(00		00
4.	•	•	00		00	(00		00
5.	•	•	00		00		00		00
6.		•	00		00		00		00
7. Subtotal fro	om additional schedules		00		00		00		00
	ecticut source income 1 - 7, Column C.)		00						
	osite return tax liability 1 - 7, Column D.)				00				
	yments made by PE 1 - 7, Column E.)						00		
	st due (Form CT-2210) 1 - 7, Column F.)				\square		\square		00

Part I Schedule B – PE Member Composite Return (See instructions.)

Part II Allocation and Apportionment of Income (See instructions on Page 13.)

Complete this part only if all of the following apply:

• There are one or more nonresident noncorporate members or one or more members that are PEs;

- The PE carries on business both within and outside Connecticut; $\ensuremath{\text{and}}$

• The books and records do not satisfactorily disclose the portion of income derived from or connected with Connecticut sources.

		Column A Totals Everywhere	Column B Connecticut Only		Column C Fraction (Enter as a decimal.)
1. Real property owned	1	00		00	Divide Column B
2. Real property rented from others	2	00		00	by
3. Tangible personal property owned or rented	3	00		00	Column A
4. Property owned or rented (Add Lines 1, 2, and 3.)	4	00		00	
5. Employee wages and salaries	5	00		00	
6. Gross income from sales and services	6	00		00	
7. Total (Add Lines 4, 5, and 6, Column C.)					
8. Apportionment fraction (Divide Line 7 by three or actual number of fractions.)					

Part III Place (s) of Business (See instructions on Page 14.)

Attach a schedule to the back of this return listing all places, both within and outside Connecticut, where the PE carries on business.

Part IV Member Information (Attach Form CT-1065/CT-1120SI, Supplemental Attachment, if needed.)

Member #	Member Name and Address (See instructions for order in which to list and Member Type Codes.)	Member Type Code	FEIN or SSN	% Ownership
▶ #		•	•	•
► #		•	•	•
► #		•	•	
► #		•	•	•
► #		•	•	•
► #			•	•
► #			•	
▶ #		•	•	•

Form CT-1065/CT-1120SI Page 2 (Rev. 12/05)

Part V Member's Share of Connecticut Modifications

					Meml	ber		
Ade	ditions (Enter all amounts as positive numbers.)		► #		► #		► #	
1.	Interest on state and local government obligations other than Connecticut	1.	•	00		00	•	00
2.	Mutual fund exempt-interest dividends from non-Connecticut state or municipal government obligations	2.	Þ	00		00	•	00
3.	Certain deductions relating to income exempt from Connecticut income tax	3.		00		00		00
4.	Allocated for future use	4.						
5.	Other - specify:	5.	•	00	•	00	•	00
Sul	otractions (Enter all amounts as positive number	rs.)						
6.	Interest on U.S. government obligations	6.	•	00	•	00	•	00
7.	Exempt dividends from certain qualifying mutual funds derived from U.S. government obligations	7.	•	00		00	•	00
8.	Certain expenses related to income exempt from federal income tax but subject to Connecticut tax	8.	•	00	•	00	•	00
9.	Special depreciation allowance for qualified property placed in service during the preceding year(s)	9.	•	00	•	00		00
10.	Other – specify:	10.		00	•	00	•	00
	rm 1065 or Form 1120S) (Include member's si Connecticut-sourced portion of items from federal Schedule K-1 (Form 1065 or Form 1120S)	nare			ons from Part Memi ▶ #	ber	► #	
1.	Ordinary business income (loss)	1.	►	00	•	00		00
2.	Net rental real estate income (loss)	2.		00	•	00	•	00
3.	Other net rental income (loss)	3.	•	00	•	00	•	00
4.	Guaranteed payments	4.	•	00	•	00	•	00
5.	Interest income	5.		00	•	00	•	00
6a.	Ordinary dividends	6a.		00	•	00		00
6b.	Qualified dividends	6b.		00	►	00	►	00
7.	Royalties	7.		00	►	00		00
8.	Net short-term capital gain (loss)	8.		00	►	00	►	00
9a.	Net long-term capital gain (loss)	9a.	•	00	•	00	•	00
9b.	Collectibles (28%) gain (loss)	9b.		00	•	00		00
9c.	Unrecaptured section 1250 gain	9c.	•	00	•	00		00
10.	Net section 1231 gain (loss)	10.		00	•	00	•	00
11.	Other income (loss) (Attach schedule.)	11.	•	00	•	00	•	00
12.	Section 179 deduction	12.		00		00		00
13.	Other deductions:	13.	•	00	►	00	►	00

The PE must furnish Schedule CT K-1 to each nonresident noncorporate member and each member that is a PE.

Make check or money order payable to: Commissioner of Revenue Services. DRS may submit your check to your bank electronically. Mail to: Department of Revenue Services, PO Box 2967, Hartford CT 06104-2967

Declaration: I declare under penalty of law that I have examined this return (including any accompanying schedules and statements) and, to the best of my knowledge and belief, it is true, complete, and correct. I understand the penalty for willfully delivering a false return or document to DRS is a fine of not more than \$5,000, or imprisonment for not more than five years, or both. The declaration of a paid preparer other than the taxpayer is based on all information of which the preparer has any knowledge.

Sign Here	Signature of General Partner or Corporate Officer	Date	May DRS contact the preparer shown below about this return?
	Title	Telephone Number	🗌 Yes 🗌 No
Кеер а сору		()	(See instructions, Page 19.)
of this	Paid Preparer's Signature	Date	Preparer's SSN or PTIN
return for			
your records.	Firm's Name and Address	Federal Employer ID Number	Telephone Number
records.			()

Check if you used a paid preparer and do not want forms sent to you next year.
Checking this box does not relieve you of your responsibility to file.
Form CT-1065/CT-1120SI Page 3 (Rev. 12/05)

FORM CT-1065/ **CT-1120SI**

This booklet contains:

Form CT-1065/ CT-1120SI

Form CT-1065/ **CT-1120SI EXT**

Form CT-2NA

Form CT-1065/ **CT-1120SI ES**

Schedule CT K-1

Form CT-1065/ **CT-1120SI Supplemental** Attachment



2005 Connecticut Composite **Income Tax Return and** Instructions

Dear Taxpayer:

The Connecticut Department of Revenue Services (DRS) makes every effort to provide taxpayers with the most complete state business tax information. This booklet contains forms and instructions for the 2005 CT-1065/ CT-1120SI, Connecticut Composite Income Tax Return. Please read this booklet carefully. Some useful information includes details about electronic methods for personal and business taxes that can make it easier for you to file and pay some state taxes.

At DRS, our goal is to provide taxpayers with the information they need to file and pay their tax obligations to the state. If you have questions about Connecticut taxes or filing this return, you can reach DRS Taxpayer Services staff by e-mail, phone, or letter. The back cover of this booklet lists all the ways you can access this Agency including the DRS Web site, which is available anytime to provide you with access to forms, publications, and information.

We welcome your comments and ideas about how we can improve our products.

Sincerely,

Pam Law Commissioner of Revenue Services

Taxpayer information is available on our Web site at www.ct.gov/DRS

Department of Revenue Services walk-in locations and telephone numbers are listed on the back cover.

CONN-TAX

If you have a touch-tone phone, you can obtain important tax information anytime from CONN-TAX, the Department of Revenue Services information line. Call 1-800-382-9463 (in-state) or 860-297-5962 (from anywhere), press 4 to be connected to the recorded tax information menu, then press 1 to select *Recorded Income Tax Information*. Enter the three-digit number next to the topic of your choice (listed below), or follow the prerecorded instructions.

General Income Tax Information

- 101 Important income tax changes
- 102 How to choose the correct form and filing method
- 103 Where to get forms and assistance
- 104 Requesting a filing extension
- 105 Filing a decedent's return
- 106 Filing an error-free return

Income Tax Filing Requirements, Residency, and Filing Status

- 201 Who must file a Connecticut return?
- 202 What is gross income?

301 Individual use tax

302 Gift and estate tax

- 203 Who is a resident, nonresident, or part-year resident?
- 204 What is Connecticut source income of a nonresident?

Individual Use Tax, Gift Tax, and Other Income Tax Returns

- 305 Partnership information and composite income tax
- 306 Group return for shareholders, partners, and beneficiaries
- 401 Tax status of U.S. government obligations

304 S corporation information and composite income tax

402 Tax status of state or local obligations

303 Income tax on trusts and estates

- 403 Residents and part-year residents who paid income tax to another jurisdiction
- 404 Deferred compensation
- 405 Pension income, Social Security benefits, and Individual Retirement Accounts

Estimated Income Tax Requirements

- 501 Who must estimate?
- 502 Withholding instead of making estimates
- 503 Estimated income tax form
- 504 When to file and how much to pay
- 601 Who is eligible to **Telefile**?
- 602 Tips for successful Telefiling
- 603 What if I make a mistake while Telefiling?

Extended Telephone Hours for the Filing Season:

(until 7 p.m.) Monday, January 30 Monday, February 6 (until 7 p.m.)

Extended Telephone Personal Assistance and Walk-In Hours:

(25 Sigourney Street, Hartford Only)

Saturday, April 15 (from 9 a.m. to 12 p.m.)Monday, April 17 (until 8 p.m.)

- 107 Amending a Connecticut return
- 108 Getting a copy of a previously filed return
- 109 Offsets of state income tax refunds
- 110 Deducting Connecticut income tax when completing your federal income tax return
- 205 Members of the armed forces
- 206 Student's filing requirements
- 207 Dependent children's filing requirements
- 208 What is your filing status?
- 209 Title 19 recipients

- Completing Form CT-1040 or Form CT-1040NR/PY
 - 406 Modifications to federal adjusted gross income
 - 407 Connecticut alternative minimum tax
 - 408 Property tax credit
 - 409 Questions about a state tax refund
 - - 505 Annualization of income

 - 507 Farmers and fishermen

506 Interest on underpayments

- Questions on Telefiling and Webfiling
 - 605 What if I make a mistake while WebFiling?

- 604 WebFiling

Table of Contents

Other Taxes for Which the Pass-Through Entity May Be Liable4
What's New5
Definitions5
General Information6
How to Get Help6
How to Get Forms and Publications6
Who Must File Form CT-1065/CT-1120SI6
What Information Must Be Provided to the Members
How Members Report Income6
Resident Noncorporate Members 6
Nonresident Noncorporate Members 6
Member That Is Itself a Pass-Through Entity 7
Composite Payment of Tax7
Group Returns for Nonresident Members Who Are Individuals7
Accounting Period and Method of Accounting
When to File Form CT-1065/CT-1120SI8
Amended Returns
Extension Request9
Extension of Time to Pay the Tax 9
Where to File9
Interest and Penalties9
Interest 9
Penalty for Late Payment or Late Filing 9
Penalty for Failure to File 9
Penalty for Willful Failure to File or Pay 10
Penalty for Willful Filing of a Fraudulent or Materially False Return 10

Waiver of Penalty 10
Estimated Tax Payments10
2006 Estimated Tax Due Dates 10
Installment Amounts and Due Dates 11
Annualized Income Installment Method 11
Recordkeeping 11
Copies of Returns 11
Form CT-1065/CT-1120SI Instructions11
Pass-Through Entity Information11
Rounding Off to Whole Dollars 11
Part I, Schedule A – PE Computation of Composite Tax Due
Part I, Schedule B – PE Member Composite Return
Part II – Allocation and Apportionment of Income
Part III – Place(s) of Business14
Part IV – Member Information14
Part V – Member's Share of Connecticut Modifications
Part VI – Member's Share of Connecticut-Sourced Portion of Items From Federal Schedule K-1 (Form 1065 or Form 1120S)17
Schedule CT K-1 Instructions 19
Specific Instructions for Schedule CT K-1 19
Signature
Paid Preparer Signature19
Paid Preparer Authorization19
Attachments 19
Connecticut Tax Assistance Back Cover

Other Taxes for Which the Pass-Through Entity May Be Liable

Below is a general description of other Connecticut taxes for which a pass-through entity (PE) may be liable. For more information about these taxes, contact the Department of Revenue Services (DRS), Taxpayer Services Division. See the back cover for a list of DRS walk-in offices and telephone numbers.

Registration

To register for sales and use taxes and Connecticut income tax withholding, as well as most other Connecticut taxes administered by DRS, a PE must complete **Form REG-1**, *Business Taxes Registration Application*. Visit the DRS Web site to register on-line. If a PE already has a Connecticut Tax Registration Number, additional taxes for which the PE is liable may be added to the registration by contacting the DRS Registration Unit at 860-297-4885.

Connecticut Sales and Use Taxes

A PE may be responsible for filing sales and use tax returns. Sales taxes are due if the company sells taxable goods or services. Use taxes are due on the purchase of taxable goods or services from out-of-state retailers or Connecticut retailers who have not collected the sales tax. Both taxes are reported on **Form OS-114**, *Sales and Use Tax Return*.

Connecticut Income Tax Withholding

Any PE that maintains an office or transacts business in Connecticut (regardless of the location of the payroll department) and is considered an employer for federal income tax withholding purposes must withhold Connecticut income tax from Connecticut wages as defined in Conn. Agencies Reg. §12-706(b)-1. (See **Circular CT**.)

Business Entity Tax (BET)

Conn. Gen. Stat. §12-248b provides that the business entity tax applies to each of the following entities if required to file an annual report with the Connecticut Secretary of the State:

- Any corporation which is an S corporation for federal income tax purposes;
- Any limited liability company which is, for federal income tax purposes, either treated as a partnership if it has two or more members or disregarded as an entity separate from its owner if it has a single member;
- Any limited liability partnership; and
- Any limited partnership.

All entities must file **Form OP-424**, *Business Entity Tax Return*, and pay the tax on or before the due date.

See Informational Publication 2002(11), *Q & A* on Business Entity Tax Liability, and Informational Publication 2003(15), *Q & A* on the Business Entity Tax, for more information.

Controlling Interest Transfer Taxes

There is a tax imposed on the transfer of a controlling interest in an entity where the entity owns, directly or indirectly, an interest in Connecticut real property. This tax is reported on **Form AU-330**, *Controlling Interest Transfer Taxes*. See **Special Notice 2003(11)**, *Legislation Affecting the Controlling Interest Transfer Tax*, for more information.

Real Estate Conveyance Tax

If a PE transfers real estate in Connecticut, it must complete and file **Form OP-236**, *Real Estate Conveyance Tax Return*, in the town in which the real estate is situated.

Abusive Tax Shelters

The Connecticut General Assembly enacted legislation that imposes severe penalties on participants of abusive tax shelters. Any individual or business entity that fails to disclose their participation in an abusive tax shelter designated by the Internal Revenue Service (IRS) as a *listed transaction* is subject to audit penalties of 75% of the tax deficiency that results from the tax shelter activity. To fulfill the Connecticut disclosure requirement, any taxpayer (individual or entity) that has participated in a listed transaction must file a completed **Form CT-8886**, *Connecticut Listed Transaction Disclosure Statement*, with DRS. Form CT-8886 must be filed for each taxable year for which a taxpayer participates in a listed transaction. Also, promoters of abusive tax shelters may be subject to a penalty of 50% of the gross income received from the marketing, soliciting, sale, or promotion of abusive tax shelters if such promotion affects tax returns required to be filed with the Commissioner.

The legislation also increases the time limit for conducting audits of abusive transactions from three years to six years after the return was filed.

Visit the DRS Web site at **www.ct.gov/DRS** for more information on abusive tax shelters.

Definitions

Pass-through entity (PE) means a partnership or an S corporation.

Partnership means and includes a general partnership, limited partnership, limited liability partnership, publicly traded partnership, or limited liability company (LLC) treated as a partnership for federal income tax purposes.

S corporation means a corporation which is an S corporation for federal income tax purposes.

Member means and includes a partner of a partnership, a member of a LLC treated as a partnership for federal income tax purposes, or a shareholder of an S corporation.

Member's share means a partner's distributive share of partnership income, gain, loss, or deduction; a member's distributive share of LLC income, gain, loss, or deduction; or a shareholder's pro rata share of S corporation income, gain, loss, or deduction. *Noncorporate member* means each member that is a resident individual, resident trust, resident estate, nonresident individual, nonresident trust, nonresident estate, part-year resident individual, or part-year resident trust.

Nonresident noncorporate member means each noncorporate member who is a nonresident individual, nonresident trust, nonresident estate, part-year resident individual, or part-year resident trust.

Resident noncorporate member means each noncorporate member who is a resident individual, resident trust, or resident estate.

Corporate member means each member which is a C corporation for federal income tax purposes, LLC that has elected to be taxed as a C corporation for federal income tax purposes, real estate investment trust, real estate mortgage investment conduit, regulated investment company, or organization exempt from federal income tax.

General Information

How to Get Help

DRS is ready to help you and offers several resources where you can get answers to Connecticut tax questions. Visit the DRS Web site at **www.ct.gov/DRS** or for personal assistance, see the back cover for a list of DRS walk-in offices and telephone numbers. DRS offices are open Monday through Friday, 8:00 a.m. to 5:00 p.m. If you visit, be sure to bring your **completed** federal Form 1065, Partnership Return of Income, or Form 1120S, U.S. Income Tax Return for an S corporation.

Personal telephone assistance is available Monday through Friday, 8:30 a.m. to 4:30 p.m. Extended hours are offered; see Page 2. Automated information may answer your questions anytime. Call CONN-TAX, the DRS information line, or visit the DRS Web site for details.

How to Get Forms and Publications

Download and print Connecticut tax forms and publications anytime from the DRS Web site at **www.ct.gov/DRS** Forms are also available during regular business hours at any of the DRS walk-in offices and the other sources listed on the back cover of this booklet. You may also download the 2005 *Connecticut Package X* from the DRS Web site.

Who Must File Form CT-1065/CT-1120SI

Every PE that does business in Connecticut, or has income derived from or connected with sources within Connecticut, must file Form CT-1065/CT-1120SI regardless of the amount of its income (or loss). The PE must first complete either federal Form 1065, U.S. Partnership Return of Income, **or** Form 1120S, U.S. Income Tax Return for an S corporation. Information on the federal return is needed to complete Form CT-1065/CT-1120SI.

If the PE files Form CT-G and pays Connecticut income tax on behalf of its qualified electing nonresident members, it must also complete Form CT-1065/CT-1120SI.

What Information Must Be Provided to the Members

On or before the fifteenth day of the fourth month following the close of the taxable year (April 15 for calendar year filers), the PE must furnish **Schedule CT K-1**, *Member's Share of Certain Connecticut* *Items*, to each resident and nonresident noncorporate member and each member which is a PE. (See Page 19 for more information on completing Schedule CT K-1.)

How Members Report Income

Resident Noncorporate Members

If the member is a resident individual, his or her share of PE income or loss is included in his or her federal adjusted gross income and, therefore, is includable in the federal adjusted gross income reported on the member's Form CT-1040, *Connecticut Resident Income Tax Return*. The PE must provide the member with Schedule CT K-1 reporting Connecticut modifications the member must include on Form CT-1040, *Schedule 1*.

If the member is a resident trust or estate, its share of PE income or loss is included in its federal taxable income and, therefore, is includable in the federal taxable income reported on the member's Form CT-1041, *Connecticut Income Tax Return for Trusts and Estates*. The PE must provide the member with a Schedule CT K-1 reporting Connecticut modifications the member must include on Form CT-1041, *Schedule A*.

Nonresident Noncorporate Members

If the member is a nonresident individual, his or her share of PE income or loss is included in federal adjusted gross income and, therefore, is includable in the federal adjusted gross income reported on the member's Form CT-1040NR/PY, *Connecticut Nonresident or Part-Year Resident Income Tax Return.* The PE must provide the member with a Schedule CT K-1 reporting Connecticut modifications the member must include on Form CT-1040NR/PY, *Schedule 1*, and amounts of PE income or loss derived from or connected with Connecticut sources the member must include on Form CT-1040NR/PY, Schedule CT-SI.

If the member is a nonresident trust or estate, its share of PE income or loss is included in federal taxable income and, therefore, is includable in the federal taxable income reported on the member's Form CT-1041. The PE must provide the member with a Schedule CT K-1 reporting Connecticut modifications the member must include on Form CT-1041, *Schedule A*, and amounts of PE income or loss derived from or connected with Connecticut sources that the member must include on Form CT-1041, *Schedule CT-1041FA*. For more information on whether a member is a resident or nonresident, see the instructions for Form CT-1040 or Form CT-1041.

Member That Is Itself a Pass-Through Entity

If the member is a PE, it is referred to here as a parent PE, and the PE of which it is a member is referred to here as a subsidiary PE. The parent PE's share of the subsidiary PE's income or loss is included in the income or loss reported on the parent PE's federal Form 1065 or federal Form 1120S, as the case may be, and is, therefore, included in the income or loss reported on the parent PE's **Form CT-1065/CT-1120SI**. The subsidiary PE must furnish a Schedule CT K-1 to the parent PE and report:

- Connecticut modifications the parent PE must include on Form CT-1065/CT-1120SI, Part V;
- Amounts of the subsidiary PE's income or loss derived from or connected with Connecticut sources that the parent PE must include on its Form CT-1065/CT-1120SI, Part VI;
- The Connecticut income tax liability reported by the subsidiary PE on its Form CT-1065/CT-1120SI, Part I, *Schedule B*, for the parent PE and that the parent PE must include on its Form CT-1065/CT-1120SI, Part I, *Schedule A*, Line 5; and
- The amount of interest paid by the subsidiary PE on behalf of the parent PE that the parent PE must include on its Form CT-1065/CT-1120SI, Part I, *Schedule A*, Line 11.

The parent PE must, in turn, provide its members with a Schedule CT K-1 reporting their share of the Connecticut modifications as reported on the parent PE's Form CT-1065/CT-1120SI, Part V; their share of the amounts of the parent PE's income or loss derived from or connected with Connecticut sources as reported on the parent PE's Form CT-1065/ CT-1120SI, Part VI; their share of the Connecticut income tax paid by the subsidiary PE on behalf of the parent PE as reported on the parent PE's Form CT-1065/CT-1120SI, Part I, *Schedule A*; and their share of the interest paid by the subsidiary PE on behalf of the parent PE as reported on the parent PE's Form CT-1065/CT-1120SI, Part I, *Schedule A*.

Composite Payment of Tax

A PE must make a Connecticut composite income tax payment on behalf of each member where:

• A member's share of the PE's income derived from or connected with Connecticut sources is \$1,000 or more;

- A member is a nonresident noncorporate member or a PE; and
- If the member is a nonresident individual, the member has not elected to be included in a group return (Form CT-G, *Connecticut Group Income Tax Return*).

Group Returns for Nonresident Members Who Are Individuals

Two or more qualified electing nonresident individuals may elect to file **Form CT-G** for a taxable year in lieu of having to file their own Form CT-1040NR/PY. A qualified electing nonresident member **must meet all** of the following conditions. The member:

- Was a **nonresident individual** for the **entire** taxable year;
- Did not maintain a permanent place of abode in Connecticut at any time during the taxable year;
- Has the same taxable year as the other qualified electing nonresident members;
- Or his or her spouse, if a joint federal income tax return will be filed, did not have income or loss derived from or connected with sources within Connecticut other than from one or more pass-through entities;
- Waives the right to claim any Connecticut personal exemption (under Conn. Gen. Stat. §12-702) and any Connecticut personal credit (under Conn. Gen. Stat.§12-703);
- Does not have a Connecticut alternative minimum tax liability for the taxable year; **and**
- Has completed and filed **Form CT-2NA** with the PE prior to the filing of Form CT-G.

By filing Form CT-2NA, the member agrees to be subject to personal jurisdiction in Connecticut for purposes of the collection of Connecticut income tax, together with any additions to tax, interest, and penalties and waives his or her right to request on his or her own behalf an extension of time to pay Connecticut income tax. Form CT-2NA is effective for the taxable year and for all following taxable years unless the member revokes the agreement in writing to the PE. No revocation will be effective prior to the taxable year that follows the taxable year during which written notice of the revocation was provided to the PE. The PE keeps and maintains the written notices in its permanent records and makes them available to DRS upon request.

The agreement is binding upon the member's heirs, representatives, assigns, successors, executors, and administrators.

Accounting Period and Method of Accounting

A PE's accounting period and method of accounting for Connecticut income tax purposes must be the same as its accounting period and method of accounting for federal income tax purposes.

If a PE's accounting period or method of accounting is changed for federal income tax purposes, the same change must be made for Connecticut income tax purposes.

When to File Form CT-1065/CT-1120SI

Form CT-1065/CT-1120SI is due on or before the fifteenth day of the fourth month following the close of the taxable year (April 15 for calendar year filers). If the due date falls on a Saturday, Sunday, or legal holiday, the next business day is the due date. The return meets the timely-filed and timely payment rules if the U.S. Postal Service cancellation date, or the date recorded or marked by a designated private delivery service (PDS) using a designated type of service, is on or before the due date. Not all services provided by these designated PDSs qualify.

The following are the designated PDSs and designated types of service at the time of publication:

 DHL Express (DHL) DHL Same Day Service DHL Next Day 10:30 a.m. DHL Next Day 12:00 p.m. DHL Next Day 3:00 p.m. DHL 2nd Day Service 	
Federal Express (FedEx) • FedEx Priority Overnight • FedEx Standard Overnight • FedEx 2Day • FedEx International Priority • FedEx International First	United Parcel Service (UPS) UPS Next Day Air UPS Next Day Air Saver UPS 2nd Day Air UPS 2nd Day Air A.M. UPS Worldwide Express Plus UPS Worldwide Express

This list is subject to change. To verify the names of designated PDSs and designated types of service, check the DRS Web site or call DRS. See **Policy Statement 2005(4)**, *Designated Private Delivery Services and Designated Types of Service*.

If Form CT-1065/CT-1120SI is filed late or all the tax due is not paid with the return, see *Interest and Penalties* to determine if interest and penalty must be reported with this return.

Amended Returns

Check the Amended Return box on the front of Form CT-1065/CT-1120SI to amend a previously-filed Form CT-1065/ CT-1120SI. If an amended return is filed to have an overpayment of Connecticut income tax refunded or credited, the overpayment will be refunded or credited to the members. However, the amended Form CT-1065/CT-1120SI and the amended returns of members (or, if the members did not file original tax returns, the original tax returns of members) must be filed before the Connecticut statute of limitations expires. Generally, the statute of limitations for refunding or crediting any Connecticut income tax overpayment expires three years after the due date of the return, but if a timely request for an extension of time to file a return was filed, the statute of limitations expires three years after the extended due date of the return or three years after the date of filing the return, whichever is earlier. If an amended return is filed to report an underpayment of Connecticut income tax, interest will apply and, if the amended return is not timely filed, a penalty may be imposed. See *Interest and Penalties*. The following circumstances require filing an amended Form CT-1065/CT-1120SI and amended returns by members (or, if the members did not file original tax returns, the original tax returns of members) and the time period required to do so.

1. The IRS or federal courts change or correct the PE's federal income tax return and the change or correction results in the Connecticut income tax liability of the PE's members being overpaid or underpaid.	File no later than 90 days after the final determination.
2. The PE files a timely amended federal income tax return and the amendment results in the Connecticut income tax of the PE's members being overpaid or underpaid.	File no later than 90 days after the date of filing the timely amended federal income tax return.
3. If neither of the above circumstances apply, but the PE made a mistake or omission on its Form CT-1065/CT-1120SI and the mistake or omission results in the Connecticut income tax of the PE's members being overpaid or underpaid.	File no later than three years after the due date of the return, or, if a timely request for an extension of time to file the return was filed, three years after the extended due date of the return or three years after the date of filing the return, whichever is earlier.

Extension Request

To get a six-month extension of time to file Form CT-1065/CT-1120SI and the same extension of time to furnish Schedule CT K-1 to its members, the PE must file Form CT-1065/CT-1120SI EXT, Application for Extension of Time to File Connecticut Composite Income Tax Return, no later than the fifteenth day of the fourth month following the close of the taxable year together with payment of the total tax due. Timely filing this form automatically extends the due date for six months only if federal Form 7004, Application for Automatic 6-Month Extension of Time to File Certain Business Income Tax, Information, and Other Returns has been filed with the Internal Revenue Service (IRS). If federal Form 7004 was not filed, a PE may apply for a six-month extension to file Form CT-1065/CT-1120SI only if there is reasonable cause for the request.

Form CT-1065/CT-1120SI EXT extends only the time to file a return. It does not extend the time to pay the amount of income tax due. See *Interest and Penalties*.

If a general partner or corporate officer is unable, by reason of illness, absence, or other good cause, to request an extension, any person standing in a close personal or business relationship (including attorneys, accountants, and enrolled agents) to the general partner or corporate officer may sign the request on his or her behalf and is considered a duly authorized agent for this purpose provided the request states the reasons for a signature other than that of a general partner or corporate officer and the relationship existing between the general partner or corporate officer and the signer.

Extension of Time to Pay the Tax

A PE making a composite income tax payment may be eligible for a six-month extension of time to pay the tax due if the PE can show that paying the tax on or before the due date will cause undue hardship. The PE may request an extension by filing **Form CT-1127**, *Application for Extension of Time for Payment of Income Tax*, on or before the due date of the original return.

Attach Form CT-1127 to the front of Form CT-1065/CT-1120SI or Form CT-1065/CT-1120SI EXT and send it on or before the due date. As evidence of the need for extension, the PE **must** attach:

- A statement of its assets and liabilities;
- An itemized list of its receipts and disbursements for the preceding three months; **and**
- An explanation of why it could not borrow money to pay the tax due.

If an extension of time to pay is granted and the PE pays all the tax due in full by the end of the extension

period, a penalty will not be imposed. However, interest will accrue on any unpaid tax from the original due date. The PE should make payments as soon as possible to reduce the interest it would otherwise owe. Write the PE's Federal Employer Identification Number (FEIN) and "2005 Form CT-1065/CT-1120SI" on its check or money order. Mail payments to:

Department of Revenue Services Accounts Receivable Unit PO Box 5088 Hartford CT 06102-5088

Where to File

Use the pre-addressed envelope enclosed with Form CT-1065/CT-1120SI or mail to:

Department of Revenue Services PO Box 2967 Hartford CT 06104-2967

Interest and Penalties

In general, interest and penalty apply to any portion of the tax not paid on or before the original due date of the return.

Interest

If the PE does not pay the tax when due, it will owe interest of 1% (.01) per month or fraction of a month until the tax is paid in full.

Interest on underpayment or late payment of tax **cannot** be waived.

Penalty for Late Payment or Late Filing

The penalty for late payment or underpayment of tax is 10% (.10) of the tax due. The PE can avoid a penalty for failure to pay the full amount due by the original due date if it:

- Files Form CT-1065/CT-1120SI EXT on or before the due date;
- Pays at least 90% of the tax shown to be due on the return on or before the original due date of the return; **and**
- Pays the balance due with the return on or before the extended due date.

If no tax is due, the Commissioner of Revenue Services may impose a \$50 penalty for the late filing of any return or report required by law to be filed.

Penalty for Failure to File

If the PE does not file its return and the Commissioner of Revenue Services files a return for it, the penalty for failure to file is 10% (.10) of the balance due or \$50, whichever is greater.

If the PE is required to file an amended **Form CT-1065/CT-1120SI** and fails to timely do so, a penalty may be imposed.

Penalty for Willful Failure to File or Pay

If you willfully fail to pay the tax or file a return, you may be fined up to \$1,000 or imprisoned up to one year, or both, in addition to any other penalty.

Penalty for Willful Filing of a Fraudulent or Materially False Return

If you willfully file a tax return you know to be fraudulent or false in any material matter, you may be fined up to \$5,000 or imprisoned from one to five years, or both.

Waiver of Penalty

A PE may be able to have its penalty waived if the failure to file or pay tax on time was due to a reasonable cause and was not intentional or due to neglect. Interest cannot be waived. Before a penalty waiver can be granted, all tax and interest must be paid. All requests **must** contain:

- A clear and complete written explanation;
- The PE's name, FEIN, and Connecticut Tax Registration Number (if applicable);
- The name of the original form filed or billing notice received;
- The taxable filing period; and
- Documentation supporting your explanation.

Attach the request to the **front** of Form CT-1065/ CT-1120SI or mail separately to:

Department of Revenue Services Penalty Waiver Unit PO Box 5089 Hartford CT 06102-5089

Estimated Tax Payments

A PE is required to make estimated Connecticut composite income tax payments for a member where:

- The PE is required to make a Connecticut composite income tax payment on behalf of the member; and
- The member's Connecticut income tax liability on the member's share of the PE's income derived from or connected with Connecticut sources is expected to equal or exceed \$1,000. Therefore, estimated Connecticut composite income tax payments are required if a member's share of the PE's income derived from or connected with Connecticut sources is expected to equal or exceed \$20,000.

Therefore, a PE may be required to make estimated Connecticut composite income tax payments on behalf of all of its members, some of its members, or none of its members. See **Informational Publication 2005(13)**, *Connecticut Income Tax Changes Affecting Pass-Through Entities*, for more information.

For each installment, the PE must aggregate the estimated Connecticut composite income tax payments made on behalf of members and file one Form CT-1065/CT-1120SI ES, *Estimated Connecticut Composite Income Tax Payment*.

A member's required annual payment is the lesser of:

- 90% of the tax shown for the member on the 2006 Form CT-1065/CT-1120SI; or
- **100%** of the tax shown for the member on the 2005 Form CT-1065/CT-1120SI.

2006 Estimated Tax Due Dates Due dates of installments and the amount of required payments for 2006 calendar year taxpayers are:		
April 15, 2006	25% of your required annual payment	
June 15, 2006	25% of your required annual payment (A total of 50% of your required annual payment should be paid by this date.)	
September 15, 2006	25% of your required annual payment (A total of 75% of your required annual payment should be paid by this date.)	
January 15, 2007	25% of your required annual payment (A total of 100% of your required annual payment should be paid by this date.)	
A service of the defined of the defi		

An estimate is considered timely filed if received on or before the due date, or if the date shown by the U.S. Postal Service cancellation mark is on or before the due date. Taxpayers who report on other than a calendar year basis, should use their federal estimated tax installment due dates. If the due date falls on a Saturday, Sunday, or legal holiday, the next business day is the due date.

If the member was a nonresident noncorporate member or a PE and did not have Connecticut source income during the 2005 taxable year, then the required annual payment for that member is 90% of the tax shown for the member on the 2006 Form CT-1065/CT-1120SI.

Installment Amounts and Due Dates

For estimated tax purposes, there are four required installments for each taxable year. The amount of any required installment is 25% of the required annual payment. See the chart on Page 10.

Annualized Income Installment Method

If a member does not receive income evenly throughout the year, the member may be able to lower or eliminate the interest otherwise due for not making estimated payments in four equal installments by calculating his or her underpayments using the annualized income method. The required estimated tax payment using the annualized income method for one or more periods may be less than the amount figured using the equal installment method. If the member establishes that the annualized income installment is less than the equal installment method, the member may use the annualized income method to determine the amount of the estimated tax payments. See Informational Publication 2005(27), A Guide to Calculating Your Annualized Estimated Income Tax Installments and Worksheet CT-1040ES, and Form CT-2210, Underpayment of Estimated Income Tax by Individuals, Trusts, and Estates.

Recordkeeping

Keep a copy of the tax return, worksheets used, and records of all items appearing on the return until the statute of limitations expires for that return. Usually, this is three years from the date the return was due or filed, whichever is later. This information may be needed to prepare future returns or to file amended returns.

Copies of Returns

A copy of a previously-filed Connecticut income tax return may be requested from DRS by completing **Form LGL-002**, *Request for Disclosure of Tax Return or Tax Return Information*. You can usually expect your copy in three weeks.

Form CT-1065/CT-1120SI Instructions

Attach a completed copy of the PE's federal income tax return, including all schedules and attachments as filed with the IRS, to Form CT-1065/CT-1120SI.

Pass-Through Entity Information

Enter the PE's name, address, FEIN, and Connecticut Tax Registration Number. Check the box to indicate type of entity – partnership or S corporation.

Item A: Check the appropriate box(es) for an amended return, final return, or both.

Item B: Check the Change of Address box and file **Form CT-8822**, *Change of Address*, to indicate a change in the PE's physical or mailing address. If the change of address box is checked, you **must** attach a completed Form CT-8822 to Form CT-1065/CT-1120SI.

Item C: Enter the total number of resident noncorporate members as of the close of the PE's taxable year. Enter the total number of nonresident noncorporate members as of the close of the PE's taxable year. Include part-year noncorporate members as nonresidents.

Item D: Enter the amount from Schedule K, Line 1, federal Form 1065 or federal Form 1120S.

Item E: Enter the date the PE first began business and the date the PE first began business in Connecticut.

Item F: Indicate whether the PE owns, directly or indirectly, an interest in Connecticut real property.

Item G: Indicate if a controlling interest in the PE was transferred. If the answer is **Yes**, and the PE owned, directly or indirectly, Connecticut real property, the transferor(s) is liable for the controlling interest transfer tax. Enter the name and Social Security Number (SSN) or FEIN of the transferor(s).

Item H: Indicate if the PE transferred a controlling interest. If the answer is **Yes**, the PE is liable for the controlling interest transfer tax. Enter the name of the entity in which a controlling interest was transferred and its FEIN in the applicable spaces.

For information on the controlling interest transfer tax, see *Other Taxes for Which the Pass-Through Entity May Be Liable.*

Rounding Off to Whole Dollars

You must round off cents to the nearest whole dollar on your return and schedules. Round down to the next lowest dollar all amounts that include 1 through 49 cents. Round up to the next highest dollar all amounts that include 50 through 99 cents. However, if you need to add two or more amounts to compute the amount to enter on a line, include cents and round off **only** the total. If you do not round, DRS will disregard the cents.

Example: Add two amounts (\$1.29 + \$3.21) to compute the total (\$4.50) to enter on a line. \$4.50 is rounded to \$5.00 and entered on the line.

Part I, Schedule A – PE Computation of Composite Tax Due

Do not complete Part I, *Schedule A* and *Schedule B* for members who are:

- Resident noncorporate members;
- Corporate members; or
- Nonresident individuals who elect to be included on **Form CT-G**.

All other members, including members which are PEs, must be included in Part I, *Schedule A* and *Schedule B*.

Line 1: Total Connecticut source income included in composite return

Enter the amount from Part I, *Schedule B*, Line 8, Column C.

Line 2: Tax liability

Multiply the amount entered on Line 1 by 5% (.05) to compute the amount of tax liability. The amount computed should equal the amount entered on Part I, *Schedule B*, Line 9, Column D.

Line 3: Payments made with Form CT-1065/ CT-1120SI ES

Enter the amount of estimated tax paid with Form CT-1065/CT-1120SI ES by the PE on behalf of its nonresident noncorporate members.

Line 4: Payment made with Form CT-1065/ CT-1120SI EXT

If Form CT-1065/CT-1120SI EXT was filed, enter the amount of tax paid with Form CT-1065/CT-1120SI EXT.

Line 5:

Enter any withholding amount paid by a subsidiary PE and reported to the parent PE on Schedule CT K-1.

Line 6:

Add Lines 3 through 5 and enter the total.

Line 7: Overpayment

If Line 6 is more than Line 2, subtract Line 2 from Line 6 and enter the result.

Line 8: Amount of tax owed

If Line 2 is more than Line 6, subtract Line 6 from Line 2 and enter the result.

Line 9: Late payment or filing penalty

The penalty for late payment of the tax due is 10% (.10) of the amount due. In the event that no tax is due, the Commissioner of Revenue Services **may** impose a \$50 penalty for the late filing of any return or report required by law to be filed. However, if a request for extension of time to file a tax return has been granted, no late payment penalty will be imposed if the:

- Amount of tax shown to be due on the return minus the amount of tax paid on or before the original due date of the return equals an amount not greater than 10% of the amount of tax shown to be due on the return; **and**
- Balance due is remitted with the return on or before the extended due date of the return.

Line 10: Late payment interest

If the tax is not paid by the due date, interest is charged at the rate of 1% (.01) per month or fraction of a month from the due date until payment is made.

Line 11: Interest on underpayment of estimated tax

Enter the amount from Part I, *Schedule B*, Line 11, Column F. This is the total interest due on the underpayment of estimated income tax for all nonresident members entered in Part I, *Schedule B*.

Line 12: Balance due with this return

Add Lines 8 through 11 and enter the total. Pay the balance due with this return. Make check or money order payable to the **Commissioner of Revenue Services**. Write the PE's FEIN and **2005 Form CT-1065/CT-1120SI** on the front of the check or money order. Do not send cash. Paper clip (do not staple) the check to the front of the return. Be sure to sign the check. DRS may submit your check to your bank electronically.

Part I, Schedule B – PE Member Composite Return

See Composite Payment of Tax on Page 7.

Do not complete Part I, *Schedule A* and *Schedule B* for members who are:

- Resident noncorporate members;
- Corporate members; or
- Nonresident individuals who elect to be included on **Form CT-G**.

All other members, including members that are PEs, must be included in Part I, *Schedule A* and *Schedule B*.

If there are more than six members included in Part I, *Schedule B*, use Form CT-1065/CT-1120SI, Supplemental Attachment (included in this booklet).

Column A: Member Number

Enter the member number assigned to each nonresident noncorporate member or PE in Part IV.

Column B: Identification Number (of member who is a nonresident noncorporate member or PE) Enter the FEIN or SSN of members who are nonresident noncorporate members or PEs.

Column C: Connecticut Source Income

Enter the member's Connecticut source income. This amount is the total of the amounts entered for the member on Form CT-1065/CT-1120SI, Part VI, Lines 1 through 13. Enter the total on Line 8, Column C. Federal rules apply for restrictions in netting only similar characters of income.

Column D: Tax Liability

Multiply Column C by 5% (.05) and enter the total on Line 9, Column D.

Column E: Payments Made by PE

Enter any tax payment made by the PE on behalf of the member (including payments made with Form CT-1065/CT-1120SI ES, Form CT-1065/CT-1120SI EXT, or Form CT-1065/CT-1120SI). Enter the total on Line 10, Column E.

Column F: Interest

Enter the amount of any interest due for the member. Use **Form CT-2210** to calculate the interest on underpayment. Enter the total on Line 11, Column F.

Part II – Allocation and Apportionment of Income

Complete Part II only if **all** of the following apply:

- The PE has at least one member who is a nonresident noncorporate member or a PE;
- The PE carries on business both within and outside Connecticut; and
- The PE does not maintain books and records that satisfactorily disclose the portion of income, gain, loss, or deduction derived from or connected with Connecticut sources.

The apportionment fraction calculated on Line 8 is used to complete Part VI unless the PE maintains books and records that satisfactorily disclose the portion of income, gain, loss, or deduction derived from or connected with Connecticut sources, in which case those amounts must be used to complete Part VI.

Part II must be completed even if an approved alternative apportionment method under Conn. Agencies Regs. §§12-711(b)-15 and 12-712(d)-1 is used. Attach a detailed explanation of the approved alternative apportionment method used to determine the Connecticut income.

Line 1: Real property owned

Enter in Column A the average value of all real property, wherever located, owned by the PE. Do not include in Column A the average value of real property rented to others or sold, exchanged, or otherwise disposed of during taxable year. Enter in Column B the average value of real property owned by the PE and located in Connecticut. Do not include in Column B the average value of Connecticut real property rented to others or sold, exchanged, or otherwise disposed of during the taxable year.

To determine the average value of real property owned by the PE, add its fair market value at the beginning and the end of the taxable year and divide the sum by two.

Line 2: Real property rented from others

Enter in Column A the value of all real property rented from others by the PE, wherever located. Enter in Column B the value of Connecticut real property rented from others by the PE.

The value of real property rented by the PE from others and included on Line 2 is eight times the gross rent payable during the taxable year for which the return is filed.

Gross rent includes:

- Any amount payable for the use or possession of real property, or any part of it, whether designated as a fixed sum of money or as a percentage of sales, profits, or otherwise;
- Any amount payable as additional rent or in lieu of rent such as interest, taxes, insurance, repairs, or any other amount required to be paid by the terms of a lease or other agreement; **and**
- The yearly amortization applicable to any improvement to real property made by or on behalf of the PE which reverts to the owner or lessor upon termination of a lease or other arrangement.

However, if a building is erected on leased land by or on behalf of the PE, the value of the building is determined in the same manner as if it were owned by the PE.

Line 3: Tangible personal property owned or rented from others

Enter in Column A the average value of all tangible personal property, wherever located and owned by the PE, and the value of all tangible personal property, wherever located and rented from others by the PE.

Enter in Column B the average value of tangible personal property owned by the PE and located in Connecticut and the value of tangible personal property rented from others by the PE and located in Connecticut. To determine the average value of tangible personal property owned by the PE, add its book value at the beginning and at the end of the taxable year and divide the sum by two.

To determine the value of tangible personal property rented from others, multiply by eight the gross rents payable during the taxable year for which the return is filed.

Line 4: Property owned or rented

Add Lines 1, 2, and 3 in Column A and Column B. Enter the result on Line 4 in Column A and Column B. On Line 4, divide the Column B amount by the Column A amount. Carry the result to four decimal places and enter on Line 4 in Column C.

If zeros are entered on Line 4 in both Column A and Column B, do not enter any amount in Column C.

Line 5: Employee wages and salaries

Enter in Column A the total compensation paid to employees during the taxable year in connection with business operations carried on everywhere. Enter in Column B the total compensation paid to employees during the taxable year in connection with business operations carried on in Connecticut. Only enter wages, salaries, and other personal service compensation paid to employees of the PE. Do not include payments to independent contractors, independent sales agents, etc. The compensation paid for services is in connection with operations carried on in Connecticut if the employee works in or travels out of an office or other place of business located in Connecticut.

Divide the Column B amount by the Column A amount. Carry the result to four decimal places and enter in Column C.

If zeros are entered on Line 5 in both Column A and Column B, do not enter any amount in Column C.

Line 6: Gross income from sales and services Enter in Column A total gross sales made and charges for services performed by the PE or by its employees, agents, agencies, or independent contractors of the PE everywhere. Enter in Column B the portion of total gross sales or charges that represents the sales made, or services performed, by the PE or by its employees,

agents, agencies, or independent contractors of the PE in Connecticut. This includes sales made or services performed by employees, agents, agencies, or independent contractors situated at, connected with, or sent out from offices of the PE (or its agencies) located in Connecticut. **Example:** If the sales territory of a salesperson working out of the Connecticut office of the business covers Connecticut, Massachusetts, and Rhode Island, all sales made by the salesperson are allocated to Connecticut and included on Line 6, Column B.

Divide the Column B amount by the Column A amount. Carry the result to four decimal places and enter in Column C.

If zeros are entered on Line 6 in both Column A and Column B, do not enter any amount in Column C.

Line 7: Total (of percentages)

Add Lines 4, 5, and 6 in Column C, and enter the total on Line 7, Column C.

Line 8: Apportionment fraction

Divide Line 7 by three (or the actual number of fractions if less than three). Carry the result to four decimal places and enter on Line 8, Column C. The actual number of fractions is less than 3 if, on Lines 4, 5, or 6, zero was entered in both Column A and Column B.

Part III - Place(s) of Business

Attach a schedule that lists the exact location of each place where the PE carries on business. Briefly describe each place (such as sales office, agency, factory) and identify if the location is rented or owned. Briefly describe the activity at the location shown (such as storage, administration, manufacturing, etc.).

Part IV – Member Information

Complete Part IV for all members.

Assign each member a number and a member type code and list in sequential order. Each member must be assigned the same "Member #" for Part IV, V, and VI. Assign numbers to each member in the following order:

- 1. Nonresident or part-year resident individual ... NI
- 2. Nonresident or part-year resident trust NT
- 3. Nonresident estate NE
- 4. Pass-through entity PE
- 5. Resident individual RI
- 6. Resident trust RT
- 7. Resident estate RE
- 8. Corporate member CM

Enter each member's name and address, Member Type Code, FEIN or SSN (whichever is applicable), and percentage of ownership (enter as a decimal and carry to four places). **Example 1:** If Mary L. Smith is identified as Member #1 in Part IV, Mary L. Smith must also be identified as Member #1 in Parts V and VI. If Mary L. Smith is a resident individual, no information is entered in Part VI for her. Therefore, no entry is made in Part VI for a person identified as Member #1.

Example 2: If X Inc., a corporate member, is identified as Member #49 in Part IV, X Inc. must also be identified as Member #49 in Part VI. Because X Inc. is a C corporation, no information is entered in Part V for X Inc. Therefore, no entry is made in Part V for a person identified as Member #49.

If there are more than eight members, use Form CT-1065/CT-1120SI, Supplemental Attachment. The supplemental attachment is included in this booklet.

Part V - Member's Share of Connecticut Modifications

Complete Part V for all noncorporate members or PEs. Assign each member the same number for Parts IV, V, and VI.

Enter each member's share of Lines 1 through 10.

Additions

Enter the amount of each member's share as a positive number.

Line 1: Interest on state and local government obligations other than Connecticut

Enter the amount of each member's share of interest income derived from state and municipal government obligations, other than obligations of the State of Connecticut or its municipalities, which interest income is not taxed for federal income tax purposes. Do not enter interest income derived from government obligations of Puerto Rico, Guam, American Samoa, or U.S. Virgin Islands.

Line 2: Mutual fund exempt-interest dividends from non-Connecticut state or municipal government obligations

Enter the amount of each member's share of exempt-interest dividends received from a mutual fund derived from state and municipal government obligations other than obligations of the State of Connecticut or its municipalities. If the exempt-interest dividends are derived from obligations of Connecticut and other states, enter only the percentage derived from non-Connecticut obligations. Do not enter exempt-interest dividends derived from government obligations of Puerto Rico, Guam, American Samoa, or U.S. Virgin Islands.

Example: A fund invests in obligations of many states, including Connecticut. Assuming that 20% of the distribution is from Connecticut obligations, the remaining 80% is added back on this line.

Line 3: Certain deductions relating to income exempt from Connecticut income tax

Enter the amount of each member's share of the amount deducted for federal income tax purposes for:

- Interest expense on loans used to buy bonds and securities whose interest is exempt from Connecticut income tax;
- Expenses related to income exempt from Connecticut income tax; and
- Amortizable bond premium on any bond, the interest from which is exempt from Connecticut income tax.

Line 4: Allocated for future use.

Line 5: Other

Use Line 5 to report the amount of each member's share of additions to income not listed on Lines 1 through 3. For example, include the amount of each member's share of:

- Any loss recognized on the sale or exchange of bonds or other obligations of the State of Connecticut or its municipalities;
- The PE's share of any positive Connecticut fiduciary adjustment received from a trust or estate of which the PE is a beneficiary;
- Any interest or dividend income on federal obligations or securities the federal government does not prohibit states from taxing;
- Income taxes imposed under Chapter 229 of the Connecticut General Statutes, and paid to Connecticut by the PE with a composite return on behalf of nonresident members, to the extent deductible by the nonresident members in determining their federal adjusted gross income;
- To the extent deductible in determining federal adjusted gross income, expenses paid for the production or collection of Connecticut tax exempt income, or paid for the management, conservation, or maintenance of property held for the production of the income; **and**
- Amortizable bond premium for the taxable year on any bond, the interest on which is exempt from Connecticut income tax.

Subtractions

Enter the amount of each member's share as a positive number.

Line 6 - Interest on U.S. government obligations Enter the amount of each member's share of interest income derived from U.S. government obligations, to the extent included in federal adjusted gross income, that federal law prohibits states from taxing; for example all U.S. government bond interest such as Savings Bonds Series EE and Series HH or U.S. Treasury bills and notes.

Do not enter the amount of interest earned on Federal National Mortgage Association (Fannie Mae) bonds, Government National Mortgage Association (Ginnie Mae) bonds, and Federal Home Loan Mortgage Corporation (Freddie Mac) securities. Federal law does not prohibit states from taxing income derived from these obligations and this interest is taxed by Connecticut. For more information, including lists of exempt and taxable obligations, see **Policy Statement 2005(2)**, *Connecticut Income Tax on Bonds or Obligations Issued by the United States Government, by State Governments, or Municipalities.*

Line 7: Exempt dividends from certain qualifying mutual funds derived from U.S. government obligations

Enter the amount of each member's share of exempt dividends received from a qualifying mutual fund and derived from U.S. government obligations. A mutual fund is a qualifying fund if, **at the close of each quarter of its taxable year**, at least 50% of the value of its assets consists of U.S. government obligations. The percentage of dividends that are exempt dividends should be reported to the PE by the mutual fund.

Do not enter the amount of income derived from Federal National Mortgage Association (Fannie Mae) bonds, Government National Mortgage Association (Ginnie Mae) bonds, and Federal Home Loan Mortgage Corporation (Freddie Mac) securities. Federal law does not prohibit states from taxing income derived from these obligations and this income is taxable for Connecticut income tax purposes.

Example: A qualifying mutual fund pays a dividend of \$100. Of the \$100 distribution, 55% is attributable to U.S. Treasury bills and 45% to other investments. The amount reported on Line 7 is \$55.

Line 8: Certain expenses related to income exempt from federal income tax but subject to Connecticut tax

Enter the amount of each member's share of interest expense on money borrowed to purchase or carry bonds or securities, whose interest income is subject to Connecticut income tax but exempt from federal income tax, provided this interest was a business expense for the federal taxable year and was not deducted in determining the PE's income.

Line 9: Special depreciation allowance for qualified property placed in service during the preceding year(s)

Enter for each member 25% of the share entered for the member on Line 4 of the:

- 2002 Form CT-1065, *Schedule D*, or 2002 Form CT-1120SI, *Part V*. The remaining 25% of the share will be entered on the comparable line of the 2006 Form CT-1065/CT-1120SI;
- 2003 Form CT-1065, *Schedule D*, or 2003 Form CT-1120SI, *Part V*. The remaining 50% of the share will be entered (in two equal 25% installments) on the comparable line of the 2006 and 2007 Form CT-1065/CT-1120SI; and
- 2004 Form CT-1065/CT-1120SI, *Part V*. The remaining 75% of the share will be entered (in three equal 25% installments) on the comparable line of the 2006, 2007, and 2008 Form CT-1065/CT-1120SI.

Line 10: Other

Report the amount of each member's share of subtractions not listed on Lines 6 through 9. For example, include the amount of each member's share of:

- Any gain recognized on the sale or exchange of bonds or other obligations issued by the State of Connecticut or its municipalities;
- Interest income from federally taxable Connecticut bonds;
- The PE's share of any negative Connecticut fiduciary adjustment received from a trust or estate of which the PE is a beneficiary;
- Any refund or credit for the overpayment of income taxes imposed by any state of the United States or a political subdivision of the United States, or the District of Columbia, to the extent the amount was included in federal adjusted gross income;
- Business expenses incurred in connection with the income or property held to produce income subject to Connecticut income tax but exempt from federal income tax provided these expenses were not deducted in determining PE income; and
- Amortization of bond premium on any bond that provides interest income taxable in Connecticut but exempt from federal income tax provided this amortization was business expense for the taxable year and was not deductible in determining PE income.

Part VI – Member's Share of Connecticut-Sourced Portion of Items From Federal Schedule K-1 (Form 1065 or Form 1120S)

Complete Part VI for all members who are nonresident noncorporate members or PEs.

Assign each member the same number for Parts IV, V, and VI.

Any PE carrying on business both within and outside Connecticut must apportion the amount of each member's share of items of income, gain, loss, or deduction and the related Connecticut modifications to arrive at the Connecticut source income reported in Part VI.

The character of the income (loss) for Connecticut income tax purposes must mirror the character of the income (loss) for federal income tax purposes.

The amounts entered on Lines 1 through 13 should also reflect the amount of the member's share of Connecticut modifications (as reported on Part V, Lines 1 through 10) to the extent the modifications are derived from or connected with Connecticut sources.

Line 1: Ordinary business income (loss)

Enter the Connecticut portion of each member's share of nonseparately stated income or loss.

A PE that maintains books and records that satisfactorily disclose the portion of its nonseparately stated income or loss derived from or connected with Connecticut sources must enter (on Line 1 in the appropriate column) the amount of each member's share of that nonseparately stated income or that nonseparately stated loss as determined from those books and records. The portion of the PE's nonseparately stated income or loss derived from or connected with Connecticut sources (as determined from the PE's books and records) is multiplied by the member's share (%) of that income or loss.

A PE that does not maintain books and records that satisfactorily disclose the portion of its nonseparately stated income or loss derived from or connected with Connecticut sources must use the apportionment fraction computed on Part II, Line 8, or an authorized alternative apportionment method, to determine the portion of any item derived from or connected with Connecticut sources. Multiply the amount of each member's share of nonseparately stated income or nonseparately stated loss by the PE's apportionment fraction as reported on Part II, Line 8, and enter the result on Part VI.

Example 1: Assume that a PE, whose nonseparately stated income is entirely derived from its retail business, maintains books and records that

satisfactorily disclose the portion of the income derived from or connected with each of its retail stores (including its stores in Connecticut). Assume the PE has nonseparately stated income of \$500,000; Member #1's share of the PE's nonseparately stated income is 10% (.10); and the PE's books and records disclose that the portion of its nonseparately stated income derived from or connected with Connecticut sources is \$150,000. The PE must enter \$15,000 (\$150,000 x .10) on Line 1 as the amount of Member #1's share of the PE's nonseparately stated income derived from or connected with Connecticut sources.

Example 2: The facts are the same as in Example 1, except that the PE does not maintain books and records that satisfactorily disclose the portion of its nonseparately stated income derived from or connected with each of its retail stores. Assume that the PE's apportionment fraction as reported on Part II, Line 8, is 40% (.40). The PE must enter 20,000 (($500,000 \times .10$) x .40 = 20,000) on Line 1 as the amount of Member #1's share of the PE's nonseparately stated income derived from or connected with Connecticut sources.

Line 2: Net rental real estate income (loss)

Enter the Connecticut portion of the amount of the member's share attributable to rental activities (gain or loss). The Connecticut portion of amounts attributable to real property located in Connecticut is 100%. The Connecticut portion of amounts attributable to real property located outside Connecticut is 0%.

Line 3: Other net rental income (loss)

Enter the Connecticut portion of the amount of the member's share attributable to rental activities (gain or loss). Unless the PE maintains books and records that satisfactorily disclose the portion of income, gain, loss, or deduction derived from or connected with Connecticut sources, the Connecticut portion is calculated by multiplying the amount of the member's share of the amount from federal Schedule K-1 by the apportionment fraction on Part II, Line 8.

Line 4: Guaranteed payments (Partnerships and LLCs treated as partnerships only)

Enter the Connecticut portion of the amount of each member's share of guaranteed payments made to the member. Unless the PE maintains books and records that satisfactorily disclose the portion of income, gain, loss, or deduction derived from or connected with Connecticut sources, the Connecticut portion is calculated by multiplying the amount of the member's distributive share of guaranteed payments from federal Form 1065, Schedule K-1, by the apportionment fraction on Part II, Line 8.

Line 5: Interest income

Enter the Connecticut portion of the member's share of interest income. Items of income, gain, loss, and deduction derived from or connected with sources within Connecticut do not include items attributable to intangible personal property except to the extent the intangible personal property is employed in a business, trade, profession, or occupation carried on in Connecticut. Unless the PE maintains books and records that satisfactorily disclose the portion of the interest income derived from or connected with Connecticut sources, the Connecticut portion is calculated by multiplying the amount of the member's share of the income from federal Schedule K-1 by the apportionment fraction entered on Part II, Line 8.

Line 6a: Ordinary dividends

Enter the Connecticut portion of the member's share of dividend income. Items of income, gain, loss, and deduction derived from or connected with sources within Connecticut do not include items attributable to intangible personal property except to the extent the intangible personal property is employed in a business, trade, profession, or occupation carried on in Connecticut. For example, dividends from stock used as collateral to secure a business loan (for a Connecticut business) would be income from intangible personal property employed in a Connecticut trade or business and therefore would be subject to Connecticut income tax. Unless the PE maintains books and records that satisfactorily disclose the portion of the dividend income derived from or connected with Connecticut sources, calculate the Connecticut portion by multiplying the amount of the member's share of the income from federal Schedule K-1 by the apportionment fraction entered on Part II, Line 8.

Line 6b: Qualified dividends

Enter the Connecticut portion of the member's share of qualified dividends from Line 6a above.

Line 7: Royalties

Enter the Connecticut portion of the member's share of royalties income. Items of income, gain, loss, and deduction derived from or connected with sources within Connecticut do not include items attributable to intangible personal property except to the extent the intangible personal property is employed in a business, trade, profession, or occupation carried on in Connecticut. Unless the PE maintains books and records that satisfactorily disclose the portion of the royalties income derived from or connected with Connecticut sources, calculate the Connecticut portion by multiplying the amount of the member's share of the income from federal Schedule K-1 by the apportionment fraction entered on Part II, Line 8.

Line 8 - Net short-term capital gain (loss)

Enter the Connecticut portion of the member's share of net short-term capital gain (loss). If the amount relates to the sale of rental property located in Connecticut, the capital gain (loss) is 100% sourced to Connecticut. Items of capital gain (loss) attributable to intangible personal property (such as the sale of stock) are not sourced to Connecticut except to the extent the intangible personal property is employed in a business, trade, profession, or occupation carried on in Connecticut.

Line 9a: Net long-term capital gain (loss)

Enter the Connecticut portion of the member's share of net long-term capital gain (loss). If the amount relates to the sale of rental property located in Connecticut, the capital gain (loss) is 100% sourced to Connecticut. Items of capital gain (loss) attributable to intangible personal property (such as the sale of stock) are not sourced to Connecticut except to the extent the intangible personal property is employed in a business, trade, profession, or occupation carried on in Connecticut.

Line 9b: Collectibles (28%) gain (loss)

Enter the Connecticut portion of the member's share of collectibles gain (loss).

Line 9c: Unrecaptured section 1250 gain

Enter the Connecticut portion of the member's share of I.R.C. §1250 gain.

Line 10: Net section 1231 gain (loss)

Enter the Connecticut portion of the member's share of gain (loss) under I.R.C. §1231.

The Connecticut portion of amounts attributable to real property located in Connecticut is 100%. The Connecticut portion of amounts attributable to real property located outside Connecticut is 0%.

If the amount relates to a trade or business activity, unless the PE maintains books and records that satisfactorily disclose the portion of income, gain, loss, or deduction derived from or connected with Connecticut sources, the Connecticut portion of the member's share of the gain (loss) is calculated by multiplying the amount of the member's share of gain (loss) under I.R.C. §1231 from federal Schedule K-1 by the apportionment fraction on Part II, Line 8.

Line 11: Other income (loss) (Attach schedule) Enter the Connecticut portion of the member's share of other items of income, gain, loss, or deduction not included on Lines 1 through 10 above.

Line 12: Section 179 deduction

Enter the Connecticut portion of the member's share of the deduction allowed under I.R.C. §179.

Unless the PE maintains books and records that satisfactorily disclose the portion of income, gain, loss, or deduction derived from or connected with Connecticut sources, the Connecticut portion is calculated by multiplying the amount of the member's share of the deduction from federal Schedule K-1 by the apportionment fraction on Part II, Line 8.

Line 13: Other deductions

Enter the Connecticut portion of the member's share of other deductions not deducted in arriving at ordinary income (loss) from trade or business activities and separately stated on the federal Schedule K-1.

Unless the PE maintains books and records that satisfactorily disclose the portion of income, gain, loss, or deduction derived from or connected with Connecticut sources, the Connecticut portion is calculated by multiplying the amount of the member's share of the deduction from federal Schedule K-1 by the apportionment fraction on Part II, Line 8.

Schedule CT K-1 Instructions

Complete Schedule CT K-1 for each member other than a corporate member listed on Form CT-1065/ CT-1120SI, Part IV, as follows:

If Member Type Code is:	Complete Schedule CT K-1 Parts:
NI	I, II, and III
NT	I, II, and III
NE	I, II, and III
PE	I, II, and III
RI	Ι
RT	Ι
RE	Ι
СМ	N/A

Specific Instructions for Schedule CT K-1

Part I: Transfer entries for that member from Form CT-1065/CT-1120SI, Part V, Lines 1 through 10.

Part II: Transfer entries for that member from Form CT-1065/CT-1120SI, Part VI, Lines 1 through 13.

Part III, Line 1: Transfer the amount of Connecticut income tax liability reported by the PE for the member on Form CT-1065/CT-1120SI, Part I, *Schedule B*, Column D. Do not include any Connecticut income tax paid by the PE with Form CT-G ES, Form CT-G EXT, or Form CT-G.

Part III, Line 2: Transfer the amount of interest on underpayment of estimated tax paid by the PE on the member's behalf from Form CT-1065/CT-1120SI, Part I, *Schedule B*, Column F.

Signature

Form CT-1065/CT-1120SI must be signed by a general partner or corporate officer. Provide a phone number.

Paid Preparer Signature

Anyone the PE pays to prepare the return must sign and date it. Paid preparers must also enter their SSN or PTIN, their firm's FEIN, and their firm's address and telephone number in the spaces provided.

Paid Preparer Authorization

If the PE wishes to authorize DRS to contact the paid preparer who signed the 2005 tax return to discuss it, check the **Yes** box in the signature area of the return. This authorization applies only to the individual whose signature appears in the *Paid Preparer's Signature* section of the return. It does not apply to the firm, if any, shown in that section.

If the **Yes** box is checked, the PE authorizes DRS to call the paid preparer to answer questions that may arise during the processing of the 2005 Form CT-1065/CT-1120SI. The PE also authorizes the paid preparer to:

- Give DRS any information missing from the return;
- Call DRS for information about processing the PE's return or the status of the PE's refund or payment; **and**
- Respond to certain DRS notices the PE may have shared with the preparer regarding math errors, offsets, and return preparation. The notices will not be sent to the preparer.

The PE is **not** authorizing the paid preparer to receive any refund check, bind the PE to anything (including additional tax liability), or otherwise represent the PE before DRS. The authorization cannot be revoked. However, the authorization will automatically end no later than the due date (without regard to extensions) for filing the 2006 Connecticut Composite Income Tax Return. This is on or before the fifteenth day of the fourth month following the close of the taxable period.

Keep a copy of this return for the PE's records.

Attachments

Attach the following forms and schedules to Form CT-1065/CT-1120SI:

- Federal Form 1065 or federal Form 1120S;
- Form CT-1065/CT-1120SI, Supplemental Attachment (if applicable); and
- Form CT-2210 for each member (if applicable).

Do not attach federal Form K-1 or Schedule CT K-1.

Connecticut Tax Assistance

	For Tax I	nformation	Forms and	Publications		
	DRS Web site					
Internet		gov/DRS	5			
	CONN-TAX		From a touch-tone pho	ne call		
77 1 1	1-800-382-9463 (in-state)	or	1-800-382-9463 (in-state)	and select Option 2, or		
Telephone	860-297-5962 (from anyw	vhere)	860-297-4753 (from any	where)		
	TTY, TDD, and Text Telepl inquiries anytime by calling	hone users only may transmit 860-297-4911.	DRS TaxFax - Call 860-29 attached to your fax machin	97-5698 from the handset ne and select from the menu.		
Write		Department of R Taxpayer Serv 25 Sigourr Hartford CT	ices Division ney Street			
Walk-In	Location	Add	ress	Phone*		
Offices Free personal taxpayer	Bridgeport	10 Middle Street		203-336-7890		
assistance and forms are available by visiting our	Hartford	25 Sigourney Street	t	860-297-5962		
offices, Monday through Friday, 8:00 a.m. to 5:00 p.m.	Norwich	2 Cliff Street		860-425-4123		
Call CONN-TAX for directions to DRS offices.	Hamden	3074 Whitney Aven	ue, Building #2	203-287-8243		
If you require special accommodations,	Waterbury	55 West Main Stree	et, Suite 100	203-805-6789		
please advise the DRS representative.	* All calls are ans	swered at our Custom	er Service Center, not	t at the local office.		

Federal Tax Information

For questions about **federal taxes**, contact the Internal Revenue Service (IRS) at 1-800-829-1040 or visit **www.irs.gov** To order **federal tax forms**, call 1-800-829-3676.

Statewide Services

For information on statewide services and programs, visit the ConneCT Web site at **www.ct.gov**

Department of Revenue Services State of Connecticut 25 Sigourney Street Hartford CT 06106-5032

PRSRT STD U.S. POSTAGE **PAID** HARTFORD CT PERMIT NO. 884 (Rev. 12/05)

Form CT-1065/CT-1120SI Supplemental Attachment

Part I Schedule B – PE Member Composite Return

Α	В	C Connecticut		D		Е	F
Member # (From Part IV)	Identification Number (See instructions.)	Source Income (See instructions.))	Tax Liability (Column C X .05	5)	Payments Made by PE	Interest (Form CT-2210)
	•	•	00		00	00	00
	•	•	00		00	00	00
	•	•	00		00	00	00
	•	•	00		00	00	00
	•	►	00		00	00	00
	•	•	00		00	00	00
	•	•	00		00	00	00
	•	•	00		00	00	00
	•	•	00		00	00	00
	•	•	00		00	00	00
	•	•	00		00	00	00
Total	1		00		00	00	00

Part IV – Member Information

Member #	Member Name and Address (See instructions for order in which to list and Member Type Codes.)	Member Type Code	FEIN or SSN	% Ownership
▶ #				►
▶ #			•	•
▶ #		•		
▶ #		•	•	•
▶ #		•	•	•
▶ #	•	•	•	•
▶ #		•	•	•
▶ #		•	•	•
▶ #			•	•
▶ #				
▶ #				►

Form CT-1065/CT-1120SI Supplemental Attachment (Continued)

Part V Member's Share of Connecticut Modifications

				Member						
4	Additions (Enter all amounts as positive num	nber	s.) ►#		▶#		▶#	_	▶#	_
1.	Interest on state and local government obligations other than Connecticut	1.	•	00		00		00	•	00
2.	Mutual fund exempt-interest dividends from non-Connecticut state or municipal government obligations	2.	•	00		00	►	00	•	00
3.	Certain deductions relating to income exempt from Connecticut income tax	3.	•	00		00		00	•	00
4.	Allocated for future use	4.								
5.	Other - specify:	5.	►	00		00		00	►	00
6.	ubtractions (Enter all amounts as positive Interest on U.S. government obligations Exempt dividends from certain qualifying		bers.)	00		00	•	00	•	00
6.	Interest on U.S. government obligations	6.	,	00		00		00		00
6. 7.	Interest on U.S. government obligations Exempt dividends from certain qualifying mutual funds derived from U.S.	6. 7.			•				•	
6. 7. 8.	Interest on U.S. government obligations Exempt dividends from certain qualifying mutual funds derived from U.S. government obligations Certain expenses related to income exempt from federal income tax but subject to	6. 7. 8.	 Image: A start of the start of	00	>	00	•	00	•	00

Part VI Member's Share of Connecticut-Sourced Portion of Items From Federal Schedule K-1 (Form 1065 or Form 1120S) (Include member's share of Connecticut modifications from Part V.)

Connecticut-sourced portion of items from						Men	nber			
fed	eral Schedule K-1 (Form 1065 or Form 1	120S) ▶#		▶#		▶#		▶#	
1.	Ordinary business income (loss)	1.	•	00	•	00		00		00
2.	Net rental real estate income (loss)	2.		00	•	00		00		00
3.	Other net rental income (loss)	3.		00	•	00		00		00
4.	Guaranteed payments	4.		00	•	00	•	00		00
5.	Interest income	5.		00	•	00		00		00
6a.	Ordinary dividends	6a.	•	00		00	•	00		00
6b.	Qualified dividends	6b.	•	00		00	•	00		00
7.	Royalties	7.	•	00		00	•	00		00
8.	Net short-term capital gain (loss)	8.	•	00	•	00	•	00		00
9a.	Net long-term capital gain (loss)	9a.	•	00		00	•	00		00
9b.	Collectibles (28%) gain (loss)	9b.	•	00	•	00	•	00		00
9c.	Unrecaptured section 1250 gain	9c.	•	00		00	•	00		00
10.	Net section 1231 gain (loss)	10.	•	00		00	•	00		00
11.	Other income (loss) (attach schedule)	11.	•	00	•	00	•	00		00
12.	Section 179 deduction	12.		00	•	00	►	00		00
13.	Other deductions:	13.		00	•	00		00		00

Schedule CT K-1 Member's Share of Certain Connecticut Items

, 2005, and ending For calendar year 2005, or other taxable year beginning

For calendar year 2005, or c	ther taxable year beginning	, 2005, and ending	, 20				
Pass-Throug	h Entity (PE) Information	Member Information					
FEIN	CT Tax Registration Number	Member's SSN or FEIN	□ SSN □ FEIN				
Name		Name					
Number and Street Address	PO Box	Number and Street Address	PO Box				
City or Town	State ZIP Code	City or Town	State ZIP Code				
Amended Schedule C	CT K-1 (check if applicable)	Type of Member (check one): Individual Trust Estate Pass-Through	l Other (specify) n Entity				

-	rt I - Member's Share of Connecticut Modifications	From	Member's Share Form CT-1065/CT-1120SI, Part V
Ad	ditions (Enter all amounts as positive numbers.)	FIOIII	Form C1-1005/C1-112031, Part V
1.	Interest on state and local obligations other than Connecticut	1.	
2.	Mutual fund exempt-interest dividends from non-Connecticut state or municipal government obligations	2.	
3.	Certain deductions relating to income exempt from Connecticut income tax	3.	
4.	Allocated for future use	4.	
	Other - specify	5.	
Sul	otractions (Enter all amounts as positive numbers.)		
6.	Interest on U.S. government obligations	6.	
7.	Exempt dividends from certain qualifying mutual funds derived from U.S. government obligations	7.	
8.	Certain expenses related to income exempt from federal income tax but subject to Connecticut tax \dots	8.	
9.	Special depreciation allowance for qualified property placed in service during the preceding year(s) \dots	9.	
10.	Other – specify	10.	

Part II - Member's Share of Connecticut-Sourced Portion of Items From Federal

-	nedule K-1 (Form 1065 or 1120S)	From F	Member's Share Form CT-1065/CT-1120SI, Part VI
1.	Ordinary business income (loss)	1	,,
2.	Net rental real estate income (loss)	2.	
3.	Other net rental income (loss)	3.	
4.	Guaranteed payments	4.	
5.	Interest income	5.	
6a.	Ordinary dividends	6a.	
6b.	Qualified dividends	6b.	
7.	Royalties	7.	
8.	Net short-term capital gain (loss)	8.	
9a.	Net long-term capital gain (loss)	9a.	
9b.	Collectibles (28%) gain (loss)	9b.	
9c.	Unrecaptured section 1250 gain	9c.	
10.	Net section 1231 gain (loss)	10.	
11.	Other income (loss) (Attach schedule.)	11.	
12.	Section 179 deduction	12.	
13.	Other deductions:	13.	
	rt III - Connecticut Income Tax Information		
1.	Connecticut income tax paid by the PE on the member's behalf as reported on 2005 Form CT-1065/CT-1120SI, Part I, <i>Schedule B</i> , Column E.	1.	
2.	Interest on underpayment of estimated tax paid by PE on the member's behalf as reported on 2005 Form CT-1065/CT-1120SI, Part I, <i>Schedule B</i> , Column F.	2.	

Schedule CT K-1 Instructions

Purpose: A pass-through entity (PE) must furnish **Schedule CT K-1**, *Member's Share of Certain Connecticut Items*, to its members (other than members who are corporate members).

General Instructions for PEs: A PE must complete Part I for resident noncorporate members, nonresident noncorporate members, and members that are pass-through entities. A PE must also complete Parts II and III for nonresident noncorporate members and members that are pass-through entities. A PE is not required to complete any part of Schedule CT K-1 for corporate members.

A PE must furnish Schedule CT K-1 to each member for whom Schedule CT K-1 is completed on or before the fifteenth day of the fourth month following the close of the taxable year (April 15 if the PE's taxable year for federal income tax purposes is the calendar year). If the PE requested an extension of time to file **Form CT-1065/CT-1120SI** by timely filing **Form CT-1065/CT-1120SI EXT**, the deadline for furnishing Schedule CT K-1 to members is automatically extended to the fifteenth day of the tenth month following the close of the taxable year (October 15 if the PE's taxable year for federal income tax purposes is the calendar year). The PE must maintain a copy of each Schedule CT K-1 that it furnishes and provide a copy to DRS upon request.

For definitions of terms used in these instructions, see **Informational Publication 2005(13)**, *Connecticut Income Tax Changes Affecting Pass-Through Entities*.

Specific Instructions for Schedule CT K-1: Complete the member information section, including the member's Social Security Number (SSN) or Federal Identification Number (FEIN). Check the box to indicate if the number is an SSN or FEIN.

Part I: Transfer entries for that member from Form CT-1065/ CT-1120SI, Part V, Lines 1 through 10.

Part II: Transfer entries for that member from Form CT-1065/ CT-1120SI, Part VI, Lines 1 through 13.

Part III, Line 1: Transfer the amount of Connecticut income tax paid by the PE on the member's behalf from Form CT-1065/CT-1120SI, Part I, Schedule B, Column E. Do not include any Connecticut income tax paid by the PE with **Form CT-G ES, Form CT-G EXT**, or **Form CT-G**.

Part III, Line 2: Transfer the amount of interest on the underpayment of estimated tax paid by the PE on the member's behalf from Form CT-1065/CT-1120SI, Part I, *Schedule B*, Column F.

General Instructions for Recipients: Do not attach Schedule CT K-1 to your Connecticut income tax return. Keep it for your records. This information may be needed to prepare future returns or to prepare an amended return.

Members Who Are Resident Individuals: Enter amounts from Schedule CT K-1, Part I, Lines 1 through 5, on Form CT-1040, *Schedule 1*, Lines 31 through 38. Enter amounts from Schedule CT/K3/Pert I, Lines 6 through 10, on Form C1-1040, *Schedule 1*, Lines 40 through 49. Members Who Are Nonresident or Part-Year Resident Individuals: Enter amounts from Schedule CT K-1, Part I, Lines 1 through 5, on Form CT-1040NR/PY, Lines 33 through 40. Enter amounts from Schedule CT K-1, Part I, Lines 6 through 10, on Form CT-1040NR/PY, Lines 42 through 51.

Enter amounts from Schedule CT K-1, Part II, Lines 1 through 13, on the appropriate lines of Form CT-1040NR/PY, Schedule CT-SI.

Enter the amount from Schedule CT K-1, Part III, Line 1, on Form CT-1040NR/PY, on one of the lines for income tax withheld (Lines 20a through 20g). Also enter the PE's FEIN and the Connecticut-source income. Check the box to indicate that the information is from Schedule CT K-1. Enter the amount from Schedule CT K-1, Part III, Line 2, on Form CT-1040NR/PY, Line 31.

A member is not required to file a Connecticut income tax return if the composite income tax payment made by the PE on the member's behalf (and any other composite income tax payment made by any other PE on the member's behalf) satisfies the member's Connecticut income tax liability. The member is required to file a Connecticut income tax return if the composite income tax payment made by the PE on the member's behalf (and any other composite income tax payment made by any other PE on the member's behalf) does not satisfy the member's Connecticut income tax liability or if the member has Connecticut source income other than from one or more PEs.

Members That Are Trusts or Estates: Enter amounts from Schedule CT K-1, Part I, Lines 1 through 5, on Form CT-1041, *Schedule A*, Lines 1 through 5. Enter amounts from Schedule CT K-1, Part I, Lines 6 through 10, on Form CT-1041, *Schedule A*, Lines 7 through 11.

Enter amounts from Schedule CT K-1, Part II, Lines 1 through 13, on the appropriate lines of Form CT-1041, *Schedule CT-1041FA*, Part III, Column B.

Enter the amount from Schedule CT K-1, Part III, Line 1, on Form CT-1041, Line 10. Enter the amount from Schedule CT K-1, Part III, Line 2, on Form CT-1041, Line 22.

For Trusts or Estates Only: Attach Schedule CT K-1 to Form CT-1041 if you claim Connecticut income tax withheld as reported on Schedule CT K-1.

Member That Is a Pass-Through Entity: If a PE is a parent PE, the parent PE must include the following for each of the parent PE's members:

- The amounts from Schedule CT K-1, Part I, Lines 1 through 10, in the amounts entered on the parent PE's Form CT-1065/CT-1120SI, Part V, Lines 1 through 10.
- The amounts from Schedule CT K-1, Part II, Lines 1 through 13, in the amounts entered on the parent PE's Form CT-1065/CT-1120SI, Part VI, Lines 1 through 13.
- The amount from Schedule CT K-1, Part III, Line 1, in the amount entered on the PE's Form CT-1065/CT-1120SI, Part I, *Schedule B*, Column E.
- The amount from Part III, Line 2, in the amount entered on the parent PE's Form CT-1065/CT-1120SI, Part I, *Schedule B*, Column F.

Image: Description of the second street Image: Description of the second street Address (Number and Street) 1. Payment Amount City or Town State	- 20
Address (Number and Street) 1. Payment Amount	
1. Payment Amount	
1. Payment Amount	00
	00
City or Town State ZIP Code	
	If the due date falls on a Saturday, Sunday or legal holiday, the next business day
Check type of PE: D Partnership (including LLC treated as a partnership)	is the due date.
S Corporation	Send completed coupon and payment to:
See the instructions on the reverse for filing requirements. Make check or money order payable to: Commissioner of Revenue Services Write the PE's Federal Employer Identification Number and '2006 Form CT-1065/CT-1120SI ES" on check or money order.	Department of Revenue Services PO Box 2967 Hartford CT 06104-2967

Federal Employer ID Number	Connecticut Tax Re	egistration Number	Payment 2	For Taxable Year Ending	9
Pass-Through Entity (PE) Name		DRS Use O	nly —	- 20	
Address (Number and Street)		1. Payment	tAmount 🕨		00
City or Town	State		ZIP Code		date falls liday, the
Check type of PE: D Partn	ership (including Ll	_C treated as a pa	rtnership)	is the due	2,
				Send comp	pleted co
See the instructions on the r	everse for filing requ	uirements.		Dopartmo	nt of D

Make check or money order payable to: Commissioner of Revenue Services Write the PE's Federal Employer Identification Number and "2006 Form CT-1065/CT-1120SI ES" on check or money order. If the due date falls on a Saturday, Sunday, or legal holiday, the next business day is the due date.

Send completed coupon and payment to:

Department of Revenue Services PO Box 2967 Hartford CT 06104-2967

CT-1065/CT-1120SI ES Instructions

Fill in the ending date of the taxable year of the pass-through entity (PE) for which this payment is made. For calendar year filers, this is December 31, 2006.

A PE is required to make estimated Connecticut composite income tax payments on behalf of each nonresident noncorporate member and each member which is a PE where the expected Connecticut income tax liability on the member's share of the PE's Connecticut source income for the 2006 taxable year is expected to equal or exceed \$1,000.

To determine the amount of the PE's estimated Connecticut composite income tax payment and the 2006 estimated tax due dates, see **2005 Form CT-1065/CT-1120SI**, *Connecticut Composite Income Tax Return and Instructions*. Use Form CT-1065/CT-1120SI ES to make estimated payments.

Form CT-1065/CT-1120SI ES Back (Rev. 12/05)

The required annual payment is the lesser of:

- 90% of the tax shown for the member on the 2006 Form CT-1065/CT-1120SI; or
- 100% of the tax shown for the member on the 2005 Form CT-1065/CT-1120SI.

For definitions of terms used in these instructions and more information, see **Informational Publication 2005(13)**, *Connecticut Income Tax Changes Affecting Pass-Through Entities*, available on the DRS Web site at www.ct.gov/DRS

Form C1-1065/C1-1120SI ES Back (Rev. 12/05)	
&	cut here

CT-1065/CT-1120SI ES Instructions

Fill in the ending date of the taxable year of the pass-through entity (PE) for which this payment is made. For calendar year filers, this is December 31, 2006.

A PE is required to make estimated Connecticut composite income tax payments on behalf of each nonresident noncorporate member and each member which is a PE where the expected Connecticut income tax liability on the member's share of the PE's Connecticut source income for the 2006 taxable year is expected to equal or exceed \$1,000.

To determine the amount of the PE's estimated Connecticut composite income tax payment and the 2006 estimated tax due dates, see **2005 Form CT-1065/CT-1120SI**, *Connecticut Composite Income Tax Return and Instructions*. Use Form CT-1065/CT-1120SI ES to make estimated payments.

The required annual payment is the lesser of:

- 90% of the tax shown for the member on the 2006 Form CT-1065/CT-1120SI; or
- 100% of the tax shown for the member on the 2005 Form CT-1065/CT-1120SI.

For definitions of terms used in these instructions and more information, see **Informational Publication 2005(13)**, *Connecticut Income Tax Changes Affecting Pass-Through Entities*, available on the DRS Web site at www.ct.gov/DRS

Federal Employer ID Number	Connecticut Tax Registration	Number	Payment	For Taxable Year Ending		-
			3			
Pass-Through Entity (PE) Name		DRS Use On	ly			
			_	- 20		
Address (Number and Street)		1. Payment	Amount 🕨		00	
City or Town State			ZIP Code If the due date falls on a Saturda or legal holiday, the next busines			
Check type of PE: DPartne		ed as a par	thership)	is the due dat Send complet		oupon and payment to:
See the instructions on the re Make check or money order p Write the PE's Federal Emplo "2006 Form CT-1065/CT-1120	payable to: Commissioner of over Identification Number a	of Revenue Ind	Services		of Ro 7	evenue Services
(Rev. 12/05)						
£		cut her	е			· · · · · · · · · · · · · · · · · · ·

£		cut he	ere			· · · · · · · · · · · · · · · · · · ·
CT-1065/CT-1120SI ES	Estimated Connect	icut Composit	e Income Ta	x Payment 2	006	
Federal Employer ID Number	Connecticut Tax Regi	stration Number	Payment 4	For Taxable Year Ending		
Pass-Through Entity (PE) Name		DRS Use C	Dnly	- 20		
Address (Number and Street)		1. Paymer	ntAmount 🕨		00	
City or Town State		ZIP Code			on a Saturday, Sunday next business day	
Check type of PE: D Partn	ership (including LLC poration	treated as a pa	artnership)	is the due dat	te.	upon and payment to:
See the instructions on the Make check or money order Write the PE's Federal Emp "2006 Form CT-1065/CT-112	payable to: Commission loyer Identification Num	oner of Revenue ober and	e Services		of Ro 7	evenue Services

CT-1065/CT-1120SI ES Instructions

Fill in the ending date of the taxable year of the pass-through entity (PE) for which this payment is made. For calendar year filers, this is December 31, 2006.

A PE is required to make estimated Connecticut composite income tax payments on behalf of each nonresident noncorporate member and each member which is a PE where the expected Connecticut income tax liability on the member's share of the PE's Connecticut source income for the 2006 taxable year is expected to equal or exceed \$1,000.

To determine the amount of the PE's estimated Connecticut composite income tax payment and the 2006 estimated tax due dates, see 2005 Form CT-1065/CT-1120SI, Connecticut Composite Income Tax Return and Instructions. Use Form CT-1065/CT-1120SI ES to make estimated payments.

Form CT 1065/CT 11208LES Pook (Pov 12/05)

The required annual payment is the lesser of:

- 90% of the tax shown for the member on the 2006 Form CT-1065/CT-1120SI; or
- 100% of the tax shown for the member on the 2005 Form CT-1065/CT-1120SI.

For definitions of terms used in these instructions and more information, see Informational Publication 2005(13), Connecticut Income Tax Changes Affecting Pass-Through Entities, available on the DRS Web site at www.ct.gov/DRS

Form C1-1065/C1-112051 ES Back (Rev. 12/05)		
£	. cut here	

CT-1065/CT-1120SI ES Instructions

Fill in the ending date of the taxable year of the pass-through entity (PE) for which this payment is made. For calendar year filers, this is December 31, 2006.

A PE is required to make estimated Connecticut composite income tax payments on behalf of each nonresident noncorporate member and each member which is a PE where the expected Connecticut income tax liability on the member's share of the PE's Connecticut source income for the 2006 taxable year is expected to equal or exceed \$1,000.

To determine the amount of the PE's estimated Connecticut composite income tax payment and the 2006 estimated tax due dates, see 2005 Form CT-1065/CT-1120SI, Connecticut Composite Income Tax Return and Instructions. Use Form CT-1065/CT-1120SI ES to make estimated payments.

The required annual payment is the lesser of:

- 90% of the tax shown for the member on the 2006 Form CT-1065/CT-1120SI; or
- 100% of the tax shown for the member on the 2005 Form CT-1065/CT-1120SI.

For definitions of terms used in these instructions and more information, see Informational Publication 2005(13), Connecticut Income Tax Changes Affecting Pass-Through Entities, available on the DRS Web site at www.ct.gov/DRS (Rev. 12/05)

Form CT-1065/CT-1120SI EXT Application for Extension of Time to File Connecticut Composite Income Tax Return

See instructions on reverse before completing this form.

	Name of Pass-Through Entity (PE)			Federal Employe	er Identification Number
Taxpayer (Please	Number and Street	PO Box		DRS Use Only	- 20
Type or Print)	City or Town	State	ZIP Code	Connecticut Tax	Registration Number
An e	This is not an extensi Payment must be included if any tax extension granted by the Internal Revenue Service	is due or inter	est and penaltie		icut filing date.
Type of P	E: D Partnership (including LLC treated as a p	artnership)	J S Corporati	on	
Return, an	six-month extension of time, to October 15, 2006 , d the same six-month extension of time to furnish S or calendar year 2005, or until	Schedule CT K	K-1 , Member's S	hare of Certain	Connecticut Items, to
Income Tax	xtension has been requested on federal Form 7004, A : Return, for calendar year 2005, or ar beginning, 2005,				
If No , the rea	ason for the Connecticut extension is:				
	Notification will be sent only				
1 Total (Connecticut composite income tax liability for 2005. (-		
	ount must be entered on Line 1. If no tax is due, enter				00
	005 estimated Connecticut composite income tax pa rerpayment credited to 2005.	•		2	00
	cticut composite income tax balance due (Subtract L full with this form. If Line 2 is greater than Line 1, en	3	00		
Make chec	k or money order payable to: Commissioner of Re	venue Service	s. The Departm	nent of Revenue	Services (DRS) may

submit your check to your bank electronically.

Write the PE's Federal Employer ID Number and "2005 Form CT-1065/CT-1120SI EXT" on the check or money order.

Mail to: Department of Revenue Services PO Box 2967 Hartford CT 06104-2967

Declaration: I declare under penalty of law that I have examined this return (including any accompanying schedules and statements) and, to the best of my knowledge and belief, it is true, complete, and correct. I understand the penalty for willfully delivering a false return or document to DRS is a fine of not more than \$5,000, or imprisonment for not more than five years, or both. The declaration of a paid preparer other than the taxpayer is based on all information of which the preparer has any knowledge.

	Signature of General Partner or Corporate Officer	Title	Date	Telephone Number
Sign Here				()
Keep a copy of this	Paid Preparer's Signature		Date	Preparer's SSN or PTIN
return for your records.	Firm's Name and Address			Federal Employer ID Number
2				Telephone Number
				()

Form CT-1065/CT-1120SI EXT Instructions

Purpose

Use Form CT-1065/CT-1120SI EXT, Application for Extension of Time to File Connecticut Composite Income Tax Return, to request a six-month extension of time to file a Connecticut Composite Income Tax Return and the same six-month extension of time to furnish Schedule CT K-1, *Member's Share of Certain Connecticut Items*, to members. It will not be necessary to include a reason for the Connecticut extension request if an extension request has already been filed with the Internal Revenue Service for the PE on federal Form 7004.

If federal Form 7004 was not filed, the PE can apply for a six-month extension to file **Form CT-1065/CT-1120SI**, *Connecticut Composite Income Tax Return*, provided there is reasonable cause for the request.

How to Get an Extension of Time to File

To get a Connecticut filing extension, the PE **must** complete and file Form CT-1065/CT-1120SI EXT on or before the due date of the return and pay the amount shown on Line 3.

We will notify you only if the extension request is denied.

Form CT-1065/CT-1120SI EXT **only extends the time to file** Form CT-1065/CT-1120SI and the time to furnish Schedule CT K-1 to members. Form CT-1065/CT-1120SI EXT **does not extend the time to pay** the amount of tax due.

Form CT-1127, *Application for Extension of Time for Payment of Income Tax,* must be filed to extend the due date for any payment due with this extension.

Interest and Penalty

In general, interest and penalty apply to any portion of the tax that is not paid on or before the original due date of the return. Interest is computed on the underpayment of tax at 1% (.01) per month or fraction of a month computed from the original due date to the date of payment.

Late Payment Penalty: The penalty for underpayment of tax is 10% (.10) of the tax due.

Late Filing Penalty: If no tax is due, the Commissioner of Revenue Services may impose a \$50 penalty for the late filing of any return or report that is required by law to be filed.

When to File Form CT-1065/CT-1120SI EXT

If you are filing a calendar-year Form CT-1065/CT-1120SI, file Form CT-1065/CT-1120SI EXT on or before April 15, 2006. If the due date falls on a Saturday, Sunday, or legal holiday, the next business day is the due date. If you are filing Form CT-1065/CT-1120SI for a taxable year other than the calendar year, file Form CT-1065/CT-1120SI EXT on or before the fifteenth day of the fourth month following the close of the taxable year.

Required Information

Enter the PE's name, address, Federal Employer Identification Number (FEIN), and the Connecticut Tax Registration Number (if applicable).

Signature

This form must be signed by a general partner or corporate officer.

Paid Preparer Signature

Anyone you pay to prepare the return must sign and date it. Paid preparers must also enter their Social Security Number (SSN) or Preparer Tax Identification Number (PTIN) and their firm's FEIN, name, address, and telephone number in the spaces provided.

Others Who May Sign

Anyone with a signed Power of Attorney on file may sign on your behalf.

If a general partner or corporate officer is unable, by reason of illness, absence, or other good cause, to sign a request for an extension, any person standing in a close personal or business relationship (including attorneys, accountants, and enrolled agents) to the general partner or corporate officer may sign the request on his or her behalf and will be considered a duly authorized agent for this purpose, provided the request sets forth the reasons for a signature other than that of a general partner or corporate officer, and states the relationship existing between the general partner or corporate officer and the signer.

Where to File

Mail to: Department of Revenue Services PO Box 2967 Hartford CT 06104-2967 (Rev. 12/05)

Form CT-2NA Connecticut Nonresident Income Tax Agreement/ Election to Be Included in a Group Return

See the instructions below.

Nonresident Individual's Taxal	Ionresident Individual's Taxable Year			Taxable Year of Pass-Through Entity (PE)				
Beginning,, and Ending,			_ Beginning ,	Beginning , , and Ending,				
Nonresident Individual's N	ame and Mailing	Address	PE's Name and Mailing Addres	PE's Name and Mailing Address				
Name			Name					
Number and Street Address		PO Box	Number and Street Address		PO Box			
City or Town	State	ZIP Code	City or Town	State	ZIP Code			
Social Security Number	Spouse's Soci	al Security Number	Connecticut Tax Registration Number Federal Employer ID Numb					
Internal Revenue Service Cent	er Where the Nonres	ident Individual's Fed	eral Return Is Filed					

Purpose: A qualified nonresident member of a PE files Form CT-2NA to elect to be included in **Form CT-G**, *Connecticut Group Income Tax Return*.

Who May File: Any individual who is a qualified electing nonresident member of a PE doing business in Connecticut or having income, gain, loss, or deduction derived from or connected with Connecticut sources is eligible to elect to be included in a Form CT-G to be filed by the PE. A PE is eligible to file Form CT-G for a taxable year if it has two or more qualified electing nonresident members for that taxable year. The qualified electing nonresident members must all have the same taxable year.

A qualified electing nonresident member is any individual who is a:

- Shareholder of an S corporation doing business in Connecticut or having any income, gain, loss, or deduction derived from or connected with Connecticut sources; or
- Partner of a partnership or member of an LLC treated as a partnership for federal income tax purposes doing business in Connecticut or having any income, gain, loss, or deduction derived from or connected with Connecticut sources; or
- Beneficiary of a trust or estate having any income, gain, loss, or deduction derived from or connected with Connecticut sources.

Filing Form CT-G is considered the filing of multiple separate returns and meets the filing requirements otherwise imposed on nonresident individuals by the Connecticut Income Tax Act. The Department of Revenue Services (DRS) retains the right to require the filing of **Form CT-1040NR/PY**, *Connecticut Nonresident or Part-Year Resident Income Tax Return*, by any of the members. However, a qualified electing nonresident member may not revoke an election to be included in Form CT-G, or elect to be included in Form CT-G, after the fifteenth day of the fourth month following the close of the PE's taxable year.

When and Where to File: A qualified nonresident member electing to be included in Form CT-G must complete and file Form CT-2NA with the PE prior to the filing of Form CT-G by the PE. The due date for Form CT-G is the fifteenth day of the fourth month following the close of the taxable year of the qualified electing nonresident members. The PE must keep Form CT-2NA in its permanent records, and make a copy available to DRS upon request. Once Form CT-2NA is timely filed by a member for a taxable year, the member's election remains in effect for succeeding taxable years unless the gualified electing nonresident member revokes the election by providing written notice of the revocation to the PE. No revocation will be effective prior to the taxable year of the qualified electing nonresident member following the taxable year during which written notice of the revocation was provided to the PE. The PE must keep and maintain the written notices in its permanent records and make them available to DRS upon request.

Declaration: I declare that I meet all of the following conditions for the taxable year: I was a nonresident individual for the entire taxable year; I did not maintain a permanent place of abode in Connecticut at any time during the taxable year; neither I nor my spouse (if a joint federal income tax return is or will be filed) had income derived from or connected with Connecticut sources other than one or more pass-through entities for the taxable year; I waive my right to claim any Connecticut personal exemption and any Connecticut personal credit for the taxable year; I waive my right to request an extension of time to pay the Connecticut income tax; I did not have a Connecticut alternative minimum tax liability for the taxable year; I consent and agree to be subject to personal jurisdiction in Connecticut for purposes of the collection of Connecticut income tax, together with any additions to tax, interest, and penalties, for the taxable year; and I authorize the PE to designate a member who will act as my agent (and that of the other qualified electing nonresident member) in filing the group return. This agreement is binding upon my heirs, representatives, assigns, successors, executors, and administrators.

Purpose: There is an annual business entity tax (BET) of \$250. The BET applies to each of the following entities if the entity is required to file an annual report with the Connecticut Secretary of the State:

- S Corporation;
- Limited Liability Partnership;
- Limited Partnership; or
- Limited Liability Company that, for federal income tax purposes, is either treated as a partnership (if it has more than one member) or disregarded as an entity separate from its owner (if it has one member).

These entities must file **Form OP-424**, *Business Entity Tax Return*, and pay the tax on or before the due date.

Required Information: Enter the entity's taxable year, Connecticut Tax Registration Number, Federal Employer Identification Number, and Connecticut Secretary of the State Identification Number in the spaces provided at the top of Form OP-424.

Due Date: The business entity tax must be paid to the Department of Revenue Services (DRS) by the entity on or before the fifteenth day of the fourth month (April 15 for calendar year filers) following the close of each taxable year of the entity. An entity's taxable year is its taxable year for federal income tax purposes.

If the due date falls on a Saturday, Sunday, or legal holiday, the next business day is the due date.

Interest: If the tax is not paid by the due date, interest is computed on any unpaid tax at the rate of 1% (.01) per month or fraction of a month from the due date until the date of payment.

Penalty: The penalty for late payment of the tax due is \$50.

Waiver of Penalty: DRS may waive all or part of the penalty when it is proven that the failure to pay the tax on time was due to a reasonable cause and was not intentional or due to neglect. Before a penalty waiver can be granted, all tax and interest must be paid. Interest cannot be waived.

Signature: This return must be signed by a general partner if the entity is a partnership, or, if the entity is a limited liability company, by anyone with authority to sign the return. If the entity is an S corporation, an officer must sign the return.

Where to File: Send your completed Form OP-424 and payment to:

Department of Revenue Services PO Box 2936 Hartford CT 06104-2936

Make check or money order payable to: **Commissioner** of **Revenue Services**. To ensure proper posting of your payment, write "2005 Form OP-424" and your Connecticut Tax Registration Number on your check or money order.

For more information, see **Special Notice 2002(11)**, *Business Entity Tax*, and **Informational Publication 2003(15)**, *Q & A on the Business Entity Tax*, or contact the DRS Taxpayer Services Division at 1-800-382-9463 (in-state) or 860-297-5962 (from anywhere).

The entity may use *Fast-File* to file admissions and dues tax, attorney occupational tax, business entity tax, business use tax, estimated corporation business tax, nursing home user fee, or withholding tax returns over the Internet. Visit the DRS Website at www.ct.gov/DRS and click on *File/Register OnLine*.

For Taxable Year Ending Connecticut Tax Registration Number	Federal Employer ID Number		Secreta	ry of S	State ID Number	DRS USE ONLY	
► ►						▶ -	- 20
1. Business Entity Tax		1.	\$250	00	Make check or money Commissioner of Re		
2. If late: Enter penalty. (See Penalty above.)		2.		00 Mail to: Department of Revenue S PO Box 2936		936	es
3. If late: Enter interest. (See Interest above.)		3.		00	Hartford CT 06104-2936 Declaration: I declare under penalty of		of law that
4. Total amount due. (Add Lines 1, 2, and 3.) En	nter total here.	4.		00			
Please correct your name					I understand the pen return or document to \$5,000, or imprisonm or both.	o DRS is a fine of	not more that
and address if					Sign Here	Da	ie

Detach and return bottom portion in envelope provided.

Form CT-G



Connecticut Group Income Tax Return

Use this form for qualified electing **nonresident** individuals who are partners, LLC members, shareholders of S corporations, or beneficiaries of trusts or estates. Complete this return in blue or black ink only.

	For calendar year 2005, or other taxable year ►begi	nning	, 2005, ►endin	g	
Name	of Pass-Through Entity (PE)			Federal Employer	ID Number
► Nieura la	an and Otract		•		
Numb	er and Street	PO Box		DRS Use Only	- 20
City or	Town	State	ZIP Code	Connecticut Tax Re	
			•	•	
	of PE filing this return (check box): ► Partnership		► Scorporation	Estate	► Trust
	nded return (check box): number of partners, LLC members, shareholders, of	or beneficiaries	included in this are	up return 🕨	
	······································				
1.	Income tax (Total of amounts from Schedule G, Column E	Ο)		1	00
2.	Estimated tax paid (Total of amounts from Schedule G, Co	olumn E)		2	00
3.	Amount paid with extension request (if any)			3	00
4.	Enter the total payments. (Add Line 2 and Line 3.)			4	00
5.	If Line 4 is greater than Line 1, subtract the amount on Li and enter the amount of overpayment to be credited to 2				00
6.	If Line 1 is greater than Line 4, subtract the amount on Li and enter the tax due.				00
7.	If late: Enter penalty. (Multiply Line 6 by 10% (.10). See i	instructions.)			00
8.	If late: Enter interest. (Multiply Line 6 by number of mont	,			00
	multiply the result by 1% (.01).)			8	00
9.	Interest for underpayment of estimated tax (Total of amo	unts from Sched	ule G, Column F)		00
10.	Balance Due (Add Lines 6 through 9.)			10	00

Make check or money order payable to: Commissioner of Revenue Services

Write Federal Employer ID Number and 2005 Form CT-G on your check or money order.

The Department of Revenue Services (DRS) may submit your check to your bank electroncially.

Mail to: Department of Revenue Services

PO Box 5019

Hartford CT 06102-5019

Declaration: I declare under penalty of law that I have examined this return (including any accompanying schedules and statements) and, to the best of my knowledge and belief, it is true, complete, and correct. I understand the penalty for willfully delivering a false return or document to DRS is a fine of not more than \$5,000, or imprisonment for not more than five years, or both. The declaration of a paid preparer other than the taxpayer is based on all information of which the preparer has any knowledge.

SIGN HERE	Signature of General Partner, LLC Member, Fiduciary, or Officer	Date	May DRS contact the preparer shown below about this return?
Keep a copy	Title	Telephone Number	Yes No (See instructions, Page 9)
of this return for	Paid Preparer's Signature	Date	Preparer's SSN or PTIN
your records	Firm's Name and Address	Federal Employer ID Number	Telephone Number

Schedule G Group Income Tax Schedule

Name of PE

Member Information

А	ВС		D	Е	F		
Social Security Number	Name and Address	Share of Connecticut Source Income		Connecticut Income Tax (ColumnCx.05)	Share of Estimated Tax Paid	Form CT-2210 Underpayment Interest	
•			00	00	00	00	
•		•	00	00	00	00	
•		•	00	00	00	00	
•		•	00	00	00	00	
•		•	00	00	00	00	
•		•	00	00	00	00	
•		•	00	00	00	00	
•			00	00	00	00	
•		•	00	00	00	00	
•			00	00	00	00	
•			00	00	00	00	
•		•	00	00	00	00	
•		•	00	00	00	00	
•			00	00	00	00	
•		•	00	00	00	00	
•			00	00	00	00	
•		•	00	00	00	00	
•		•	00	00	00	00	
•		► \////////////////////////////////////	00	00	00	00	
TOTALS				00	00	00	

FORM CT-G

This booklet contains:

- Form CT-G
- Form CT-G EXT
- Form CT-G ES
- Form CT-2NA



2005 Connecticut **Group Income Tax Return and Instructions**

Dear Taxpayer:

The Connecticut Department of Revenue Services (DRS) makes every effort to provide taxpayers with the most comprehensive information to meet their state tax filing needs. The Connecticut Group Income Tax Return streamlines reporting of eligible nonresident taxpayers, resulting in time-savings for them and greater efficiencies for DRS.

At DRS, our goal is to provide taxpayers with excellent customer service and a user-friendly approach to tax administration. If you have questions about Connecticut taxes or filing this return, you can reach DRS Taxpayer Services staff by e-mail, phone, or letter. The back cover of this booklet lists all the ways you can access this Agency including the DRS Web site, which is available anytime to provide you with access to forms, publications, and information.

As always, we welcome your comments and ideas about how we can improve the way we do business.

Sincerely,

Pam Law Commissioner of Revenue Services

Taxpayer information is available on our Web site: www.ct.gov/DRS

Department of Revenue Services walk-in locations and telephone numbers are listed on the back cover.

CONN-TAX

If you have a touch-tone phone, you can obtain important tax information anytime from CONN-TAX, the Department of Revenue Services information line. Call 1-800-382-9463 (in-state) or 860-297-5962 (from anywhere), press 4 to be connected to the recorded tax information menu, then press 1 to select Recorded Income Tax Information. Enter the three-digit number next to the topic of your choice (listed below), or follow the prerecorded instructions.

General Income Tax Information 107 Amending a Connecticut return

- 101 Important income tax changes
- 102 How to choose the correct form and filing method
- 103 Where to get forms and assistance
- 104 Requesting a filing extension
- 105 Filing a decedent's return
- 106 Filing an error-free return

Income Tax Filing Requirements, Residency, and Filing Status

- 201 Who must file a Connecticut return?
- 202 What is gross income?

301 Individual use tax

302 Gift and estate tax

- 203 Who is a resident, nonresident, or part-year resident?
- 204 What is Connecticut source income of a nonresident?

Individual Use Tax, Gift Tax, and Other Income Tax Returns

- 305 Partnership information and composite income tax
 - 306 Group return for shareholders, partners, and beneficiaries
- 303 Income tax on trusts and estates 304 S corporation information and composite income tax

Completing Form CT-1040 or Form CT-1040NR/PY

- 401 Tax status of U.S. government obligations
- 402 Tax status of state or local obligations
- 403 Residents and part-year residents who paid income tax to another jurisdiction
- 404 Deferred compensation
- 405 Pension income, Social Security benefits, and Individual Retirement Accounts

Estimated Income Tax Requirements

- 501 Who must estimate?
- 502 Withholding instead of making estimates
- 503 Estimated income tax form
- 504 When to file and how much to pay
- **Questions on Telefiling and Webfiling** 601 Who is eligible to **Telefile**?
- 602 Tips for successful Telefiling
- 603 What if I make a mistake while **Telefiling**?

Extended Telephone Hours for the Filing Season:

Monday, January 30 (until 7 p.m.)

Monday, February 6 (until 7 p.m.)

Extended Telephone Personal Assistance and Walk-In Hours:

(25 Sigourney Street, Hartford Only)

Saturday, April 15 (from 9 a.m. to 12 p.m.) Monday, April 17

(until 8 p.m.)

Page 2

- 604 WebFiling
- 605 What if I make a mistake while WebFiling?

- 406 Modifications to federal adjusted gross income 407 Connecticut alternative minimum tax
- 409 Questions about a state tax refund

- 205 Members of the armed forces
- 206 Student's filing requirements
- 207 Dependent children's filing requirements

108 Getting a copy of a previously filed return 109 Offsets of state income tax refunds

110 Deducting Connecticut income tax when

completing your federal income tax return

- 208 What is your filing status?
- 209 Title 19 recipients

- - 408 Property tax credit

505 Annualization of income

506 Interest on underpayments 507 Farmers and fishermen

What's New

Abusive Tax Shelters

The Connecticut General Assembly has passed legislation mandating specific disclosure requirements for taxpayers participating in any abusive tax shelter designated by the Internal Revenue Services (IRS) as a **listed transaction**. For audits of income tax returns or corporation business tax returns beginning on or after January 1, 2006, a penalty of 75% of the amount of the deficiency may be imposed when it appears that any part of the deficiency is due to a failure to disclose a **listed transaction**.

To fulfill the Connecticut disclosure requirement, any taxpayer (individual or entity) that has participated in a listed transaction must file a completed **Form CT-8886**, *Connecticut Listed Transaction Disclosure Statement*, with DRS. Form CT-8886 must

be filed for each taxable year for which a taxpayer participates in a listed transaction.

Also, promoters of abusive tax shelters may be subject to a penalty of 50% of the gross income received from the marketing, soliciting, sale, or promotion of abusive tax shelters if such promotion affects tax returns required to be filed with the Commissioner.

The legislation also increases the time limit for conducting audits of abusive transactions from three years to six years after the return was filed.

Visit the DRS Web site at **www.ct.gov/DRS** for more information on abusive tax shelters.

Table of Contents

General Information	4
How to Get Help	4
How to Get Additional Forms and Publications	4
References to Pass-Through Entity and Member	4
Who May File Form CT-G	4
Connecticut Source Income of a Nonresident Member	5
Who May Be Included in Form CT-G	5
After-Discovered Income of a Member	5
When to File Form CT-G	5
Amended Returns	6
Where to File	6
Extension Request	6
Interest and Penalties Interest 7	
Penalty for Late Payment or Late Filing 7 Penalty for Failure to File 7	

Waiver of Penalty	.7
Rounding Off to Whole Dollars	.7
Estimated Group Income Tax Payments	.7
Installment Amounts and Due Dates 8	
Annualized Income Installment Method 8	
Recordkeeping	.8
Copies of Returns	.8
2006 Estimated Tax Due Dates	. 8
Form CT-G Instructions	. 9
General Instructions	.9
Line Instructions	. 9
Signature	.9
Paid Preparer Signature	.9
Paid Preparer Authorization	.9
Schedule G Instructions	10
PEs Other Than Trusts or Estates 10	
Trusts or Estates 10	
Connecticut Tax Assistance Back Cov	er

General Information

How to Get Help

The Department of Revenue Services (DRS) is ready to help you and offers several resources where you can get answers to Connecticut tax questions. Visit the DRS Web site at **www.ct.gov/DRS** or for personal assistance, refer to the back cover of this booklet for a list of DRS walk-in offices and telephone numbers. DRS offices are open Monday through Friday, 8:00 a.m. to 5:00 p.m.

Personal telephone assistance is available Monday through Friday, 8:30 a.m. to 4:30 p.m. Extended hours are offered, see *Page 2*. Automated information may answer your questions anytime. Call CONN-TAX, the DRS information line or visit the DRS Web site for details.

How to Get Additional Forms and Publications

Download and print Connecticut tax forms and publications anytime from the DRS Web site at **www.ct.gov/DRS** Forms are also available during regular business hours at any of the DRS walk-in offices and the other sources listed on the back cover of this booklet. You may also download the 2005 Connecticut Package X from the DRS Web site.

References to Pass-Through Entity and Member

References in this booklet to *pass-through entity (PE)* should be read as including a partnership (including a

limited liability company (LLC) treated as a partnership), an S corporation, a trust or an estate. References in this booklet to *member* should be read as including a partner of a partnership (including a member of an LLC treated as a partnership), a shareholder of an S corporation, and a beneficiary of a trust or estate. See chart below.

Who May File Form CT-G

A PE doing business in Connecticut, or having income, gain, loss, or deduction derived from or connected with sources within Connecticut, may file **Form CT-G**, *Connecticut Group Income Tax Return*, on behalf of its qualified electing nonresident members. Form CT-G may be filed only by a PE with **two or more qualified electing nonresident members** in a taxable year. All qualified electing nonresident members must have the same taxable year. However, whether or not Form CT-G is filed, a PE is required to file **Form CT-1065/CT-1120SI**, *Connecticut Composite Income Tax Return*.

A *qualified electing nonresident member* is one who meets **all** of the following conditions:

- The member was a **nonresident** individual for the entire taxable year;
- The member did not maintain a permanent place of abode in Connecticut at any time during the taxable year;

	Should be read as including:			
References to:	Partnership	S Corporation	Trust or Estate	
Pass-through entity (PE)	Partnership (including an LLC treated as a partnership)	S corporation	Trust or Estate	
Member	Partner of a partnership (or member of an LLC)	Shareholder of an S corporation	Beneficiary of a trust or estate	
Nonresident member's share of PE's income, gain, loss, or deduction derived from or connected with Connecticut sources	Nonresident partner or member's distributive share of a partnership or limited liability company's income, gain, loss, or deduction derived from or connected with Connecticut sources	Nonresident shareholder's pro rata share of an S corporation's income, gain, loss, or deduction derived from or connected with Connecticut sources	Nonresident beneficiary's share of a trust or estate's income, gain, loss, or deduction derived from or connected with Connecticut sources	
Form CT-1065/CT-1120SI	Form CT-1065/CT-1120SI	Form CT-1065/CT-1120SI	Form CT-1041	

- The member (or his or her spouse, if a joint federal income tax return is or will be filed) did not have income, gain, loss, or deduction derived from or connected with Connecticut sources other than from one or more PEs;
- The member waives the right to claim any Connecticut personal exemption and any Connecticut personal credit;
- The member does not have a Connecticut alternative minimum tax liability for the taxable year; and
- The member elects to be included on Form CT-G, by completing and delivering to the PE Form CT-2NA, Connecticut Nonresident Income Tax Agreement/ Election to Be Included in a Group Return, prior to the filing of Form CT-G by the PE. By making this election, the member expressly consents to personal jurisdiction in Connecticut for Connecticut income tax purposes and waives his or her right to request, on his or her own behalf or with others, an extension of time to pay Connecticut income tax. This election is binding upon the member's heirs, representatives, assigns, successors, executors, and administrators.

Connecticut residents may not be included on Form CT-G.

Connecticut Source Income of a Nonresident Member

Connecticut source income of a nonresident member is income derived from or connected with Connecticut sources when the:

- Income is attributable to ownership or disposition of real or tangible personal property within Connecticut including, but not limited to the income from the rental or sale of the property;
- Income is attributable to compensation for services performed in Connecticut or income from a business, trade, profession, or occupation carried on in Connecticut; **or**
- Nonresident individual is a member of a PE doing business in Connecticut, or having any income, gain, loss, or deduction derived from or connected with Connecticut sources.

Who May Be Included in Form CT-G

Only members who are nonresident individuals may elect to be included in Form CT-G. All qualified members of the PE need not be included. Each member makes his or her own decision as to whether or not to be included in Form CT-G. The filing of Form CT-G will be considered to be a group of separate returns meeting the individual filing requirements imposed by the Connecticut Income Tax Act. DRS retains the right to require the filing of **Form CT-1040NR/PY**, *Connecticut Nonresident or Part-Year Resident Income Tax Return*, by any member.

A nonresident member may not revoke an election to be included in Form CT-G, or elect to be included in Form CT-G, after the fifteenth day of the fourth month following the close of the member's taxable year.

After-Discovered Income of a Member

If, after Form CT-G has been filed, a qualified electing nonresident member who was included on Form CT-G discovers that he or she has income, gain, loss, or deduction derived from or connected with Connecticut sources other than that reported on Form CT-G, the member must:

- File Form CT-1040NR/PY on his or her own behalf;
- Report all income, gain, loss, or deduction derived from or connected with sources within Connecticut (including income previously reported on the group return) on the member's own Form CT-1040NR/PY;
- Include in total payments reported on Form CT-1040NR/PY, the tax previously paid on behalf of the member with Form CT-G; and
- Attach a copy of Form CT-G.

When to File Form CT-G

Form CT-G is due on or before the fifteenth day of the fourth month following the close of the taxable year (April 15 for calendar year taxpayers). If the due date falls on a Saturday, Sunday, or legal holiday, the next business day is the due date. The return will meet the timely filed and timely payment rules if the U.S. Postal Service cancellation date, or the date recorded or marked by a designated private delivery service (PDS) using a designated type of service, is on or before the due date. Not all services provided by these designated PDSs qualify. The following are the designated PDSs and designated types of service at the time of publication:

 DHL Express (DHL) DHL Same Day Service DHL Next Day 10:30 a.m. DHL Next Day 12:00 p.m. DHL Next Day 3:00 p.m. DHL 2nd Day Service 		
Federal Express (FedEx) • FedEx Priority Overnight • FedEx Standard Overnight • FedEx 2Day • FedEx International Priority • FedEx International First	 United Parcel Service (UPS) UPS Next Day Air UPS Next Day Air Saver UPS 2nd Day Air UPS 2nd Day Air A.M. UPS Worldwide Express Plus UPS Worldwide Express 	

This list is subject to change. See **Policy Statement 2005(4)**, *Designated Private Delivery Services and Designated Types of Service*.

If Form CT-G is filed late or all the tax due is not paid with the return, see *Interest and Penalties* to determine if interest and penalty must be reported with this return.

Where to File

Make check or money order payable to the Commissioner of Revenue Services, and paper clip the check or money order to the front of your return. Do not staple. DRS may submit your check to your bank electronically.

Mail Form CT-G to:

Department of Revenue Services PO Box 5019 Hartford CT 06102-5019

Extension Request

To get an extension of time to file Form CT-G, file **Form CT-G EXT**, *Application for Extension of Time to File Connecticut Group Income Tax Return*, on or before the fifteenth day of the fourth month following the close of the taxable year, **and pay** the total amount of tax due. The **timely** filing of this form automatically extends the due date for six months.

Form CT-G EXT extends only the time to file the return; it does not extend the time to pay the tax due. See *Interest and Penalties* if you do not pay all the tax due with your request for extension.

Amended Returns

Check the "Amended Return" box on the front of Form CT-G to amend a previously filed Form CT-G. Generally, an amended return must be filed no later than three years after the due date of the return, or if a timely request for an extension of time to file a return was filed, three years after the extended due date of the return, or three years after the date of filing the return, whichever is earlier. If an amended return is not timely filed, a penalty may be imposed. See *Interest and Penalties*.

The following circumstances require the filing of an amended Form CT-G:

1. The IRS or federal courts change or correct the PE's federal income tax return, and the change or correction affects the Connecticut income tax liability of the qualified electing nonresident members.	File no later than 90 days after the final determination, even if the final determination reduces the Connecticut income tax liability of the qualified electing nonresident members.
2. The PE files a timely amended federal income tax return, and the amendment affects the Connecticut income tax liability of the qualified electing nonresident members.	File no later than 90 days after the date of filing the timely amended federal income tax return, even if the amendment reduces the Connecticut income tax liability of the qualified electing nonresident members.
3. If neither of the above circumstances apply, but the PE made a mistake or omission on its Form CT-G, and the mistake or omission affects the Connecticut income tax liability of the qualified electing nonresident members.	File no later than three years after the due date of the return, or, if a timely request for an extension of time to file the return was filed, three years after the date of filing the return, or three years after the extended due date, whichever is earlier.

Interest and Penalties

In general, interest and penalty apply to any portion of the tax not paid on or before the original due date of the return.

Interest

If you do not pay the tax when due, you will owe interest at 1% (.01) per month or fraction of a month until the tax is paid in full.

If you did not pay enough tax through withholding or estimated payments, or both, by any installment due date, you may be charged interest. This is true even if you are due a refund when you file your tax return.

Interest on underpayment or late payment of tax **cannot** be waived.

Penalty for Late Payment or Late Filing

The penalty for late payment or underpayment of Connecticut group income tax is 10% (.10) of the tax due. You can avoid a penalty for failure to pay the full amount due on or before the original date if you:

- File Form CT-G EXT on or before the due date;
- Pay at least 90% of the Connecticut group income tax shown to be due on the return on or before the original due date of the return; **and**
- Pay the balance due with the return on or before the extended due date.

If no tax is due, the Commissioner of Revenue Services may impose a \$50 penalty for the late filing of any return or report that is required by law to be filed.

Penalty for Failure to File

If you do not file your return and the Commissioner of Revenue Services files a return for you, the penalty for failure to file is 10% (.10) of the balance due or \$50, whichever is greater.

If you were required to file an amended Form CT-G and failed to do so, a penalty may be imposed.

Waiver of Penalty

You may be able to have the penalty waived if the failure to file or pay tax on time was due to a reasonable cause and was not intentional or due to neglect. Interest cannot be waived. Before a penalty waiver can be granted, all tax and interest must be paid. All requests must include:

- A clear and complete explanation;
- The PE's name, Federal Employer Identification Number (FEIN), and Connecticut Tax Registration Number (if applicable);

- The name of the original form filed or billing notice received;
- The taxable filing period; **and**
- Documentation supporting your explanation.

Attach your request to the **front** of your tax return or mail separately to:

Department of Revenue Services Penalty Waiver Unit PO Box 5089 Hartford CT 06102-5089

Rounding Off to Whole Dollars

You must round off cents to the nearest whole dollar on your return and schedules. Round down to the next lowest dollar all amounts that include 1 through 49 cents. Round up to the next highest dollar all amounts that include 50 through 99 cents. However, if you need to add two or more amounts to compute the amount to enter on a line, include cents and round off **only** the total.

Example: Add two amounts (\$1.29 + \$3.21) to compute the total (\$4.50) to enter on a line. \$4.50 is rounded to \$5.00 and entered on the line.

If you do not round, DRS will disregard the cents.

Estimated Group Income Tax Payments

Estimated tax must be paid for each member included in the group return whose tax liability is \$1,000 or more. For each installment, the total of each such member's estimated tax payments may be reported by filing one **Form CT-G ES**, *Estimated Connecticut Group Income Tax Payment*.

The required annual payment for the 2006 taxable year is the lesser of:

- 90% of the income tax shown on the 2006 Form CT-G; or
- 100% of the income tax shown on the 2005 Form CT-G, if a 2005 Form CT-G that covered a 12-month period was filed.

If the group did not have Connecticut source income during the 2005 taxable year, use 90% of the income tax shown on the 2006 Form CT-G as the required annual payment.

Installment Amounts and Due Dates

For estimated tax purposes, there are four required installments for each taxable year. The amount of any required installment is 25% of the required annual payment. See chart below.

Annualized Income Installment Method

If the group's income varies throughout the year, the group may be able to reduce or eliminate the amount of its estimated tax payments for one or more periods by using the annualized income installment method. See **Informational Publication 2005(27)**, *A Guide to Calculating Your Annualized Estimated Income Tax Installments and Worksheet CT-1040 AES*, and **Form CT-2210**, *Underpayment of Estimated Income Tax by Individuals, Trusts, and Estates*.

Recordkeeping

Keep a copy of the tax return, Form CT-2NA, worksheets used, and records of all items appearing on the return until the statute of limitations expires for that return. Usually, this is three years from the date the return was due or filed, whichever is later. This information may be needed to prepare future returns or to file amended returns.

Copies of Returns

A copy of a previously filed Connecticut income tax return may be requested from DRS by completing **Form LGL-002**, *Request for Disclosure of Tax Return or Tax Return Information*. You can usually expect your copy in three weeks.

2006 Estimated Tax Due Dates Due dates of installments and the amount of required payments for 2006 calendar year taxpayers are:			
April 15, 2006	25% of your required annual payment		
June 15, 2006	25% of your required annual payment (A total of 50% of your required annual payment should be paid by this date.)		
September 15, 2006 25% of your required annual payment (A total of 75% of your required an payment should be paid by this date.)			
January 15, 2007 25% of your required annual payment (A total of 100% of your required annual payment should be paid by this date.)			
An estimate will be considered timely filed if received on or before the due date, or if the date shown by the U.S. Postal Service cancellation mark is on or before the due date. Taxpayers who report on other than a calendar year basis, should use their federal estimated tax installment due dates. If the due date falls on a Saturday, Sunday, or legal holiday, the next business day is the due date.			

Form CT-G Instructions

General Instructions

Enter the PE's complete name, address, FEIN, and Connecticut Tax Registration Number. A Connecticut Tax Registration Number is only necessary if the PE is required to be registered for other Connecticut taxes.

Check the appropriate box indicating the type of PE filing this return. If this is an amended return, check the box indicating amended return.

Enter the total number of partners, LLC members, shareholders, or beneficiaries included in this group return.

Complete Form CT-G in blue or black ink. Do not use pencil.

Line Instructions

Line 1 - Enter the total Connecticut income tax from *Schedule G*, Column D.

Line 2 - Enter the total estimated tax paid (if any) from *Schedule G*, Column E.

Line 3 - Enter the payment made (if any) with Form CT-G EXT.

Line 4 - Enter the total payments. Add Line 2 and Line 3.

Line 5 - If Line 4 is greater than Line 1, subtract Line 1 from Line 4. Enter the result on Line 5. This is the amount of the group's overpayment. The entire amount shall be credited to the group's 2006 Connecticut estimated tax.

Line 6 - If Line 1 is greater than Line 4, subtract Line 4 from Line 1. Enter the result on Line 6. This is the amount of tax due.

Line 7 - The penalty for late payment is 10% (.10) of the balance due. However, if a request for extension of time to file an income tax return has been granted, no late payment penalty will be imposed if at least 90% (.90) of the income tax shown to be due on the return is paid on or before the original due date of the return, and the balance due is remitted with the return on or before the extended due date of the return.

Line 8 - Interest will be charged at the rate of 1% (.01) per month or fraction of a month from the due date until payment is made, if any tax due is not paid by the due date.

Line 9 - Enter the total amount of interest (if any) on underpayment of estimated tax from *Schedule G*, Column F. (Attach Form CT-2210, if applicable.)

Line 10 - Add Lines 6 through 9. This is the **Balance Due**.

Signature

Form CT-G must be signed by a general partner, LLC member, fiduciary, or corporate officer.

Paid Preparer Signature

Anyone paid to prepare the return must sign and date it. Paid preparers must also enter their Social Security Number (SSN) or Preparer Tax Identification Number (PTIN), their firm's FEIN, and their firm's address and telephone number in the spaces provided.

Paid Preparer Authorization

If the PE wishes to authorize DRS to discuss the 2005 Form CT-G with the paid preparer who signed it, check the **Yes** box in the signature area of the return. This authorization applies only to the individual whose signature appears in the *Paid Preparer's Signature* section of the return. It does not apply to the firm, if any, shown in that section.

If the **Yes** box is checked, the PE is authorizing DRS to call the paid preparer to answer any questions that may arise during the processing of the 2005 Form CT-G. The PE is also authorizing the paid preparer to:

- Give DRS any information missing from the return;
- Call DRS for information about the processing of the PE's return; **and**
- Respond to certain DRS notices that the PE may have shared with the preparer regarding math errors, offsets, and return preparation. The notices will not be sent to the preparer.

The PE is **not** authorizing the paid preparer to receive any refund check, bind the PE to anything (including additional tax liability), or otherwise represent the PE before DRS. The authorization cannot be revoked. However, the authorization will automatically end no later than the due date (without regard to extensions) for filing the 2006 Form CT-G. This is on or before the fifteenth day of the fourth month following the close of the taxable period.

Schedule G Instructions

Column A - Enter the SSN of each qualified electing nonresident member.

Column B - Enter the name and address of each qualified electing nonresident member.

Column C - Enter each qualified electing nonresident member's share of the PE's income, gain, loss, or deduction derived from or connected with Connecticut sources.

PEs Other Than Trusts or Estates

Each member's share of the PE's income, gain, loss, or deduction derived from or connected with Connecticut sources must be entered from the PE's **Form CT-1065/CT-1120SI**, *Connecticut Composite Income Tax Return*, Part VI, Lines 1 through 13. Federal rules restricting the netting of different types of income are applicable.

Example: Portfolio income included in the member's income may not be offset by passive losses; excess passive activity losses that cannot be offset may be carried forward.

Trusts and Estates

Each beneficiary's share of the trust or estate's income, gain, loss, or deduction derived from or connected with Connecticut sources must be entered from the trust or estate's **Form CT-1041**, **Schedule CT-1041FA**, *Fiduciary Allocation*, Parts 2 and 3.

Federal rules restricting the netting of different types of income are applicable (for example, portfolio income included in the beneficiary's income may not be offset by passive losses; excess passive activity losses that cannot be offset may be carried forward).

An individual must report losses in order for them to be carried forward.

Example: If a nonresident member's share of income, gain, loss, or deduction derived from or connected with Connecticut sources for the taxable year is a \$20,000 passive activity loss, that member must report the loss by electing to be included in Form CT-G or by filing Form CT-1040NR/PY in order to carry the loss forward. Losses that are not reported may not be applied to other taxable years.

Column D - Enter the Connecticut income tax. Multiply Column C by 5% (.05).

Column E - Enter each member's share of estimated Connecticut income tax paid (if any). This amount may have been paid with **Form CT-1040ES**, *Estimated Connecticut Income Tax Payment Coupon*, or Form CT-G ES.

Column F - Enter each member's share of the underpayment interest (if any). The underpayment interest can be calculated on Form CT-2210. A separate Form CT-2210 must be attached for each member, if applicable.

Taxpayer Worksheet

Connecticut Tax Assistance

	For Tax I	nformation	Forms and	Publications
	DRS Web site			
Internet	www.ct.gov/DRS			5
	CONN-TAX		From a touch-tone pho	ne call
Talambama	1-800-382-9463 (in-state)		1-800-382-9463 (in-state)	and select Option 2, or
Telephone	860-297-5962 (from anyw		860-297-4753 (from any	where)
	TTY, TDD, and Text Telephone users only may transmit inquiries anytime by calling 860-297-4911.		DRS TaxFax - Call 860-297-5698 from the handset attached to your fax machine and select from the menu.	
Write	Department of Revenue Services Taxpayer Services Division 25 Sigourney Street Hartford CT 06106-5032			
Walk-in	Location	Add	ress	Phone*
Offices Free personal taxpayer	Bridgeport	10 Middle Street		203-336-7890
assistance and forms are available by visiting our	Hartford	25 Sigourney Street	t	860-297-5962
offices, Monday through Friday, 8:00 a.m. to 5:00 p.m.	Norwich	2 Cliff Street		860-425-4123
Call CONN-TAX for directions to DRS offices.	Hamden	3074 Whitney Aven	ue, Building #2	203-287-8243
If you require special accommodations,	Waterbury	55 West Main Stree	et, Suite 100	203-805-6789
please advise the DRS representative.	* All calls are answered at our Customer Service Center, not at the local office.			t at the local office.

Electronic **Filing Options**



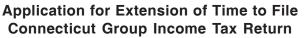
PEFUNDS IN FOUR DAYS/ File Form CT-1040 EXT over the internet using WebFile. Visit www.ct.gov/DRS

Federal Tax Information	Statewide Services
For questions about federal taxes , contact the Internal Revenue Service (IRS) at 1-800-829-1040 or visit www.irs.gov	For information on statewide services and programs, visit the ConneCT Web site at www.ct.gov
To order federal tax forms, call 1-800-829-3676.	

Department of Revenue Services State of Connecticut **25 Sigourney Street** Hartford CT 06106-5032

(Rev. 12/05)

Form CT-G EXT





See instructions on reverse. Complete this application in blue or black ink only.

	Name of Pass-Through Entity (PE)			Federal Employer ID Number
Taxpayer				
	Number and Street		PO Box	DRS Use Only
(Please Type			►	20
or Print)	City or Post Office	State	ZIP Code	Connecticut Tax Registration Number
-			►	

This is not an extension of time to pay any amount of tax – interest and penalties may apply. An extension granted by the Internal Revenue Service does not automatically extend the Connecticut filing date. (See instructions.)

I request a six-month extension of time, to Oct	ober 15, 2006, to file Form CT-G, Connecticut Group Income Tax Return for calendar year
2005 or until	for taxable year ending

The reason for the Connecticut extension is _____

Notification will be sent only if the extension request is denied

1.	Total Connecticut group income tax liability for 2005. You may estimate this amount. An amount must be entered on Line 1. If you do not expect to owe tax, enter zero ("0")	00
2.	2005 Estimated Connecticut group income tax payments and any 2004 overpayment credited to 20052.	00
3.	Connecticut group income tax balance due with this form. (Subtract Line 2 from Line 1.) If Line 2 is greater than Line 1, enter zero ("0") 3.	00

Make check or money order payable to: Commissioner of Revenue Services Write the PE's Federal Employer ID Number, and *2005 Form CT-G EXT* on the check or money order. The Department of Revenue Services (DRS) may submit your check to your bank electronically.

Mail to: Department of Revenue Services PO Box 5019 Hartford CT 06102-5019

Declaration: I declare under penalty of law that I have examined this return (including any accompanying schedules and statements) and, to the best of my knowledge and belief, it is true, complete, and correct. I understand the penalty for willfully delivering a false return or document to DRS is a fine of not more than \$5,000, or imprisonment for not more than five years, or both. The declaration of a paid preparer other than the taxpayer is based on all information of which the preparer has any knowledge.

	Signature of General Partner, LLC Member, Fiduciary, or Officer	Date	Telephone Number
Sign Here			()
Keep a copy of this return	Paid Preparer's Signature	Date	Preparer's SSN or PTIN
for your records.	Firm's Name and Address		Federal Employer ID Number
			Telephone Number ()

Purpose

Use **Form CT-G EXT**, *Application for Extension of Time to File Connecticut Group Income Tax Return*, to request a six-month extension of time to file **Form CT-G**, *Connecticut Group Income Tax Return*. There must be reasonable cause provided with the Connecticut extension request.

How to Get an Extension to File

To get a Connecticut filing extension for the group the PE **must:**

- Complete Form CT-G EXT in its entirety;
- File it on or before the due date of the return; and
- Pay the amount shown on Line 3.

Notification will be sent only if the extension request is denied.

Form CT-G EXT **only** extends **the time to file** Form CT-G. Form CT-G EXT **does not** extend **the time to pay** the amount of tax due.

Interest and Penalty

In general, interest and penalty apply to any portion of the tax not paid on or before the original due date of the return. Interest is computed at 1% (.01) per month or fraction of a month on the underpayment of tax from the original due date to the date of payment.

Late Payment Penalty: The penalty for underpayment of tax is 10% (.10) of the tax due.

When to File Form CT-G EXT

If you are filing a calendar year Form CT-G, file Form CT-G EXT on or before April 15, 2006. If you are filing a taxable year Form CT-G, file Form CT-G EXT on or before the fifteenth day of the fourth month following the close of the taxable year. If the due date falls on a Saturday, Sunday, or legal holiday, the next business day is the due date.

Required Information

Enter the PE's name, address, Federal Employer Identification Number (FEIN), and Connecticut Tax Registration Number, if any.

Signature

This form must be signed by a general partner, LLC member, fiduciary, or corporate officer.

Paid Preparer Signature

Anyone you pay to prepare the return must sign and date it. Paid preparers must also enter their Social Security Number (SSN) or Preparer Tax Identification Number (PTIN), their firm's FEIN, and their firm's address and telephone number in the spaces provided.

Others Who May Sign

Anyone to whom you have given a signed Power of Attorney may sign on your behalf.

If a general partner, LLC member, fiduciary, or corporate officer is unable to request an extension because of illness, absence, or other good cause, any person standing in a close personal or business relationship (including an attorney, accountant, or enrolled agent) to the general partner, LLC member, fiduciary, or corporate officer may sign the request on his or her behalf. This person is considered a duly authorized agent for this purpose, provided the request sets forth the reason(s) for a signature other than by the general partner, LLC member, fiduciary, or corporate officer and the relationship existing between the general partner, LLC member, fiduciary, or corporate officer and the signer.

Where to File

Make check or money order payable to the Commissioner of Revenue Services, and paperclip the check or money order to the front of your return. Do not staple. The Department of Revenue Services may submit your check to your bank electronically.

Mail to: Department of Revenue Services PO Box 5019 Hartford CT 06102-5019

CT-G ES Estimated C	Connecticut	Group Incor	ne Tax P	ayment			2006	
Federal Employer ID Number	Connectic	ut Tax Registration	Number	Payment 2	For	Taxable Year Ending		
Name of Pass-Through Entity (PE)			DRS Use	Only	1			
					_	- 20		
Number and Street		PO Box	1. Payme	ent Amount			00	
City or Town	State	ZIP Code				If the due date falls		Saturday, Sunday, or
Type of PE (check box):	rust 🗖 LLC	S corporation						iness day is the due
Complete this form in blue or	black ink on	ly. See instruct	- ions on re	verse for		Send completed co	oupon a	and payment to:

DIACK INK filing requirements.

Make check or money order payable to: Commissioner of Revenue Services. Write the PE's Federal Employer ID Number and 2006 Form CT-G ES on check or money order.

(Rev. 1/06)

. cut here .

Department of Revenue Services PO Box 5019 Hartford CT 06102-5019

. cut here .

CT-G ES Estimated Co	nnecticut	Group Inco	me Tax Pa	yment			2006
Federal Employer ID Number	Connectio	ut Tax Registratio	on Number	Payment 1	For	Taxable Year Ending	
Name of Pass-Through Entity (PE)			DRS Use Or	ily	_	- 20	
Number and Street		PO Box	1. Paymen	t Amount			00
City or Town	State	ZIP Code				If the due date f	alls on a

Type of PE (check box): Partnership Estate Trust LLC S corporation

Complete this form in blue or black ink only. See instructions on reverse for filing requirements.

Make check or money order payable to: Commissioner of Revenue Services. Write the PE's Federal Employer ID Number and 2006 Form CT-G ES on check or money order.

aturday, Sunday, or legal holiday, the next business day is the due date.

Send completed coupon and payment to:

Department of Revenue Services PO Box 5019 Hartford CT 06102-5019

CT-G ES Estimated Connecticut Group Income Tax Payment 2							2006	
Federal Employer ID Number	Connectic	ut Tax Registration	Number	Payment 4	For	Taxable Year Ending		
Name of Pass-Through Entity (PE)			DRS Use Onl	ly	_	- 20		
Number and Street		PO Box	1. Payment	Amount			00	
City or Town	State	ZIP Code				If the due date fal	ls on a S	Saturday, Sunda
Type of PE (check box):	rust 🗖 LLC	S corporation				legal holiday, the date.		

. cut here .

Complete this form in blue or black ink only. See instructions on reverse for filing requirements.

Make check or money order payable to: Commissioner of Revenue Services. Write the PE's Federal Employer ID Number and 2006 Form CT-G ES on check or money order.

Send completed coupon and payment to:

Department of Revenue Services PO Box 5019 Hartford CT 06102-5019

(Rev. 1/06)



. cut here . .

CT-G ES Estimated Co	nnecticut	Group Inco	me Tax Pa	ayment			2006
Federal Employer ID Number	Connectic	ut Tax Registratio	on Number	Payment 3	For	Taxable Year Ending	
Name of Pass-Through Entity (PE)	I		DRS Use C	Dnly			
					_	- 20	
Number and Street		PO Box	1. Payme	nt Amount			00
City or Town	State	ZIP Code					
Type of PE (check box):			-			If the due date fa	

.

Complete this form in blue or black ink only. See instructions on reverse for

Partnership Estate Trust LLC S corporation

Make check or money order payable to: Commissioner of Revenue Services. Write the PE's Federal Employer ID Number and 2006 Form CT-G ES on check or money order.

aturday, Sunday, or legal holiday, the next business day is the due date.

Send completed coupon and payment to:

Department of Revenue Services PO Box 5019 Hartford CT 06102-5019

filing requirements.

Form CT-G ES Instructions

Qualified electing nonresident partners, LLC members, S corporation shareholders, or beneficiaries of trusts or estates fill in the ending date of the taxable year for which this payment is made. Calendar year filers, enter December 31, 2006.

Estimated tax must be paid if the tax for any nonresident individual filing as part of a group return will be \$1,000 or more.

To determine the amount due and due date of payment, refer to the instructions for Form CT-G, Connecticut Group Income Tax Return and Instructions.

Your required annual payment is the lesser of:

- 90% of the Connecticut income tax shown on your 2006 Connecticut income tax return; or
- 100% of the Connecticut income tax shown on your 2005 Connecticut income tax return, if you filed a 2005 income tax return that covered a 12-month period.

Form CT-G ES Back (Rev. 1/06)

 \gg

Form CT-G ES Instructions

Qualified electing nonresident partners, LLC members, S corporation shareholders, or beneficiaries of trusts or estates fill in the ending date of the taxable year for which this payment is made. Calendar year filers, enter December 31, 2006.

Estimated tax must be paid if the tax for any nonresident individual filing as part of a group return will be \$1,000 or more.

To determine the amount due and due date of payment, refer to the instructions for Form CT-G, Connecticut Group Income Tax Return and Instructions.

Your required annual payment is the lesser of:

- 90% of the Connecticut income tax shown on your 2006 Connecticut income tax return; or
- 100% of the Connecticut income tax shown on your 2005 Connecticut income tax return, if you filed a 2005 income tax return that covered a 12-month period.

Form CT-G ES Instructions

Qualified electing nonresident partners, LLC members, S corporation shareholders, or beneficiaries of trusts or estates fill in the ending date of the taxable year for which this payment is made. Calendar year filers, enter December 31, 2006.

Estimated tax must be paid if the tax for any nonresident individual filing as part of a group return will be \$1,000 or more.

To determine the amount due and due date of payment, refer to the instructions for Form CT-G, Connecticut Group Income Tax Return and Instructions.

Your required annual payment is the lesser of:

- 90% of the Connecticut income tax shown on your 2006 Connecticut income tax return; or
- 100% of the Connecticut income tax shown on your 2005 Connecticut income tax return, if you filed a 2005 income tax return that covered a 12-month period.

Form CT-G ES Back (Rev. 1/06)

- 🔊

Form CT-G ES Instructions

Qualified electing nonresident partners, LLC members, S corporation shareholders, or beneficiaries of trusts or estates fill in the ending date of the taxable year for which this payment is made. Calendar year filers, enter December 31, 2006.

Estimated tax must be paid if the tax for any nonresident individual filing as part of a group return will be \$1,000 or more.

To determine the amount due and due date of payment, refer to the instructions for Form CT-G, Connecticut Group Income Tax Return and Instructions.

Your required annual payment is the lesser of:

- 90% of the Connecticut income tax shown on your 2006 Connecticut income tax return; or
- 100% of the Connecticut income tax shown on your 2005 Connecticut income tax return, if you filed a 2005 income tax return that covered a 12-month period.

Form CT-WH (DRS)

(Rev. 12/05)

Connecticut Withholding Tax Payment Form

Purpose: The attached **Form CT-WH (DRS)**, *Connecticut Withholding Tax Payment Form*, may be used by new employers or employers who have not received the 2006 Employer's Withholding Remittance *Coupon Book*. This is an interim coupon to be used only until

receipt of the 2006 Employer's Withholding Remittance Coupon Book. Once the book is received, only the preprinted coupons contained in the book should be used.

EMPLOYER'S RECORD OF PAYMENT Weekly Remitters Only: Enter date payroll was paid. _____/___/ 2006 1. Enter Quarter (1, 2, 3, or 4) (See Instructions.) 2. Connecticut Tax Withheld

All employers are required to withhold Connecticut income tax from employee wages at the time wages are paid. Use **Form CT-WH** (**DRS**) to make your payments to the Connecticut Department of Revenue Services (DRS).

Each calendar year DRS classifies employers for Connecticut income tax withholding purposes either as a weekly, monthly, or quarterly remitter. Most new employers will be classified as monthly remitters.

The filing frequency is based on the employer's **reported liability** for the tax required to be deducted and withheld during the **12-month look-back period**. The 12-month look-back period for

calendar year 2006 is the 12-month period that ended on June 30, 2005. See **Special Notice 2004(9)**, 2004 Legislation Affecting Connecticut Income Tax Withholding by Employers on Wages Paid on or After January 1, 2005, and the schedule on the back of this return.

Household employers who are registered to withhold Connecticut income tax from wages of their household employees should not use this form. See **Informational Publication 2006(1)**, *Connecticut Circular CT, Employer's Tax Guide*, for more information.

Do not file Form CT-WH (DRS) if no payment is due or if your payment was made by electronic funds transfer (EFT) or *Fast-File.*

Payers of nonpayroll amounts must use Form CT-8109, Connecticut Withholding Tax Payment Form for Nonpayroll Amounts.

Instructions for Completing Form CT-WH (DRS)

In the appropriate boxes, enter name, address, and identification numbers. For weekly remitters only, enter the date the payroll was paid, not the due date of the coupon.

Line 1:

Enter the number of the quarter to which this payment applies. Enter **1** for the first quarter (January 1 through March 31); **2** for the second quarter (April 1 through June 30); **3** for the third quarter (July 1 through September 30); or **4** for the fourth quarter (October 1 through December 31).

Note: If the tax liability was incurred during one quarter and paid to DRS in another quarter, **enter the number for the quarter in which the tax liability was incurred**. For example, if the tax liability was incurred in March and paid to DRS in April, enter **1**.

Line 2:

Weekly remitters: Enter the total amount of Connecticut income tax withheld from wages paid on the date entered above Line 1 of Form CT-WH (DRS).

Monthly remitters: Enter the total amount of Connecticut income tax withheld from wages for the month.

Quarterly remitters: Quarterly remitters are required to make their payments using **Form CT-941**.

Pay the total amount shown on Line 2. Make your check payable to: Commissioner of Revenue Services. DRS may submit your check to your bank electronically. Write your Connecticut Tax Registration Number and the calendar quarter to which the payment applies on your check. Mail the completed coupon to the address on the coupon or use the **Fast-File** Program to file and make your payment (see below).

Electronic Filing Options:

File by telephone: **860-947-1988** File by internet: **Connecticut** *Fast-File*

RS Www.ct.gov/DRS

CONNECTICUT

Visit the DRS Web site at www.ct.gov/DRS Www and click on *File/Register On Line* or call the DRS

Forms Unit at **860-297-4753** and request **TPG-129**, *Fast-File in Five.*

SEPARATE HERE AND MAIL COUPON TO DEPARTMENT OF REVENUE SERVICES. KEEP THE TOP PORTION FOR YOUR RECORDS.

CT-WH (DRS)	Connecticut Withh	olding Tax Payment 2006
Connecticut Tax Registration Number	Federal Employer	ID Number Year ► 2006
Enter name and address below.	Please print or type.	Weekly Remitters Only: Enter date payroll was paid.
		1. Enter Quarter (1, 2, 3, or 4) (See Instructions.) ►
		2. Connecticut Tax Withheld ►
		Do not file this Form CT-WH (DRS) if no payment is due.
		Pay total amount shown on Line 2.
		If filing by mail, send payment to: DRS, PO Box 2931, Hartford CT 06104-2931 Make check payable to: Commissioner of Revenue Services. Write your Connecticut Tax Registration Number on your check.
DO NOT FOLD OR BE	IND COUPON	Electronic Filing Options: Connecticut Fast-File (www.ct.gov/DRS)

Connecticut Withholding Tax Payment Schedule

Reported Liability	Filing Frequency	Due Dates
\$2,000 or less	Quarterly Remitter	Last day of the month following the calendar quarter during which the wages were paid. Quarterly remitters are required to make their payments using Form CT-941 .
More than \$2,000 but not more than \$10,000	Monthly Remitter	Fifteenth day of the month following the month during which the wages were paid.
More than \$10,000	Weekly Remitter	Wednesday following the weekly period during which the wages were paid. (<i>Weekly period</i> means the seven-day period beginning on a Saturday and ending on the following Friday.)

The filing frequency is based on the employer's **reported liability** for the tax required to be deducted and withheld during the **12-month look-back period**. The 12-month look-back period for calendar year 2006 is the 12-month period that ended on June 30, 2005. See **Special Notice 2004(9)**, *2004 Legislation Affecting Connecticut Income Tax Withholding by Employers on Wages Paid on or After January 1, 2005*. Most new employers will be classified as monthly remitters.

(Rev. 12/05)

Form CT-941 (DRS)

Connecticut Quarterly Reconciliation of Withholding

General Instructions

Purpose: The attached **Form CT-941 (DRS)**, *Connecticut Quarterly Reconciliation of Withholding*, may be used by new employers who have not received the *Employer's Withholding Remittance Coupon Book* for calendar year 2006.

All employers who are registered for Connecticut income tax withholding purposes (other than household employers, agricultural employers granted annual filer status, and seasonal filers) are required to file Form CT-941 for each calendar quarter as long as they have an active withholding account with the Department of Revenue Services (DRS) **even if no tax is due** or if no tax was required to be withheld for that quarter.

Due Dates: First quarter, April 30, 2006; second quarter, July 31, 2006; third quarter, October 31, 2006; and fourth quarter, January 31, 2007. An employer who made timely deposits of Connecticut withholding tax in full payment of such taxes due for the quarter may file the return on or before the tenth day of the second calendar month following the end of the quarter. If the due date falls on a Saturday, Sunday, or legal holiday, the next business day is the due date.

Household employers who are registered to withhold Connecticut income tax from wages of their household employees are not to file Form CT-941 for each calendar quarter, but instead are required to file one Form CT-941 for the entire calendar year, the due date of which is April 15, 2007. Payment of the Connecticut income tax withheld from wages of household employees during the entire calendar year is to accompany Form CT-941. See **Informational Publication 2006(1)**, *Connecticut Circular CT*, *Employer's Tax Guide*, for more information.

Seasonal filers may request permission from DRS to file Form CT-941 only for the calendar quarters in which they pay Connecticut wages to employees. Certain **agricultural employers** may request permission to file one Form CT-941 for the entire calendar year instead of filing Form CT-941 for each calendar quarter. See **Informational Publication 2006(1)** for more information.

Rounding Off to Whole Dollars: You must round off cents to the nearest whole dollar on your returns and schedules. Round down to the next lowest dollar all amounts that include 1 through 49 cents. Round up to the next highest dollar all amounts that include 50 through 99 cents. However, if you need to add two or more amounts to compute the amount to enter on a line, include cents and round off **only** the total.

Example: Add two amounts (\$1.29 + \$3.21) to compute the total (\$4.50) to enter on a line. \$4.50 is rounded to \$5.00 and entered on the line.

If you do not round, DRS will disregard the cents.

Reminders:

- See instructions on back.
- Be sure to complete all requested information on the back of this return.
- Sign and date the return in the space provided.
- If payment is due, remit payment with this return.
- Make your check payable to: Commissioner of Revenue Services.
- DRS may submit your check to your bank electronically.
- Write your Connecticut Tax Registration Number, and the calendar quarter to which the payment applies, on your check.

Where to File: Mail your completed return and payment (if applicable) to: Department of Revenue Services, PO Box 2931, Hartford CT 06104-2931.

Amended Return: To amend Form CT-941, use Form CT-941X, Amended Connecticut Reconciliation of Withholding.

Forms and Publications: Forms and publications may be obtained by visiting the DRS Web site at www.ct.gov/DRS or by calling the DRS Forms Unit at 860-297-4753.

Use Form CT-941 to reconcile your quarterly Connecticut income tax withholding payments from wages only. Payers of nonpayroll amounts must use **Form CT-945**, *Connecticut Annual Reconciliation of Withholding for Nonpayroll Amounts*, to reconcile Connecticut income tax withholding.

SEPARATE HERE AND MAIL COUPON TO DEPARTMENT OF REVENUE SERVICES. KEEP A COPY FOR YOUR RECORDS.

CT-941 (DRS) Co	nnecticut Qu	arterly Recon	ciliation of Withhold	ing	▶ 200)6
Connecticut Tax Registration Number	Federal Employ	er ID Number	er ID Number Enter Reporting Quarter (1, 2, 3		Due Date	
		F	READ INSTRUCTIONS BEF	ORE COMP	LETING	
Enter name and address below. Pleas	e print or type.	1. Gross Wages		▶ 1		00
		2. Gross Conne	cticut Wages	▶ 2		00
		3. Connecticut	Tax Withheld	► 3		00
		4. Credit From P	rior Quarter	▶ 4		00
		5. Payments Mac	de for This Quarter	▶ 5		00
		6. Total Payment	s (Add Line 4 and Line 5.)	▶ 6		00
		7. Net Tax Due	(or credit) (Line 3 minus Line 6)	▶ 7		00
		8a. Penalty: ►	+ 8b. Interest: ►	= 8		00
Check if you no longer have employee	a in Connecticut	9. Amount to be	Credited	▶ 9		00
and enter date of last payroll:		10. Amount to be	Refunded	▶10		00
		11. Total Amount	Due (Add Line 7 and Line 8.)	▶11		00

I declare under penalty of law that I have examined this return (including any accompanying schedules and statements) and, to the best of my knowledge and belief, it is true, complete, and correct.

Signature _

Title __

Line Instructions

Line 1

Enter the total amount of wages, for federal income tax withholding purposes, paid to all employees during this quarter.

Line 2

Enter the total amount of Connecticut wages paid during this quarter. **Connecticut wages** are all wages paid to employees who are residents of Connecticut, even if those wages are paid for work performed outside Connecticut by those resident employees, and wages paid to employees who are nonresidents of Connecticut, if those wages are paid for work performed in Connecticut by those nonresident employees.

Line 3

Enter the total amount of Connecticut income tax withheld on wages during this quarter. (This should equal Total Liability for the Calendar Quarter, below.)

Line 4

Enter the amount to be credited from Line 9 of your Form CT-941 for the prior quarter; however, if any portion of that amount was withheld by you from your employees during a prior quarter, and not repaid by you to your employees prior to the end of the prior quarter or prior to filing the return for that quarter (whichever is earlier), subtract that portion from the amount credited on Line 9 of your Form CT-941 for the prior quarter and enter the difference on Line 4.

Line 5

Enter the sum of all payments made for this quarter.

Line 6

Add Line 4 and Line 5. This is the total of your payments and credits for this quarter.

Line 7

Subtract Line 6 from Line 3, and enter the difference on Line 7. This is the amount of tax due or credit. If Line 3 is more than Line 6, complete Line 8a and Line 8b, if necessary. If Line 6 is more than Line 3, complete Line 9 and Line 10.

Line 8

Enter penalty on Line 8a, interest on Line 8b, and enter the total on Line 8.

Late Payment Penalty: The penalty for paying all or a portion of the tax late is 10% (.10) of the tax paid late.

Late Filing Penalty: If no tax is due, DRS may impose a \$50 penalty for the late filing of this return.

Interest: Interest will be computed on the tax paid late at the rate of 1% (.01) per month or fraction of a month.

Line 9

Enter the amount from Line 7 to be credited to the next quarter; however, if any portion of that amount was withheld by you from your employees during the 2006 calendar year, and not repaid by you to your employees prior to the end of the 2006 calendar year or prior to filing this return (whichever is earlier), subtract that portion from the amount on Line 7 to be credited to the next quarter and enter the difference on Line 9.

Line 10

Enter amount from Line 7 to be refunded; however, if any portion of that amount was withheld by you from your employees during the 2006 calendar year, and not repaid by you to your employees prior to the end of the 2006 calendar year or prior to filing this return (whichever is earlier), subtract that portion from the amount on Line 7 to be refunded and enter the difference on Line 10.

Line 11

If the amount on Line 7 is a net tax due, add Line 7 and Line 8. This is the total amount now due. This form may be filed using *Fast-File*. Visit **www.ct.gov/DRS** and click on *File/Register OnLine*.

Instructions for Completing Back of Form CT-941 (DRS)

Quarterly remitters: Enter the total amount of the liability on Line 6 in the third month column. Also enter that amount on Line 7. This should equal Line 3 on the front of Form CT-941. Quarterly remitters are required to make their payments using Form CT-941.

Monthly remitters: Enter the total amount of the liability for each month on Line 6 of that month. Add the amounts from each Line 6 and enter the total on Line 7. This should equal Line 3 on the front of Form CT-941.

Weekly remitters: Enter the liability for each week on Lines 1 through 5 for each month. Enter the total for the month on Line 6. Add the amounts from each Line 6 and enter the total on Line 7. This should equal Line 3 on the front of Form CT-941.

Sign and date the return in the space provided. Mail your completed return and any payment due to the address on the front of the return. Write your Connecticut Tax Registration Number and the calendar quarter to which the payment applies on your check.



Summary of Connecticut Tax Liability for the Calendar Quarter

	First Month	Second Month	Third Month	
1		1	1	
2		2	2	
3		3	3	
4		4	4	
5		5	5	
6		6	6	
7	Total Liability for the Calendar Quar	rter		00

Form CT-8109 (DRS)

(Rev 12/05) Connecticut Withholding Tax Payment Form for Nonpayroll Amounts

Purpose: Form CT-8109 (DRS), *Connecticut Withholding Tax Payment Form for Nonpayroll Amounts*, is an interim coupon to be used by new payers or payers who have not received the 2006 *Withholding Remittance Coupon Book for Payers of Nonpayroll Amounts.* Once the withholding book is received, use only the preprinted coupons in the book.



All payers of nonpayroll amounts that are subject to Connecticut income tax withholding are required to withhold Connecticut income tax at the time payments of nonpayroll amounts are made. Use Form CT-8109 (DRS), to make your payments to Department of Revenue Services (DRS). (See back of return for nonpayroll amounts subject to withholding.) Each calendar year DRS classifies payers for Connecticut income tax withholding purposes either as a weekly, monthly, or quarterly remitter. Most new payers will be classified as monthly remitters.

The filing frequency is based on the payer's **reported liability** for the tax required to be deducted and withheld during the **look-back calendar year**. The look-back calendar year for calendar year 2006 is calendar year 2004. See **Special Notice 2004(10)**, 2004 Legislation Affecting Connecticut Income Tax Withholding by Payers From Nonpayroll Amounts Paid on or After January 1, 2005, and the schedule on the back of this return.

PAYER'S RECORD OF PAYMENT

Weekly Remitters Only: Enter date	nonpayroll amount was paid. / / 2006
1. Enter Quarter (1, 2, 3, or 4) (See Instructions.)	
2. Connecticut Tax Withheld	

Do not file Form CT-8109 (DRS) if no payment is due.

Instructions for Completing Form CT-8109 (DRS)

In the appropriate box, enter name, address, and identification numbers. For weekly remitters only, enter the date the nonpayroll amount was paid, not the due date of the coupon. Line 1: Enter the number of the quarter during which this payment was made to payees. Enter 1 for the 1st quarter (January 1 through March 31); 2 for the 2nd quarter (April 1 through June 30); 3 for the 3rd quarter (July 1 through September 30); or 4 for the 4th quarter (October 1 through December 31).

Note: If the tax liability was incurred during one quarter and paid to DRS in another quarter, enter the number for the quarter in which the tax liability was incurred. For example, if the tax liability was incurred in March and paid to DRS in April, enter **1** on Form CT-8109 (DRS), Line 1.

Line 2:

Weekly remitters: Enter the total amount of Connecticut income tax withheld from nonpayroll amounts paid on the date entered above Form CT-8109 (DRS), Line 1.

Monthly or Quarterly remitters: Enter the total amount of Connecticut income tax withheld from nonpayroll amounts for the month or quarter. Pay the total amount shown on Line 2. Make your check payable to: Comissioner of Revenue Services. DRS may submit your check to your bank electronically. Write your Connecticut Tax Registration Number and the calendar quarter during which the payment was made to payees on your check or use the *Fast-File* Program to file and make your payment. Visit **www.ct.gov/DRS** and click on *File/Register OnLine*. Mail the completed coupon and payment to: DRS, PO Box 2931, Hartford CT 06104-2931.

Electronic Filing Option:

File by internet: Connecticut Fast-File

Visit the DRS Web site at www.ct.gov/DRS and click on *File/Register OnLine* or call the DRS Forms Unit at 860-297-4753 and request TPG-129, *Fast-File in Five*.



SEPARATE HERE AND MAIL COUPON TO DEPARTMENT OF REVENUE SERVICES. KEEP THE TOP PORTION FOR YOUR RECORDS.

CT-8109 (DRS)	Connecticut Withh	olding Tax Payment I	Form for Nonpayroll Amoun	ts	2006
Connecticut Tax Registrat	tion Number	Federal Employer ID Numb	per	Year ►	2006
Enter name ar	nd address below. Please prin	t or type.	Weekly Remitters Only: Enter date	nonpayroll	l amount was paid. / 2006
			1. Enter Quarter (1, 2, 3, or 4) (See Instructions.)		
			2. Connecticut Tax Withheld ►		
			Do not file this Form CT-8109 (DRS)	if no paym	nent is due.
			Pay total amount shown on Line 2.		
	T FOLD OR BEND COUP		If filing by mail, send payment to: DRS, PO Box 2931, Hartford CT 06 Make check payable to: Commissi Write your Connecticut Tax Registr	oner of Rev	
DO NO	I FOLD OR BEND COUP		Electronic Filing: Connecticut Fast-	File (www.	ct.gov/DRS)

Nonpayroll Amounts Subject to Connecticut Income Tax Withholding Are:

- Gambling winnings, other than Connecticut lottery winnings, if the payment is subject to federal income tax withholding, and the payment is made to a resident or to someone receiving the payment on behalf of a resident. (See **Informational Publication 2005(15)**, *Connecticut Income Tax Treatment of Gambling Winnings Other Than State Lottery Winnings*, for more information.);
- Connecticut lottery winnings, if reportable for federal income tax withholding purposes, whether or not subject to federal income tax withholding (See Informational Publication 2005(16), Connecticut Income Tax Treatment of State Lottery Winnings Received by Residents and Nonresidents of Connecticut, for more information.);

- Pension and annuity distributions, if the recipient is a Connecticut resident and has requested Connecticut income tax withholding;
- Military retirement pay, if the recipient is a Connecticut resident and has requested Connecticut income tax withholding;
- Unemployment compensation payments, if the recipient has requested Connecticut income tax withholding; **and**
- Payments made to athletes or entertainers if the payments are not wages for federal income tax withholding purposes, but Connecticut income tax withholding is required under **Policy Statement 2005(1)**, *Income Tax Withholding for Athletes or Entertainers*.

Reported Liability	Filing Frequency	Due Dates
\$2,000 or less	Quarterly Remitter	Last day of the month following the calendar quarter during which the nonpayroll amounts were paid.
More than \$2,000 but not more than \$10,000	Monthly Remitter	Fifteenth day of the month following the month during which the nonpayroll amounts were paid.
More than \$10,000	Weekly Remitter	Wednesday following the weekly period during which the nonpayroll amounts were paid. (<i>Weekly period</i> means the seven-day period beginning on a Saturday and ending on the following Friday.)

Connecticut Withholding Tax Payment Schedule

The filing frequency is based on the payer's reported liability for the tax required to be deducted and withheld during the look-back calendar year. The look-back calendar year for calendar year 2006 is calendar year 2004. See **Special Notice 2004(10)**, 2004 Legislation Affecting Connecticut Income Tax Withholding by Payers From Nonpayroll Amounts Paid on or After January 1, 2005. Most new payers will be classified as monthly remitters.

Form CT-945 (DRS)

Connecticut Annual Reconciliation of Withholding for Nonpayroll Amounts

Purpose: The attached **Form CT-945 (DRS)**, *Connecticut Annual Reconciliation of Withholding for Nonpayroll Amounts,* may be used by new payers of nonpayroll amounts or payers who have not received the 2006 Withholding Remittance Coupon Book for Payers of Nonpayroll Amounts for the 2006 calendar year.

Rounding Off to Whole Numbers: You must round off cents to the nearest whole dollar on your returns and schedules. Round down to the next lowest dollar all amounts that include 1 through 49 cents. Round up to the next highest dollar all amounts that include 50 through 99 cents. However, if you need to add two or more amounts to compute the amount to enter on a line, include cents and round off only the total.

Example: Add two amounts (\$1.29 + \$3.21) to compute the total (\$4.50) to enter on a line. \$4.50 is rounded to \$5.00 and entered on the line.

If you do not round, the Department of Revenue Services (DRS) will disregard the cents.

Nonpayroll Amounts Subject to Connecticut Income Tax Withholding Are:

- Gambling winnings, other than Connecticut lottery winnings, if the payment is subject to federal income tax withholding, and the payment is made to a resident or to someone receiving the payment on behalf of a resident. (See IP 2005(15), Connecticut Income Tax Treatment of Gambling Winnings Other Than State Lottery Winnings, for more information.);
- Connecticut lottery winnings, if reportable for federal income tax withholding purposes, whether or not subject to federal income tax withholding. (See IP 2005(16), Connecticut Income Tax Treatment of State Lottery Winnings Received by Residents and Nonresidents of Connecticut, for more information.);
- Pension and annuity distributions, if the recipient is a Connecticut resident and has requested Connecticut income tax withholding;
- Military retirement pay, if the recipient is a Connecticut resident and has requested Connecticut income tax withholding;
- Unemployment compensation payments, if the recipient has requested Connecticut income tax withholding; and SEPARATE HERE AND MAIL COURON TO DEPARTMENT OF HERE

• Payments made to athletes or entertainers if the payments are not wages for federal income tax withholding purposes, but Connecticut income tax withholding is required under **Policy Statement 2005(1)**, *Income Tax Withholding for Athletes or Entertainers*.

All payers of nonpayroll amounts that are subject to Connecticut income tax withholding are required to file Form CT-945 as long as they have an active income tax withholding account with DRS **even if:** no tax is due; no tax was required to be withheld for that year; **or** federal Form 945 is not required to be filed.

Note: All income tax withholding reported on federal Form W-2, Wage and Tax Statement, must be reported on **Form CT-941**, *Connecticut Quarterly Reconciliation of Withholding*.

Due date: January 31, 2007. However, a payer that has made timely deposits of Connecticut withholding tax in full payment of taxes due for the 2006 calendar year may file Form CT-945 on or before February 10, 2007. You must file CT-945 (DRS) even if no tax is due or is required to be withheld for that year.

If the due date falls on a Saturday, Sunday, or legal holiday, the next business day is the due date.

Be sure to complete all requested information on the back of this return. See instructions on back. Sign and date the return in the space provided. If payment is due, remit payment with this return.

Make your check payable to: Commissioner of Revenue Services. DRS may submit your check to your bank electronically. Write your Connecticut Tax Registration Number on your check.

Mail your completed return and payment (if applicable) to: Department of Revenue Services, PO Box 2931, Hartford CT 06104-2931.

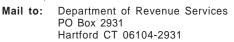
To amend Form CT-945, use **Form CT-941X**, *Amended Connecticut Reconciliation of Withholding*. Forms and publications may be obtained by visiting the DRS Web site at **www.ct.gov/DRS** or by calling the DRS Forms Unit at 860-297-4753.

SEPARATE HERE AND MAIL COUPON TO DEPARTMENT OF REVENUE SERVICES. MAKE A COPY FOR YOUR RECORDS.

CT-945 (DRS) Connecticut Annual Reconciliation of Withholding for Nonpayroll Amounts >2006

Connecticut Tax Registration Number	Federal Employ	yer ID Number	Calendar Year Ending ►		Due Date
	I		READ INSTRUCTIONS BEFC	RE COMP	LETING
Enter name and address below. Pleas	se print or type.	1. Gross Nonp	ayroll Amounts	▶ 1	00
		2. Gross Conne	cticut Nonpayroll Amounts	▶ 2	00
		3. Connecticut Tax Withheld		► 3	00
		4. Credit From	Prior Year	▶ 4	00
		5. Payments M	ade for This Year	▶ 5	00
		6. Total Payme	nts (Add Line 4 and Line 5.)	▶ 6	00
		7. Net Tax Due	e (or credit) (Line 3 minus Line 6)	▶ 7	00
		8a. Penalty: ►	+ 8b. Interest: ►	= 8	00
		9. Amount to b	e Credited	▶ 9	00
— •• • • • • • • • • • • • • • • • • •		10. Amount to b	e Refunded	▶10	00
Check if you no longer are making paym amounts and enter date of last payment:		11. Total Amou	nt Due (Add Line 7 and Line 8.)	▶ 11	00

I declare under penalty of law that I have examined this return (including any accompanying schedules and statements) and, to the best of my knowledge and belief, it is true, complete, and correct.



Signature _

Title ___

Line 1

Enter the total amount of nonpayroll amounts, whether or not nonpayroll amounts subject to Connecticut income tax withholding, paid to all recipients during the 2006 calendar year.

Line 2

Enter the total amount of nonpayroll amounts subject to Connecticut income tax withholding paid during the 2006 calendar year.

Line 3

Enter the total amount of Connecticut income tax withheld on nonpavroll amounts subject to Connecticut income tax withholding during the 2006 calendar year.

Line 4

Enter the amount to be credited from Line 9 of your Form CT-945 for the prior year; however, if any portion of that amount was withheld by you from recipients during a prior year and not repaid by you to those recipients prior to the end of that year or prior to filing the return for that year (whichever is earlier), subtract that portion from the amount to be credited on Line 9 of your Form CT-945 for the prior calendar year and enter the difference on Line 4.

Line 5

Enter the sum of all payments made for the 2006 calendar year.

Line 6

Add Line 4 and Line 5. This is the total of your payments and credits for the 2006 calendar vear.

Line 7

Subtract Line 6 from Line 3 and enter the difference on Line 7. This is the amount of tax due or credit. If Line 3 is more than Line 6, complete Line 8a and Line 8b if necessary. If Line 6 is more than Line 3, complete Line 9 and Line 10.

Instructions for Front of Form CT-945 (DRS)

Line 8

Enter penalty on Line 8a and interest on Line 8b and enter the total on Line 8.

Late Payment Penalty: The penalty for paying all or a portion of the tax late is 10% (.10) of the tax paid late.

Late Filing Penalty: If no tax is due, DRS may impose a \$50 penalty for the late filing of any return.

Interest: Interest will be computed on the tax paid late at the rate of 1% (.01) per month or fraction of a month.

Line 9

Enter the amount from Line 7 to be credited to the 2007 calendar year; however, if any portion of that amount was withheld by you from recipients during the 2006 calendar year and not repaid by you to those recipients prior to the end of the 2006 calendar year or prior to filing this return (whichever is earlier), subtract that portion from the amount on Line 7 to be credited to the 2007 calendar year and enter the difference on Line 9.

Line 10

Enter the amount from Line 7 to be refunded; however, if any portion of that amount was withheld by you from recipients during the 2006 calendar year and not repaid by you to those recipients prior to the end of the 2006 calendar year or prior to filing this return (whichever is earlier), subtract that portion from the amount on Line 7 to be refunded, and enter the difference on Line 10.

l ine 11

If the amount on Line 7 is a net tax due, add Line 7 and Line 8. This is the total amount now due.

Forms and Publications

Forms and publications are available anytime by:

- Internet: Preview and download forms and publications from the DRS Web site: www.ct.gov/DRS
- DRS TAX-FAX: Call 860-297-5698 from the handset attached to your fax machine and select from the menu. (Only forms, not publications, are available through TAX-FAX)
- Telephone: Call 860-297-4753 (from anywhere) or 1-800-382-9463 (in-state) and select Option 2 from a touch-tone phone.

Electronic Filing Option

By Internet: www.ct.gov/DRS

The Connecticut Fast-File program is a fast. easy, secure, and paperless way to file and pay business taxes electronically over the Internet. Any business registered with Department of Revenue Services (DRS) for admissions and dues tax, attorney occupational tax, business entity tax, business use tax, estimated corporation business tax, nursing home user fee, room occupancy tax, sales and use tax, and withholding tax (payroll and nonpayroll), may be able to Fast-File its business tax returns. For more information on the Connecticut Fast-File Program, visit the DRS Web site at

www.ct.gov/DRS and click on File/Register OnLine or call the DRS Forms Unit at 860-297-4753 and request TPG-129, Fast-File in Five.

cile by Internet ICUIT

Instructions for Back of Form CT-945 (DRS)

Quarterly remitters: Enter the total amount of the liability for each quarter on Line 6 for March, June, September, and December. Add the four amounts from each Line 6 and enter the total on Line 7. This should equal Line 3 on the front of Form CT-945.

Monthly remitters: Enter the total amount of the liability for each month on Line 6 of that month. Add the amounts from each Line 6 for January through December and enter the total on Line 7. This should equal Line 3 on the front of Form CT-945.

Weekly remitters: Enter the liability for each week on Lines 1 through 5 for each month. Enter the total for the month on Line 6. Add the amounts from each Line 6 and enter the total on Line 7. This should equal Line 3 on the front of Form CT-945.

January	February	March	April	Мау	June
	1	1	1	1	1
	2	2	2	2	2
	3	3	3	3	3
	4	4	4	4	4
	5	5	5	5	5
	6	6	6	6	6
	-	-	l °	-	
July	August	September	October	November	Decembe
July	August	September 1		November 1	-
July	August 1 2	September 1 2		November 1 2	-
July	August 1 2 3	September 1 2 3		1	Decembe
July	August 1 2 3 4	September 1 2 3 4	October 1 2	1 2	December 1 2
July	August 1 2 3 4 5	1 2 3	October 1 2 3	1 2 3	Decembe 1 2 3 1

State of Connecticut Department of Revenue Services

(Rev. 12/04)

Form CT-941X



Amended Connecticut Reconciliation of Withholding (Important: See instructions on back before completing this return.)

	(Important. See mistructions on	Dack Delore complet	<u> </u>	
Name of Emp	bloyer		Connecticut T	ax Registration Number
Address (N	umber and Street)		Federal Emplo	oyer ID Number
City, Town, c	or Post Office	State		ZIP Code
Quarter bei	rm being amended (check one): ► ☐ Form CT-941 ng amended (Form CT-941 filers only , check one) an Quarter 2nd Quarter 3rd Quart	id enter calendar year (a	ll filers):	S/P) Household Employer Calendar Year
		tember Cotober		•
		AMOUNT AS ORIGINALLY REPORTED ON CT-941 OR CT-945	NET CHANGE (Increase or Decrea	se) CORRECTED AMOUNT
gross	gross wages from Form CT-941, Line 1 or nonpayroll amounts from Form CT-945, Line 11			
	gross CT wages from Form CT-941, Line 2 or gross npayroll amounts from Form CT-945, Line 22			•
	CT tax withheld from Form CT-941, or CT-945, Line 3 3			
	credit from prior quarter, if any, of the same lar year (Form CT-941 filers only)4			•
5. Depos	its made with Form CT-WH (Form CT-941) or CT-8109 (Form CT-945)5			•
	nt paid with Form CT-941, Form CT-945, m CT-941 (DRS/P)6			
7. Total p	payments (Add Lines 4, 5, and 6)7			
8. Overp	ayment, if any, as shown on original return (or as p	previously adjusted)	8	
9. Subtra	act Line 8 from Line 7		9	•
10. Net ta	x due or (credit) (Subtract Line 9 from Line 3)			
11. Interes	st on net tax due			•
12. Total a	amount due or (credit) (Add Line 10 and Line 11)		12	
	nt: If amount on Line 12 is a credit, enter the overpayment er ► \$ and check if:	of Revenue Services		eck payable to: Commissioner x Registration Number on
	Applied to next return or	your check. Mail to: Departme	nt of Revenue Servic	200
All overw	: I declare that (check the appropriate box) <i>i</i> thheld Connecticut income taxes for the current calendar year aid to employees prior to the end of the current calendar year.	State of C PO Box 2	Connecticut	
the date	st keep in your records each employee's written receipt showing and amount of repayment.)	Attach a copy of all	applicable schedules	and forms.
	this refund or credit was withheld from employees.	· · · · · ·		
	re under penalty of law that I have examined this return (including a plete, and correct. I understand the penalty for willfully delivering a fa			
Sign Here	Signature of Employer	Date		
Keep a copy of this return	Paid Preparer's Signature	Date	Fe	deral Employer ID Number
for your records	Firm Name and Address			

Complete explanation of changes section on reverse.

Explanation to Changes to the Connecticut Reconciliation

Enter the line number from Page 1 for each item you are changing and give the reason for each change. Attach all supporting forms and schedules for items changed. Be sure to include the business name and tax registration numbers on any attachments.

Form CT-941X Instructions Amended Connecticut Reconciliation of Withholding

Important: This form must be filed before the end of the current calendar year to correct Connecticut income tax withholding errors made during the same calendar year. This form may not be filed after the end of the calendar year to correct Connecticut income tax withholding errors made during that calendar year unless to correct an **administrative error**.

Purpose

Use Form CT-941X to correct Form CT-941, Connecticut Quarterly Reconciliation of Withholding, Form CT-945, Connecticut Annual Reconciliation of Withholding for Nonpayroll Amounts, or Form CT-941 (DRS/P), Connecticut Quarterly Reconciliation of Withholding for Household Employers, as it was originally filed. Form CT-941X can only be used to correct a single period. If additional periods require correction, or if you are amending for more than one type of return, a separate Form CT-941X must be completed for each period and for each type of return that you are amending.

To claim a refund for the overpayment of Connecticut withholding tax, Form CT-941X must be filed within three years from the due date of the original return. If you filed federal Form 941c, you must file Form CT-941X no later than 90 days after the date of filing the amended federal return. If the tax reported on your federal Form 941 or federal Form 945 is changed or corrected by the Internal Revenue Service or other competent authority, you must file Form CT-941X to report the change or correction no later than 90 days after the final determination of such change or correction.

Note: Form CT-941X is not used to correct any mistakes made on Form CT-W3, Connecticut Annual Reconciliation of Withholding, or Form CT-1096, Connecticut Annual Summary and Transmittal of Information Returns. To correct any errors made on Form CT-W3 or Form CT-1096, you must submit a revised Form CT-W3 or Form CT-1096 clearly labeled "AMENDED." The total amounts reported for Connecticut tax withheld on Line 3 of Form(s) CT-941, Form CT-945, or if applicable, Form(s) CT-941X, for the calendar year must agree with the total amount reported on Form CT-W3, Line 1, or Form CT-1096, Line 1, or both. The total amounts reported for gross Connecticut wages or nonpayroll amounts on Form(s) CT-941, Form CT-945, Line 2, or if applicable, Form(s) CT-941X, Line 2, for the calendar year must agree with total Connecticut wages reported on Form CT-W3, Line 2, or total nonpayroll amounts reported on Form CT-1096, Line 2, or both.

Information Section

Enter the name of the employer, address, Connecticut Tax Registration Number, and Federal Employer Identification Number in the spaces provided. Check the appropriate box to indicate the type of quarterly return you are amending. Also, check the appropriate box and enter the calendar year to identify the quarterly return being amended.

Line Instructions

In the first column, enter the amount reported on the original Form CT-941, Form CT-945, or Form CT-941(DRS/P).

In the second column, enter the net increase or net decrease for each line which has been changed. (Any decrease should be in parentheses.)

In the third column, enter the amount that should have been reported on the original Form CT-941, Form CT-945, or Form CT-941(DRS/P).

Line 10: If the amount on Line 10 is a net tax due, you must complete Line 11 and Line 12. If Line 10 is a credit, enter the same amount on Line 12 and complete the overpayment section.

- Line 11: The unpaid amount is subject to interest of 1% (.01) per month, or fraction of a month, from the due date.
- Line 12: Add Line 10 and Line 11. Enter total.

Attachments

A copy of your federal Form 941c, quarterly reconciliations of withholding from other states (original and corrected copies), and all federal Forms W-2c must be attached to support your changes.

Signature

This form must be signed by the employer. Anyone paid to prepare the tax return must sign the return. The preparer's Federal Employer Identification Number, firm name, and firm address must also be entered in the space provided.

For Further Information:

Call DRS during business hours, Monday through Friday:

- 1-800-382-9463 (in-state), or
- 860-297-5962 (from anywhere)

TTY, TDD, and Text Telephone users only may transmit anytime by calling 860-297-4911

Form CT-W3 (DRS) **Connecticut Annual Reconciliation of Withholding**

(Rev. 12/04)

General Instructions

Purpose: The attached Form CT-W3 (DRS), Connecticut Annual Reconciliation of Withholding, may be used by new employers or employers who have not received the Employer's Withholding Remittance Coupon Book for 2005.

Annual Reconciliation: Form CT-W3 is due the last day of February. No payment is to be made with this return. Employers must file every "state copy" of federal Form W-2 with the annual reconciliation, even if no Connecticut income tax was withheld.

Rounding Off to Whole Dollars: You must round off cents to the nearest whole dollar on your returns and schedules. Round down to the next lowest dollar all amounts that include 1 through 49 cents. Round up to the next highest dollar all amounts that include 50 through 99 cents. However, if you need to add two or more amounts to compute the amount to enter on a line, include cents and round off only the total.

Example: Add two amounts (\$1.29 + \$3.21) to compute the total (\$4.50) to enter on a line. \$4.50 is rounded to \$5.00 and entered on the line.

Form CT-W3 Instructions

Line 1

Enter the total amount of Connecticut income tax withheld from wages during the 2005 calendar year. (This should equal the Total Line on the back of this return.)

Line 2

Enter the gross Connecticut wages paid during the 2005 calendar year. Connecticut wages are all wages paid to employees who are residents of Connecticut, even if those wages are paid for work performed outside Connecticut by those resident employees, and wages paid to employees who are nonresidents of Connecticut, if those wages are paid for work performed in Connecticut by those nonresident employees.

Line 3

Indicate the number of W-2 forms submitted with this return.

Reminders:

- Be sure to complete all requested information on the back of this return.
- Do not send a payment with this return.
- All payments must be made using Forms CT-WH and CT-941.
- Sign and date the return in the space provided.
- Send with Form CT-W3 every "state copy" of federal Form W-2 reporting Connecticut wages paid during the calendar year (Copy 1 of the optional six-part federal Form W-2 or equivalent). If you are required by the IRS to file copies of federal Form W-2 on magnetic media, you must file these forms on magnetic media with the Department of Revenue Services (DRS). However, if you file 24 or fewer W-2 forms with DRS, you may be excused from the magnetic media filing requirements without obtaining a waiver.

For new information regarding magnetic media reporting requirements, visit the DRS Web site at www.ct.gov/DRS or call DRS at 1-800-382-9463 (in-state) or 860-297-5962 (from anywhere). TTY, TDD, and Text Telephone users only may transmit inquiries by calling 860-297-4911.

Mail your completed return, including W-2 forms, to: Department of Revenue Services, PO Box 2930, Hartford CT 06104-2930.

Household employers: If a household employer is not registered with DRS for Connecticut income tax withholding purposes, the employer should enter the words "HOUSEHOLD EMPLOYER" in the space reserved for the Connecticut Tax Registration Number on this return.

Agricultural employers: If an agricultural employer is not registered with DRS for Connecticut income tax withholding purposes, the employer should write the words "AGRICULTURAL EMPLOYER" in the space reserved for the Connecticut Tax Registration Number on this return.

SEPARATE HERE AND MAIL COUPON TO DEPARTMENT OF REVENUE SERVICES. KEEP A COPY FOR YOUR RECORDS.

	CT-W3 (DRS) Connecti	cut A	nnual Reconciliation of	Withh	nolding ►2005	5
	Connecticut Tax Registration Number		Federal Employer ID Number		Due Date	
Ente	er name and address below. Please print or type.	-	connecticut Tax Withheld From Vages (See instructions)	▶ 1.		00
		2. T	otal Connecticut Wages Reported	▶ 2.		00
		3. N	lumber of W-2s Submitted	► 3.		00
	Check if you are a household employer and you withhold Connecticut income tax from the wages of household employees. Check if you are a household employer and you do not withhold Connecticut income tax from the wages of household employees.	I dec sche and c more	Do not send a payment with Department of Revenue PO Box 2930 Hartford CT 06104-293 dare under penalty of law that I have exa dules and statements) and, to the best of correct. I understand the penalty for willfu than \$5,000, or imprisonment for not m nature	e Servic 0 amined t of my kn illy delive iore than	ces his return (including any acc owledge and belief, it is true rring a false return to DRS is a five years, or both.	, complete,
	3	0				

Complete for Each Period

PER	IOD	CONNECTICUT INCOME TAX WITHHELD FROM WAGES
January 1 - March 31	1st Quarter	
April 1 - June 30	2nd Quarter	
July 1 - September 30	3rd Quarter	
October 1 - December 31	4th Quarter	
Total		

Include the "state copy" of all wage and tax statements (Copy 1 of the optional six-part federal Form W-2 or equivalent) reporting Connecticut wages paid during the calendar year with this return.

If you are required by the IRS to file copies of federal Form W-2 on magnetic media, you **must** file these forms on magnetic media with DRS. However, if you file 24 or fewer W-2 forms with DRS, you may be excused from the magnetic media filing requirements without obtaining a waiver.

For new information regarding magnetic media reporting requirements, visit the DRS Web site at **www.ct.gov/DRS** or call DRS at 1-800-382-9463 (in-state) or 860-297-5962 (from anywhere). TTY, TDD, and Text Telephone users **only** may transmit inquiries by calling 860-297-4911.

This should equal Line 1 on the front of this return.

Form CT-W3 (DRS)

(Rev. 12/05)

Connecticut Annual Reconciliation of Withholding

General Instructions

Purpose: The attached **Form CT-W3 (DRS)**, *Connecticut Annual Reconciliation of Withholding*, may be used by new employers or employers who have not received the *Employer's Withholding Remittance Coupon Book* for 2006.

Annual Reconciliation: Form CT-W3 is **due the last day of February**. No payment is to be made with this return. Employers must file every Copy 1 of federal Form W-2 with the annual reconciliation even if no Connecticut income tax was withheld.

Rounding Off to Whole Dollars: You must round off cents to the nearest whole dollar on your returns and schedules. Round down to the next lowest dollar all amounts that include 1 through 49 cents. Round up to the next highest dollar all amounts that include 50 through 99 cents. However, if you need to add two or more amounts to compute the amount to enter on a line, include cents and round off only the total.

Example: Add two amounts (\$1.29 + \$3.21) to compute the total (\$4.50) to enter on a line. \$4.50 is rounded to \$5.00 and entered on the line.

If you do not round, DRS will disregard the cents.

Form CT-W3 Instructions

Line 1

Enter the total amount of **Connecticut** income tax withheld from wages during the 2006 calendar year. (This should equal the Total Line on the back of this return.)

Line 2

Enter the gross **Connecticut wages** paid during the 2006 calendar year. **Connecticut wages** are all wages paid to employees who are residents of Connecticut, even if those wages are paid for work performed outside Connecticut by those resident employees, and wages paid to employees who are nonresidents of Connecticut, if those wages are paid for work performed in Connecticut by those nonresident employees.

Line 3

Indicate the number of W-2 forms submitted with this return.

Reminders:

- Be sure to complete all requested information on the back of this return.
- Do not send a payment with this return.
- All payments must be made using Forms CT-WH and CT-941.
- Sign and date the return in the space provided.
- Send with Form CT-W3 every Copy 1 of federal Form W-2 reporting Connecticut wages paid during the calendar year. If you are required by the IRS to file copies of federal Form W-2 on magnetic media, you must file these forms on magnetic media with the Department of Revenue Services (DRS). However, if you file 24 or fewer W-2 forms with DRS, you may be excused from the magnetic media filing requirements without obtaining a waiver.

For new information regarding magnetic media reporting requirements, visit the DRS Web site at **www.ct.gov/DRS** or call DRS at 1-800-382-9463 (in-state) or 860-297-5962 (from anywhere). TTY, TDD, and Text Telephone users **only** may transmit inquiries by calling 860-297-4911.

• Mail your completed return, including W-2 forms, to: Department of Revenue Services, PO Box 2930, Hartford CT 06104-2930.

Household employers: A household employer **not** registered with DRS for Connecticut income tax withholding purposes should enter the words "HOUSEHOLD EMPLOYER" in the space reserved for the Connecticut Tax Registration Number on this return.

Agricultural employers: An agricultural employer not registered with DRS for Connecticut income tax withholding purposes should write the words "AGRICULTURAL EMPLOYER" in the space reserved for the Connecticut Tax Registration Number on this return.

SEPARATE HERE AND MAIL COUPON TO DEPARTMENT OF REVENUE SERVICES. KEEP A COPY FOR YOUR RECORDS.

	CT-W3 (DRS) Connection	cut Annual Reconciliation of	Withholding ►2006	
	Connecticut Tax Registration Number	Federal Employer ID Number	Due Date	
Ente	er name and address below. Please print or type.	 Connecticut Tax Withheld From Wages (See instructions.) 	▶ 1.	00
		2. Total Connecticut Wages Reported	▶ 2.	00
		3. Number of W-2s Submitted	► 3.	
	Check if you are a household employer and you withhold Connecticut income tax from the wages of household employees. Check if you are a household employer and you do not withhold Connecticut income tax from the wages of household employees.	Note: Do not send a payment with Department of Revenue PO Box 2930 Hartford CT 06104-293 I declare under penalty of law that I have ex- schedules and statements) and, to the best and correct. I understand the penalty for willfu- more than \$5,000, or imprisonment for not m Signature	e Services 30 amined this return (including any accom of my knowledge and belief, it is true, co ully delivering a false return to DRS is a fir hore than five years, or both.	mplete,
		Title	Date	

Complete for Each Period

PER	IOD	CONNECTICUT INCOME TAX WITHHELD FROM WAGES
January 1 - March 31	1st Quarter	
April 1 - June 30	2nd Quarter	
July 1 - September 30	3rd Quarter	
October 1 - December 31	4th Quarter	
Total		00

Include Copy 1 of all wage and tax statements reporting Connecticut wages paid during the calendar year with this return.

If you are required by the IRS to file copies of federal Form W-2 on magnetic media, you **must** file these forms on magnetic media with DRS. However, if you file 24 or fewer W-2 forms with DRS, you may be excused from the magnetic media filing requirements without obtaining a waiver.

For new information regarding magnetic media reporting requirements, visit the DRS Web site at **www.ct.gov/DRS** or call DRS at 1-800-382-9463 (in-state) or 860-297-5962 (from anywhere). TTY, TDD, and Text Telephone users **only** may transmit inquiries by calling 860-297-4911.

This should equal Line 1 on the front of this return.

Form CT-W4 Employee's Withholding Certificate

Complete this form so your employer can withhold the correct amount of **Connecticut** income tax from your wages.

Instructions:

- · Go to the chart below that describes the filing status you expect to report on your federal income tax return. (Armed Forces Personnel and Veterans, see Special Instructions for Armed Forces Personnel and Veterans, Page 2. Civil Unions see Civil Union, Page 2.)
- Choose the statement that best describes your gross income. (See Gross Income, Page 2) Enter the Withholding Code in Step 2, Line 1.
- Complete Step 2. Sign, make a copy for yourself, and return the original to your employer.
- For more information, see Employee Instructions, Page 2.

Step 1 - Determine your Withholding Code.

Married or Civil Union Filing Jointly	Withholding Code	Single	Withholding Code
Our expected combined annual gross income is less than or equal to \$24,000 and no withholding is necessary.	E	My expected annual gross income is less than or equal to \$12,625 and no withholding is necessary.	E
Our expected combined annual gross income is greater than \$24,000 and less than or equal to \$100,500. (See Specia.		My expected annual gross income is greater than \$12,625.	F
Rules for Certain Married or Civil Union Individuals, Page 2.)	A	I have significant nonwage income and wish to avoid having	_
My spouse is not employed and our expected combined		too little tax withheld.	D
annual gross income is greater than \$24,000.	С	I am a nonresident of Connecticut with substantial other income.	D
My spouse is employed and our expected combined			
annual gross income is greater than \$100,500.	D	Head of Household	Withholding Code
I have significant nonwage income and wish to avoid having too little tax withheld.	D	My expected annual gross income is less than or equal to \$19,000 and no withholding is necessary.	Е
I am a nonresident of Connecticut with substantial other income.	D	My expected annual gross income is greater than \$19,000.	В
	·	I have significant nonwage income and wish to avoid having	
Married or Civil Union Filing Separately	Withholding Code	too little tax withheld.	D
My expected annual gross income is less than or equal to		I am a nonresident of Connecticut with substantial other income.	D
\$12,000 and no withholding is necessary.	E		
My expected annual gross income is greater than \$12,000.	A		
I have significant nonwage income and wish to avoid having			
too little tax withheld.	D		
I am a nonresident of Connecticut with substantial other income.	D		

Step 2 - Complete Lines 1 through 11.

Please Print Clearly

1. \	Nith	holo	ling	Coc	de (E	Ente	r W	ithh	oldir	ng C	ode	lette	er cl	hos	en f	rom	Ste	o 1 a	abov	/e.) .					1	• [
2. /	٨dd	tion	al w	ithh	oldi	ng a	amo	unt	per	pay	per	iod,	if a	ny	(Se	e ins	stru	ctior	ns o	n Pa	ige	3.)			2	• [00]		
3. I	Red	uceo	d wi	thhc	ldin	g a	mou	int p	oer p	oay p	perio	od, i	f ar	ny (\$	See	ins	truc	tions	s on	Pag	ge 3	8.)			3	• [00]		
4.	First	Nam	e						1			1		-	MI	_	La	st Na	ame														r	
5. I	lom	e Ado	dress											-		_							_	6. Y	′our	Socia	al Se	curity	/ Nui	nber				
] –			-				
7.	City/	Town				I											-	1		1		8. 3	_ State		9.	Zip (L Code		1	1		II		
																														_				
																																	te, ar both	
		oloye				pen	ally I	OFTE	pon	ing ia	aise		IIali		5 d I	ne u	not	mor	eun	u φυ	,000), UI	impri	15011	men	101	not n	lore		Date		5, 01	both	•
Х				0]						
																												1	M	M	D	D	Y	Y
	-	yers				-					rou	-			ase	•		_ '	/.		,													
2.	is tr	nis a	ne	v or	ren	irea	em	pio	yee	?		Ye	SL			IN	o [IT Y	es,	pro	vide	the	e da	te o	t nir	е	M	М	D	D	Y	Y
3.	Emp	loyer	's Bu	isine	ss N	ame		1						-						1		-	7	14.	Con	necti	cut T	ax R	egist	ratio	n Nu	mber	r	
																															-			
5.	Emp	loyer	's Bu	isine	ss A	ddre	ss																	_	16.	Fede	eral E	mplo	oyer	Ident	ificat	ion N	lumb	er
																											-							
7.	L City/	Town	1						1													18.	State	2	19.	Zip C	Code							
]]		Γ				-				
20.	Cont	act F	Perso	n										1								21.	Telep	hone	e Nu	nber				,				
] –				-					
12/)5)										E	Emp	loy	ver l	Inst	ruc	tior	s o	n R	evei	se	<u> </u>			_				-					

Purpose: Form CT-W4 provides your employer with the necessary information to withhold the correct amount of Connecticut income tax from your wages to ensure that you will not be underwithheld or overwithheld. In order for your employer to withhold Connecticut income tax from your wages, you must complete Form CT-W4, and provide it to your employer(s). You are expected to pay Connecticut income tax as income is earned or received during the year. You should complete a new Form CT-W4 at least once a year or if your tax situation changes.

EMPLOYEE INSTRUCTIONS

Gross Income: For **Form CT-W4** purposes, *gross income* means all income from all sources, whether received in the form of money, goods, property, or services, not exempt from federal income tax, and includes any additions to income from *Schedule 1* of **Form CT-1040** or **Form CT-1040NR/PY**.

Filing Status: Generally, the filing status you expect to report on your Connecticut income tax return is the same as the filing status you expect to report on your federal income tax return. However, special rules apply to married individuals who file a joint federal return, but have a different residency status. Special rules also apply to the parties to a civil union recognized under Connecticut law. Nonresidents and part year residents should see the instructions to **Form CT-1040NR/PY**.

Civil Union: Effective for taxable years beginning on or after January 1, 2006, parties to a civil union recognized under Connecticut law must file their Connecticut income tax returns as if they were entitled to the same filing status accorded spouses under the Internal Revenue Code. This means, for purposes of calculating their Connecticut income tax liability, parties to a civil union must recompute their federal income tax liability as married filing jointly or married filing separately. Parties to a civil union may not calculate their Connecticut income tax liability as single or head of household filers (although this will be their filing status for federal income tax purposes).

General Instructions: Complete the certificate on Page 1, Lines 1 through 11, sign it, and return it to your employer. Keep a copy for your records.

Check Your Withholding: You could be underwithheld if any of the following apply:

- You have more than one job;
- You qualify under the *Special Rules for Certain Married or Civil Union Individuals* and do not use the *Supplemental Table* on Pages 3 and 4; or
- You have substantial nonwage income.

If during the taxable year your circumstances change, such as, you receive a bonus or your filing status changes, you must furnish your employer with a new **Form CT-W4** within ten days of the change to avoid underwithholding. If you could be underwithheld, you should consider adjusting your withholding or making estimated payments on **Form CT-1040ES**, *Estimated Connecticut Income Tax Payment Coupon for Individuals*. You may also wish to select *Withholding Code* "D" to elect the highest level of withholding. If you owe \$1,000 or more in Connecticut income tax over and above what has been withheld from your income for the prior taxable year, you may be subject to interest on the underpayment at the rate of 1% per month or fraction of a month. To help you determine if you have enough withholding, see **Informational Publication 2006(7)**, *Is My Connecticut Withholding Correct?*

Nonresident Employees Working Partly Within and Partly Outside of Connecticut

If you work partly within and partly outside of Connecticut for the same employer, you should also complete **Form CT-W4NA**, *Employee's Withholding or Exemption Certificate - Nonresident Apportionment*, and provide it to your employer. The information on Form CT-W4NA together with the information on Form CT-W4 will help your employer determine how much to withhold from your wages for services performed within Connecticut. Form CT-W4NA is available from your employer or from the Department of Revenue Services (DRS) at www.ct.gov/DRS

Note: Any nonresident who expects to have no Connecticut income tax liability should choose *Withholding Code* "E."

Special Rules for Certain Married or Civil Union Individuals

If you are a married or civil union individual filing jointly and you and your spouse both select *Withholding Code* "A", you may have too much or too little Connecticut income tax withheld from your pay. This is because the phaseout of the personal exemption and credit is based on your combined

incomes. The withholding tables cannot reflect your exact withholding requirement without considering the income of your spouse. To minimize this problem, use the *Supplemental Table* on Pages 3 and 4 to adjust your withholding. You are not required to use this table. **Do not** use the supplemental table to adjust your withholding if you use the worksheet in **Informational Publication 2006**(7).

Special Instructions for Armed Forces Personnel and Veterans

If you are a Connecticut resident, your Armed Forces pay is subject to Connecticut income tax withholding unless you qualify as a nonresident for Connecticut income tax purposes. See **Informational Publication 2006(9)**, *Connecticut Income Tax Information for Armed Forces Personnel and Veterans*, for that criteria. If you do not meet the criteria, complete **Form CT-W4** following the instructions on Page 1. If you meet the nonresident criteria, you may request that no Connecticut income tax be withheld from your Armed Forces pay by entering Withholding Code "E" on Form CT-W4, Line 1 and filing the form with your Armed Forces finance officer.

EMPLOYER INSTRUCTIONS

For any employee who does not complete **Form CT-W4**, you are required to withhold at the highest rate.

You are required to keep a **Form CT-W4** in your files for each employee. See *Connecticut Circular CT, Employer's Tax Guide,* for complete instructions.

You must also file copies of Form CT-W4 with DRS and the Department of Labor (DOL) for certain employees as listed below:

Report Certain Employees Claiming Exemption From Withholding to DRS

Employers are required to file copies of Form CT-W4 with DRS for certain employees claiming "E" (no withholding is necessary). See *Connecticut Circular CT, Employer's Tax Guide*, for further information. Mail copies of Forms CT-W4 meeting the conditions listed in *Connecticut Circular CT, Employer's Tax Guide* with **Form CT-941**, *Connecticut Quarterly Reconciliation of Withholding*, to DRS.

Report New and Rehired Employees to DOL

New employees are defined as workers not previously employed by your business, as well as workers who are hired after having been separated from your business for a period of more than six months.

Conn. Gen. Stat. §31-254(b) requires employers with offices in Connecticut or transacting business in Connecticut to report names, addresses, and Social Security Numbers of new employees to DOL within 20 days from the date of hire to assist in the enforcement of child support obligations. Mail copies of **Form CT-W4** for those employees only to DOL at the address listed below or FAX to the number listed below.

DOL may use information reported on this form in a manner consistent with its governmental powers and duties. For more information on DOL requirements or for alternate reporting options, call DOL at 860-263-6310 or visit the DOL Web site at **www.ctdol.state.ct.us**

For new or rehired employees; send or fax Form CT-W4 to:

CT Department of Labor, Office of Research, Form CT-W4 200 Folly Brook Boulevard, Wethersfield CT 06109; or

Fax: 1-800-816-1108.

To report via the Internet, visit www.ctnewhires.com

FOR FURTHER INFORMATION

Call DRS Monday through Friday:

1-800-382-9463 (in-state), or **860-297-5962** (from anywhere) **TTY, TDD, and Text Telephone users only** may transmit inquiries 24 hours a day by calling 860-297-4911.

Forms and Publications: Forms and publications are available anytime by:

- Internet: Preview and download forms and publications from the DRS Web site at www.ct.gov/DRS
- **DRS TAX-FAX:** Call **860-297-5698** from the handset attached to your fax machine and select from the menu. Only forms (not publications) are available through TAX-FAX.
- Telephone: Call 860-297-4753 (from anywhere), or 1-800-382-9463 (in-state) and select Option 2 from a touch-tone phone.

For married or civil union couples who both select Withholding Code "A" on Form CT-W4 (combined income is \$100,500 or less). Supplemental Table for Married or Civil Union Couples Filing Jointly - Effective January 1, 2006

INSTRUCTIONS

Pay Period Table	-	If you are paid: Pay periods
is the top of the table select the approximate annual wage income o	e onner spouse. See hage 4 ior the continuation of this table.	At the intersection of the two numbers is an adjustment amount. This is a yearly adjustment amount.

+00407h0m	J WUINSHEEL
following	
04+0+01000	unpiere ure
Co poirce	allou, co
200	2 d V
and how how how how how how how	aujustitietit iui eacti pay pr
To odt otoli iolog of	IN CAICUIATE ILLE
c	o'

2

. -

ving v	3A
ie tollov	
plete tr	
od, com	
ay peric	
each pa	
ent tor (nount
To calculate the adjustment for each pay period, complete the following v	Adjustment amount
ate the	Adju
o calcul	A.
_	

Pay periods in a year (See pay period table)

сi

4.

В.

- C. Pay period adjustment (Divide Line 3A by Line 3B) 3C.
- If the adjustment is positive, enter the adjustment amount from Line 3C, on Form CT-W4, Line 2 of one spouse. If the adjustment is negative, enter the adjustment amount in brackets from Line 3C, on Form CT-W4. Line 3 of one spouse.

3,000 6,000	Z,000	4,000	6,000	8,000	10,000	12,000	14,000	16,000	18,000	20,000	22,000	24,000	26,000
6,000	0	0	0	C	0	0	(15)	(42)	(66)	(156)	(248)	(318)	(485)
		C	C		C		(15)	(42)	(66)	(141)	(225)	(295)	(414)
3.000	0	00	0	0	0	0	(15)	(35)		(119)	(182)	(192)	(308)
12,000	0	0	0	0	0	0	0	(12)	(24)	(48)	(09)	(106)	(249)
15.000	(23)	(23)	(23)	(23)	(15)	0	0	6	27	36	(24)	(02)	(162)
18,000	(66)	(66)	(66)	(84)	(69)	(24)	(9)	2	g	18	(42)	50	(111)
21,000	(203)	(195)	(180)	(165)	(129)	(24)	(C)	б	(6)	24	27	10	(87)
24,000	(325)	(310)	(295)	(232)	(145)	(106)	(82)	(02)	20	14	0	0	(12)
27,000	(586)	(220)	(475)	(409)	(370)	(331)	(256)	(181)	(170)	(142)	(113)	(9)	22
30,000	(792)	(202)	(999)	(627)	(588)	(441)	(405)	(347)	(319)	(206)	(87)	2	18
33,000	(926)	(917)	(878)	(788)	(686)	(618)	(548)	(447)	(312)	(156)	(15)	20	18
	(1,167) ((1,128)	(981)	(020)	(845)	(160)	(605)	(414)	(279)	(156)	(75)	20	18
\sim	1,193) ((1,023)	(938)	(810)	(618)	(420)	(267)	(144)	(21)	09	155	153
	1,200)	(1,115) ((1,030)	(860)	(642)	(450)	(285)	(132)	6	114	195	290	288
_	_		(888)	(675)	(495)	(315)	(150)	ŝ	126	249	330	425	423
	(1,130)	(912)	(720)	(540)	(360)	(180)	(15)	138	261	384	465	560	468
	(1,086)	(906)	(726)	(546)	(366)	(186)	(21)	132	255	378	414	419	327
	(1,060)	(880)	(002)	(520)	(340)	(160)	2 2	158	281	314	305	310	218
57,000	(040)	(160)	(580)	(400)	(220)	(40)	125	233	266	299	290	295	203
60,000	(820)	(640)	(460)	(280)	(100)	8	155	218	251	284	275	280	188
63,000	(00)	(520)	(340)	(160)	(25)	85	140	203	236	269	260	265	173
66,000	(580)	(400)	(220)	(130)	(40)	20	125	188	221	254	245	250	158
69,000	(460)	(325)	(235)	(145)	(22)	35	110	173	206	239	230	235	143
72,000	(430)	(340)	(250)	(160)	(02)	20	95 95	158	191	224	215	220	308
75,000	(445)	(355)	(265)	(175)	(85)	5	8	143	176	209	289	478	578
78,000	(460)	(370)	(280)	(190)	(100)	(10)	65	128	161	374	553	660	
81,000	(475)	(385)	(295)	(205)	(115)	(25)	50	202	419	644			
84,000	(490)	(400)	(310)	(220)	(130)	(40)	215	466	601				
87,000	(505)	(415)	(325)	(235)	(26)	218	485						
000'06	(520)	(430)	(340)	(02)	208	400							
93,000	(535)	(356)	(82)	200									
96,000	(370)	(26)	100		Thic +	nini alde	atha tah	This table inins the table on Page	4				
23,000	(001)			_									

in a year:

For married or civil union couples who both select Withholding Code "A" on Form CT-W4 (combined income is \$100,500 or less) Supplemental Table for Married or Civil Union Couples Filing Jointly - Effective January 1, 2006

3,000 (647) (752) (866) (1,007) (1,148) (1,148) (1,153) (1,125) (1,023) (1,233) (1,233) (1,233) (1,233) (1,233) (1,233) (1,233) (1,233) (1,233) (1,233) (1,233) (1,233) (1,233) (1,333) (1,123) (1,123) (1,123) (1,133	Annual Salary 28,000	28,000	30,000	32,000	34,000	36,000	38,000	40,000	42,000	44,000	46,000	48,000	50,000	52,000
$ \begin{array}{ c c c c c c c c c c c c c c c c c c c$	3,000	(647)	(752)	(866)	(1,007)	(1,148)	(1,148)	(1,136)	(1,158)	(1,163)				
(467) (608) (698) (776) (888) (893) (855) (753) (540) (408) (411) (570) (665) (760) (680) (552) (450) (360) (270) (228) (370) (465) (760) (680) (552) (450) (360) (270) (224) (319) (329) (29) (9) 91 81 171 (158) (146) (113) (113) (113) (113) (293) 855 138 338 (158) (146) (113) (113) (113) (293) 857 270 239 270	6,000	(525)	(999)	(807)	(948)	(981)	(1,020)	(1,025)	(1,030)	(026)				
(408) (441) (570) (665) (760) (680) (552) (450) (270) (258) (370) (465) (518) (506) (383) (293) (2113) (113) (128) (146) (113) (113) (113) (279) (189) (99) 81 171 (158) (146) (113) (113) (113) (279) 68 158 248 338 (158) (146) (113) (113) (113) (279) 68 158 248 338 0 0 0 0 0 0 200 360 470 7 7 7 7 7 7 7 7 412 0 0 0 0 0 0 0 270 270 270 135 135 135 135 135 135 135 135 136 270 270	9,000	(467)	(608)	(869)	(9/1)	(888)	(893)	(855)	(753)	(020)				
(258) (370) (465) (518) (506) (383) (293) (113) (113) (113) (113) (113) (113) (113) (113) (113) (279) (189) (99) (9) 81 171 (158) (146) (113) (113) (113) (279) (189) (99) (9) 81 171 (158) (146) (113) (113) (113) (23) 68 158 248 338 (158) 0 0 0 0 0 200 180 277 367 412 0	12,000	(408)	(441)	(220)	(665)	(200)	(680)	(552)	(450)	(360)			(182)	(192)
(224) (319) (329) (291) (279) (189) (9) 81 171 8 20 20 20 20 113) (113) (113) (279) 88 158 248 338 7 7 7 7 7 7 7 7 87 412 7 7 7 7 7 97 187 277 367 412 0<	15,000	(258)	(370)	(465)	(518)	(206)	(383)	(293)	(203)	(113)				
(158) (146) (113) (114) (114) (114) (114) (114) (113) (123) (123) (123) (123) (123) (123) (123) (123) (123) (123) (123) (124) (114) (114) <th< th=""><th>18,000</th><th>(224)</th><th>(319)</th><th>(329)</th><th>(291)</th><th>(279)</th><th>(189)</th><th>(66)</th><th>(6)</th><th>8</th><th></th><th></th><th></th><th></th></th<>	18,000	(224)	(319)	(329)	(291)	(279)	(189)	(66)	(6)	8				
8 20 20 20 20 367 470 7 7 7 7 7 7 7 7 412 7 7 7 7 7 7 7 7 97 187 277 367 412 0 0 0 0 0 135 135 135 135 135 0 <td< th=""><th>21,000</th><th>(158)</th><th>(146)</th><th>(113)</th><th>(113)</th><th>(113)</th><th>(23)</th><th>88</th><th>158</th><th>248</th><th></th><th></th><th></th><th></th></td<>	21,000	(158)	(146)	(113)	(113)	(113)	(23)	88	158	248				
7 7 7 7 7 7 7 7 7 7 7 7 7 7 7 7 367 367 367 367 367 367 367 270 <	24,000	8	50	50	20	20	110	200	290	380				
0 0 0 0 0 0 270 <t< th=""><th>27,000</th><th>2</th><th>7</th><th>2</th><th>7</th><th>2</th><th>67</th><th>187</th><th>277</th><th>367</th><th></th><th></th><th></th><th></th></t<>	27,000	2	7	2	7	2	67	187	277	367				
0 0 0 0 135	30,000	0	0	0	0	0	6	180	270	270				
0 0	33,000	0	0	0	0	0	6	135	135	135				
135 135 135 90 0<	36,000	0	0	0	0	0	0	0	0	0				
270 270 180 90 0<	39,000	135	135	135	6	0	0	0	0	0				
360 270 180 90 0<	42,000	270	270	180	8	0	0	0	0	0	0	0		
360 270 180 90 0<	45,000	360	270	180	8	0	0	0	0	0	0	0		
219 129 39 (51) (141) (141) (141) (141) (52) 110 20 (70) (160) (250) (250) (250) (70) 118 95 5 (85) (175) (265) (265) (250) (70) 118 80 (10) (100) (190) (280) (100) 88 190 118 50 (40) 50 148 160 22) 170 38 190 118 338 400 50 148 160 This table joins the table on Page 3. 100	48,000	360	270	180	8	0	0	0	0	0	0	0		
110 20 (70) (160) (250) (250) (250) (70) 118 95 5 (85) (175) (265) (265) (176) 8 200 118 80 (10) (100) (190) (280) (100) 88 190 50 118 50 (40) 50 148 160 22) 170 38 190 38 190 338 400 50 148 160 700 This table joins the table on Page 3. 700 700 700 700 700 718	51,000	219	129	ဗ္ဂ	(51)	(141)	(141)	(141)	(141)	(141)	(52)	132	232	
95 5 (85) (175) (265) (265) (176) 8 80 (10) (100) (190) (280) (100) 88 190 65 (25) (115) (116) (22) 170 88 190 50 (40) 50 148 160 124 218 320 388 400 320 This table joins the table on Page 200 100 100	54,000	110	20	(02)	(160)	(250)	(250)	(250)	(250)	(02)	118	220		
80 (10) (100) (190) (28) 65 (25) (115) (116) (22) 50 (40) 50 148 16 124 218 320 148 16 388 400 50 140 16	57,000	8	2	(85)	(175)	(265)	(265)	(176)	ω	200				
65 (25) (115) (116) (22 50 (40) 50 148 16 124 218 320 148 16 388 400 320 148 16	60,000	8	(10)	(100)	(190)	(280)	(100)	88	190					
50 (40) 50 148 16 124 218 320 148 . 388 400	63,000	<u>8</u> 5	(25)	(115)	(116)	(22)	170							
124 218 320 388 400	66,000	20	(40)	20	148	160								
388 400	69,000	124	218	320		i	•	•						
	72,000	388	400			IL	s table jo	oins the ta	able on P	age 3.				

State of Connecticut Form CT-W4NA **Department of Revenue Services Employee's Withholding Certificate - Nonresident Apportion**

Purpose: Complete Form CT-W4NA if you are a nonresident who performs services partly within and partly outside of Connecticut for the same employer. The information on Form CT-W4NA, in addition to the information on Form CT-W4, Employee's Withholding Certificate, will assist your employer in withholding the correct amount of Connecticut income tax from your wages for services performed in Connecticut.

For Assistance in Determining Your Residency Status: See the instructions for Form CT-1040EZ, Connecticut Resident EZ Income Tax Return, Form CT-1040, Connecticut Resident Income Tax Return, or Form CT-1040NR/PY, Connecticut Nonresident or Part-Year Resident Income Tax Return.

How Your Employer Will Calculate Your Withholding: As a nonresident, your employer is required to withhold Connecticut income tax on all wages paid to you unless:

- 1. You have filed Form CT-W4NA with your employer; or
- 2. Your employer maintains adequate current records to accurately determine the amount of wages paid to you for the services performed within Connecticut.

If you have filed Form CT-W4NA, your employer will withhold Connecticut income tax from your wages based on the percentage of your services you estimate you will perform in Connecticut during the calendar year. Your employer will make necessary adjustments during the calendar year if your employer knows or has reason to know that the percentage of services you estimated on Form CT-W4NA is no longer correct. In making the adjustments, your employer will determine the percentage of wages paid to you for the performance of services within Connecticut by using the same percentage your wages derived from or connected with Connecticut sources bears to your total wages.

Your employer may determine the percentage of wages paid to you for services performed within Connecticut based on your Form CT-W4NA on file from the preceding calendar year. If reasonable, your employer will make any necessary adjustments during the calendar year if your employer knows or has reason to know that the percentage shown on Form CT-W4NA is no longer correct.

When to File Form CT-W4NA: You must complete Form **CT-W4NA** if any of the following is true for the calendar year:

- You are a nonresident who performs services partly within and partly outside of Connecticut for the same employer; or
- The percentage of services you perform within Connecticut has changed from the percentage you indicated on the most recent Form CT-W4NA on file with your employer; or
- Your residency status has changed from resident to nonresident.

General Instructions: Before completing Form CT-W4NA, review the information you have provided on Form CT-W4 and make any necessary changes. If you have not completed Form CT-W4, you must first complete and file it with your employer before completing Form CT-W4NA.

Complete the certificate below, sign it and return it to your employer.

For Further Information: Call the Department of Revenue Services (DRS) during business hours, Monday through Friday:

- 1-800-382-9463 (in-state), or
- 860-297-5962 (from anywhere).

TTY, TDD, and Text Telephone users only may transmit inquiries anytime by calling 860-297-4911.

Forms and Publications: Forms and publications are available anytime by:

- Internet: Preview and download forms and publications from the DRS Web site at www.ct.gov/DRS
- DRS TAX-FAX: Call 860-297-5698 from the handset attached to your fax machine and select from the menu. Only forms (not publications) are available through TAX-FAX.
- Telephone: Call 860-297-4753 (from anywhere), or 1-800-382-9463 (in-state) and select Option 2 from a touchtone phone.

	- Cut here and give the certifi	cate to your employer	
State of Connecticut Department of Revenue Services	Employee's Withhol Nonresident App	-	Form CT-W4NA
Your First Name and Middle Initial	Last Name		Your Social Security Number
Home Address (number and street), Apartment Numb	per, PO Box		
City, Town, or Post Office	State	ZIP Code	
I certify that I am not a resident of Connec	cticut and my residence is as st	ated above.	
I certify that the percentage of my services	s performed in Connecticut duri	ng the calendar year is e	estimated to be %
I will notify my employer within ten days of in my status from nonresident to resident		of my services perform	ned within Connecticut, or of a change
Your Signature			Date
make necessary adjustments during the employee estimated on Form CT-W4NA is to the employee for the performance of s connected with Connecticut sources bears amount of the nonresident employee's wa	calendar year if you know or a no longer correct. In making the ervices within Connecticut by to the employee's total wages. ges paid to the employee for se ased on those records, whether	have reason to know the nose adjustments, you nusing the same percen If you maintain adequate ervices performed withir or not your employee fi	employees who file this certificate. You must he percentage of services your nonresiden nust determine the percentage of wages pain tage the employee's wages derived from o te current records to accurately determine the n Connecticut, you may withhold Connecticut iles Form CT-W4NA. For instructions refer to ds.

Employer's Name and Address

Form CT-1096 (DRS)

Connecticut Annual Summary and Transmittal of Information Returns

Please Read Instructions on Back Before Completing This Return.

General Instructions

Purpose: The attached **Form CT-1096 (DRS)**, *Connecticut* Annual Summary and Transmittal of Information Returns, may be used by new payers or payers who have not received the Withholding Remittance Coupon Book for Payers of Nonpayroll Amounts for 2005.

Annual Summary: Form CT-1096 must be filed by certain payers who are required to file federal Form 1096. Form CT-1096 is **due the last day of February**. No payment is to be made with this return.

Rounding Off to Whole Dollars: You must round off cents to the nearest whole dollar on your returns and schedules.

Line Instructions for Completing Form CT-1096

Line 1

Enter the total amount of Connecticut income tax withheld from Connecticut nonpayroll amounts during the calendar year. (This should equal the Total Line on the back of this return.) Nonpayroll amounts are the amounts required to be reported on Line 2.

Line 2

Enter

Enter the total amount of:

- Connecticut Lottery winnings paid to resident and nonresident individuals, as reported on federal Form W-2G, whether or not Connecticut income tax was withheld;
- Other gambling winnings paid to resident individuals, as reported on federal Form W-2G, whether or not Connecticut income tax was withheld;
- Property taxes paid to a Connecticut municipality on real estate, as reported on federal Form 1098, box 4;

Round down to the next lowest dollar all amounts that include 1 through 49 cents. Round up to the next highest dollar all amounts that include 50 through 99 cents. However, if you need to add two or more amounts to compute the amount to enter on a line, include cents and round off **only** the total.

Example: Add two amounts (\$1.29 + \$3.21) to compute the total (\$4.50) to enter on a line. \$4.50 is rounded to \$5.00 and entered on the line.

- Group the forms by form number and send each group with a separate Form CT-1096.
- Mail your completed return to: Department of Revenue Services, PO Box 5081, Hartford CT 06102-5081.
- Miscellaneous payments made to resident individuals, or, where the payments relate to services performed wholly or partly within Connecticut, to nonresident individuals, as reported on federal Form 1099-MISC, whether or not Connecticut income tax was withheld;
- Distributions from pensions, annuities, retirement or profit-sharing plans, as reported on federal Form 1099-R, but only if Connecticut income tax was withheld;
- Proceeds from real estate transactions, as reported on Form 1099-S, but only real estate transactions in Connecticut; and
- Unemployment compensation payments, as reported on federal Form 1099-G, but only if Connecticut income tax was withheld.

Group the forms by form number and send each group with a separate Form CT-1096.

Line 3

Indicate the number of 1098, 1099, or, W-2G forms submitted with this return. Be sure to complete all required information on the back of this return

If you are **not** required to file federal Form 1096, you are **not** required to file Form CT-1096.

SEPARATE HERE AND MAIL COUPON TO DEPARTMENT OF REVENUE SERVICES. MAKE A COPY FOR YOUR RECORDS.

Connecticut Tax Registration Number	Federal Employer ID N	lumber	Due Date
ame and address below. Please print or type.	1. Connecticut income tax Connecticut nonpayroll a		
	2. Total nonpayroll amounts Form CT-1096	reported with ► 2.	
	3. Number of 1098s, 1099s submitted	, or W-2Gs ▶ 3.	
	Note: Do not send a p	ayment with this ret	urn.
	Mail to: Department o PO Box 5081 Hartford CT 0	Revenue Services	
	schedules and statements) ar	d, to the best of my know penalty for willfully deliver	return (including any accompanyin ledge and belief, it is true, complete ing a false return to DRS is a fine of an five years, or both.
	Signature		
	Title		Date

Reminders

- Be sure to complete all requested information.
- Do not send a payment with this return.
- All payments must be made using **Form CT-8109**, Connecticut Withholding Tax Payment Form For Nonpayroll Amounts, and **Form CT-945**, Connecticut Annual Reconciliation of Withholding For Nonpayroll Amounts.
- Sign and date the return in the space provided.
- Federal forms 1098, 1099, and W-2G must be filed with DRS even if you are not required to be registered with DRS. Unregistered filers should write "Information Only" in the space reserved for the Connecticut Tax Registration Number on this return.
- If you are required by the IRS to file copies of federal Forms 1098, 1099, or W-2G on magnetic media, you must file these forms on magnetic media with DRS. However, if you file 24 or fewer Forms 1098, 1099, or W-2G with DRS, you may be excused from the magnetic media filing requirements for that particular type of information return without obtaining a waiver. For new information regarding magnetic media reporting requirements, visit the DRS Web site at www.ct.gov/DRS or call DRS at 1-800-382-9463 (in-state) or 860-297-5962 (from anywhere). TTY, TDD, and Text Telephone users only may transmit inquiries by calling 860-297-4911.

Complete for Each Period

PERIO	D	CONNECTICUT INCOM WITHHELD FRO NONPAYROLL AMOL	М
January 1 - March 31	1st Quarter		
April 1 - June 30	2nd Quarter		
July 1 - September 30	3rd Quarter		
October 1 - December 31	4th Quarter		
Total (This s equal Line 1 front of this r	on the		00

CT-1096 (DRS) Back (Rev. 12/04)

If you are required to file federal Form 1096, you must file Form CT-1096. Attach every "state copy" of the following:

- Federal Form W-2G reporting: Connecticut Lottery winnings paid to resident and nonresident individuals, whether or not Connecticut income tax was withheld; or other gambling winnings paid to resident individuals, whether or not Connecticut income tax was withheld;
- Federal Form 1098 reporting property taxes paid to a Connecticut municipality on real estate;
- Federal Form 1099-MISC reporting miscellaneous payments made: to resident individuals, or, where
 the payments relate to services performed wholly or partly within Connecticut, to nonresident
 individuals, whether or not Connecticut income tax was withheld;
- Federal Form 1099-R reporting distributions from pensions, annuities, retirement or profit-sharing
 plans, but only if Connecticut income tax was withheld;
- Federal Form 1099-S reporting proceeds from real estate transactions in Connecticut; and
- Federal Form 1099-G reporting unemployment compensation payments, but only if Connecticut income tax was withheld.

If you are required by the IRS to file copies of federal Forms 1098, 1099, or W-2G on magnetic media, you **must** file these forms on magnetic media with DRS. However, if you file 24 or fewer Forms 1098, 1099, or W-2G, with DRS, you may be excused from the magnetic media filing requirements for that particular type of information return without obtaining a waiver.

For new information regarding magnetic media reporting requirements, visit the DRS Web site at **www.ct.gov/DRS** or call DRS at 1-800-382-9463 (in-state) or 860-297-5962 (from anywhere). TTY, TDD, and Text Telephone users **only** may transmit inquiries by calling 860-297-4911.

Form CT-1096 (DRS)

Connecticut Annual Summary and Transmittal of Information Returns

Please Read Instructions on Back Before Completing This Return.

General Instructions

Purpose: The attached **Form CT-1096 (DRS)**, *Connecticut* Annual Summary and Transmittal of Information Returns, may be used by new payers or payers who have not received the Withholding Remittance Coupon Book for Payers of Nonpayroll Amounts for 2006.

Annual Summary: Form CT-1096 must be filed by certain payers who are required to file federal Form 1096. Form CT-1096 is **due the last day of February**. No payment is to be made with this return.

Rounding Off to Whole Dollars: You must round off cents to the nearest whole dollar on your returns and schedules. Round down to the next lowest dollar all amounts that include

Line Instructions for Form CT-1096

Line 1

Enter the total amount of income tax withheld from Connecticut nonpayroll amounts subject to Connecticut income tax withholding during the calendar year. (This should equal the Total Line on the back of this return.) Nonpayroll amounts subject to Connecticut income tax withholding are the amounts required to be reported on Line 2.

Line 2

Enter the total amount of:

- Connecticut Lottery winnings paid to resident and nonresident individuals, as reported on federal Form W-2G, whether or not Connecticut income tax was withheld;
- Other gambling winnings paid to resident individuals, as reported on federal Form W-2G, whether or not Connecticut income tax was withheld;
- Property taxes paid to a Connecticut municipality on real estate, as reported on federal Form 1098, box 4;

1 through 49 cents. Round up to the next highest dollar all amounts that include 50 through 99 cents. However, if you need to add two or more amounts to compute the amount to enter on a line, include cents and round off **only** the total.

Example: Add two amounts (\$1.29 + \$3.21) to compute the total (\$4.50) to enter on a line. \$4.50 is rounded to \$5.00 and entered on the line.

If you do not round, the Department of Revenue Services (DRS) will disregard the cents.

- Group the forms by form number and send each group with a separate Form CT-1096.
- Mail your completed return to: Department of Revenue Services, PO Box 5081, Hartford CT 06102-5081.
- Miscellaneous payments made to resident individuals, or, where the payments relate to services performed wholly or partly within Connecticut, to nonresident individuals, as reported on federal Form 1099-MISC, whether or not Connecticut income tax was withheld;
- Distributions from pensions, annuities, retirement, or profit-sharing plans, as reported on federal Form 1099-R, but only if Connecticut income tax was withheld;
- Proceeds from real estate transactions, as reported on Form 1099-S, but only real estate transactions in Connecticut; and
- Unemployment compensation payments, as reported on federal Form 1099-G, but only if Connecticut income tax was withheld.

Group the forms by form number and send each group with a separate Form CT-1096.

Line 3

Indicate the number of 1098, 1099, or W-2G forms submitted with this return. Be sure to complete all required information on the back of this return.

If you are **not** required to file federal Form 1096, you are **not** required to file Form CT-1096.

SEPARATE HERE AND MAIL COUPON TO THE DEPARTMENT OF REVENUE SERVICES. MAKE A COPY FOR YOUR RECORDS.

CT-1096 (DRS) Connecticut Ann	ual S	ummary and Transmittal o	f Informa	ation Return	20)06
Connecticut Tax Registration Number		Federal Employer ID Number		Due Date		
Enter name and address below. Please print or type.		onnecticut income tax withheld from onnecticut nonpayroll amounts	▶ 1.			00
		otal nonpayroll amounts reported with orm CT-1096	▶ 2.			00
		umber of 1098s, 1099s, or W-2Gs ubmitted	▶ 3.			
	Note	e: Do not send a payment with	this retur	n.	,,,,,,,,,,,,,,,,,,,,,,,,,,,,,,,,,,,,,,,	
	Mail	to: Department of Revenue Se PO Box 5081 Hartford CT 06102-5081	rvices			
	sche and	dare under penalty of law that I have exa dules and statements) and, to the best of correct. I understand the penalty for willf nore than \$5,000, or imprisonment for n	f my knowled ully delivering	lge and belief, it is tru a false return to DR	ue, coi	mplete,
	Sigr	ature				
	Titlo			Data		

Reminders

- Be sure to complete all requested information.
- Do not send a payment with this return.
- All payments must be made using Form CT-8109, Connecticut Withholding Tax Payment Form for Nonpayroll Amounts, and Form CT-945, Connecticut Annual Reconciliation of Withholding for Nonpayroll Amounts.
- Sign and date the return in the space provided.
- Federal forms 1098, 1099, and W-2G must be filed with DRS even if you are not required to be registered with DRS. Unregistered filers should write "Information Only" in the space reserved for the Connecticut Tax Registration Number on this return.
- If you are required by the IRS to file copies of federal Forms 1098, 1099, or W-2G on magnetic media, you must file these forms on magnetic media with DRS. However, if you file 24 or fewer Forms 1098, 1099, or W-2G with DRS, you may be excused from the magnetic media filing requirements for that particular type of information return without obtaining a waiver. For new information regarding magnetic media reporting requirements, visit the DRS Web site at www.ct.gov/DRS or call DRS at 1-800-382-9463 (in-state) or 860-297-5962 (from anywhere). TTY, TDD, and Text Telephone users only may transmit inquiries by calling 860-297-4911.

Complete for Each Period

PERIO)	CONNECTICUT INCOM WITHHELD FRO NONPAYROLL AMOU	М
January 1 - March 31	1st Quarter		
April 1 - June 30	2nd Quarter		
July 1 - September 30	3rd Quarter		
October 1 - December 31	4th Quarter		
Total (This s equal Line 1 front of this r	on the		00

CT-1096 (DRS) Back (Rev. 12/05)

If you are required to file federal Form 1096, you must file Form CT-1096. Attach every Copy 1 of the following:

- Federal Form W-2G reporting Connecticut Lottery winnings paid to resident and nonresident
 individuals, whether or not Connecticut income tax was withheld; or other gambling winnings paid
 to resident individuals, whether or not Connecticut income tax was withheld;
- Federal Form 1098 reporting property taxes paid to a Connecticut municipality on real estate;
- Federal Form 1099-MISC reporting miscellaneous payments made to resident individuals, or, where
 the payments relate to services performed wholly or partly within Connecticut to nonresident
 individuals, whether or not Connecticut income tax was withheld;
- Federal Form 1099-R reporting distributions from pensions, annuities, retirement, or profit-sharing
 plans, but only if Connecticut income tax was withheld;
- Federal Form 1099-S reporting proceeds from real estate transactions in Connecticut; and
- Federal Form 1099-G reporting unemployment compensation payments, but only if Connecticut income tax was withheld.

If you are required by the IRS to file copies of federal Forms 1098, 1099, or W-2G on magnetic media, you **must** file these forms on magnetic media with DRS. However, if you file 24 or fewer Forms 1098, 1099, or W-2G, with DRS, you may be excused from the magnetic media filing requirements for that particular type of information return without obtaining a waiver.

For new information regarding magnetic media reporting requirements, visit the DRS Web site at **www.ct.gov/DRS** or call DRS at 1-800-382-9463 (in-state) or 860-297-5962 (from anywhere). TTY, TDD, and Text Telephone users **only** may transmit inquiries by calling 860-297-4911.

Form CT-4852

Substitute for Form W-2, Wage and Tax Statement, or Form 1099R, Distributions From Pensions, Annuities, Retirement or Profit-Sharing Plans, **IRAs, Insurance Contracts, Etc.**

Purpose

(Rev. 12/05)

Complete Form CT-4852, if you have been unable to obtain (or have received an incorrect) Form W-2, Wage and Tax Statement, or Form 1099R (Distributions From Pensions, Annuities, Retirement or Profit-Sharing Plans, IRAs, Insurance Contracts, etc.) from an employer or payer and have notified the Internal Revenue Service. You must complete a separate Form CT-4852 for each missing or incorrect Form W-2 or Form 1099R.

General Information			
First Name and Middle Initial	Last Name		Social Security Number
Mailing Address	Number and Street	Apt. No.	Telephone Number
City, Town, or Post Office	State	ZIP Code	

Substitute Form Information

1. Please fill in the year at the end of this statement. I have been unable to obtain (or have received an incorrect) Form W-2 or Form 1099R from my employer or payer named below. The amounts shown below are my best estimates of all wages or payments paid to me and the federal and Connecticut taxes withheld by this employer or payer during _____ (year).

2. Name, Address, City, State, and Zl	P Code of Employer or Payer		3. Connecticut Tax Registration	Number of Employer or Payer (If known)
			4. Federal Employer Identification	on Number of Employer or Payer (If known)
5. Federal Income Tax Withheld	 Wages, Tips, Other Compensation or Payments (See below.) 	7. Co	nnecticut Income Tax Withheld	8. Connecticut Wages, Tips, Etc.
Include in Box 6 and 8 the	total of wages paid, noncash payments, tips rep	orted, and	all other compensation before de	ductions for taxes, insurance, etc.

- 9. How did you determine the amounts in Boxes 5 through 8 above? If you received a Form W-2 showing federal wages and federal income tax withheld, attach a copy to Form CT-4852. If you did not receive a Form W-2 but you file federal Form 4852. to report federal wages and federal tax withheld, attach a copy of federal Form 4852 to Form CT-4852. Do not attach Form CT-4852 to your Connecticut income tax return. Keep Form CT-4852 with your tax records. You may be asked by the Department of Revenue Services (DRS) to provide a copy of Form CT-4852 at a later date.
- 10. Give reason Form W-2, 1099R, or W-2C, Corrected Wage and Tax Statement, was not furnished by the employer, or payer, if known, and explain your efforts to get it.

Declaration: I declare under penalty of law that I have examined this return (including any accompanying schedules and statements) and, to the best of my knowledge and belief, it is true, complete, and correct. I understand the penalty for willfully delivering a false return or document to DRS is a fine of not more than \$5,000, or imprisonment for not more than five years, or both.

Signature _____ Date _____

(Rev. 10/04)

Form CT-8809

Request for Extension of Time to

File Informational Returns

(For Forms W-2, W-2G, 1098, 1099-R, 1099-S, and 1099-MISC)

Extension Request for Calendar Year	 Filer or transmitter name and mailing address (number and street including room or suite number, or PO box, city, state, and ZIP code) 	 Connecticut Tax Registration Number Federal Employer Identification Number
200	4. Person to be contacted about this request	5. Telephone Number

6. Check the boxes that apply. You need not enter the number of returns.

Type of Return	Paper Returns (✓)	Magnetic Media (✓)	Type of Return	Paper Returns (✓)	Magnetic Media (✓)	Type of Return	Paper Returns (✓)	Magnetic Media (✓)	Combined Filer (✓)
W-2			1098			1099-R			
W-2G			1099-S			1099-MISC			

7. Has an extension of time to file federal informational returns been requested from the Internal Revenue Service?

Yes Pending (If "Yes," attach a copy of federal Form 8809.)

If "Yes," was the request for extension approved?

🗌 No

No Yes (If "Yes," attach a copy of the extension request approval.)

8. State in detail why you need an extension. If you need more space, attach additional page(s).

9. Will you provide, or have you provided, a copy of the informational return or the required statement to the recipient on time? (See instructions.)

🗌 No 🔄 Yes

Declaration

I declare under the penalty of law that I have examined this return (including any accompanying schedules and statements) and, to the best of my knowledge and belief it is true, complete, and correct. I understand the penalty for willfully delivering a false return to DRS is a fine of not more than \$5,000, or imprisonment for not more than five years, or both. The declaration of a paid preparer other than the taxpayer is based on all information of which the preparer has any knowledge.

Signature	Title	Date

Instructions for CT-8809

Purpose of Form: Use this form to request an extension of time to file **Forms W-2**, **W-2G**, **1098**, **1099-R**, **1099-S**, and **1099-MISC**. **Do not** use this form to request an extension of time to furnish the statement to the recipient or for an extension of time to file Form CT-1040. For rules on extending the time to file Form CT-1040, see Form CT-1040 Instructions.

Who May File: Filers of returns submitted on paper or on magnetic media may use this form to request an extension of time. A transmitter for multiple filers may file this form but must attach a list of the names, addresses, and Federal Employer Identification Numbers of those for whom they will be filing.

When to File: The Department of Revenue Services (DRS) encourages you to file Form CT-8809 as soon as you know an extension of time to file is necessary. However, Form CT-8809 **must** be filed on or before the due date of the informational returns, which is the last day of February. If the due date falls on a Saturday, Sunday, or legal holiday, the next business day is the due date. If you are requesting an extension of time to file several types of forms, you may use one Form CT-8809. You can request an extension for only one calendar year on this form. An extension cannot be granted if a request is filed after the original due date of the returns.

Filing Due Dates:	Form Number	Due Date
	W-2	Last day of February
	W-2G	Last day of February
	1098	Last day of February
	1099	Last day of February
Where to File:	Department of Reve	enue Services

Where to File: Department of Revenue Services State of Connecticut PO Box 2930 Hartford CT 06104-2930

Extension Period: If your extension request is approved, an extension is granted for 30 days from the original due date.

Additional Extension: If you need additional time to file, you may request an additional 30 days by submitting another Form CT-8809.

Approval or Denial of Request: Requests for extensions of time to file informational returns are not automatically granted. Approval or denial is based on administrative criteria and guidelines. DRS will send you a letter of explanation **only** if your request is denied.

Specific Instructions

- **Item 1.** Enter the name and complete mailing address, including room or suite number, of the filer requesting the extension of time. If you act as transmitter for a group of filers, enter the transmitter name and address and attach a list of filer names, addresses, Connecticut Tax Registration Numbers, and Federal Employer Identification Numbers. Notification of denial is sent only to the person who requested the extension.
- Item 2. Enter your ten-digit Connecticut Tax Registration Number.
- Item 3. Enter your nine-digit Federal Employer Identification Number or Social Security Number if you are not required to have an employer identification number. Do not enter hyphens. A transmitter should enter the transmitter's Federal Employer Identification Number in this box.
- **Item 4.** Enter the name of someone to contact if additional information is required.
- **Item 5.** Enter the telephone number, including area code, of the person shown on Item 4.

Item 6. Indicate the type(s) of informational return(s) for which you are requesting an extension of time to file and method of filing by checking the appropriate box(es).

An employer or payer who is required by the Internal Revenue Service to file copies of federal Forms W-2, W-2G, 1098, 1099-MISC, 1099-R, and 1099-S on magnetic media must file these forms on magnetic media with DRS. However, an employer or payer who files 24 or fewer Forms W-2, W-2G, 1098, or 1099 with DRS is not required to file those forms on magnetic media and need not request a waiver.

- Item 7. Indicate whether or not the filer applied for an extension of time to file federal informational returns. If an extension was requested, a copy of the federal Form 8809, Request for Extension of Time to File Informational Returns, must be attached to Form CT-8809. In addition, if a federal extension was requested, indicate whether or not it was approved by the Internal Revenue Service. If the extension was approved, attach a copy of the approval to Form CT-8809.
- **Item 8.** Explain why you need an extension of time to file your informational returns.
- **Item 9.** Check the appropriate box to indicate whether you will provide, or have provided, a copy of the informational returns or the required statement to the recipients on time.

If this extension request is approved, it will only extend the due date for filing the returns with DRS. It will not extend the January 31st due date for furnishing the required copies of statements to recipients.

Signature: The extension request must be signed by you or a person who is **duly authorized** to sign a return, statement, or other document.

Failure to properly complete and sign this form may cause a delay in processing or result in the denial of your request. Be sure you are requesting an extension of time only for returns listed on Form CT-8809.

For Further Information: For magnetic media reporting specifications, call DRS during business hours:

- 1-800-382-9463 (in-state), or
- 860-297-5962 (from anywhere).

TTY, TDD, and Text Telephone users only may transmit inquiries 24 hours a day by calling **860-297-4911**.

Forms and Publications: Forms and publications are available all day, seven days a week:

- Internet: Preview and download forms and publications from the DRS Web site at www.ct.gov/DRS
- DRS TAX-FAX: Call 860-297-5698 from the handset attached to your fax machine and select from the menu. Only forms (not publications) are available on TAX-FAX.
- **Telephone**: Call **1-800-382-9463** (in-state) and select Option 2; or the Forms Unit at **1-860-297-4753** (from anywhere)

Form CT-706/709 Connecticut Estate and Gift Tax Return

C 1	۲-7	0	6/	7	0	9
С	aler	nd	ar`	Ye	ar	

►2005

Τ

(New 9/05) For estates of decedents dying during calendar year 2005 and Connecticut taxable gifts made during 2005.

Donor or Decedent's First Nar	me and Middle Initial	Last Name			Social Security Number
Address	Number and Street		PO Box		FEIN (if applicable)
City, Town, or Post Office		State	ZIP Code		For Department Use Only
					20
Mailing Address (Firm name if	applicable)	Number and Street		PC	Box
City, Town, or Post Office		State	ZIP Code		
Attention, Care of, or Estate	Represenative (if applicable)				
Fiduciary's Name and Addres	iS				

Residency ►□ Connecticut Resident ►□ Nonresident (Nonresident decedent's estates only, attach Form C-3, *Domicile Declaration*) **Amended Return** ►□ Check if using this form as an amended return. (Attach an explanation.)

Section 1- Gift Tax Computation - to report taxable gifts made during calendar If the donor died during calendar year 2005, skip Section 1 and complete Section 2.	year 20	005.	
 Current year Connecticut taxable gifts from Schedule A, Line 9 (if \$2,000,000 or less, see instructions.) 	► 1.		00
2. For future use	🕨 2.		
3. For future use	🕨 3.		
4. Gift tax due (from Tax Table. See instructions.) Enter here and on Section 3, Line 13	3 🕨 4.		00
Section 2 – Estate Tax Computation			ch copies of federal
Decedent's date of death:▶Connecticut Probate court:▶		-	ns 706 and 709 and oplemental documents.
5. Total gross estate for federal estate tax purposes (From federal Form 706, Part 2, Line 2	1.) ▶ <u>5</u> .		00
6. Estate tax deductions from Schedule C, Line 4	🕨 6.		00
7. Subtract Line 6 from Line 5.	► 7.		00
8. Current year Connecticut taxable gifts from Schedule A, Line 9. (See instructions).	🕨 8.		00
9. For future use	▶ 9.		
10. Connecticut taxable estate. Add Line 7 and Line 8.	10		
(if \$2,000,000 or less, see instructions.)			00
11. Tax due (From <i>Tax Table for Form CT-706/709</i> . See instructions.)	· ·		00
12. Nonresident decedent estate only: Tax due from Schedule E, Line 5	▶ 12.		00
		·	
Section 3 – Calculation of Total Tax, Penalty, and Interest			
13. Enter tax due (See instructions)	-	111111	00
13. Enter tax due (See instructions) 14. For future use	🕨 14	111111	
13. Enter tax due (See instructions)	🕨 14		00
 13. Enter tax due (See instructions) 14. For future use	… ▶ 14 … ▶ 15 … ▶ 16		
 13. Enter tax due (See instructions) 14. For future use 15. Resident decedent estate only: Credit for death taxes from Schedule D, Line 7 16. For future use 17. Subtract Line 15 from Line 13 (If less than zero, enter "0.") 	… ▶ 14 … ▶ 15 … ▶ 16 … ▶ 17		
 13. Enter tax due (See instructions) 14. For future use 15. Resident decedent estate only: Credit for death taxes from Schedule D, Line 7 16. For future use 17. Subtract Line 15 from Line 13 (If less than zero, enter "0.") 18. Prior payments and payments made with extension request (Form CT-706/709 EXT) 	… ▶ 14 … ▶ 15 … ▶ 16 … ▶ 17 … ▶ 18		00
 13. Enter tax due (See instructions)	▶ 14 ▶ 15 ▶ 16 ▶ 17 ▶ 18 ▶ 19		00
 13. Enter tax due (See instructions) 14. For future use 15. Resident decedent estate only: Credit for death taxes from Schedule D, Line 7 16. For future use 17. Subtract Line 15 from Line 13 (If less than zero, enter "0.") 18. Prior payments and payments made with extension request (Form CT-706/709 EXT) 19. Refund (If Line 18 is greater than Line 17, enter amount overpaid.) 20. Tax Due (If Line 17 is greater than Line 18, enter balance due.) 	▶ 14 ▶ 15 ▶ 16 ▶ 17 ▶ 18 ▶ 19 ▶ 20		00 00 00 00 00
 13. Enter tax due (See instructions) 14. For future use 15. Resident decedent estate only: Credit for death taxes from Schedule D, Line 7 16. For future use. 17. Subtract Line 15 from Line 13 (If less than zero, enter "0.") 18. Prior payments and payments made with extension request (Form CT-706/709 EXT) 19. Refund (If Line 18 is greater than Line 17, enter amount overpaid.) 20. Tax Due (If Line 17 is greater than Line 18, enter balance due.) 21. If paid late, enter penalty. (See instructions) 	▶ 14 ▶ 15 ▶ 16 ▶ 17 ▶ 18 ▶ 19 ▶ 20 ▶ 21		00 00 00 00 00 00
 13. Enter tax due (See instructions) 14. For future use 15. Resident decedent estate only: Credit for death taxes from Schedule D, Line 7 16. For future use 17. Subtract Line 15 from Line 13 (If less than zero, enter "0.") 18. Prior payments and payments made with extension request (Form CT-706/709 EXT) 19. Refund (If Line 18 is greater than Line 17, enter amount overpaid.) 20. Tax Due (If Line 17 is greater than Line 18, enter balance due.) 21. If paid late, enter penalty. (See instructions) 22. If paid late, enter interest. (See instructions) 	··· ▶ 14 ··· ▶ 15 ··· ▶ 16 ··· ▶ 17 ··· ▶ 18 ··· ▶ 19 ··· ▶ 20 ··· ▶ 21 ··· ▶ 22		00 00 00 00 00 00 00 00 00 00
 13. Enter tax due (See instructions) 14. For future use 15. Resident decedent estate only: Credit for death taxes from Schedule D, Line 7 16. For future use 17. Subtract Line 15 from Line 13 (If less than zero, enter "0.") 18. Prior payments and payments made with extension request (Form CT-706/709 EXT) 19. Refund (If Line 18 is greater than Line 17, enter amount overpaid.) 20. Tax Due (If Line 17 is greater than Line 18, enter balance due.) 21. If paid late, enter penalty. (See instructions) 22. If paid late, enter interest. (See instructions) 23. Total Amount Due (Add Lines 20, 21, and 22.) 	▶ 14 ▶ 15 ▶ 16 ▶ 17 ▶ 18 ▶ 19 ▶ 20 ▶ 21 ▶ 22 ▶ 23		00 00 00 00 00 00 00 00 00 00 00
 13. Enter tax due (See instructions) 14. For future use 15. Resident decedent estate only: Credit for death taxes from Schedule D, Line 7 16. For future use 17. Subtract Line 15 from Line 13 (If less than zero, enter "0.") 18. Prior payments and payments made with extension request (Form CT-706/709 EXT) 19. Refund (If Line 18 is greater than Line 17, enter amount overpaid.) 20. Tax Due (If Line 17 is greater than Line 18, enter balance due.) 21. If paid late, enter penalty. (See instructions) 22. If paid late, enter interest. (See instructions) 23. Total Amount Due (Add Lines 20, 21, and 22.) 	$ \models 14 \\ \models 15 \\ \models 16 \\ \models 17 \\ \models 18 \\ \models 19 \\ \models 20 \\ \models 21 \\ \models 22 \\ \models 23 \\ edules and \\ S is a fine \\ S i$	statements of not more	00 00 00 00 00 00 00 00 00 00 00 00 00
 13. Enter tax due (See instructions) 14. For future use 15. Resident decedent estate only: Credit for death taxes from Schedule D, Line 7 16. For future use 17. Subtract Line 15 from Line 13 (If less than zero, enter "0.") 18. Prior payments and payments made with extension request (Form CT-706/709 EXT) 19. Refund (If Line 18 is greater than Line 17, enter amount overpaid.) 20. Tax Due (If Line 17 is greater than Line 18, enter balance due.) 21. If paid late, enter penalty. (See instructions) 22. If paid late, enter interest. (See instructions) 23. Total Amount Due (Add Lines 20, 21, and 22.) Declaration: I declare under penalty of law that I have examined this return (including any accompanying sche and belief, it is true, complete, and correct. I understand the penalty for willfully delivering a false return to DR not more than five years, or both. The declaration of a paid preparer other than the taxpayer is based on all in	▶ 14 ▶ 15 ▶ 16 ▶ 17 ▶ 18 ▶ 19 ▶ 20 ▶ 21 ▶ 22 ▶ 23 edules and &S is a fine	statements of not more	00 00 00 00 00 00 00 00 00 00 00 00 00
13. Enter tax due (See instructions) 14. For future use 15. Resident decedent estate only: Credit for death taxes from Schedule D, Line 7 16. For future use 17. Subtract Line 15 from Line 13 (If less than zero, enter "0.") 18. Prior payments and payments made with extension request (Form CT-706/709 EXT) 19. Refund (If Line 18 is greater than Line 17, enter amount overpaid.) 20. Tax Due (If Line 17 is greater than Line 18, enter balance due.) 21. If paid late, enter penalty. (See instructions) 22. If paid late, enter interest. (See instructions) 23. Total Amount Due (Add Lines 20, 21, and 22.) Declaration: I declare under penalty of law that I have examined this return (including any accompanying sche and belief, it is true, complete, and correct. I understand the penalty for willfully delivering a false return to DR not more than five years, or both. The declaration of a paid preparer other than the taxpayer is based on all if Sign Here Keep a	14 15 16 17 18 20 21 22 23 edules and 23 is a fine nformation 16	statements of not more	00 00
13. Enter tax due (See instructions) 14. For future use 15. Resident decedent estate only: Credit for death taxes from Schedule D, Line 7 16. For future use 17. Subtract Line 15 from Line 13 (If less than zero, enter "0.") 18. Prior payments and payments made with extension request (Form CT-706/709 EXT) 19. Refund (If Line 18 is greater than Line 17, enter amount overpaid.) 20. Tax Due (If Line 17 is greater than Line 18, enter balance due.) 21. If paid late, enter penalty. (See instructions) 22. If paid late, enter interest. (See instructions) 23. Total Amount Due (Add Lines 20, 21, and 22.) Declaration: I declare under penalty of law that I have examined this return (including any accompanying sche and belief, it is true, complete, and correct. I understand the penalty for willfully delivering a false return to DR not more than five years, or both. The declaration of a paid preparer other than the taxpayer is based on all ir Sign Here Donor or Fiduciary's Signature Title Date Keep a COPY	14 15 16 17 18 19 20 21 22 23 edules and RS is a fine nformation ate	statements of not more of which th	00 00

S	chedule A – Computation of C	urrent Year	Connecti	cut Taxable	Gifts	\$		
A Item No.	B Gifts Subject to Gift Tax • Donee's name, address, Social Security Number, relationship to donor, if any; • Gift description (if gift was made by means of a trust, enter trust's identifying number; if gift was securities, enter CUSIP number(s), if available)	Basis of Gift	D Date of Gift	E Value at Date of Enter the fair may value at the date t is made. (See instr for farmland gin	arket the gift tructions	For split gifts, enter 1/2 of	G Net Trans Subtrac Column F Column	ict from
1.								
Gift	ts Made by Spouse - Complete only if you	are splitting gift	s with your sr	bouse and your s	spouse	also made gifts.		
1.	Total gifts. Add the value of all gifts listed	in Column G an	d enter here		1.			00
2.	Total annual exclusion for present interest	t gifts listed on t	Schedule A (See instructions') 2.			00
	Subtract Line 2 from Line 1	-		-	3.			00
4.	ductions Gifts to spouse for which a marital deduction is claimed (enter item No(s). from Schedule A)			00	-{////			
	Exclusions attributable to gifts on Line 4			00	-\////		///////	////
	Marital Deduction (Subtract Line 5 from Lin			00	-[///		///////	////
	Charitable deductions less exclusions (en item No(s). from <i>Schedule A</i>) 7.		00				
	Total Deductions (Add Line 6 and Line 7.)				8.			00
	Current Year Connecticut Taxable Gifts (S on Section 1, Line 1 or Section 2, Line 8.	See instructions	s.)					00
	Did you consent for federal gift tax purpos to third parties considered as made one-h If Yes , enter spouse's name and Social S	nalf by each of y	/ou? 📜 🗍	g the calendar ye Yes 🗍 No	ar) by	you, your spouse	, or both o	of you,
	Print spouse's: Name ►		Soc	ial Security Num	ıber 🕨			
11.	Is your spouse a U.S. citizen? If No , did you transfer any property to you							
12.	Were you married to one another during If No , check current marital status and en	the entire calend	dar year? (Se ge date ►	ee instructions) .	Div		idowed	
13.	If the donor is claiming special valuation of	on a gift of farmla						
	If you elect under I.R.C. §529(c)(2)(B) to ratably over a five-year period beginning t	treat any transfe	ers made this					
15.	For future use \blacktriangleright \square .	•						
	rminable Interest Marital Deduction as Renner is bound by election made for federal g				ed for	federal gift tax pu	irposes:	
16.	To include gifts of qualified termin was claimed. Enter the item number I.R.C. §2523(f)).	ers (from Sched	dule A, above					
17.	 Not to treat as qualified terminable in the right to receive payments before for the annuity(ies) for which you ma 	the death of the	last of you to	o die. Enter the it	tem nui	mbers (from Sche	edule A, ab	

Schedule B – G	ifts From Prior Per	iods	
			J \$
		- itu	
	EOT	Futurel	

Schedule C – Estate Tax Deduction Computation					
 Allowable estate tax deductions for federal estate tax purposes (other than deduction allowable for state death taxes under I.R.C. §2058) 	1.			С	00
2. For future use	2.				\square
3. For future use	3.			/////	\square
4. Add Lines 1, 2, and 3. Enter here and on Section 2, Line 6	4.			C	00
 Qualified Terminable Interest Property (QTIP) Questions. Was an election made for federal estate tax purposes to have a trust or other property of the decedent's gross estate treated as QTIP under I.R.C. §2056(b)(7)? 		►	Yes	No	
6. If no election was made for federal estate tax purposes to have a trust or other property of the decergross estate treated as QTIP, is a I.R.C. §2056(b)(7) election being made to have such trust or othe property treated as QTIP for Connecticut estate tax purposes?	r				
7. Does the decedent's gross estate, for federal estate tax purposes, contain any I.R.C. §2044 proper (QTIP from a prior gift or estate)?		►			
 If the decedent's gross estate, for federal estate tax purposes, does not contain any I.R.C. §2044 property from a prior gift or estate, does the decedent's gross estate, for Connecticut estate tax pur contain any I.R.C. §2044 property from a prior estate that made a I.R.C. §2056(b)(7) election for 	pose	S,			
Connecticut estate tax purposes?		►			

S	chedule D – Credit for Death Taxes Paid to Other State	es (resident estat	e or	nly)	1	
1.	Enter tax due amount from Section 2, Line 11		►	1.		00
	Death Taxes Paid to Other States					\square
	State to Which Death Tax was Paid Amount					
2a.	00					
2b.	00					\square
2c.	00					
2d.	00					
2.	Total death taxes paid to other states (Add Lines 2a through 2d. If					
	necessary, attach additional sheet and include total.)	2.	00			
3.	Total gross estate for federal estate tax purposes from Section 2, Line 5. ►	3.	00			\square
4.	Gross estate for federal estate tax purposes outside Connecticut ►	4.	00			
5.	Divide Line 4 by Line 3 (round to four decimal places)	5. •				
6.	Multiply Line 1 by Line 5.	6.	00			
7.	Enter the smaller of Line 2 or Line 6. Enter here and on Section 3, Line 15	5	►	7.		00

S	chedule E – Computation of Tax for Nonresident Dec	eden	t Estate		
1.	Enter tax due amount from Section 2, Line 11			1.	00
2.	Total gross estate for federal estate tax purposes from Section 2, Line 5►	2.	00		
3.	Gross estate for federal estate tax purposes within Connecticut	3.	00		
4.	Divide Line 3 by Line 2 (round to four decimal places)	4.	•		
5.	Multiply Line 1 by Line 4. Enter here and on Section 2, Line 12			5.	00

FORM CT-706/709

This booklet contains:

- Form CT-706/709
- Form CT-706/709 EXT
- Schedule **CT-709 Farmland**



2005 Connecticut **Estate and Gift Tax Return and Instructions**

Dear Taxpayer:

The Connecticut gift and estate taxes have changed considerably starting in 2005. This booklet contains the newly created Form CT-706/709, Connecticut Estate and Gift Tax Return and Instructions, and explains how changes in the law affect these taxes and taxpayer requirements.

Besides combining the estate and gift taxes, legislative changes now require taxpayers to report all Connecticut taxable gifts, even if no gift tax is due. Taxable gifts also accumulate over the lifetime of the giver for both the estate and gift taxes. These and other details are included in this booklet. Please read it carefully.

At the Department of Revenue Services (DRS), our goal is to provide taxpayers with the information they need to file and pay their tax obligations to the state. If you have questions about Connecticut taxes or filing this return, you can reach DRS Taxpayer Services staff by e-mail, phone, or letter. The back cover of this booklet lists all the ways you can access this agency including the DRS Web site, which is available anytime to provide you with access to forms, publications, and information.

We welcome your comments and ideas about how we can improve our products.

Sincerely,

Lan

Pam Law Commissioner of Revenue Services

Taxpayer information is available on our Web site: www.ct.gov/DRS

Department of Revenue Services walk-in locations and telephone numbers are listed on the back cover.

Table of Contents

Some Important Changes	
New Forms	
Succession Tax Repealed	3
Generation-Skipping Transfer Tax No Longer Applicable	2
Changes to the Connecticut Gift Tax	
Changes to the Connecticut Estate Tax	
Credits	
Tax Table for Form CT-706/709	
Getting Started	
Section 1- Gift Tax	
Section 2 - Estate Tax	
General Information	
How to Get Help	
How to Get Additional Forms and Publications	
Recordkeeping	
Copies of Returns	
Rounding Off to Whole Dollars	5
Private Delivery Services	5
Where to File	
Interest and Penalties	5
Section 1 - Gift Tax	6
Steps to Completing Section 1 - Gift Tax	6
Step One – Determine whether you are	
required to file a federal gift tax return 6	
Step Two – Determine whether you are required to file a Connecticut gift tax return 6	5
Residence	
Person Responsible for Filing Return	0
and Paying Tax	7
Financial Disability	
When to File for Gift Tax	
Extension Requests	7
Comparison Between Federal Gift Tax	
and Connecticut Gift Tax	8
Gifts	
Valuation	
Gift Splitting	
No Joint Gift Tax Return	
Applicable Credit Amount	
Gifts of Farmland	10
Transfers of Farmland or Change of Classification	10
Due Date of Additional Tax Liability	
Recordkeeping	

Gift Tax Instructions for	
Form CT-706/709	
General Instructions	
Line Instructions	
Payment Information Who Must Sign the Return	
Paid Preparer Information	
Mailing Your Return	
Schedule A - Overview	
General Instructions	
Contributions to Qualified State Tuition	
Programs	
Gifts to Your Spouse Gift Splitting With Your Spouse	
Terminable Interests	
Life Estate With Power of Appointment	
Election to Deduct Qualified Terminable	
Interest Property (QTIP)	
Charitable Remainder Trusts	13
Schedule A - Column Instructions	13
Schedule A - Line Instructions	13
Form CT-706/709 Gift Tax Attachments	15
Amended Gift Tax Returns	16
	10
Section 2 - Estate Tax	
Section 2 - Estate Tax Steps to Completing Section 2 - Estate Tax	16
Section 2 - Estate Tax Steps to Completing Section 2 - Estate Tax Which Estates Must File With DRS 16	16
Section 2 - Estate Tax Steps to Completing Section 2 - Estate Tax Which Estates Must File With DRS 16 Which Estates Must Not File With DRS 16	16 16
Section 2 - Estate Tax Steps to Completing Section 2 - Estate Tax Which Estates Must File With DRS 16 Which Estates Must Not File With DRS 16 Residence	16 16 17
Section 2 - Estate Tax Steps to Completing Section 2 - Estate Tax Which Estates Must File With DRS 16 Which Estates Must Not File With DRS 16 Residence Executor	16 16 17 17
Section 2 - Estate Tax Steps to Completing Section 2 - Estate Tax Which Estates Must File With DRS 16 Which Estates Must Not File With DRS 16 Residence Executor When to File for Estate Tax	16 16 17 17 17
Section 2 - Estate Tax Steps to Completing Section 2 - Estate Tax Which Estates Must File With DRS 16 Which Estates Must Not File With DRS 16 Residence Executor When to File for Estate Tax Who Must File	16 16 17 17 17 17
Section 2 - Estate Tax Steps to Completing Section 2 - Estate Tax Which Estates Must File With DRS 16 Which Estates Must Not File With DRS 16 Residence Executor When to File for Estate Tax Who Must File Amended Estate Tax Returns	16 16 17 17 17 17
Section 2 - Estate Tax Steps to Completing Section 2 - Estate Tax Which Estates Must File With DRS 16 Which Estates Must Not File With DRS 16 Residence Executor When to File for Estate Tax Who Must File Amended Estate Tax Returns Estate Tax Instructions for	16 17 17 17 17 17
Section 2 - Estate Tax Steps to Completing Section 2 - Estate Tax Which Estates Must File With DRS 16 Which Estates Must Not File With DRS 16 Residence Executor When to File for Estate Tax Who Must File Amended Estate Tax Returns	 16 17 17 17 17 17 17
Section 2 - Estate Tax Steps to Completing Section 2 - Estate Tax Which Estates Must File With DRS 16 Which Estates Must Not File With DRS 16 Residence Executor When to File for Estate Tax Who Must File Amended Estate Tax Returns Estate Tax Instructions for Form CT-706/709	16 16 17 17 17 17 17 17 17
Section 2 - Estate Tax Steps to Completing Section 2 - Estate Tax Which Estates Must File With DRS 16 Which Estates Must Not File With DRS 16 Residence Executor When to File for Estate Tax Who Must File Amended Estate Tax Returns Estate Tax Instructions for Form CT-706/709 General Instructions Line Instructions Payment Information	16 16 17 17 17 17 17 17 17 17
Section 2 - Estate Tax Steps to Completing Section 2 - Estate Tax Which Estates Must File With DRS 16 Which Estates Must Not File With DRS 16 Residence Executor When to File for Estate Tax Who Must File Amended Estate Tax Returns Estate Tax Instructions for Form CT-706/709 General Instructions Line Instructions Payment Information Paid Preparer Information	16 16 17 17 17 17 17 17 17 17 18 18
Section 2 - Estate Tax Steps to Completing Section 2 - Estate Tax Which Estates Must File With DRS 16 Which Estates Must Not File With DRS 16 Residence Executor When to File for Estate Tax Who Must File Amended Estate Tax Returns Estate Tax Instructions for Form CT-706/709 General Instructions Line Instructions Payment Information Paid Preparer Information Mailing Your Return	16 16 17 17 17 17 17 17 17 17 18 18
Section 2 - Estate Tax Steps to Completing Section 2 - Estate Tax Which Estates Must File With DRS 16 Which Estates Must Not File With DRS 16 Residence Executor When to File for Estate Tax Who Must File Amended Estate Tax Returns Estate Tax Instructions for Form CT-706/709 General Instructions Line Instructions Payment Information Paid Preparer Information Mailing Your Return	16 16 17 17 17 17 17 17 17 17 18 18 18
Section 2 - Estate Tax Steps to Completing Section 2 - Estate Tax Which Estates Must File With DRS 16 Which Estates Must Not File With DRS 16 Residence Executor When to File for Estate Tax Who Must File Amended Estate Tax Returns Estate Tax Instructions for Form CT-706/709 Ceneral Instructions Payment Information Paid Preparer Information Mailing Your Return Schedule Instructions for Form CT-706/709	 16 17 17 17 17 17 17 18 18 18 18 18 19
Section 2 - Estate Tax Steps to Completing Section 2 - Estate Tax Which Estates Must File With DRS 16 Which Estates Must Not File With DRS 16 Residence Executor When to File for Estate Tax Who Must File Amended Estate Tax Returns Estate Tax Instructions for Form CT-706/709 Ceneral Instructions Payment Information Paid Preparer Information Mailing Your Return Schedule Instructions for Form CT-706/709 Schedule C - Estate Tax Deduction Computation	 16 17 17 17 17 17 17 18 18 18 18 18 19
Section 2 - Estate Tax Steps to Completing Section 2 - Estate Tax Which Estates Must File With DRS 16 Which Estates Must Not File With DRS 16 Residence Executor When to File for Estate Tax Who Must File Amended Estate Tax Returns Estate Tax Instructions for Form CT-706/709 Ceneral Instructions Payment Information Paid Preparer Information Mailing Your Return Schedule Instructions for Form CT-706/709	 16 17 17 17 17 17 17 18 18 18 19
Section 2 - Estate Tax Steps to Completing Section 2 - Estate Tax Which Estates Must File With DRS 16 Which Estates Must Not File With DRS 16 Residence Executor When to File for Estate Tax Who Must File Amended Estate Tax Returns Estate Tax Instructions for Form CT-706/709 General Instructions Payment Information Paid Preparer Information Paid Preparer Information Mailing Your Return Schedule Instructions for Form CT-706/709 Schedule Instructions for Form CT-706/709 Schedule Instructions for Form CT-706/709 Schedule Instructions for Form CT-706/709	 16 17 17 17 17 17 17 18 18 18 19 19

Some Important Changes

New Forms

The estate and gift tax forms and instructions are now combined for gifts made, and estates of decedents dying on or after January 1, 2005. The new return and forms for calendar year 2005 are:

CT-706/709, Connecticut Estate and Gift Tax Return; and **CT-706/709 EXT**, Application for Estate and Gift Tax Return Filing Extension and for Estate Tax Payment Extension.

Succession Tax Repealed

The succession tax is repealed for estates of decedents dying after December 31, 2004.

Generation-Skipping Transfer Tax No Longer Applicable

The Connecticut generation-skipping transfer tax does not apply to generation-skipping transfers occurring after December 31, 2004.

Changes to the Connecticut Gift Tax

The Connecticut gift tax continues to apply to *Connecticut taxable gifts*, which are federal taxable gifts made by a resident or nonresident of Connecticut on or after January 1, 2005:

- For a Connecticut resident, the taxable gifts include real property or tangible personal property located in Connecticut, as well as intangible personal property wherever located; **and**
- For a nonresident of Connecticut, the taxable gifts include only real property or tangible personal property located in Connecticut.

A Connecticut gift tax return must be filed to report all Connecticut taxable gifts made in any calendar year on or after January 1, 2005, even though Connecticut gift tax may not be due. Prior to January 1, 2005, a donor was not required to file a Connecticut gift tax return if tax was not due. For calendar years beginning January 1, 2005, Connecticut gift tax is payable only when the aggregate amount of all Connecticut taxable gifts made by the donor (during his or her lifetime), on or after January 1, 2005, exceeds \$2 million. Once the \$2 million threshold is exceeded, Connecticut gift tax is payable on the aggregate amount of Connecticut taxable gifts, including the first \$2 million.

Changes to the Connecticut Estate Tax

Resident and nonresident estates are now liable for the Connecticut estate tax if their Connecticut taxable estate is more than \$2 million. A resident estate is an estate of a decedent who at the time of death was domiciled in Connecticut. A nonresident estate is an estate of a decedent who at the time of death was not domiciled in Connecticut but owned real or tangible personal property in Connecticut.

The Connecticut taxable estate is the sum of:

- A. The total value of the decedent's federal gross estate, less allowable deductions (other than the deduction for state death taxes paid under Section 2058 of the Internal Revenue Code); and
- B. The aggregate amount of Connecticut taxable gifts made by the decedent (during his or her lifetime) during all calendar years beginning on or after January 1, 2005.

If A plus B exceeds \$2 million, Connecticut estate tax is payable on the sum (including the first \$2 million). These estates must file **Form CT-706/709**, *Connecticut Estate and Gift Tax Return*, with the Department of Revenue Services (DRS). A copy of Form CT-706/709 must also be filed with the appropriate probate court.

For a nonresident estate, if A plus B exceeds \$2 million, Connecticut estate tax is first calculated on the sum (including the first \$2 million). The tax calculated is then multiplied by a fraction. See line instructions for *Schedule E* -*Computation of Tax for Nonresident Decedent Estates* on Page 19.

If A plus B is \$2 million or less, Connecticut estate and gift tax is not due. However, estates must file **Form CT-706 NT**, *Connecticut Estate Tax Return (for Nontaxable Estates)*, with the probate court for the district in which the decedent resided at the date of death; or, if the decedent died as a nonresident of Connecticut, with the probate court for the district in which the decedent's real property or tangible personal property is located. Do not file Form CT-706 NT with DRS.

Credits

Connecticut resident estates are allowed a credit against the estate tax for:

- Connecticut gift tax previously paid by the decedent (during his or her lifetime) on or after January 1, 2005; and
- Death taxes (estate, inheritance, legacy, or succession taxes) paid to any other state or the District of Columbia.

Nonresident estates are allowed a credit against the estate tax for:

• Connecticut gift tax previously paid by the decedent (during his or her lifetime) on or after January 1, 2005.

See **Special Notice 2005(10)**, 2005 Legislation Amending the Connecticut Gift Tax and the Connecticut Estate Tax, and Repealing the Succession Tax, and **Informational Publication 2005(19)**, *Q*&A on the Succession, Estate, Gift, and Generation-Skipping Transfer Taxes.

Tax Table for Form CT-706/709					
Tax Table for Gifts Made on or After January 1, 2005; and for Estates of Decedents Dying on or After January 1, 2005					
Value of Gif	fts or Estate				
Column A Over	Column B But not over	Column C Tax on Column A	Column D Tax Rate on excess over Column A		
\$0	\$2,000,000	None	None		
2,000,000	2,100,000	5.085% of the	e excess over \$0		
2,100,000	2,600,000	\$106,800	8.0%		
2,600,000	3,100,000	146,800	8.8%		
3,100,000	3,600,000	190,800	9.6%		
3,600,000	4,100,000	238,800	10.4%		
4,100,000	5,100,000	290,800	11.2%		
5,100,000	6,100,000	402,800	12.0%		
6,100,000	7,100,000	522,800	12.8%		
7,100,000	8,100,000	650,800	13.6%		
8,100,000	9,100,000	786,800	14.4%		
9,100,000	10,100,000	930,800	15.2%		
Over \$10,100,000	\$1,082,800 plus 16% of the excess over \$10,100,000				

Getting Started

The Connecticut estate and gift taxes are now filed on the same return, **Form CT-706/709**, *Connecticut Estate and Gift Tax Return*. The return is divided into three sections. Section 1 and Section 2 are mutually exclusive. The third section is used to calculate the payment or refund amount.

The first section applies to filing the gift tax portion of the return. The second section applies to filing the estate tax portion of the return. Your circumstances will determine which section you complete.

Section 1- Gift Tax

This section is used to report gifts made by a donor during calendar year 2005. If the donor died during the calendar year in which the gifts were made, complete **Section 2** and not **Section 1**.

Section 2 - Estate Tax

This section is used for the estate of a decedent dying during calendar year 2005. Gifts made by the decedent during the calendar year in which the decedent died are reportable in this section and not in **Section 1**.

General Information

How to Get Help

The DRS is ready to help you and offers several resources where you can get answers to your Connecticut tax questions. Visit the DRS Web site at **www.ct.gov/DRS** or for personal assistance, see the back cover of this booklet for a list of DRS walk-in offices and telephone numbers. DRS offices are open Monday through Friday, 8:00 a.m. to 5:00 p.m. If you visit, you must bring your completed federal Form 706 or federal Form 709.

Personal telephone assistance is available Monday through Friday, 8:30 a.m. to 4:30 p.m. Call CONN-TAX, the DRS information line, or visit the DRS Web site for details.

How to Get Additional Forms and Publications

Download and print Connecticut tax forms and publications anytime from the DRS Web site at **www.ct.gov/DRS** Forms are also available during regular business hours at any of the DRS walk-in offices and the other sources listed on the back cover of this booklet. You may also download the 2005 Connecticut Package X from the DRS Web site.

The forms mentioned in these instructions are also available from any of the Connecticut probate courts.

Recordkeeping

Keep a copy of your tax return, worksheets you used, and records of all items appearing on the return. You may need this information to prepare future returns or to file amended returns.

Copies of Returns

Copies of previously filed Connecticut tax returns may be requested from DRS by completing LGL-002, *Request for Disclosure of Tax Return or Tax Return Information*. Requests are normally processed in three weeks.

Rounding Off to Whole Dollars

You must round off cents to the nearest whole dollar on your return and schedules. Round down to the next lowest dollar all amounts that include 1 through 49 cents. Round up to the next highest dollar all amounts that include 50 through 99 cents. However, if you need to add two or more amounts to compute the amount to enter on a line, include cents and round off **only** the total.

Example: Add two amounts (\$1.29 + \$3.21) to compute the total (\$4.50) to enter on a line. \$4.50 is rounded to \$5.00 and entered on a line.

If you do not round, DRS will disregard the cents.

Private Delivery Services

Your return will meet the timely filed and timely payment rules if the U.S. Postal Service cancellation date, or the date recorded or marked by a designated private delivery service (PDS), is on or before the due date. Not all services provided by the designated PDSs qualify.

The designated PDSs and designated types of service at the time of publication are:

DHL Worldwide Express (DHL)	Federal Express (FedEx)
 DHL Same Day Service DHL Next Day 10:30 am DHL Next Day 12:00 pm DHL Next Day 3:00 pm DHL 2nd Day Service 	 FedEx Priority Overnight FedEx Standard Overnight FedEx 2 Day FedEx International Priority FedEx International First
	United Parcel Service (UPS) UPS Next Day Air UPS Next Day Air Saver UPS 2nd Day Air UPS 2nd Day Air A.M. UPS Worldwide Express Plus UPS Worldwide Express

This list is subject to change.

To verify the names of designated PDSs and designated types of service, check the DRS Web site or call DRS. See **Policy Statement 2005(4)**, *Designated Private Delivery Services and Designated Types of Service*.

Where to File

Mail your return to:

Department of Revenue Services PO Box 2978 Hartford CT 06104-2978

Interest and Penalties

In general, interest and penalty apply to any portion of the tax not paid on or before the original due date of the return.

Interest

If you do not pay the tax when due, you will owe interest at the rate of 1% (.01) per month or fraction of a month until the tax is paid in full.

Interest on underpayment or late payment of tax cannot be waived.

Penalty for Late Payment or Late Filing

The penalty for late payment or underpayment of the tax is 10% (.10) of the tax due or \$50, whichever is greater.

If no tax is due, DRS may impose a \$50 penalty for the late filing of any return or report required by law to be filed with DRS.

Penalty for Failure to File

If you do not file your return and DRS files a return for you, the penalty for failure to file is 10% (.10) of the balance due or \$50, whichever is greater. If you were required to file an amended Form CT-706/709 and failed to do so, you will be subject to a penalty.

Waiver of Penalty

The penalty may be waived if the failure to file or pay tax on time was due to reasonable cause. Interest cannot be waived. Before a penalty waiver can be granted, all tax and interest must be paid. All requests must:

• Be in writing and contain a clear and complete explanation;

- Include the decedent's or donor's name and Social Security Number (SSN);
- Include the name of the original form filed or billing notice received;
- Include the taxable filing period; and
- Include documentation supporting your explanation.

Attach the penalty waiver request to the **front** of the tax return or mail it separately with a copy of the tax return to:

Department of Revenue Services Penalty Waiver Unit PO Box 5089 Hartford CT 06102- 5089

Section 1 - Gift Tax

Steps to Completing Section 1 - Gift Tax

Before You Start

Form CT-706/709 is an annual return and covers the entire calendar year. File your 2005 Form CT-706/709 on or before April 15, 2006.

If the donor died during the calendar year in which the gifts were made do **not** complete **Section 1**. Go to **Section 2 - Estate Tax**, starting on Page 16.

Form CT-706/709 covers **all** gifts you made to **all** donees during the calendar year. Do not file a separate Form CT-706/709 for each gift or for each donee.

No Joint Returns

If you and your spouse are each required to file Form CT-706/709, you must each file a separate Form CT-706/709. You and your spouse cannot file a joint Form CT-706/709.

Step One – Determine whether you are required to file a federal gift tax return.

Determine whether you are required to file federal Form 709, United States Gift (and Generation-Skipping Transfer) Tax Return, by following the instructions for federal Form 709.

If you are not required to file federal Form 709, **stop here.** You are not required to complete Form CT-706/709, *Section 1 - Gift Tax Computation.*

Step Two – Determine whether you are required to file a Connecticut gift tax return.

If you are required to file federal Form 709, use the information on that return to determine whether you are required to file Form CT-706/709.

If you are a **resident** individual, you are required to file Form CT-706/709 if:

- You made a gift of real or tangible personal property located in Connecticut or made a gift of intangible property and the amount of your Connecticut taxable gifts (the amount entered on your Form CT-706/709, *Schedule A*, Line 9) is more than \$0; or
- You made a gift of Connecticut farmland and valued it in accordance with Conn. Gen. Stat. §12-646a. (See Schedule CT-709 Farmland.)

If you are a **nonresident** individual, you are required to file Form CT-706/709 if:

- You made a gift of real or tangible personal property located in Connecticut and the amount of Connecticut taxable gifts (the amount entered on your Form CT-706/709, *Schedule A*, Line 9) is more than \$0; or
- You made a gift of Connecticut farmland and valued it in accordance with Conn. Gen. Stat. §12-646a. (See Schedule CT-709 Farmland.)

Residence

For purposes of the Connecticut gift tax:

Resident means any individual who is domiciled in Connecticut at the time he or she made gifts.

Nonresident means any individual who is not domiciled in Connecticut at the time he or she made gifts.

Domicile is the place which an individual intends to be his or her permanent home and to which such individual intends to return whenever absent.

Person Responsible for Filing Return and Paying Tax

If Form CT-706/709 must be filed, the donor is responsible for filing Form CT-706/709 and paying the tax due.

If a donor becomes legally incompetent, or dies before filing the return, the donor's guardian, conservator, executor, or administrator is responsible for filing the return. If there is no duly qualified executor or administrator, the donor's heirs, legatees, devisees, or distributees are required to pay the tax to the extent of the value of their inheritances, bequests, devises, or distributive shares of the donor's estate.

If the gift tax is not paid when due, each donee is personally liable for the tax to the extent of the value of the gift received.

Financial Disability

If you, as the donor, are financially disabled as defined in I.R.C. §6511(h)(2), the statute of limitations for having an overpayment of Connecticut gift tax refunded to you is extended for as long as you are financially disabled. You are financially disabled if you are unable to manage your own affairs by reason of a medically determinable physical or mental impairment that has lasted or can be expected to last for a continuous period of not less than 12 months. You are not financially disabled during any period your spouse or any other person is authorized to act on your behalf in financial matters.

When to File for Gift Tax

In general, Form CT-706/709 is due on or before April 15 of the year following the year the gifts were made unless an extension for filing Form CT-706/709 is granted.

If the due date falls on a Saturday, Sunday, or legal holiday, the next business day is the due date.

Extension Requests

You may request an extension of time to file your Form CT-706/709 by filing **Form CT-706/709 EXT**, *Application for Estate and Gift Tax Return Filing Extension and for Estate Tax Payment Extension*. If you request an extension of time to file your federal gift tax return, you do not have to provide an explanation for requesting an extension of time to file your Form CT-706/709. If you do not request an extension of time to file your federal gift tax return, you must provide an explanation for requesting an extension of time to file your Form CT-706/709. If you do not request an extension of time to file your federal gift tax return, you must provide an explanation for requesting an extension of time to file your Form CT-706/709.

Payment of all of the Connecticut gift tax you expect to owe must accompany Form CT-706/709 EXT. Filing Form CT-706/709 EXT only extends the time to file your Connecticut tax return; it does not extend the time to pay Connecticut gift tax. If the payment accompanying your Form CT-706/709 EXT is less than the gift tax reported on your Form CT-706/709, you will owe interest and penalty. See *Interest and Penalties* on Page 5.

If a taxpayer is unable to request an extension because of illness, absence, or other good cause, any person standing in a close personal or business relationship to the taxpayer (including an attorney, accountant, or enrolled agent) may file the request on the taxpayer's behalf.

Comparison Between Federal Gift Tax and Connecticut Gift Tax

Gifts

No transfer is treated as a gift for Connecticut gift tax purposes unless it is treated as a gift for federal gift tax purposes. Some transfers treated as gifts for federal gift tax purposes will not be treated as gifts for Connecticut gift tax purposes, because they are gifts to which the Connecticut gift tax does not apply. Gifts to which the Connecticut gift tax applies are gifts of real property and tangible personal property located in Connecticut (whether the donor is a resident of Connecticut or a nonresident of Connecticut) and gifts of intangible personal property (but only where the donor is a resident of Connecticut).

For federal gift tax purposes, the first \$11,000 of gifts to a donee during the calendar year of a present interest in property is excluded from the total amount of gifts. There is no annual exclusion for gifts of future interests. A present interest in property is an unrestricted right to the immediate use, possession, or enjoyment of property or the income from the property. For Connecticut gift tax purposes, the same first \$11,000 of gifts to a donee during the calendar year of a present interest in property that was excluded for federal gift tax purposes is excluded from the total amount of gifts but only if that same first \$11,000 of gifts to the donee is gifts to which the Connecticut gift tax applies.

For federal gift tax purposes, the first \$117,000 of gifts made to a spouse who is not a U.S. citizen during the calendar year of a present interest in property is excluded from the total amount of gifts. For Connecticut gift tax purposes, the same first \$117,000 of gifts to a spouse who is not a U.S. citizen during the calendar year of a present interest in property that was excluded for federal gift tax purposes is excluded from the total amount of gifts but only if that same first \$117,000 of gifts to the spouse is gifts to which the Connecticut gift tax applies.

For federal gift tax purposes, deductions are allowed for gifts to charitable organizations or to a spouse who is a U.S. citizen. For Connecticut gift tax purposes, deductions are allowed for gifts to charitable organizations or to a spouse who is a U.S. citizen but only if those gifts are gifts to which the Connecticut gift tax applies.

Valuation

In general, the valuation rules used for federal gift tax purposes are also used for Connecticut gift tax purposes. These rules include the special valuation rules of I.R.C. §§2701 to 2704, where they apply. Generally, the special valuation rules apply if a donor transfers certain property to a member of his or her family and, immediately after the transfer, retains or is deemed to have retained an interest in the property. For example, certain gifts of real property in which the donor retains a life estate and transfers a remainder interest to a member of his or her family are subject to the special valuation rules. Where the special valuation rules apply, the value of the retained interest is disregarded in determining the value of the gift made to the family member. (See I.R.C. §2702.) If a gift of farmland is made, the donor may elect to use a valuation method other than the federal valuation rules. See *Gifts of Farmland* on Page 10.)

Example: During calendar year 2005, Mary conveys title to her house to her three children and either retains a life use for herself on the deed, or does not retain a life use for herself on the deed, but continues to occupy the residence. Mary does not receive any money or other type of payment for the house from her children. Mary has made a gift of a future interest to her children. Because this is a gift of a future interest to her lineal descendants, it is subject to the special valuation rules (I.R.C. §§2702 et seq.). The value of Mary's gift determined under the special valuation rules is the property's fair market value (less encumbrances). Because this is a gift of a future interest, annual exclusions do not apply.

Gift Splitting

For federal gift tax purposes, if both spouses consent to gift split, all gifts made to third parties during the calendar year, whether made by one spouse alone or made partly by each spouse, are considered made one-half by each spouse (only if at the time of the gift each spouse is a citizen or resident of the U.S.). For federal purposes, the first \$22,000 of gifts of a present interest in property to a donee by consenting spouses during the calendar year are excluded from the total amount of gifts. To gift split:

- Spouses must be legally married to each other at the time the gifts were made for gift splitting to apply. If they are subsequently divorced during the year, they may still gift split for gifts made while they were married so long as neither marries anyone else during the year;
- Spouses must both be citizens or residents of the United States on the date of the gift; and
- One spouse may not create a general power of appointment in the other spouse over the property transferred.

The executor or administrator for a deceased spouse's estate, or the guardian of a legally incompetent spouse, may sign the consent. The consent of an executor or administrator will not be effective for gifts made by the surviving spouse during that portion of the calendar year his or her spouse was deceased.

For Connecticut gift tax purposes, a husband and wife who have both consented to gift split for federal gift tax purposes are deemed to have both consented to gift split for Connecticut gift tax purposes and are required to gift split for Connecticut gift tax purposes. The rules that apply to determine whether and which gifts may be gift split for federal gift tax purposes also apply for Connecticut gift tax purposes. If a husband and wife have not both consented to gift split for federal gift tax purposes, they may not gift split for Connecticut gift tax purposes.

The Connecticut gift tax liability of the spouses deemed to have consented to gift split is joint and several. Joint and several means one or both parties can be held responsible to pay the full amount of the tax due.

No Joint Gift Tax Return

A married couple may **not** file a joint gift tax return for either federal gift tax purposes or Connecticut gift tax purposes.

Applicable Credit Amount

An applicable credit amount of \$1 million is allowed against the federal gift tax. There is no comparable credit allowable against the Connecticut gift tax. However, Connecticut gift tax is payable only once the aggregate amount of Connecticut taxable gifts made by the donor (during his or her lifetime) during all calendar years beginning on or after January 1, 2005, exceeds \$2 million. Once the \$2 million threshold is exceeded, Connecticut gift tax is payable on the aggregate amount, including the first \$2 million.

Example of Computation of Federal and Connecticut Gift Taxes

Beth Smith, a Connecticut resident, makes only the following gifts during calendar year 2005:

- 1. To her daughter Lynn, land located in New York with a fair market value of \$20,000.
- 2. To her son Steven, \$25,000 in cash.
- 3. To her daughter Karen, land located in Rhode Island (on 1/15/2005) with a fair market value of \$20,000 and shares of stock (on 3/25/2005) with a fair market value of \$10,000.
- 4. To a charitable organization, tangible personal property located in Massachusetts with a fair market value of \$20,000.

Federal gift tax

The **value** of the gifts Beth made to her children and to the charitable organization during calendar year 2005 is \$95,000. However, the **total amount** of gifts is only \$51,000. This is because all gifts were of a present interest

in property allowing her an \$11,000 annual exclusion for each donee. The amount of Beth's **taxable** gifts is \$42,000 because a deduction is allowable for the gift to the charitable organization. Beth must file a federal gift tax return for calendar year 2005.

Assuming Beth has not made any taxable gifts during previous calendar years, she would offset the tax calculated on the \$42,000 of taxable gifts against the applicable credit amount, which is \$345,800 (determined as if the applicable exclusion amount were \$1,000,000). The federal gift tax on \$42,000 of taxable gifts is \$8,680. This would leave Beth an applicable credit amount balance of \$337,120, which may be used as a credit against the gift tax due on taxable gifts made during future calendar years.

Connecticut gift tax

The value, for Connecticut gift tax purposes, of the gifts that Beth made is \$35,000. Connecticut gift tax does not apply to the gift to Lynn of land located in New York, the gift to Karen of land located in Rhode Island, or the gift to the charitable organization of tangible personal property located in Massachusetts. Her gifts to Steven and Karen are gifts of a present interest in property so she is allowed an \$11,000 annual exclusion for her gift to Steven. She is not allowed an \$11,000 annual exclusion for her gift to Karen because the first \$11,000 of gifts to Karen during calendar year 2005 of a present interest in property was not a gift to which the Connecticut gift tax applied (land located in Rhode Island). Her total amount of gifts, for Connecticut gift tax purposes, is \$24,000. This is also the amount of her Connecticut taxable gifts because, while she made a gift of tangible personal property to a charitable organization, it was not a gift to which the Connecticut gift tax applied (tangible personal property located in Massachusetts).

Because Beth has made Connecticut taxable gifts during calendar year 2005, Beth must file Form CT-706/709, even though no Connecticut gift tax is payable.

Completing Form CT-706/709

Beth completes *Schedule A* of Form CT-706/709 to report her Connecticut taxable gifts as follows:

	Steven Smith Karen Smith	\$25,000 \$10,000	1/14/2005 3/25/2005	· · · ·
Line 2. Line 3.	Total Gifts			.\$11,000 \$24,000
	through 8			

Beth must also complete Form CT-706/709, Section 1 and Section 3 as follows:

Line 1	. \$24,000
Line 4	\$0
Line 13	\$0
Line 17	\$0

Gifts of Farmland

Transfers of Farmland or Change of Classification

If land classified as farmland under Conn. Gen. Stat. §12-107c is transferred to a donee who is a lineal descendant or that descendant's spouse, the land may be valued based on its current use as farmland. If, within ten years of the transfer, the donee transfers this farmland to a person other than the donee's lineal descendant or that descendant's spouse, or the land is no longer classified as farmland, the donee will be liable for the difference between the tax that was due from the donor and the tax that would have been due if the land was valued at its fair market value.

A *lineal descendant* is a person in the direct line of descent, such as a child or grandchild. A lineal descendant does not include a corporation, partnership, or trust.

The donor who claims special valuation on a gift of farmland must provide a copy of **Schedule CT-709 Farmland** to the donee so the donee knows the amount of any additional tax that may become due.

Due Date of Additional Tax Liability

If within ten years a gift of farmland is transferred to a person other than the donee's lineal descendant or that descendant's spouse, or the land is no longer classified as farmland under Conn. Gen. Stat. §12-107c, the donee must submit to DRS a copy of Schedule CT-709 Farmland the original donor provided to the donee. The additional tax entered on Schedule CT-709 Farmland, Line F must be paid no later than 60 days following the transfer or the change in classification. The donee must provide a written statement indicating when the land was transferred to a person other than the donee's lineal descendant or that descendant's spouse or, if the land is no longer classified as farmland under Conn. Gen. Stat. §12-107c, when the classification of the land was changed.

Attach a check or money order for the additional tax to a copy of Schedule CT-709 Farmland provided by the donor to the donee and the written statement and mail them to:

Department of Revenue Services PO Box 2978 Hartford CT 06104-2978

The check or money order should be payable to **Commissioner of Revenue Services.**

If the tax is not paid on time, the penalty is 10% (.10) of the balance due or \$50, whichever is greater. Interest is charged on the underpayment of the tax at the rate of 1% (.01) per month or fraction of a month.

The Commissioner may, for good cause, extend the time for payment of the tax if the descendant or the descendant's spouse files a written application with the Commissioner on or before the 60-day period expires. If the land was transferred to the donee's lineal descendant or that descendant's spouse, the Commissioner may, for good cause, extend the time for payment of the tax if the descendant or the descendant's spouse files a written application with the Commissioner on or before the 60-day period expires.

Recordkeeping

For gifts of farmland, you must provide a copy of Schedule CT-709 Farmland to your donee(s) and advise your donee(s) to keep the copy for ten years.

Gift Tax Instructions for Form CT-706/709

General Instructions

- Write the donor's name, address, SSN, legal residence, and citizenship in the space provided.
- Check the applicable residency box.
- Check the box for **Amended Return** if you are filing an amended return.
- If the donor died during calendar year 2005, skip Section 1 and proceed to Section 2. Gifts made in the calendar year of the decedent's death must be reported in Section 2.

Line Instructions

Section 1 - Gift Tax Computation

Line 1

Enter the amount from Form CT-706/709, *Schedule A*, Line 9. This is the amount of Connecticut taxable gifts for the current year.

Line 4

Calculate the Connecticut gift tax by using the *Tax Table for Form CT-706/709* (on Page 4) and enter the amount on Line 4, Line 13, and Line 17. You must make an entry even if the amount is zero (0).

Section 2 - Estate Tax Computation

Lines 5 through 12

Leave blank.

Section 3 - Calculation of Total Tax, Penalty, and Interest

Line 13

Enter the amount from Line 4.

Line 14 through Line 16

Leave blank.

Line 17

Enter the amount from Line 4.

Line 18

Prior payments: Include amount paid on Form CT-706/709 EXT, Application for Estate and Gift Tax Return Filing Extension and for Estate Tax Payment Extension, Line 1.

Amended returns: Include amount paid with your original return.

Line 19

If the amount on Line 18 is greater than Line 17, enter the amount overpaid.

Line 20

If the amount on Line 17 is greater than Line 18, enter the balance of tax due.

Line 21 and Line 22

If you are making a late payment or filing the return after the due date, see *Interest and Penalties* on Page 5.

Line 23

Add Lines 20, 21, and 22 and enter the total on Line 23. This is your balance due.

Payment Information

Pay this amount in full with the return. Do not send cash.

Make your check or money order payable to: **Commissioner of Revenue Services**. Write "2005 Form CT-706/709" on the front of your check or money order in the lower left corner. Writing your SSN on the front of your check or money order ensures accuracy and timeliness in processing your payment.

DRS may submit your check to your bank electronically.

Who Must Sign the Return

The donor must sign and date Form CT-706/709. If the donor becomes legally incompetent or dies before filing the gift tax return, the donor's guardian, conservator, executor, or administrator, as the case may be, may sign the return on the donor's behalf.

Paid Preparer Information

Anyone you pay to prepare your return must sign and date it. Paid preparers must also enter their SSN or Preparer Tax Identification Number (PTIN), their firm's Federal Employer Identification Number, and their firm's name and address in the spaces provided.

Mailing Your Return

Retain a copy of this return for your records. Attach to this return a complete copy of federal Form 709, United States Gift (and Generation-Skipping Transfer) Tax Return, including **all** attachments, and other documents. See *Form CT-706/709 Gift Tax Attachments* on Page 15.

Mail to:

Department of Revenue Services PO Box 2978 Hartford CT 06104-2978

Schedule A – Overview

General Instructions

The information on *Schedule A* for each gift should generally be identical to the information reported on federal Form 709, Schedule A. However, only those gifts to which the Connecticut gift tax applies should be reported on Form CT-706/709, *Schedule A*. For gifts of land classified as farmland under Conn. Gen. Stat. §12-107c, the land's value as farmland may differ from that reported on federal Form 709, Schedule A. (See *Gifts of Farmland* on Page 10.)

If the total amount of Connecticut gifts of present interests to any donee is more than \$11,000 in the calendar year, you must enter all gifts you made during the year to or on behalf of that donee.

If the total amount of Connecticut gifts to a donee is \$11,000 or less, do not enter on *Schedule A* any gifts you made to that donee unless the Connecticut gift is of a future interest or of a present interest where the annual exclusion does not apply to the Connecticut gift.

You must always enter all gifts of future interests you made during the calendar year regardless of value. There is no annual exclusion for gifts of future interests. (See *Gifts* on Page 8.)

Contributions to Qualified State Tuition Programs

If the donor elects under I.R.C. \$529(c)(2)(B) to treat any transfers made this year to a qualified state tuition program as made ratably over a five-year period beginning this year. See *Schedule D - Line Instructions, Line 14* on Page 15.

Gifts to Your Spouse

Enter gifts to your spouse on Schedule A if:

- You gave a gift of a terminable interest to your spouse;
- You gave a gift of a terminable future interest to your spouse; or
- Your spouse was not a citizen of the United States at the time of the gift.

Do **not** enter gifts to your spouse on *Schedule A* if all the terminable interests you gave to your spouse qualify as life estates with power of appointment.

However, if you gave your spouse **any** terminable interest that does not qualify as a life estate with power of appointment, you must report on *Schedule A* **all** gifts of terminable interests you made to your spouse during the year.

Gift Splitting With Your Spouse

You are **not** permitted to gift split for Connecticut gift tax purposes if you do not consent to gift split for federal tax purposes.

You are **required** to gift split for Connecticut gift tax purposes if you consent to gift split for federal gift tax purposes.

Enter on *Schedule A* the entire value of every gift you made during that portion of the calendar year you were married, even if the gift's value will be less than \$11,000. (See *Gift Splitting* on Page 8.)

If you elected gift splitting and your spouse made gifts, list those gifts in the space below "Gifts made by spouse" on *Schedule A*. Your spouse may be required to file a separate return.

Terminable Interests

Generally, you cannot take the marital deduction if the gift to your spouse is a terminable interest. In most cases, a terminable interest is nondeductible if someone other than the donee spouse will have an interest in the property following the termination of the donee spouse's interest.

Some examples of terminable interests are:

- A life estate;
- An estate for a specified number of years; or
- Any other property interest that after a period of time may terminate or fail.

If you transfer an interest to your spouse as sole joint tenant with yourself or as a tenant by the entirety, the interest is not considered a terminable interest just because the tenancy may be severed.

Life Estate With Power of Appointment

You may deduct, without a federal election, a gift of a terminable interest if **all** four of the following requirements are met:

- 1. Your spouse is entitled for life to all of the income from the entire interest;
- 2. The income is paid yearly or more often;
- 3. Your spouse has the unlimited power, while he or she is alive or by will, to appoint the entire interest in all circumstances; **and**
- 4. No part of the entire interest is subject to another person's power of appointment (except to appoint it to your spouse).

If either the right to income or the power of appointment given to your spouse pertains only to a **specific portion** of the property interest, the marital deduction is allowed only to the extent that the rights of your spouse meet all four of the conditions above. For example, if your spouse is to receive all of the income from the entire interest, but only has a power to appoint one-half of the entire interest, then only one-half qualifies for the marital deduction.

Election to Deduct Qualified Terminable Interest Property (QTIP)

You may elect, for federal gift tax purposes, to deduct a gift of a terminable interest if it meets requirements 1, 2, and 4 on the previous page, even though it does not meet requirement 3.

If you make this federal election, you must check the box on *Schedule A*, Line 16. You may not check the box if you did not make the election for federal gift tax purposes.

Charitable Remainder Trusts

If you made a gift to a charitable remainder trust and your spouse is the only noncharitable beneficiary other than you, the interest you gave to your spouse is not considered a terminable interest gift and, therefore, should not be reported on Form CT-706/709, *Schedule A*.

Schedule A - Column Instructions

Column A

Assign each gift made during the year a number.

Column B

List each donee and all gifts made in chronological order.

If a transfer results in gifts to two people (for example, a life estate to one, remainder to another), the gifts must be listed separately.

Describe each gift in enough detail so that the donee and the property can be easily identified.

Column C

Show the adjusted basis you would use for federal income tax purposes if the gift were sold or exchanged. Generally, this means cost plus improvements less applicable depreciation, amortization, and depletion.

The adjusted basis for Connecticut gift tax purposes is the same as the adjusted basis for federal gift tax purposes.

Column E

Enter the fair market value of the gift at the date the gift is made. The fair market value is the price at which the property would change hands between a willing buyer and a willing seller, when neither is forced to buy or sell, and both have reasonable knowledge of all relevant facts. See *Gifts of Farmland* on Page 10.

Column F

Enter ¹/₂ of the Column E amount in this column, **only** if you have chosen to split gifts with your spouse.

Column G

If you are **not** gift splitting carry Column E amounts to Column G.

If you are gift splitting subtract Column F from Column E and enter the difference in Column G.

Schedule A - Line Instructions

Line 1

Add the value of all gifts listed in *Schedule A*, Column G, and enter the sum on Line 1.

Line 2

Enter the total annual exclusions you are claiming for the gifts listed on *Schedule A*, Line 1. The **first \$11,000 or less** of gifts to any donee during the calendar year of a present (not future) interest in property is excluded.

When determining the annual exclusion amount do not count any donee more than once. The annual exclusion is per donee and **not** per gift.

However, if the first \$11,000 of gifts to any donee involves tangible personal property or real property located outside Connecticut, no annual exclusion is available for Connecticut gift tax purposes for gifts to that donee.

The first \$117,000 of gifts made to a spouse who is not a U.S. citizen during the calendar year of a present interest in property is excluded from the Connecticut total amount of gifts.

If you split a gift with your spouse, the annual exclusion you claim against the gift may not be more than your half of the gift.

Line 3

Subtract Line 2 from Line 1 and enter the balance on Line 3. This is the total amount of gifts before the calculation of the marital deduction and charitable deduction.

Line 4

Enter on Line 4 all of the gifts to your spouse you entered on *Schedule A* and for which you are claiming a marital deduction. **Do not enter any gift you did not include on** *Schedule A*. Indicate on the line provided which numbered items from *Schedule A* are gifts to your spouse for which you are claiming the marital deduction.

Do not enter on Line 4 any gifts to your spouse if your spouse was not a U.S. citizen at the time of the gift. There is no marital deduction for gifts to a spouse who is not a U.S. citizen. However, an annual exclusion may apply. (See *Gifts* on Page 8.)

Line 5

Enter the amount of the annual exclusions claimed for the gifts you entered on Line 4.

Line 6

Subtract Line 5 from Line 4 and enter the balance on Line 6. This is the marital deduction that can be claimed for the year.

Line 7

If you are claiming a deduction for charitable gifts, enter your total charitable, public, or similar gifts (minus exclusions allowed) on Line 7. Enter on the line provided the item number(s) of the gift(s) from *Schedule A* you are deducting on Line 7. You may deduct from the total amount of gifts made during the calendar year all gifts you gave to or for the use of:

- The United States, a state or political subdivision of a state, or the District of Columbia, for exclusively public purposes;
- Any corporation, trust, community chest, fund, or foundation organized and operated only for religious, charitable, scientific, literary, or educational purposes, or to prevent cruelty to children or animals, or to foster national or international amateur sports competition (if none of its activities involve providing athletic equipment unless it is a qualified amateur sports organization), as long as no part of the earnings benefits any one person, no substantial propaganda is produced, and no lobbying or campaigning for any candidate for public office is done;
- A fraternal society, order, or association operating under a lodge system, if the transferred property is to be used only for religious, charitable, scientific, literary, or educational purposes, including the encouragement of art and the prevention of cruelty to children or animals; or

• Any war veterans' organization organized in the United States (or any of its possessions) or any of its auxiliary departments of local chapters or posts, as long as no part of any of the earnings benefits any one person.

Do not enter any gift you did not include on *Schedule A*.

Line 8

Add Line 6 and Line 7 and enter the amount on Line 8. This is the total of the marital deduction and the charitable gift deduction.

Line 9

Subtract Line 8 from Line 3. Enter this amount on Line 9 and on **Section 1**, Line 1.

Line 10

If you and your spouse consented for federal gift tax purposes to consider all the gifts made during the calendar year as made one-half by each spouse, and as a result, are required to gift split for Connecticut gift tax purposes, check the box marked "Yes" and enter the consenting spouse's name and SSN on the applicable lines.

The consent may generally be signed any time after the end of the calendar year. However, two exceptions are:

- 1. The consent may not be signed after April 15 following the end of the year in which the gift was made. (If neither you nor your spouse has filed a federal gift tax return for the year on or before that date, the consent must be made on the first federal gift tax return for the year filed by either of you.); **and**
- 2. The consent may not be signed after a notice of deficiency for federal gift tax for the year has been sent to either you or your spouse.

The executor or administrator for a deceased spouse or the guardian for a legally incompetent spouse may consent.

The consent is effective for the entire calendar year. Therefore, all gifts made by both you and your spouse to third parties during the calendar year (while you were married) must be split. (See *Gift Splitting* on Page 8.)

Line 11

Indicate whether your spouse is a U.S. citizen. If "No," indicate if any property was transferred to him or her during the calendar year.

Line 12

If you were married to one another for the entire calendar year, check the "Yes" box. If you were married for only part of the year, check the "No" box.

Also, check the box that explains the change in your marital status during the year and give the date you were married, divorced, or widowed.

Line 13

Check this box if you are making a gift of land classified as farmland under Conn. Gen. Stat. §12-107c to a lineal descendant or that descendant's spouse and you are using a value based on its current use as farmland. Attach an appraisal or other document showing an adequate explanation of value based upon its current use and **Schedule CT-709 Farmland**. If no appraisal is attached to show how the property is valued, explain in detail how it was determined.

Line 14

Check this box if, for federal gift tax purposes, you elected to treat certain contributions made during calendar year 2005 to qualified state tuition programs as being made ratably over a five-year period. If your total contributions during calendar year 2005 are:

Less than or equal to \$55,000:

- Report 20% of your total contributions on your 2005 Form CT-706/709; and
- Report 20% of your total contributions on your Form CT-706/709 for calendar years 2006, 2007, 2008, and 2009.

More than \$55,000:

- Report on your 2005 Form CT-706/709 the amount in excess of \$55,000 plus \$11,000 (20% of \$55,000); and
- Report \$11,000 (20% of \$55,000) on your Form CT-706/709 for calendar years 2006, 2007, 2008, and 2009.

Example: In year 1, when the annual exclusion amount under I.R.C. \$2503(b) is \$11,000, P makes a contribution of \$60,000 to a qualified state tuition program for the

benefit of *P*'s child. *P* elects under I.R.C. \$529(c)(2)(B) to account for the gift ratably over a five-year period beginning with the calendar year of contribution. *P* is treated as making an excludible gift of \$11,000 in each of years 1 through 5 and a taxable gift of \$5,000 is reported in year 1.

Line 15

Leave blank.

Line 16

Check the box if you elected under I.R.C. §2523(f) to include gifts of qualified terminable interest property as gifts to your spouse for which a marital deduction was claimed under I.R.C. §2523. Enter the item numbers (from Form CT-706/709, *Schedule A*) of the gifts for which you made this election on the space provided.

Line 17

Check the box if you elected under I.R.C. §2523(f)(6) **not** to treat as qualified terminable interest property any joint and survivor annuity where only you and your spouse have the right to receive payments before the death of the last of you to die. Enter the item numbers from Form CT-706/709, *Schedule A* for the annuity(ies) for which you made this election in the space provided.

Any annuities entered in the space provided on Line 17 may not be entered on *Schedule A*, Line 8. Any annuities not listed in the space provided on Line 17 must be entered on *Schedule A*, Line 4. If there is more than one joint and survivor annuity, the election under I.R.C. \$2523(f)(6) may, but is not required to, cover all of them. Once made, the election is irrevocable.

Form CT-706/709 Gift Tax Attachments

- Attach a complete copy of federal Form 709, United States Gift (and Generation-Skipping Transfer) Tax Return, including all attachments.
- A donor claiming special valuation on a gift of farmland **must** attach **Schedule CT-709 Farmland** to provide the fair market value of the farmland, based on its highest and best use value at the time of the gift. The donor must also provide a copy of Schedule CT-709 Farmland to the donee(s).
- For each gift of a life insurance policy, attach a copy of federal Form 712, Life Insurance Statement.

For single premium or paid-up policies, where the surrender value of the policy exceeds its replacement cost, the true economic value of the policy is greater than the amount shown on federal Form 712, Line 59. In these situations, you should report the true economic value of the policy.

- For gifts of stock of closely held or inactive corporations, attach the balance sheet for the period nearest the date of the gift, statements of net earnings or operating results and dividends paid for each of the five preceding years, and a concise statement of the method of valuation.
- Attach any other documents, such as appraisals, required for adequate explanation of value. If no appraisal is attached to show how property is valued, explain in detail how value was determined.

Please remember to fill out all required returns and schedules and attach all required information or your return will be incomplete.

Amended Gift Tax Returns

Use Form CT-706/709 to amend a return you already filed. Include a statement explaining why the return is being amended and check the "Amended Return" box on the front of the return. Enter the amount paid with the original return on Line 18. If you overpaid your Connecticut gift tax, you must amend Form CT-706/709 within three years after the due date for which the overpayment was made. If additional tax is due, interest applies. See *Interest and Penalties* on Page 5.

The following circumstances require filing an amended Form CT-706/709 for gift tax:

1.	The IRS or federal courts change or correct the federal gift tax return, and the change or correction results in the Connecticut gift tax being overpaid or underpaid.	File no later than 90 days after the final determination. If you file an amended Form CT-706/709 no later than 90 days after the final determination, any Connecticut gift tax overpayment resulting from the final determination will be refunded even if the Connecticut statute of limitations has otherwise expired.
2.	The donor files a timely amended federal gift tax return, and the amendment results in the Connecticut gift tax being overpaid or underpaid.	File no later than 90 days after the date of filing the timely amended federal gift tax return. If you file an amended Form CT-706/709 no later than 90 days after the date of filing the timely amended federal gift tax return, any Connecticut gift tax overpayment resulting from filing the timely amended federal gift tax return will be refunded even if the Connecticut statute of limitations has otherwise expired.
3.	The donor made a mistake or omission on Form CT-706/709, and the mistake or omission results in the Connecticut gift tax being overpaid or underpaid.	File no later than three years after the due date for which the overpayment was made.

Section 2 - Estate Tax

Steps to Completing Section 2 - Estate Tax

Use these instructions to file Form CT-706/709, *Connecticut Estate and Gift Tax Return*, for estates of decedents dying during calendar year 2005. For estates of decedents dying before January 1, 2005, see Informational Publication 2004(25), *Q & A on Succession, Estate, and Generation-Skipping Transfer Taxes.*

Which Estates Must File With DRS

Form CT-706/709 must be filed for:

- Every resident decedent, where the decedent's Connecticut taxable estate exceeds \$2 million; and
- Any nonresident decedent whose gross estate includes any real property or tangible personal property located in Connecticut, where the decedent's Connecticut taxable estate exceeds \$2 million.

The decedent's Connecticut taxable estate is the sum of:

A. The decedent's gross estate, as valued for federal estate tax purposes, less allowable federal estate tax deductions (other than the federal estate tax deduction for state death taxes paid); **and** B. The aggregate amount of Connecticut taxable gifts made by the decedent (during his or her lifetime) during all calendar years beginning on or after January 1, 2005.

If the total of A plus B exceeds \$2 million, Form CT-706/709 must be filed with:

- The DRS; and
- A copy filed with the probate court for the district in which the decedent was a Connecticut resident; or if the decedent was a nonresident of Connecticut, a copy with the probate court for the district in which the decedent owned real property or tangible personal property in Connecticut.

Which Estates Must Not File With DRS

If the total of A plus B is \$2 million or less, the estate must file **Form CT-706 NT**, *Connecticut Estate Tax Return (for Nontaxable Estates)*, with:

- The probate court for the district in which the decedent was a Connecticut resident; **or**
- If the decedent was a nonresident of Connecticut, with the probate court for the district in which the decedent

owned real property or tangible personal property within Connecticut.

Do not file Form CT-706 NT with DRS.

The decedent's Connecticut taxable gifts are gifts made on or after January 1, 2005 that are:

- For Connecticut residents: Gifts of real estate or tangible personal property located in Connecticut and intangible personal property wherever located; and
- For nonresidents of Connecticut: Gifts of real estate or tangible personal property located in Connecticut.

Residence

For purposes of the Connecticut Estate Tax:

Resident means the estate of any individual who is domiciled in Connecticut at the time of his or her death.

Nonresident means the estate of any individual who is not domiciled in Connecticut at the time of his or her death.

Domicile is the place which an individual intends to be his or her permanent home and to which such individual intends to return whenever absent.

If the decedent is claimed to be a nonresident, the estate must also file **Form C-3**, *State of Connecticut Domicile Declaration*, either with DRS or the probate court depending on which has jurisdiction over the estate.

Executor

The term *executor* means the executor, personal representative, or administrator of the decedent estate. If none of these is appointed, qualified, and acting in this State,

a survivor or transferee in possession of estate assets may be appointed by the probate court for the district in which the decedent resided, or if the decedent was a nonresident of this State, in the probate court in which the decedent's Connecticut real property and/or tangible personal property was located.

When to File for Estate Tax

Form CT-706/709 for Connecticut estate tax is due within nine months after the date of the decedent's death, unless an extension of time to file is requested. Use **Form CT-706/709 EXT**, *Application for Estate and Gift Tax Return Filing Extension and for Estate Tax Payment Extension*, to apply for an extension of time to file.

Payment of the estate tax is due within nine months after the date of the decedent's death unless an extension of time **to pay** has been granted.

Who Must File

The executor(s) of the estate must sign and date Form CT-706/709. If there is more than one executor, all must sign the return and all are liable for tax, interest, and penalty. (See *Executor* above.)

Amended Estate Tax Returns

Use Form CT-706/709 to amend a return you already filed. Include a statement explaining why the return is being amended and check the "Amended Return" box on the front of the return. Enter the amount paid with the original return on Line 18.

Estate Tax Instructions for Form CT-706/709

General Instructions

On the front of the return under the **Section 2** heading, you must enter the decedent's date of death and the Connecticut Probate Court having jurisdiction over this estate. Failure to report this information will delay processing of this return.

If gifts were made in the same calendar year as the decedent's death, they must be reported in **Section 2** and not **Section 1** of this return.

Supporting Documentation: In order for this return to be considered complete, you must attach complete copies of federal Forms 706 and 709 (if applicable), including all supplemental documents. You must attach a death certificate and for a nonresident estate Form C-3, *State of Connecticut Domicile Declaration*.

Line Instructions

Section 1 - Gift Tax Computation Lines 1 through 4 Leave blank.

Section 2 - Estate Tax Computation

Line 5

Enter the total gross estate for federal estate tax purposes from federal Form 706, Part 2, Line 1.

Line 6

Enter the allowable estate tax deductions from *Schedule C*, Line 4. Estates must complete *Schedule C* to calculate the allowable estate tax deductions. (See *Schedule C - Estate Tax Deduction Computation* on Page 19.)

Line 7

Subtract Line 6 from Line 5. Enter the difference on Line 7.

Line 8

Enter the current year Connecticut taxable gifts made by the decedent from *Schedule A*, Line 9. If the decedent made Connecticut taxable gifts during the 2005 calendar year, those gifts must be reported on *Schedule A*. (See *Schedule A* -*Overview* on Page 12.)

Line 9

Leave blank.

Line 10

To calculate the Connecticut taxable estate, add Line 7 and Line 8. Enter the sum on Line 10.

If the amount on Line 10 is \$2 million or less, no estate tax is due and you are not required to file this return. Instead you must file Form CT-706 NT, with the appropriate Connecticut Probate Court. Do not file Form CT-706 NT with the DRS.

If the Line 10 amount is greater than \$2 million, go to Line 11.

Line 11

Calculate the Connecticut estate tax by using the *Tax Table for Form CT-706/709* (on Page 4). If the decedent was a Connecticut resident at the time of his or her death, enter here and on Line 13.

Line 12

Nonresident decedent estates only: Enter the tax due amount from *Schedule E*, Line 5. Enter here and on Line 13. (See *Schedule E - Computation of Tax for Nonresident Decedent Estates* on Page 19.)

Section 3 - Calculation of Total Tax, Penalty, and Interest

Line 13

Estate tax computation:

- For **resident** decedent estates only: Enter the tax due from Line 11.
- For **nonresident** decedent estates only: Enter the tax due from Line 12 here and on Line 17.

Line 14

Leave blank.

Line 15

Resident decedent estates only: Enter the credit for death taxes paid to other states from *Schedule D*, Line 7. If not claiming a credit for death taxes paid to another state, do not complete *Schedule D*, and enter zero on Line 15.

Line 16

Leave blank.

Line 17

Subtract Line 15 from Line 13 and enter the difference on Line 17. If less than zero, enter zero.

Line 18

Prior payment amount: Include amount paid on Line 2 of Form CT-706/709 EXT.

Amended returns: Include amount paid with your original return.

Line 19

If the amount on Line 18 is greater than Line 17, enter the amount overpaid.

Line 20

If the amount on Line 17 is greater than Line 18, enter the balance of tax due.

Line 21 and Line 22

If you are making a late payment or filing the return after the due date, see *Interest and Penalties* on Page 5.

Line 23

Add Lines 20, 21, and 22 and enter the total on Line 23. This is your balance due.

Payment Information

Pay this amount in full with the return. Do not send cash.

Make your check or money order payable to: **Commissioner of Revenue Services**. Write "2005 Form CT-706/709" on the front of your check or money order in the lower left corner. Writing the decedent's SSN on the front of your check or money order ensures accuracy and timeliness in processing your payment.

DRS may submit your check to your bank electronically.

Paid Preparer Information

Anyone you pay to prepare your return must sign and date it. Paid preparers must also enter their SSN or Preparer Tax Identification Number (PTIN), their firm's Federal Employer Identification Number, and their firm's name and address in the spaces provided.

Mailing Your Return

Retain a copy of this return for your records. Attach to this return a complete copy of federal Forms 706 and 709, if applicable, including **all** attachments. Mail to:

Department of Revenue Services PO Box 2978 Hartford CT 06104-2978

A copy of this return must be filed with the appropriate Connecticut Probate Court.

Schedule Instructions for Form CT-706/709

Schedule C - Estate Tax Deduction Computation

Line 1

Enter the allowable estate tax deductions for federal estate tax purposes excluding any deduction for state death taxes (estate, inheritance, legacy, or succession taxes) paid. Generally, this is the amount on federal Form 706, Part 2, Line 2, less any state death taxes that were paid and are included in that amount.

Line 2

Leave blank.

Line 3

Leave blank.

Line 4

Enter the amount from Line 1 here and on Section 2, Line 6.

Line 5

If for federal estate tax purposes an election was made to treat a trust or other property of the decedent's gross estate as qualified terminable interest property (QTIP) under I.R.C. §2056(b)(7), check **Yes**.

If the decedent estate did not file a federal Form 706, or if the decedent estate filed a federal Form 706 but did not make a QTIP election under I.R.C. \$2056(b)(7), check **No**.

If Yes, skip Line 6 and go to Line 7.

Line 6

If an election is being made for Connecticut estate tax purposes only to have a trust or other property of the decedent's gross estate treated as QTIP, check **Yes**.

Line 7

If for federal estate tax purposes, the decedent's gross estate contains any I.R.C. §2044 property (QTIP from a prior gift or estate), check **Yes**. If the decedent estate did not file a federal Form 706, or if the decedent estate filed a federal Form 706 but the decedent's gross estate, for federal estate tax purposes, does not contain any I.R.C. §2044 property, check **No**.

If Yes, skip Line 8.

Line 8

If the decedent's gross estate, for Connecticut estate tax purposes only, contains any I.R.C. §2044-type property from a prior estate that made a QTIP election for Connecticut estate tax purposes only check **Yes**.

I.R.C. §2044-type property means property that would have qualified as I.R.C. §2044 property from a prior estate had a QTIP election under I.R.C. §2056(b)(7) been made by the prior estate.

Schedule D - Credit for Death Taxes Paid to Other States (resident estate only)

Line 1

Enter the tax due amount from Section 2, Line 11.

Lines 2a through 2d

Enter any death taxes (estate, inheritance, legacy, or succession taxes) paid to another state for which a credit is being claimed.

Line 2

Add Lines 2a through Line 2d and enter the sum here.

Line 3

Enter the total gross estate for federal estate tax purposes from **Section 2**, Line 5.

Line 4

Enter the amount of the gross estate for federal estate tax purposes that is attributable to real property and tangible personal property located outside Connecticut.

Line 5

Divide Line 4 by Line 3 and round to four decimal places. Enter the amount here.

Line 6

Multiply Line 1 by Line 5 and enter the result here.

Line 7

Enter the smaller of Line 2 or Line 6 here and on **Section 3**, Line 15. This is the allowable credit for death taxes paid to other states.

Schedule E - Computation of Tax for Nonresident Decedent Estates

Line 1

Enter the tax due from Section 2, Line 11.

Line 2

Enter the total gross estate for federal estate tax purposes from **Section 2**, Line 5.

Line 3

Enter the amount of the gross estate for federal estate tax purposes that is attributable to real property and tangible personal property located in Connecticut.

Line 4

Divide Line 3 by Line 2 and round to four decimal places. Enter the amount here.

Line 5

Multiply Line 1 by Line 4. This is the amount of the tax due for a nonresident estate. Enter the result here and in **Section 2**, Line 12.

CONNECTICUT TAX ASSISTANCE

	FOR TAX IN	FORMATION	FORMS AND I	PUBLICATIONS	
		DRS W	eb site:		
Internet	nternet www.ct.gov/DRS				
	CONN-TAX		From a touch-tone phone	call:	
	1-800-382-9463 (in-sta	te) or	1-800-382-9463 (in-state) a	and select Option 2, or	
Telephone	860-297-5962 (from	anywhere)	860-297-4753 (from any	where)	
	TTY, TDD, and Text Telepl inquiries anytime by calling 8	hone users only may transmit 60-297-4911.	DRS TaxFax - Call 860-29 attached to your fax machin		
Write	Department of Revenue Services Taxpayer Services Division 25 Sigourney Street Hartford CT 06106-5032				
Walk-in	Location	Address		Phone*	
Offices Free personal taxpayer	Bridgeport	10 Middle Street		203-336-7890	
assistance and forms are available by visiting our	Hartford	25 Sigourney Stree	et	860-297-5962	
offices, Monday through Friday, 8:00 a.m. to 5:00	Norwich	2 Cliff Street	860-425-4123		
p.m. Call CONN-TAX for directions to DRS offices.	Hamden	3074 Whitney Avenue, Building #2		203-287-8243	
If you require special accommodations, Waterbury 55 West Main Street, Suite 100				203-805-6789	
please advise the DRS representative.	* All calls are an	swered at our Custom	er Service Center, not	at the local office.	

ELECTRONIC FILING OPTIONS

File **Form CT-1040 EXT** over the internet using WebFile. Visit: **www.ct.gov/DRS**

File your federal and Connecticut returns together using *e-file*!

Check this booklet for additional details!

Visit: www.irs.gov/efile

FEDERAL TAX INFORMATION

For questions about **federal taxes**, contact the Internal Revenue Service (IRS) at 1-800-829-1040 or visit: **www.irs.gov**

STATEWIDE SERVICES

For information on statewide services and programs, visit the ConneCT Web site at **www.ct.gov**

To order federal tax forms, call: 1-800-829-3676.

Department of Revenue Services State of Connecticut 25 Sigourney Street Hartford CT 06106-5032



records 🕨

Form CT-706/709 EXT Application for Estate and Gift Tax Return Filing Extension and for Estate Tax Payment Extension

C.	T-	7	0	6/	7	0	9	E	X.	Γ

Calendar Year

►2005

			-			
Donor or De	cedent's First Name and Middle Initial		Last Name	Social Secur	ity Number	
				►	_::	
Address	Number a	ind Street	PO Box	FEIN (if app	licable)	
►						
City, Town, o	or Post Office	State	ZIP Code		nent Use Only	20
					-	- 20
vlailing Addr	ress (Firm name if applicable)		Number and	Street	PO Box	
►						
City, Town, d	or Post Office	State	ZIP Code			
>						
Attention, Ca	are of, or Estate Represenative (if applica	ble)				
>						
-iduciary's N	Name and Address					
If the dor	nor died during calendar year 2005, s	kip Section 1 and complet	e Section 2. Otherwise	complete Section	n 1 for gift tax p	irposes only.
				, .		
By comp	n 1 – Gift Tax Extension leting Section 1 of this form and f nth extension of time to report you	iling it with the Connecti		venue Services	(DRS), you are	e requesting
l have re	equested a federal extension using	a federal Form 8892. Pa	vment of Gift/GST Tax	and/or Applicat	ion for Extensi	on of Time
	orm 709, for calendar year 2005.					
	-					
If No , the	e reason for the Connecticut exte	nsion is:				
.						
4 0005 0						
1. 2005 C	connecticut gift tax liability ust enter a whole dollar amount. I	f you do not expect to ha	ave a gift tax liability			
enter z	ero ("0").			. 🕨 1.		00
	n 2 – Estate Tax Extension t's date of death: ►		ut Probate court:			
	leting Section 2 of this form and fi cut estate tax.	iling it with DRS, you are	e requesting a six-mo	nth extension of	time to file and	l/or pay the
► 🗖 E	xtension of Time to File - I request	a six-month extension of	time to file the decede	nt's Form CT-706	/709.	
► 🗖 E	xtension of Time to Pay - I request	a six-month extension of	time to pay the decede	nt's Connecticut	estate tax.	
I have re	quested a federal extension using	g federal Form 4768, Ap	olication for Extension	of Time to File	a Return and/c	or Pay U.S.
Estate (a	and Generation-Skipping Transfer) Taxes. 🛛 Yes 🗖	No			-
It NO , the	e reason for the Connecticut exter					
2 2005 0	Connectious estate tex lighility					
	Connecticut estate tax liability ust enter a whole dollar amount.			. 🕨 2.		00
100 110						50
		will be notified only if your				
	I declare under penalty of law that I have is true, complete, and correct. I understa					
	than five years, or both. The declaration					
Sign Here	Donor or Fiduciary's Signature	Title	Da	ite	Telephone Num	ber
.g. nore					()	
Keep a	Paid Preparer's/Authorized Estate Repres	sentative's Signature	Date Pr	eparer's PTIN or SSN	Telephone Num	ber
copy of this return					()	
for your	Firm Name and Address		1 1		Federal Employ	er ID Number

Complete **Section 1** for Connecticut taxable gifts made during calendar year 2005.

Section 1 - Gift Tax Extension

Purpose

Use Form CT-706/709 EXT to request a six-month extension to file Form CT-706/709, *Connecticut Estate and Gift Tax Return*.

If you have already filed federal Form 8892, it is not necessary to include a reason for the Connecticut extension request. If federal Form 8892 was not filed, the donor may apply for a six-month extension to file Form CT-706/709 provided there is reasonable cause.

How to Get a Gift Tax Extension to File

To get a filing extension, you must:

- Complete Form CT-706/709 EXT, Section 1;
- File it on or before the due date of the return;
- Pay the amount shown on Line 1; and
- · Sign the Declaration.

You will be notified only if your extension request is denied.

Form CT-706/709 EXT *only* extends *the time to file* your Connecticut Estate and Gift Tax Return, it *does not extend the time to pay* your gift tax.

Gift Tax Extension Due Date

This extension request is due on or before the original due date for filing Form CT-706/709. Form CT-706/709 is due on April 15 of the year following the calendar year in which the gifts were made.

Complete **Section 2** for estates of decedents dying during calendar year 2005 with a Connecticut taxable estate in excess of \$2 million.

Section 2 - Estate Tax Extension

Purpose

Use Form CT-706/709 EXT to request a six-month extension to file and/or pay your Form CT-706/709, *Connecticut Estate and Gift Tax Return.*

If you have already filed federal Form 4768, it is not necessary to include a reason for the Connecticut extension request. If federal Form 4768 was not filed, you may apply for a six-month extension to file and/or pay Form CT-706/709 provided there is reasonable cause.

How to Get an Estate Tax Extension

To get a filing extension, you must:

- · Complete Form CT-706/709 EXT, Section 2;
- Pay the amount on Line 2 (if applicable);
- File it on or before the due date of the return; and
- Sign the Declaration.

You will be notified only if your extension request is denied.

Estate Tax Extension Due Date

This extension request is due on or before the original due date for filing Form CT-706/709. Form CT-706/709 is due within nine months from the decedent's date of death.

General Instructions for Section 1 and Section 2

General

Complete Form CT-706/709 EXT and check the boxes applicable to your request. You will be notified only if your extension request is denied. If the due date falls on a Saturday, Sunday, or legal holiday, the next business day will be the due date.

When to File

Form CT-706/709 EXT must be completed and filed on or before the original due date of the return.

Where to File

Keep a copy of this form for your records.

Mail this form and payment (if required) to: Department of Revenue Services State of Connecticut PO Box 2978 Hartford CT 06104-2978

Payment Information

Make check or money order payable to: Commissioner of Revenue Services. Write "2005 Form CT-706/709 EXT" on the check or money order in the lower left corner. Writing the donor's or the decedent's Social Security Number on the front of your check or money order ensures accuracy and timeliness in processing your payment. DRS may submit your check to your bank electronically.

Interest and Penalty

In general, interest and penalty apply to any portion of the tax not paid on or before the original due date of the return.

Late Payment Penalty: The penalty for underpayment of tax is 10% (.10) of the amount due or \$50, whichever is greater.

Late Filing Penalty: If no tax is due, DRS may impose a \$50 penalty for the late filing of any return or report required by law to be filed.

(Rev. 9/05)

Purpose: To report the fair market value of farmland based on its highest and best use as of the date of gift.

Donor's First Name and Middle Initial	Last Name		Social Security Number
Address (number and street)		PO Box	For Department Use Only
			20
City, Town, or Post Office	State	ZIP Code	

Schedule of Farmland

Α	В	С	D	E
Gift No.	 Donee's name and address Donee's Social Security Number Relationship to donor (if any) Description of gift Include the town, volume, and page number of land records at which the deed of gift is recorded. 	Date of gift	Fair market value of farmland at date of gift	Value as farmland at date of gift
1				

F.	Enter the additional gift tax that may become due if the farmland is subsequently	
	transferred or reclassified. (See instructions.)	.00

If you are claiming special valuation on a gift of farmland, this schedule must be attached to **Form CT-706/709**. You must also furnish a copy of this schedule and the instructions on the reverse side to the donee.

Declaration: I declare under penalty of law that I have examined this return (including any accompanying schedules and statements) and, to the best of my knowledge and belief, it is true, complete, and correct. I understand the penalty for willfully delivering a false return to DRS is a fine of not more than \$5,000, or imprisonment for not more than five years, or both.

Donor's Signature	Date

Who Must File

Any donor who makes a gift of land classified as farmland under Conn. Gen. Stat. §12-107c to a lineal descendant or the spouse of a lineal descendant must complete and attach this schedule to **Form CT-706/709**, *Connecticut Estate and Gift Tax Return*, if the land is valued based upon its current classification and use as farmland.

Transfers of Farmland or Change of Classification

If land that is valued as farmland under Conn. Gen. Stat. §12-646ac is within ten years:

- Transferred by the donee to anyone other than a lineal descendant or spouse of the lineal descendant; **or**
- No longer classified as farmland,

the donee (or the donee's lineal descendant or the descendant's spouse if the farmland has been transferred by the donee to the donee's lineal descendant or the descendant's spouse) must file this schedule and pay the tax due. The tax is computed by subtracting the tax paid by the donor from the tax that would have been due from the donor if the donor had filed Form CT-706/709 using the fair market value of the farmland as reported on federal Form 709, Schedule A.

Donor Instructions

- 1. Enter the donor's name, mailing address, and Social Security Number at the top of the schedule.
- 2. Complete Columns A through E of this schedule for each gift.

Column A – Number each gift.

Column B – Enter the donee's identifying information and a complete description of the farmland being transferred, including the volume and page number of the land records of the town in which the deed of gift is recorded. This information should match the description on Form CT-706/709, *Schedule A*, Column B. Attach a copy of the deed that shows its receipt and recording by the town clerk.

Column C – Enter the date of the gift.

Column D – Enter the fair market value of the farmland, based on its highest and best use, as of the date of the transfer. This should match the amount on federal Form 709, Schedule A.

Column E – Enter the value of the farmland based upon its current use as farmland as of the date of the transfer. This should match the amount on Form CT-706/709, *Schedule A*, Column E.

3. Calculate any additional gift tax that may become due and enter on Line F. Calculate the additional gift tax that would have been due if the donor filed Form CT-706/709 using the

fair market value of the farmland as reported on federal Form 709, Schedule A. Subtract the actual tax reported on Form CT-706/709, Section 1, Line 4, from the tax that would have been due if the donor filed Form CT-706/709 using the fair market value of the farmland.

- 4. Donor's signature Sign and date this schedule.
- 5. Give the donee(s) a copy of this schedule and the instructions.
- 6. Attach this schedule to your Form CT-706/709.

Donee Instructions

A donee is liable for additional gift tax if, within ten years of the original gift, the farmland is transferred to a nonlineal descendant or is no longer classified as farmland. If this occurs, the donee must submit to the Department of Revenue Services (DRS):

- 1. A copy of the **Schedule CT-709 Farmland** provided to the donee by the donor; **and**
- 2. A written statement that includes the date:
 - a. The land was transferred to a person other than the donee's lineal descendant or the lineal descendant's spouse; or
 - b. The classification of the land was changed from farmland.

Due Date of Additional Tax

The amount of additional gift tax due is the amount entered on Line F on the front of this schedule. You must file this schedule and pay the tax due no later than 60 days following the transfer or reclassification. Interest accrues at the rate of 1% (.01) per month or fraction of a month from the due date to the date of payment.

Pay the amount of additional gift tax due in full with this schedule. **Do not send cash.** Make your check or money order payable to: **Commissioner of Revenue Services**. Write "2005 Schedule CT-709 Farmland" on the front of your check or money order in the lower left corner. Writing your SSN on the front of your check or money order ensures accuracy and timeliness in processing your payment. DRS may submit your check to your bank electronically.

Mail to:

Department of Revenue Services PO Box 2978 Hartford CT 06104-2978

Extension of Time to Pay

The Commissioner may, for good cause, extend the time for payment of the tax if the donee (or, if the land was transferred to the donee's lineal descendant or the descendant's spouse) files a written application with the Commissioner on or before the 60-day period expires.

Form CT-706 NT

Connecticut Estate Tax Return (For Nontaxable Estates)

For e	estates of decedents dying	g during calendar year 2005		
Decedent's Last Name Firs	t Name and Middle Initial		Social Security Number	r _ i
Address Number and Street		PO Box	FEIN, if applicable	
City, Town, or Post Office	State	ZIP Code	Date of Death	
Legal Residence (domicile) (county and state)		Check if amended return.	Connecticut Probate Cou	rt
Residency: Connecticut Resident	Nonresident (Attac	h Form C-3, State of Connec	ticut Domicile Declara	tion)
Section 1 General Questions	· · · · · · · · · · · · · · · · · · ·	· · · · · · · · · · · · · · · · · · ·		,
Check the appropriate box for each quest below as they pertain to real property and				the questions
1. At the time of death, did the decedent ow any of the following sole ownership prop property on Section 3, Part 1.	erty? If Yes, report the	another? If Yes, report Part 2.	the cash surrender v	alue on Section 3, □ Yes □ No
a. Real estate b. Securities c. Bank accounts	□ Yes □ No □ Yes □ No □ Yes □ No □ Yes □ No	 Did the decedent have a life? If Yes, report entire Part 3. 		
 d. Other personal property 2. At the time of death, did the decedent ow any of the following property owned survivorship? If Yes, report the property of a. Real estate b. Securities c. Bank accounts 	n or have an interest in jointly with right of	 During his or her life, d real property to another, or where he or she com If Yes, report the fair ma death on Section 3, Par Did the decedent make 	retaining a life use for tinued to have any us rket value of the prop t 2. any taxable gifts (with	himself or herself; se in the property? berty on the date of Yes No hin the meaning of
d. Other personal property		I.R.C. §2503) on or af		If Yes, complete ☐ Yes ☐ No
 Are any amounts due to a beneficiary or from a pension, stock-bonus or profit-shar If Yes, report that amount on Section 3, Pa 	ing plan, or an annuity?	Schedule A (NT) and a 9. Was a disclaimer filed each disclaimer.		
 Did the decedent create any trusts, in accounts, during his or her life? If Yes, atta and report the value of the trust(s) on Se Yes 	ich a copy of the trust(s)	10. Is the estate require (Form 706)? If Yes, a supplemental document	attach a complete c	
Section 2 Connecticut Taxable	e Estate Computat	ion		
1. Total gross estate for federal estate tax Enter total from Section 4, Line 8	purposes.		1.	00
 Allowable estate tax deductions for feo allowable for state death taxes under I 			2.	00
3. Subtract Line 2 from Line 1			3.	00
 Current year Connecticut taxable gifts f federal Form 709) 			4.	00
5. Connecticut taxable estate. Add Line	3 and Line 4		5.	00
DECLARATION: I declare under penalty of law that I have the second secon				
and belief, it is true, complete, and correct. The declara Fiduciary's Name	ition of a paid preparer other the	han the taxpayer is based on all info		rer has any knowledge.
		Allottiey of Authonzed Represent	alive S Name	
Signature of Fiduciary	Date	Signature of Attorney or Authorize	ed Representative	Date
Address		Firm Name and Address		
City State	ZIP	City	State	ZIP
Telephone Number		Telephone Number		
Certificate of Opinion of No Tax				
I have examined this return and have con	cluded that the Connec	ticut taxable estate as show	vn above is \$2 millio	n or less
Date		Signature of Judge		

S	ectio	n 3 Propert	y and Proceeds	Reported 1	for Fe	ederal Es	state	Tax Pu	rposes	
Pa	art 1 ·	Solely Owned	Property							
	A Item No.	If real property, list the complete address. (If necessary, attach additional						C Decedent's % of Ownership	D Fair Market Value	E Amount of Column D Passing to Spouse
1.	1 A							100%		
2.	1B							100%		
3.	1C							100%		
4.	Add	all amounts for C	olumn D and Columr	n E. Enter tota	als her	e.				
Pa	art 2 -	Jointly Owned	Property and Pro	perty Passii	ng Oth	ner than b	oy Wil	l or Law	s of Intestacy	
	A Item No.	where locate and attach cop	B Il property and two letter a d. If real property, list the c y of deed(s). (If necessary et(s) and continue with Ite	omplete address v, attach additiona		C Fair Marke			Attributed to this	F Amount of Column E Passing to Spouse
5.	2A									
6.	2B									
7.	2C									
8.	Add	all amounts for C	olumn E and Columr	F. Enter tota	als her	e.				
Pa	art 3 -	Life Insurance	Proceeds on the	Life of the D	Deced	ent				
	A Item No.	em Description of Life Insurance Life In No. (Attach copy of federal Form 712 for each policy) (If necessary, attach additional						C Life Insurance Value Attributed to this Estate	D Amount of Column C Passing to Spouse	
9.	3A	A								
10.	3B									
11.	3C									
12.	Add	all amounts for C	olumn C and Columr	D. Enter tot	tals he	re.				

Section 4 Total Gross Estate as Would Be Valued for Federal Estate Tax Purposes

1.	Enter amount from Section 3, Part 1, Column E, Line 4.	1.		
2.	Enter amount from Section 3, Part 2, Column F, Line 8.	2.		
3.	Enter amount from Section 3, Part 3, Column D, Line 12.	3.		
4.	Total amount to spouse (Add Lines 1 through 3.)	·	4.	
5.	Enter amount from Section 3, Part 1, Column D, Line 4.	5.		
6.	Enter amount from Section 3, Part 2, Column E, Line 8.	6.		
7.	Enter amount from Section 3, Part 3, Column C, Line 12.	7.		
8.	Total gross estate for federal estate tax purposes (Add Lines 5 through 7. Enter here and on Section 2, Line 1.)	· ·	8.	

Schedule A (NT)

С	omputation of Current Year Conn	ectio	cut 1	Гаха	ble Gifts						
	B Gifts Subject to Gift Tax • Donee's name, address, Social Security Number, relationship to decedent, if any; • Gift description (if gift was made by means of a trust, enter trust's identifying number; if gift was securities, enter CUSIP number(s), if available)		C ljuste is of (D Date of Gift	E Value at Da Enter the fa value at t the gift wa	ate o air ma the da	arket ate	F Split Gifts Only For split gifts, enter 1/2 of Column E	G Net Tran Subtra Column F Columr	ct from
1											
Gif	ts Made by Spouse - Complete only if deco	edent	split	gifts v	with his or he	r spouse an	d the	e spou	se also made gift	S.	
1											
1.	Total gifts. Add the value of all gifts listed i	n Colı	umn (G and	d enter here .			1.			00
2.	Total annual exclusion for present interest	gifts li	isted	on S	chedule A (S	See instruction	ons)	2.			00
3.	Subtract Line 2 from Line 1							3.			00
4.	Deductions Gifts to spouse for which a marital deduction is claimed (enter item No(s). from <i>Schedule A</i>)		4.				00				
5.	Exclusions attributable to gifts on Line 4		5.				00				
6.	Marital Deduction (Subtract Line 5 from Line	e 4.)	6.				00				
	Charitable deductions less exclusions (ent item No(s). from <i>Schedule A</i>		7.				00				
8.	Total Deductions (Add Line 6 and Line 7.)							8.			00
	Connecticut Taxable Gifts (Subtract Line 8 Line 4.) (See instructions.) (Attach copy of							9.			00
	Did the decedent consent for federal gift ta decedent's spouse, or both, to third partie							ilendai	· · <u>·</u> ·	cedent, the	
	If Yes, print spouse's name and Social Se	curity	Num	ber b	elow.						
	Name				Soci	al Security I	Num	per			-
11.	Is the decedent's spouse a U.S. citizen? .									Yes N]
	If No, did the decedent transfer any proper	-			-	-	lar y	ear?]
The	minable Interest Marital Deduction as Re e decedent is bound by the election made for purposes:						DOX,	if the c	lecedent elected	for federal	gift
12.	To include gifts of qualified terminate was claimed. Enter the item numbe (under I.R.C. §2523(f)).	rs (fro	om C	olum	n A, above)						
13.	Not to treat as qualified terminable int spouse have the right to receive payn annuity(ies) for which the decedent m	nents	befor	e the	last to die. E	Enter the iter	n nu	mbers	(from Column A,	above) for	r the

Form CT-706 NT Instructions Connecticut Estate Tax Return (for Nontaxable Estates)

General Information

Estates Which Must File Only with Probate Court

Form CT-706 NT, *Connecticut Estate Tax Return (for Nontaxable Estates)*, is used by those estates where it appears no estate tax will be due because the Connecticut taxable estate is \$2 million or less. The Connecticut taxable estate is the sum of:

- 1. Connecticut taxable gifts made by the decedent during all calendar years beginning on or after January 1, 2005; **and**
- 2. The decedent's gross estate less allowable deductions, as computed for federal estate tax purposes (even if no federal estate tax return was required).

If the decedent's Connecticut taxable estate is \$2 million or less, the executor or administrator of the decedent's estate is required to file this return with the Probate Court. Any reference to Probate Court means the Connecticut Probate Court.

Estates Which Must File with the Department of Revenue Services

If the decedent's Connecticut taxable estate is more than \$2 million, the executor or administrator of the decedent's estate is required to file **Form CT-706/709**, *Connecticut Estate and Gift Tax Return*, with:

- The Department of Revenue Services (DRS);and
- A copy with the Probate Court having jurisdiction of the estate.

Who Must Sign and File Form CT-706 NT

The executor or administrator of the decedent's estate must sign and file Form CT-706 NT. If there is no executor or administrator, then the survivor(s) or transferee(s) of the estate must file Form CT-706 NT. If there is more than one fiduciary, all must sign the return.

Form CT-706 NT must be filed for each decedent who, at the time of death, was a Connecticut resident. Form CT-706 NT must also be filed for each decedent who, at the time of death, was a nonresident of Connecticut but who owned real or tangible personal property located in Connecticut. If the decedent is claimed to be a nonresident of Connecticut, then the estate must also complete and file **Form C-3**, *State of Connecticut Domicile Declaration*, with the Probate Court having jurisdiction of the estate.

When and Where to File

The return must be filed with the Probate Court within nine months of the decedent's death.

If the decedent was, at the time of death, a Connecticut **resident**, the return must be filed in the Probate Court for the district in which the decedent resided. If the decedent was, at the time of death, a **nonresident** of Connecticut, the return must be filed with the Probate Court for the district within which reportable property is located.

Supporting Documentation

In order for this return to be considered complete, copies of completed federal Forms 706 and 709 (if applicable) must be attached, including all supplemental documents. A death certificate and, for a nonresident estate, Form C-3 must also be attached.

Certificate of Opinion of No Tax

The judge of the Probate Court is responsible for issuing the Certificate of Opinion of No Tax.

Release of Lien and Consents to Transfer (Tax Waiver)

Generally, the Probate Court issues the release of lien on real property. Under Connecticut law, a consent to transfer (or tax waiver) on intangible personal property is not required.

Amended Return

If you are filing an amended return, check the Amended Return box on the front of the return and complete the return with the corrected figures.

Section 1 – General Questions

Answer all questions. If the decedent made any taxable gifts, as defined in Section 2503 of the Internal Revenue Code of 1986, on or after January 1, 2005, *Schedule A (NT)* must be completed and attached to the Form CT-706 NT that is filed with the Probate Court. If, on the date of death, the decedent was not a resident of this state, the answers provided should pertain to the decedent's real property and tangible personal property located within Connecticut.

Section 2 – Connecticut Taxable Estate Computation

Line 1

Enter the total from Section 4, Line 8.

Line 2

Enter allowable estate tax deductions as computed for federal estate tax purposes (other than the deductions allowable for state death taxes under I.R.C. Section 2058), even if no federal estate tax return was required. Subject to federal rules, allowable deductions may include all or a part of:

- Funeral expenses and expenses incurred in administering property subject to claims;
- Debts of the decedent;
- Mortgages and liens;
- Net losses during administration;
- Expenses incurred in administering property not subject to claims;
- Bequests, etc., to surviving spouse; or
- Charitable, public, and similar gifts and bequests.

Line 3

Subtract Line 2 from Line 1.

Line 4

Enter the amount from *Schedule A (NT)*, Line 9. If the decedent made Connecticut taxable gifts during the 2005 calendar year, those gifts must be reported on *Schedule A (NT)*. To complete *Schedule A (NT)*, refer to the attached instructions.

Line 5

Add Line 3 and Line 4. If Line 5 is more than \$2 million, you must complete and file Form CT-706/709 with the Department of Revenue Services and file a copy of that return with the appropriate Probate Court. If Line 5 is \$2 million or less, you may proceed to sign and file this return with the appropriate Probate Court.

Section 3 - Property and Proceeds Reported for Federal Estate Tax Purposes

The value of the gross estate of the decedent shall be determined by including the fair market value at the time of his or her death of all property, real or personal, tangible or intangible, wherever situated.

Values: All property must be reported at its fair market value on the date of death, unless alternate valuation is elected for federal estate tax purposes. For real estate, the fair market value may be determined through a written appraisal or by a comparable market analysis prepared by a realtor. For stocks quoted on a stock exchange, use the mean between the high and the low or bid and asked price at the date of death. For bank accounts, be sure that all interest has been posted as of the date of death. For U.S. Savings Bonds, use the value at death, not the face amount. Do not reduce the reported fair market value of any property by the amount of any mortgages, liens, or encumbrances.

List all property wherever situated and life insurance proceeds on the life of the decedent in the appropriate Part of Section 3. Solely-owned property (property passing by will or laws of intestacy) should be reported in Part 1. Any other property, including jointly-owned survivorship property or property passing other than by will or laws of intestacy, should be reported in Part 2. Attach required supporting documents to the return.

Provide a description of the property, including the complete address of all real property. Indicate the state where real or tangible personal property is physically located. Assets should be valued at fair market value at the time of death, but alternate valuation may be used if so elected for federal estate tax purposes.

In Part 1, the decedent's percentage of ownership is always 100%. In Column D, indicate the full fair market value of the property. In Column E, indicate the amount of Column D that is passing to the decedent's surviving spouse.

In Part 2, indicate the full fair market value of the property in Column C. Indicate the decedent's percentage of ownership in Column D. Multiply the amount in Column C by the percentage in Column D to determine the (Column E) Conceded Value Attributed to this Estate. In Column F, indicate the amount of Column E that is passing to the decedent's surviving spouse.

In Part 3, Column C, indicate the full amount of the life insurance proceeds on the life of the decedent. In Column D, indicate the amount of Column C that is passing to the decedent's surviving spouse.

Reportable Assets: All property in which the decedent had any interest must be reported on the return at its fair market value on the date of death, unless alternate valuation is elected for federal estate tax purposes. Assets which must be reported on the return include:

- Tangible personal property* wherever located;
- Real property** wherever located;
- All intangible personal property*** wherever located;
- Real property located in Connecticut**; and
- Tangible personal property* located in Connecticut.

** The description of the real estate should include the acreage and whether it is a home, rental, commercial, farm, or vacant land.

*** Intangible personal property includes, for example: bank accounts, cash, stocks, bonds, pensions, copyrights, interest in estates of other decedents, royalties, mortgages, notes, partnership interests, remainder interest in trusts and estates, unincorporated businesses, etc.

Life Insurance Proceeds

Life insurance on the life of the decedent is subject to estate tax, as computed for federal estate tax purposes, even if no federal estate tax return was required. Life insurance owned by the decedent on the life of another is also subject to estate tax.

Annuities, Pension Plans, and Retirement Benefits: Generally, the value of the right to receive amounts from pension, profit sharing and like plans is taxable.

Reportable transfers include the following:

Individually purchased policies:

- Annuity policies;
- Retirement annuity policies;
- Matured endowment policies;
- Supplementary contracts (For example, if the decedent elected to leave the proceeds of insurance he received as a beneficiary with the insurer under terms where the balance will be paid after his death to persons he designated.);
- Deferred compensation and similar plans; and
- Private annuities.

Pension profit-sharing and like plans:

- Payments under an employees' trust or plan forming part of a pension, stock bonus, or profit sharing plan;
- Payments under a contract purchased by an employees' trust or plan forming part of a pension, stock bonus, or profit sharing, thrift, or similar plan; **and**
- Payments under a retirement annuity contract purchased by an employer under a plan.

Individual Retirement Accounts: The value of Individual Retirement Accounts (IRAs) is includible in the federal gross estate when payable as an annuity to a surviving beneficiary after the decedent's death. Therefore, the value of IRAs is includible in the Connecticut taxable estate on the same basis.

Schedule A (NT) - Overview

General Instructions

If you are not required to file federal Form 709, **stop here**. You are not required to complete *Schedule A* (NT). Enter a zero on Section 2, Line 4 of the CT-706 NT.

If you are required to file a federal Form 709, the information to be entered on *Schedule A (NT)* for each gift should generally be identical to the information reported on federal Form 709, Schedule A. However, only those gifts to which the Connecticut gift tax applies should be reported on *Schedule A (NT)*.

The gifts to which Connecticut gift tax applies are:

- Gifts of tangible personal or real property located in Connecticut, and;
- Gifts of intangible personal property made by a donor who at the time of the gift was a resident of Connecticut.

Gift Splitting

The decedent is **required** to gift split for Connecticut gift tax purposes if the decedent consented to gift split for federal gift tax purposes.

The decedent is **not** permitted to gift split for Connecticut gift tax purposes if the decedent did not consent to gift split for federal tax purposes.

Schedule A (NT) - Line Instructions

Line 1

Add the value of all gifts listed in *Schedule A (NT)*, Column G, and enter the sum on Line 1.

Line 2

Enter the total annual exclusions claimed for the gifts listed on *Schedule A (NT)*, Line 1. The **first \$11,000 or less** of gifts to any donee during the calendar year of a present (not future) interest in property is excluded.

When determining the annual exclusion amount, a donee should not be counted more than once. The annual exclusion is per donee and **not** per gift.

However, if the first \$11,000 of gifts, for federal gift tax purposes, to any donee involves tangible personal property or real property located outside Connecticut, no annual exclusion is available for Connecticut gift tax purposes for gifts to that donee.

The first \$117,000 of gifts made to a spouse who is not a U.S. citizen during the calendar year of a present interest in property is excluded from the Connecticut total amount of gifts.

If the decedent split a gift with his or her spouse, the annual exclusion claimed against the gift may not be more than the decedent's half of the gift.

Line 3

Subtract Line 2 from Line 1 and enter the balance on Line 3. This is the total amount of gifts before the calculation of the marital deduction and charitable deduction.

Line 4

Enter on Line 4 all of the gifts to the decedent's spouse entered on *Schedule* A(NT) and for which a marital deduction is claimed. Indicate on the line provided which numbered items from *Schedule* A(NT) are gifts to the decedent's spouse for which a marital deduction is claimed.

Do not enter on Line 4 any gifts to the decedent's spouse if the spouse was not a U.S. citizen at the time of the gift. There is no marital deduction for gifts to a spouse who is not a U.S. citizen. However, an annual exclusion may apply. (See Line 2 above.)

Line 5

Enter the amount of the annual exclusions claimed for the gifts entered on Line 4.

Line 6

Subtract Line 5 from Line 4 and enter the balance on Line 6. This is the marital deduction that can be claimed for the year.

Line 7

If a deduction for charitable gifts is claimed, enter the total charitable, public, or similar gifts (minus exclusions allowed) on Line 7. Enter on the line provided the item number(s) of the gift(s) from *Schedule A (NT)* deducted on Line 7.

Do not enter any gift not included on Schedule A (NT).

Line 8

Add Line 6 and Line 7 and enter the amount on Line 8. This is the total of the marital and charitable gift deductions.

Line 9

Subtract Line 8 from Line 3. Enter this amount on Line 9 and on Section 2, Line 4.

Line 10

If the decedent and the decedent's spouse consented for federal gift tax purposes to consider all the gifts made during the calendar year as made one-half by each spouse, and as a result, are required to gift split for Connecticut gift tax purposes, check the box marked **Yes** and enter the consenting spouse's name and SSN on the applicable lines.

Line 11

Indicate whether the decedent's spouse is a U.S. citizen. If **No**, indicate if any property was transferred to him or her during the calendar year.

Line 12

Check the box if the decedent elected under I.R.C. \$2523(f) to include gifts of qualified terminable interest property as gifts to his or her spouse for which a marital deduction was claimed under I.R.C. \$2523. Enter the item numbers from *Schedule A (NT)* of the gifts for which an election was made in the space provided.

Line 13

Check the box if the decedent elected under I.R.C. \$2523(f)(6) **not** to treat as qualified terminable interest property any joint and survivor annuity where only the decedent and his or her spouse have the right to receive payments before the death of the last to die. Enter the item numbers from *Schedule A (NT)* for the annuity(ies) for which an election was made in the space provided.

Any annuities entered in the space provided on Line 13 may not be entered on *Schedule A (NT)*, Line 8. Any annuities not listed in the space provided on Line 13 must be entered on *Schedule A (NT)*, Line 4. If there is more than one joint and survivor annuity, the election under I.R.C. $\frac{2523}{f}(6)$ may, but is not required to, cover all of them. Once made, the election is irrevocable.

Form CT-706 NT, Schedule A(NT) Attachments

Attach a complete copy of federal Form 709, United States Gift (and Generation-skipping Transfer) Tax Return, including all attachments.

For each gift of a life insurance policy, attach a copy of federal Form 712, Life Insurance Statement.

For single premium or paid-up policies, where the surrender value of the policy exceeds its replacement cost, the true economic value of the policy is greater than the amount shown on Federal Form 712, Line 59. In these situations, report the true economic value of the policy.

For gifts of stock of closely held or inactive corporations, attach the balance sheet for the period nearest the date of the gift, statements of net earnings or operating results and dividends paid for each of the five preceding years, and a concise statement of the method of valuation.

Attach any other documents, such as appraisals, required for adequate explanation of value. If no appraisal is attached to show how property is valued, explain in detail how value was determined.

Please remember to fill out all required information and attach all required items and schedules or the return will be incomplete.

Forms and Publications

Forms and publications are available anytime by:

- Internet: Preview and download forms and publications from the DRS Web site at www.ct.gov/DRS
- Telephone: Call 860-297-4753 (from anywhere), or 1-800-382-9463 (in-state) and select Option 2 from a touch-tone phone.

Form CT-1120 Corporation Business Tax Return


(Rev. 12/05) AF	ENTER	RINCOME	YEAR			, 2005, AND EN	DING 🕨	•		,
Total Assets		Corpora	tion Nar	me					CT Tax Registration	ו Number
►	00	0							•	
Gross Receipts	0	Number	and Str	reet		PO Bo	(DRS Use Only	
NAICS Code (see inst		<u> </u>								- 20
	(luctions)	City or -	Town			State ZIP Co	de	-	Federal Employer II	D Number
Audited By		- 1					40			
					4 If	this is a final return, has the cor	oration	1	 . Federal return was file	od on:
1. Change of: 2				is is a short period		Dissolved	Julatioi		· 1120 ▶ 1120A	
Closing	🔲 Initial	l Return		k the corresponding boy		Merged/Reorganized (Enter sur	vivor's		• 🗖 Other:	
	Final			•		Connecticut Tax Registration N	umber)		Consolidated Basi	
Address	Shor Retu			Acquisition Change of Filing Status					arent Co. Name ► arent Co. FEIN ►	
6 Is this corpora					os (Δtta	ich Form CT-1120 XCH)				
						usiness tax return for the previou			□ Yes ►□ No	
					-	h Form CT-1120CC or Form C	-			
	-	-		-		eturn? 🔲 Yes (Attach Form				
		of busin	iess loc	ated in Connecticut	? ▶[] Yes ► 🗍 No If No , er	ter sta	te w	here principal place o	f business is
located					-	ation Date of organi	zation			
						gan in Connecticut				
		•				tax? 🔲 Yes (Attach explanation n CT-1120I) 🔲 No	on of ex	emp	ation including statutory c	ite) 🔲 NO
· · ·		-				pense add back?	ach Ear	m C		
13. Is this corpora				-	-	· · · · · · · · · · · · · · · · · · ·	No			
		-				LL SCHEDULES AS FILED W		HF I	NTERNAL REVENUE	SERVICE -
				AX ON NET INCOM						
						er on Line 3)	🕨	1		00
2. Apportionmen	nt fractior	n (Carry to) six pla	ces. See instructions	s.)		🕨	2	0.	
3. Connecticut n	et incom	e (Multiply	Line 1	by Line 2)			🕨	3		00
	-					Column A)		4		00
				,				5		00
							···· ►	6		00
				, ,		ecticut, also enter on Line 3)	-	1		00
								2	0.	
							H	3		00
		-					🔪	4		
			divide the result by 12							00
	6. TAX: (3 and 1/10 mills per dollar) Multiply Line 5 by .0031. (Maximum tax for <i>Sch. B</i> is \$1,000,000) ▶ 6 6 C							00		
								12		00
							-			
								r.		
		,		,		credits claimed, also enter on Line		1		00
							í F			00
	-	· · ·					L			00
-							H			00
						ount on Line 4.)				00
										00
										00
										00
										00
										00
							H			00
						120I Interest ► (9c)		9		00
							00	10		00
				· · ·			►	11		00
Make check payable			-			Check if you do not want a b				
	(Att	tach check	to return	with paper clip. Do not s	staple.)	to you next year. (Checking	this box			
Mail to:				ue Services d CT 06104-2974		does not relieve you of your responsibility to file.)				

SC	HEDULI	ED – COMPUTATION OF NET INCOME								
1.	Federal	taxable income (loss) before net operating loss and special deduction	ns		►	1				00
2.	Interest	income wholly exempt from federal tax			►	2				00
3.	Unallow	able deduction for corporation tax (Schedule F, Line 8)			►	3				00
4.	Interest	expenses paid to a related member (Form CT-1120AB, Part I A, Lin	e 1)		►	4				00
5.	Intangibl	e expenses and costs paid to a related member (Form CT-1120AB, Pa	►	5				00		
6.	Federal	bonus depreciation (See instructions)	►	6				00		
7.	TOTAL	(Add Lines 1 through 6)	►	7				00		
8.	Dividend	d deduction (Form CT-1120 ATT, Schedule I, Line 4)			►	8		00		
9.	Capital I	loss carryover (if not deducted in computing federal capital gain)			►	9		00		
10.	Capital g	gain from sale of preserved land			►	10			00	
		bonus depreciation recovery (Form CT-1120 ATT, Schedule J, Line								00
		ons to interest add back (Form CT-1120AB, Part II A, Line 1)								00
		ons to interest add back (Form CT-1120AB, Part II A, Line 2)								00
		ons to interest add back (Form CT-1120AB, Part II A, Line 3)								00
	-	ons to add back of intangible expenses paid to a related member								
		CT-1120AB, Part II B, Line 1)			►	15				00
16.	Other (A	Attach explanation)			►	16				00
		(Add Lines 8 through 16)								00
		COME (Subtract Line 17 from Line 7. Enter here and on Schedule A,								00
		E E COMPUTATION OF MINIMUM TAX BASE		COLUMN A		· · ·	UMN B		COLUMN	IC
00		(See instructions)	BEG		AR		OF YEAF	2	0020111	
4	Conital	stock (federal Schedule L, Line 22a and Line 22b)	-		_			00	(COLUMN A	plus
				0	-			00	COLUMN	B)
		and undivided profits (federal Schedule L, Lines 23, 24, and 25)		0	-			00	DIVIDED BY	Y 2
		reserves (Attach schedule)		0	-					00
		dd Lines 1, 2, and 3) Enter average in Column C			-			00		
	-	of stock of private corporations (attach schedule). Enter average in Column		0	•			00		00
		(Subtract Line 5, Column C, from Line 4, Column C. Enter here and or	Scheal	<i>lie B</i> , Line 1.)						00
SC	HEDUL	EF - TAXES				COL	UMN A		COLUMN E	3
1.	Payroll							00		
2.	Real pro	perty						00		
		l property						00		
4.	Sales ar	nd use						00		
		See instructions)						00		
	,	icut corporation business (Deducted in the computation of federal taxa	uble inco	me)			///////			00
		or measured by income or profits imposed by other states or political s		,						
		ed in the computation of federal taxable income). ATTACH SCHEDULE		-						00
8.	Total un	allowable deduction for corporation business tax purposes								
	(Add Lin	e 6 and Line 7, Column B. Enter here and on Schedule D, Line 3.)								00
SC	HEDUL	EG – ADDITIONAL REQUIRED INFORMATION – Attach a Sch	nedule o	of Officers						
1 h	n which (Connecticut town(s) does the corporation own or lease (as lessee) r	eal or ta	ngible persona	Inron	ertv o	r nerforr	n serv	vices?	
1. 11	which			ngible persona	i piop	city, o	penon	11 301	1003	
-										
2. (a) Did thi	is corporation directly or indirectly transfer a controlling interest in an	entity ov	wning Connecti	cut rea	al prop	erty?		Yes 🕨 🗖 N	lo
		ter: Entity Name ►	-	-			-			
						_				
		here a direct or indirect transfer of a controlling interest in your comp							Yes ► 🗖 N	lo
11	f Yes , en	iter: Transferor Name ►	Federa	al Employer ID N	umber	►_				
зг)id anv c	orporation at any time during the year own a majority of the voting st	ock of th	is corporation?					Yes ▶∏ N	lo
	-	ter: Corporation Name								10
11	163, 61				annuel	_				
4. L	ast taxa	ble year this corporation was audited by the Internal Revenue Service	● ▶							
V	Vere adj	ustments reported to Connecticut?	explana	tion.)						
DEC		ON: I declare under penalty of law that I have examined this return (including any a		ing schedules and	statem	ents) ar	nd, to the l	pest of	my knowledge and	lbelief
		it is true, complete, and correct. I understand the penalty for willfully deliver	ing a false	e return to the Dep	partmen	t of Rev	enue Se	rvices i	is a fine of not mor	re than
		\$5,000, or imprisonment for not more than five years, or both. The declaration preparer has any knowledge.	on of a pa	ia preparer other th	han the	taxpaye	er is base	d on al	ii information of wh	icn the
		Corporate Officer's Name (Print) Corporate Officer's Signature		Date			May		ontact the prepa	aror
SIG	N HERE						-		ontact the prepa	
	Keep a	Title	Telepho	one Number					Yes No No	
	сору		()			(Se		ructions, Page	15)
	of this	Paid Preparer's Name (Print) Paid Preparer's Signature	1	Date			Prepar	rer's S	SN or PTIN	
	eturn for									
you	ir records	Firm's Name and Address	FEIN	I			Teleph	none N	Number	
							(·)		
		· · · · · · · · · · · · · · · · · · ·								

2005 FORM CT-1120

This booklet contains:

- Form CT-1120
- Form CT-1120 ATT
- Form CT-1120A
- Form CT-1120K
- Form CT-1120 EXT
- Form CT-1120AB



Connecticut Corporation Business Tax Return and Instructions

Dear Taxpayer:

The Connecticut Department of Revenue Services (DRS) makes every effort to provide taxpayers with the most complete state business tax information. In addition to the 2005 Corporation Business Tax Return, this booklet contains information about recent legislative changes that will impact business filings. Please read this booklet carefully. Other useful information includes details about electronic methods for personal and business taxes that can make it easier for you to file and pay some state taxes.

At DRS, our goal is to provide taxpayers with excellent customer service and a user-friendly approach to tax administration. If you have questions about Connecticut taxes or filing this return, you can reach DRS Taxpayer Services staff by e-mail, phone, or letter. The back cover of this booklet lists all the ways you can access this Agency including the DRS Web site, which is available anytime to provide you with access to forms, publications, and information.

As always, we welcome your comments and ideas about how we can improve the way we do business.

Sincerely,

Jan am

Pam Law Commissioner of Revenue Services

Taxpayer information is available on our Web site

www.ct.gov/DRS

Department of Revenue Services walk-in locations and telephone numbers are listed on the back cover.

What This Booklet Contains

Read the information contained in this booklet carefully before preparing the Connecticut *Corporation Business Tax Return*.

This booklet contains information and instructions regarding the following forms:

Form CT-1120, *Corporation Business Tax Return*, is used to compute tax both on a net income basis and on a capital stock basis. Tax is paid on the basis that yields the higher tax. The minimum tax is \$250.

Form CT-1120 ATT, *Corporation Business Tax Return Attachment*, contains the following computation schedules:

Schedule H, *Connecticut Apportioned Operating Loss Carryover;*

Schedule I, Dividend Deduction; and

Schedule J, Bonus Depreciation Recovery.

Form CT-1120A, *Corporation Business Tax Return Apportionment Computation*, is used to compute the apportionment factors for the net income and the minimum tax base.

Form CT-1120K, *Business Tax Credit Summary*, is used to summarize a corporation's claim for available business tax credits.

Form CT-1120 EXT, *Application for Extension of Time* to File Corporation Business Tax Return, is required to obtain an extension of time to file Form CT-1120, Form CT-1120CR, or Form CT-1120U.

Form CT-1120AB, *Add Back and Exceptions to Add Back of Interest and Intangible Expenses*, must be completed by each corporation that pays interest and intangible expenses to a related party.

For more information on how to obtain forms or other publications from DRS see back the cover.

Other Taxes for Which the Corporation May be Liable

The information that follows is intended to be a general description of other Connecticut taxes for which a corporation may be liable. Failure to pay these or any taxes for which the corporation is liable may subject the corporation and its officers to civil and criminal penalties.

To register for sales and use taxes and Connecticut income tax withholding, as well as most other Connecticut taxes administered by DRS, the corporation must complete **Form REG-1**, *Application for Tax Registration Number*. Visit the DRS Web site to register online. If the corporation already has a Connecticut Tax Registration Number, additional taxes for which the corporation is liable may be added to the registration by contacting the DRS Registration Unit at 860-297-4885.

Business Entity Tax

There is an annual Business Entity Tax (BET) of \$250. The BET applies to each of the following entities, if required to file an annual report with the Connecticut Secretary of the State: S Corporation; Limited Liability Partnership; Limited Partnership; or Limited Liability Company, which is, for federal income tax purposes, either treated as a partnership if it has two or more members, or disregarded as an entity separate from its owner, if it has a single member.

See Special Notice 2002(11), Business Entity Tax, and Informational Publication 2003(15), Q & A on the Business Entity Tax.

Connecticut Sales and Use Taxes

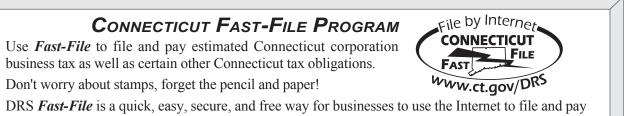
A corporation may be responsible for the filing of sales and use tax returns. Sales taxes are due if the company sells taxable goods or services. Use taxes are due on the purchase of taxable goods or services from out-of-state retailers or Connecticut retailers who have failed to collect the sales tax. Both taxes are reported on **Form OS-114**, *Sales and Use Tax Return*.

Connecticut Income Tax Withholding

Any corporation that maintains an office or transacts business in Connecticut and that is considered an employer for federal income tax withholding purposes must withhold Connecticut income tax from wages and certain other payments to employees, whether or not the payroll department is located in Connecticut.

Controlling Interest Transfer Tax

Connecticut imposes a tax on the transfer of a controlling interest in an entity where the entity owns, directly or indirectly, an interest in Connecticut real property. This tax is reported on **Form AU-330**, *Controlling Interest Transfer Taxes*.



certain business taxes. For more information about the Connecticut *Fast-File* Program, visit the DRS Web site at **www.ct.gov/DRS** or call 1-800-382-9463 (in-state) or 860-297-5962 (from anywhere).

Table of Contents

Legislative Changes Affecting Connecticut Corporation Business Tax	t 4
Carrying on or Doing Business	4
Surtax	4
Examination of Returns and Deficiency	
Disclosure for Purposes of Tax Credit and Tax Policy Review Committee	5
Legislative Changes Affecting Connecticut Corporation Business Tax Credits	
Urban and Industrial Site Reinvestment Tax Credit	5
Tax Credit and Tax Policy Review Committee	5
General Information	6
How to Get Help	
How to Get Additional Forms and Publications	
Who Must File Form CT-1120	
Who is Exempt From Corporation	0
Business Tax	6
Accounting Period and Method of Accounting	
When to File Form CT-1120	
Extension Request	7
Where to File	
Amended Returns	7
Internal Revenue Service Changes 7	
Estimated Tax Payments	7
Electronic Payment of Estimated Corporation Business Tax 8	
Interest and Penalties	
Penalty for Late Payment or Late Filing 8	
Penalty for Willful Failure to File or Pay 8	
Penalty for Willful Filing of a Fraudulent or Materially False Return 8	
Penalty for Failure to Disclose Listed Transaction 8	
Waiver of Penalty	
Status Letter Requests	
Recordkeeping	
Copies of Returns	9
Form CT-1120 General Instructions	
Required Information	9
NAICS Code for Principal Business Activity	9
Name and Address	9

Check and Complete all Applicable Boxes 9
1. Change of Closing Month or Address 9
2. Return Status 10
3. Short Period Return 10
 4. Final Return 10 5. Type of Federal Return Filed 10
6. Exchange of Research and Development
Tax Credit 10
7. Previous Combined Return 10
8. Combined Return 10
9. Principal Place of Business 10
10. Exempt Corporation 11 11. Annualization 11
12. Interest Add Back 11
13. Passive Investment Companies 11
Form CT-1120 Line Instructions11
Rounding Off to Whole Dollars11
Schedule A - Computation of Tax
on Net Income
Schedule B - Computation of
Minimum Tax on Capital 12
Schedule C - Computation of
Amount Payable 12
Schedule D - Computation of
Net Income 13
Schedule E - Computation of
Minimum Tax Base
Schedule F - Taxes 14
Schedule G - Additional Required Information
- 9
Paid Preparer Signature
Paid Preparer Authorization 15
2005 Form CT-1120K Instructions 15
Part I-A - Financial Institutions Tax Credit 16
Part I-B - Tax Credits With Carryback
Provisions
Part I-C - Tax Credits Without Carryback or
Carryforward Provisions 16
Part I-D - Tax Credits With Carryforward Provisions
Part I-E - Electronic Data Processing
Equipment Property Tax Credit
Part II - Tax Credits Applied to the
Corporation Business Tax 18
Part III - Tax Credits Applied to Taxes Other
Than Corporation Business Tax 19
Connecticut Tax Assistance Back Cover

Legislative Changes Affecting Connecticut Corporation Business Tax

Carrying on or Doing Business

For income years beginning on or after January 1, 2005, the definition of carrying on or doing business as set forth in Conn. Gen. Stat. §12-213(a)(20) was amended to provide that a company that participates in a trade show or shows at the Connecticut Convention Center (located in Hartford) shall not be deemed to be carrying on or doing business in this state, regardless of whether the company has employees or other staff present at the trade show, provided the company's activity at the trade show is limited to displaying goods or promoting services, no sales are made, any orders received are sent outside this state for acceptance or rejection and are filled from outside this state, and provided that such participation is not more than 14 days in the aggregate during the company's income year for federal tax purposes.

2005 Conn. Pub. Acts 260, §2

Surtax

Conn. Gen. Stat. §12-214(b) was amended to provide that a surtax of 20% of the tax on net income will apply for income years beginning on or after January 1, 2006, and prior to January 1, 2007, and a surtax of 15% will apply for income years beginning on or after January 1, 2007, and prior to January 1, 2008. The surtax does not apply to the minimum tax of \$250.

There is no surtax on the tax on net income for income years beginning on or after January 1, 2005, and prior to January 1, 2006.

2005 Conn. Pub. Acts 251, §62

Conn. Gen. Stat. §12-219 was amended to provide that a surtax of 20% on the tax on capital will apply for income years beginning on or after January 1, 2006, and prior to January 1, 2007, and a surtax of 15% will apply for income years beginning on or after January 1, 2007, and prior to January 1, 2008. The surtax does not apply to the minimum tax of \$250.

There is no surtax on the tax on capital for income years beginning on or after January 1, 2005, and prior to January 1, 2006.

2005 Conn. Pub. Acts 251, §63

Examination of Returns and Deficiency Assessments

Recent legislation made numerous changes to Conn. Gen. Stat. §12-233, the statutory provision that applies to the examination of corporation business tax returns and deficiency assessments. For income years beginning on or after January 1, 2005, subsection (a)(1) of Conn. Gen. Stat. §12-233 was amended to:

- Provide an additional 60 days to make an assessment if, within the 60-day period ending on the day on which the time prescribed in this section for mailing a notice of deficiency assessment for any income year would otherwise expire, the Commissioner receives a written document signed by the taxpayer showing that the taxpayer owes an additional amount of tax for the income year. The Commissioner then shall have up to 60 days after the day the written document is received in which to mail a notice of deficiency assessment;
- Provide that a notice of deficiency assessment may be mailed to the taxpayer at any time in the case of (A) failure to file a return, including any amended return required under Conn. Gen. Stat. §12-226, or (B) a deficiency due to fraud or intent to evade;
- Provide that, in the case of an omission from gross income of an amount in excess of 25% of the amount of gross income stated in the return, a notice of deficiency assessment may be mailed to the taxpayer at any time not later than six years after the return was filed. For purposes of this provision, there shall not be taken into account any amount that is omitted from gross income stated in the return if such amount is disclosed in the return or in a statement attached to the return, in a manner adequate to apprise the Commissioner of the nature and amount of such item;
- Provide that, in the case of a failure to disclose a **listed transaction**, as defined in the Internal Revenue Code (I.R.C.) §6707A, on the taxpayer's federal income tax return, a notice of deficiency assessment may be mailed to the taxpayer at any time not later than six years after the return required under this chapter for the same income year was filed.

New language was included in subsection (b)(1) of Conn. Gen. Stat. §12-233, which provides that for audits beginning on or after January 1, 2006, if a deficiency assessment is made for failure to disclose a **listed transaction** as described above, a penalty of 75% of the amount of the deficiency may be imposed.

Note: I.R.C. §6707A describes a **listed transaction** as a reportable transaction which is the same as, or substantially similar to, a transaction specifically identified by the Secretary of the Treasury as a tax avoidance transaction. A **reportable transaction** is any transaction with respect to which information is required to be included with a return or statement because such transaction has been determined as having a potential for tax avoidance or evasion.

2005 Conn. Pub. Acts 116, §2, as amended by 2005 Conn. Pub. Acts 260, §7

To fulfill the Connecticut disclosure requirement, any taxpayer (individual or entity) that has participated in a listed transaction must file a completed **Form CT-8886**, *Connecticut Listed Transaction Disclosure Statement*, with DRS. Form CT-8886 must be filed for each taxable year for which a taxpayer participates in a listed transaction.

Disclosure for Purposes of Tax Credit and Tax Policy Review Committee

For income years beginning on or after January 1, 2005, the tax return and tax information disclosure provision under Conn. Gen. Stat. §12-15(b), was amended to permit disclosure of returns or return information for purposes of the Tax Credit and Tax Policy Review Committee established under Conn. Gen. Stat. §12-217z, as amended by 2005 Conn. Pub. Acts 251, §64. As amended, Conn. Gen. Stat. §12-215(b) permits the Commissioner to disclose returns, which shall not include a copy of the return filed with the Commissioner, or return information for committee purposes.

2005 Conn. Pub. Acts 251, §65, as amended by 2005 Conn. Pub. Acts 3, §§5 and 36, (June Spec. Sess.)

Legislative Changes Affecting Connecticut Corporation Business Tax Credits

Detailed information about Connecticut business tax credits is available in **Informational Publication 2004(20)**, *Guide to Connecticut Business Tax Credits*.

Urban and Industrial Site Reinvestment Tax Credit

For income years beginning on or after January 1, 2005, Conn. Gen. Stat §32-9t(j) was amended to provide that the urban and industrial site reinvestment tax credit may be claimed by a taxpayer who has made an investment directly only if the investment in an eligible project has a total asset value, either alone or in conjunction with other taxpayer investments in an eligible project of not less than \$5 million (reduced from \$20 million) and to allow the tax credit for an investment in an eligible project for the preservation of an historic facility and redevelopment of the facility for mixed uses that includes at least four housing units, provided that the eligible project has a total asset value of not less than \$2 million.

2005 Conn. Pub. Acts 276, §3

Conn. Gen. Stat. §32-9t(n) also was amended to provide that any taxpayer allowed a credit under this section may assign such credit to another taxpayer or taxpayers. This

amendment allows partial assignment of the tax credits but continues to provide that the assignee or assignees may only claim such credit with respect to a taxable year for which the assigning taxpayer would have been eligible to claim such credit and such other taxpayer or taxpayers may not further assign such credit.

2005 Conn. Pub. Acts 276, §3

Tax Credit and Tax Policy Review Committee

Conn. Gen. Stat. §12-217z was amended to establish a committee to review business tax credits and tax policy. The committee is responsible for studying all the existing tax credits, evaluating changes or modifications made to the corporation business tax and considering further changes in policy regarding the taxation of business. 2005 Conn. Pub. Acts 251, §64

General Information

How to Get Help

DRS is ready to help you and offers several resources where you can get answers to Connecticut tax questions. Visit the DRS Web site at **www.ct.gov/DRS** or for personal assistance see the back cover of this booklet for a list of DRS walk-in offices and telephone numbers. DRS offices are open Monday through Friday, 8:00 a.m. to 5:00 p.m. If you visit, be sure to bring your **completed** federal Form 1120, U.S. Corporation Income Tax Return.

Personal telephone assistance is available Monday through Friday, 8:30 a.m. to 4:30 p.m. Extended hours are offered during the filing season. Automated information may answer your questions anytime. Call CONN-TAX, the DRS information line or visit the DRS Web site for details.

How to Get Additional Forms and Publications

Download and print Connecticut tax forms and publications anytime from the DRS Web site at **www.ct.gov/DRS** Forms are also available during regular business hours at any of the DRS walk-in offices and the other sources listed on the back cover of this booklet. You may also download the 2005 Connecticut Package X from the DRS Web site.

Who Must File Form CT-1120

Form CT-1120, *Corporation Business Tax Return*, must be filed by every corporation (or association taxable as a corporation) that carries on business or has the right to carry on business in Connecticut. Any corporation dissolved or withdrawn from Connecticut is subject to the corporation business tax up to the date of dissolution or withdrawal.

Corporations electing to file a combined return must also complete Form CT-1120CR, Combined Corporation Business Tax Return.

Who is Exempt From Corporation Business Tax

The following companies **are exempt from filing** Form CT-1120:

- Insurance companies incorporated under the laws of any other state or foreign government, and domestic insurance companies;
- Companies exempt by the federal corporation net income tax law;
- A domestic international sales corporation (DISC) which has made a valid election for federal income tax purposes to be treated as a DISC;

- Companies subject to gross earnings taxes or whose properties in Connecticut are operated by railroad companies subject to gross earnings taxes under Chapter 210 of the Connecticut General Statutes;
- Cooperative housing corporations, as defined for federal income tax purposes;
- Corporate limited partners in one or more investment partnerships that are otherwise not doing business in Connecticut; and
- Non-United States corporations whose sole activity in Connecticut is trading in stocks, securities, or commodities for their own account.

The following companies, organizations, or associations **are exempt** from payment of Connecticut corporation business tax **but must register and file** Form CT-1120 to claim the exemption:

- A homeowner's association that has elected to be treated as such for federal income tax purposes (a copy of federal Form 1120H **must** be attached to its Form CT-1120);
- Certain political organizations or associations exempt from federal income taxes under I.R.C. §527 (a copy of federal Form 1120 POL **must** be attached to its Form CT-1120);
- Financial service companies whose corporate headquarters are located in the export zone in the City of Hartford, Connecticut, and who are conducting all of their business outside the United States; and
- Passive investment companies (PICs), as defined under Conn. Gen. Stat. §12-213(a)(27), **must** file **Form CT-1120 PIC**, *Information Return for Passive Investment Companies*, in place of Form CT-1120.

Accounting Period and Method of Accounting

A corporation must use the same accounting period and method of accounting for Connecticut tax purposes as it does for federal tax purposes. If a corporation's accounting period or method of accounting is changed for federal tax purposes, the same change must be made for Connecticut tax purposes.

When to File Form CT-1120

Every corporation must file a return on or before the first day of the month following the due date of the company's corresponding federal income tax return for the income year (April 1 for calendar year taxpayers). In the case of any company that is not required to file a federal income tax return for the income year, the Connecticut corporation business tax return is due on or before the first day of the fourth month following the end of the income year. If the due date falls on a Saturday, Sunday, or legal holiday, the next business day is the due date. The return will meet the timely filed and timely payment rules if the U.S. Postal Service cancellation date, or the date recorded or marked by a designated private delivery service (PDS) using a designated type of service, is on or before the due date. Not all services provided by these designated PDSs qualify.

The following are the designated PDSs and designated types of service at the time of publication:

DHL Express • DHL Same D • DHL Next D • DHL Next D • DHL Next D • DHL Next D • DHL 2nd Da	Day Service ay 10:30 a.m. ay 12:00 p.m. ay 3:00 p.m.
Federal Express (FedEx) • FedEx Priority Overnight • FedEx Standard Overnight • FedEx 2Day • FedEx International Priority • FedEx International First	United Parcel Service (UPS) UPS Next Day Air UPS Next Day Air Saver UPS 2nd Day Air UPS 2nd Day Air A.M. UPS Worldwide Express Plus UPS Worldwide Express

This list is subject to change. See **Policy Statement 2005(4)**, *Designated Private Delivery Services and Designated Types of Service*.

If Form CT-1120 is filed late, see *Interest and Penalties* to determine if interest and penalty should be reported with this return.

Extension Request

To get an extension of time to file the annual return, the corporation must file **Form CT-1120 EXT**, *Application for Extension of Time to File Corporation Business Tax Return*, not later than the first day of the month following the due date of the company's corresponding federal income tax return for the income year (April 1 for calendar year taxpayers). In the case of any company not required to file a federal income tax return for the income tax return for the income year, the extension request must be filed on or before the first day of the fourth month following the end of the income year. Payment of the total tax due must be included with the request. The timely filing of Form CT-1120 EXT will automatically extend the due date for six months.

Form CT-1120 EXT extends only the time to file the tax return; it does not extend the time to pay the corporation business tax. Interest on any tax not paid by the original due date is computed at 1% (.01) per month or fraction of a month.

Where to File

Make check or money order payable to the Commissioner of Revenue Services and paper clip the

check or money order to the front of the return. Do not staple. DRS may submit your check to your bank electronically.

Use the pre-addressed envelope enclosed with your return or mail to:

Department of Revenue Services PO Box 2974 Hartford CT 06104-2974

Amended Returns

Any corporation that fails to include items of income or deduction or makes any other error on a return must file an amended return using **Form CT-1120X**, *Amended Corporation Business Tax Return*. A copy of federal Form 1120X, Amended U.S. Corporation Income Tax Return, must be attached to substantiate any changes to federal net income.

Internal Revenue Service Changes

Corrections to taxable income by the Internal Revenue Service (IRS) must be reported to the Commissioner of Revenue Services within 90 days after receipt of the final notice of correction from the IRS. All federal adjustments must be reported using Form CT-1120X. An extension request for reporting federal audit changes may be submitted in writing to the Commissioner of Revenue Services stating the reason additional time is required.

Estimated Tax Payments

Every corporation carrying on or having the right to carry on business in Connecticut whose estimated current year tax exceeds \$1,000 must pay estimated tax payments in four installments. See General Instructions on **Forms CT-1120 ESA, ESB, ESC,** and **ESD**, *Estimated Corporation Business Tax.* DRS mails four preprinted estimated tax payment coupons with instructions to corporations that paid estimated tax or had a Connecticut corporation tax liability exceeding \$1,000 in the prior taxable year. If a corporation is not required to pay its estimated tax electronically, using these preprinted forms will ensure accuracy and timeliness in processing the corporation's estimated tax payments. These forms are also available on the DRS Web site.

The required annual payment is the lesser of:

- 90% of the tax shown on the return for the income year, or, if no return is filed, 90% of the tax for such year; or
- 100% of the tax shown on the return for the previous income year without regard to any credit, if the previous income year was an income year of 12 months and if the company filed a return for the previous income year showing a liability for tax.

Estimated tax due dates (for calendar year filers):

30% of prior year tax 27% of current year tax (include	
21% of current year tax (metal 2nd Installment - June 15, 2006	
70% of prior year tax 63% of current year tax (include	
3rd Installment - September 15, 2	006
80% of prior year tax 72% of current year tax (inclue	
4th Installment - December 15, 20	006
100% of prior year tax 90% of current year tax (include	

If the due date falls on a Saturday, Sunday, or legal holiday, the next business day is the due date.

Electronic Payment of Estimated Corporation Business Tax

Corporations can use *Fast-File* to electronically file Forms CT-1120 ESA, ESB, ESC, and ESD, and pay the tax due. *Fast-File* is a quick, easy, and secure way to fulfill Connecticut tax responsibilities without paper or postage. Visit the DRS Web site at **www.ct.gov/DRS** and click on *File/Register Online*.

DRS recommends using *Fast-File* to electronically file, however, a corporation that does not otherwise choose to use *Fast-File*, must use the preprinted coupons received from DRS. A corporation that does not receive preprinted estimated coupons should use the estimated coupons available on the DRS Web site.

DRS requires those taxpayers who paid tax in excess of \$10,000 the prior year to pay the current year liability electronically. For more information on making electronic payments, see **Informational Publication 2005(30)**, *Paying Connecticut Taxes by Electronic Funds Transfer*.

Interest and Penalties

Interest is computed at 1% (.01) per month or fraction of a month on the underpayment of tax from the original due date of the return through the date of payment. Interest due on the underpayment of estimated tax is computed using **Form CT-1120I**, *Computation of Interest Due on Underpayment of Estimated Tax.* Interest on underpayment or late payment of tax **cannot** be waived.

Penalty for Late Payment or Late Filing

The penalty for late payment or underpayment of corporation business tax is 10% (.10) of the tax due or

\$50, whichever is greater. If a request for a filing extension has been granted, a corporation may avoid a penalty for failure to pay the full amount due by the original due date if it:

- Pays at least 90% (.90) of the tax shown to be due on the return on or before the original due date of the return; **and**
- Pays the balance due with the filing of Form CT-1120, on or before the extended due date.

If no tax is due, DRS may impose a \$50 penalty for the late filing of any return or report required by law to be filed.

Penalty for Willful Failure to File or Pay

Anyone who willfully fails to pay the tax or file a return will be fined up to \$1,000 or imprisoned up to one year, or both, in addition to any other penalty.

Penalty for Willful Filing of a Fraudulent or Materially False Return

If you willfully file a tax return you know to be fraudulent or false in any material matter, you may be fined up to \$5,000 or imprisoned from one to five years, or both.

Penalty for Failure to Disclose Listed Transaction

For audits of corporation business tax returns beginning on or after January 1, 2006, a penalty of 75% of the amount of the deficiency may be imposed when it appears that any part of the deficiency is due to failure to disclose a listed transaction, as defined in I.R.C. §6707A.

Waiver of Penalty

A corporation may be able to have its penalty waived if the failure to file or pay tax on time was due to a reasonable cause and was not intentional or due to neglect. Interest cannot be waived. Before a penalty waiver can be granted, all tax and interest must be paid. All requests must include:

- A clear and complete written explanation;
- The corporation name, Connecticut Tax Registration Number, and Federal Employer Identification Number (if applicable);
- The name of the original form filed or billing notice received;
- The taxable filing period; and
- Documentation supporting your explanation.

Attach the request to the **front** of the tax return or mail separately to:

Department of Revenue Services Penalty Waiver Unit PO Box 5089 Hartford CT 06102-5089

Status Letter Requests

Requests for status letters must be submitted in writing on the business's letterhead and must include:

- Name and address of the business;
- Connecticut Tax Registration Number;
- Tax types for which the tax status is being requested;
- A statement that clearly explains the reason for the status letter request;
- The mailing address for the status letter if it is different from the address of the business;
- The original signature and title of the authorized representative making the request; **and**
- A properly executed **Form LGL-001**, *Power of Attorney*, signed by an authorized representative of the business if the status letter is requested by anyone other than an authorized representative of the business.

Mail your status letter request to:

Department of Revenue Services Collection & Enforcement Division-Lien Unit Request for Status Letter 25 Sigourney Street Hartford CT 06106-5032 DRS accepts hand-delivered status letter requests from businesses. However, DRS does not accept status letter requests made by e-mail, fax, or telephone. See **Informational Publication 2004(9)**, *Status Letters*.

Recordkeeping

Keep a copy of the tax return, worksheets, and records of all items appearing on the return until the statute of limitations expires for that return. Usually, this is three years from the date the return was due or filed, whichever is later. However, if the corporation reports a net operating loss or credit carryforward or carryback, the statute of limitations may expire later.

Copies of Returns

A corporation may request a copy of a previously filed tax return from DRS by completing **Form LGL-002**, *Request for Disclosure of Tax Return or Tax Return Information*. In general, the copy will be received in three weeks.

Form CT-1120 General Instructions

Attach to Form CT-1120, a completed copy of the corporation's federal income tax return, including all schedules and attachments as filed with the IRS.

Required Information

Enter the beginning and ending dates of the corporation's income year regardless of whether the corporation is a calendar year or fiscal year filer. Also, enter the corporation's Connecticut Tax Registration Number; Federal Employer Identification Number (FEIN); total assets (from the corporation's federal Form 1120, U.S. Corporation Income Tax Return, Schedule L, Line 15, Column (d)); gross receipts (net of returns and allowances from federal Form 1120, Line 1c); and North American Industry Classification System (NAICS) code for principal business activity, in the spaces provided at the top of Form CT-1120.

NAICS Code for Principal Business Activity

Enter the appropriate business activity code as indicated on **Form CT-NAICS**, *NAICS Codes for Principal Business Activity for Connecticut Tax Purposes*. Form CT-NAICS is available on the DRS Web site. General information concerning the classification of principal business activity under NAICS can also be found at www.census.gov.

Name and Address

Print in Blue or Black ink, or type the information requested in the space provided at the top of Form CT-1120. Be sure to enter the corporation's Connecticut Tax Registration Number and FEIN.

Check and Complete all Applicable Boxes

1. Change of Closing Month or Address

Indicate any change to the end of the corporation's filing period by checking off the proper box and attaching an explanation of the change.

To make any changes to the corporation's preprinted address, draw a line through the incorrect information and clearly print the new information, check the *Change* of Address box, and file **Form CT-8822C**, *Corporation Business Tax Change of Address* (available on the DRS Web site). If the *Change of* Address box is checked, a completed Form CT-8822C **must** be attached to Form CT-1120.

2. Return Status

Check the corresponding box to indicate the type of return being filed.

If this is the first time the corporation is filing Form CT-1120, check the *Initial Return* box.

If the corporation is filing a final return, check the *Final Return* box and complete Line 4, below.

If the corporation is filing a short period return, check the *Short Period Return* box and complete Line 3, below.

3. Short Period Return

Check the corresponding box to indicate whether the reason for a short period return is due to merger, acquisition, or change of filing status.

4. Final Return

Check the corresponding box providing the reason for the final return:

Dissolution

To properly dissolve a domestic corporation you must file a Certificate of Dissolution with the Connecticut Office of the Secretary of the State. A dissolved corporation **must** file a return for the period up to the date of legal dissolution or the date of the final liquidation of assets, whichever is later.

Any dissolved corporation that continues to conduct business **must** file Form CT-1120 and pay any taxes due. If a corporation has been dissolved by forfeiture and wishes to be reinstated, it must submit a written request for a tax clearance to:

Department of Revenue Services Corporation Office Audit Unit 25 Sigourney Street Hartford CT 06106-5032

The tax clearance and certificate of reinstatement must be filed with the Connecticut Office of the Secretary of the State.

Withdrawal From State

A foreign corporation that wishes to withdraw from Connecticut must file a written application for withdrawal with the Connecticut Office of the Secretary of the State. Any corporation that has withdrawn must file Connecticut Form CT-1120 up to the date of withdrawal and pay any taxes due.

Mergers and Reorganizations

A corporation that has merged must file a written application with the Connecticut Office of the Secretary of the State. Any corporation that has merged must file Form CT-1120 covering the period up to the date of merger and pay any tax due.

For further information about withdrawal from the State, mergers and reorganizations, or dissolutions, contact the

Connecticut Office of the Secretary of the State at 860-509-6000.

Any corporation that is reorganized must submit the details concerning the reorganization in writing and disclose the survivor's Connecticut Tax Registration Number. Mail to:

Department of Revenue Services PO Box 2937 Hartford CT 06104-2937

5. Type of Federal Return Filed

Check the appropriate box for the type of federal return filed. If the Consolidated Basis box is checked, you must enter the parent company's name and FEIN.

An S corporation should file **Form CT-1065/CT-1120 SI**, *Connecticut Composite Income Tax Return*, and **Form OP-424**, *Business Entity Tax Return*. A Limited Liability Company (LLC) should file Form CT-1120 only if the company elects to be taxed as a corporation for federal income tax purposes.

6. Exchange of Research and Development Tax Credit

Check this box if the corporation is exchanging Research and Development tax credits available under Conn. Gen. Stat. §§12-217j or 12-217n, for a credit refund equal to 65% of the value of the credit, subject to certain limitations. Attach Form CT-1120RC, *Research and Experimental Expenditures Credit*, or Form CT-1120 RDC, *Research and Development Credit*, and Form CT-1120 XCH, *Application for Exchange of Research and Development or Research and Experimental Expenditures Tax Credits by a Qualified Small Business*.

7. Previous Combined Return

If the corporation was included in Connecticut Form CT-1120CR, Combined Corporation Business Tax Return, for the previous year and is filing a separate return this year, or if this is the first year the corporation is electing combined status, check the corresponding box and attach Form CT-1120CC, Combined Return Consent, or Form CT-1120CC-R, Revocation of Election and Consent to File Combined Corporation Business Tax Return.

8. Combined Return

Check the corresponding box if the corporation is included in Form CT-1120CR.

9. Principal Place of Business

If the principal place of business is located outside Connecticut, enter the name of the state where it is located.

Enter the state in which the corporation filed its Articles of Incorporation and the date of organization. If

incorporated outside of Connecticut, enter the date qualified to do business in Connecticut. A corporation must enter the date it began business operations in Connecticut.

10. Exempt Corporation

If the corporation is exempt from Connecticut corporation business tax, check this box and attach an explanation of the exemption. The explanation must include the statutory cite for the exemption. See *Who Must File Form CT-1120*.

11. Annualization

Check the corresponding box if the corporation is annualizing its income.

Complete **Form CT-1120I**, *Computation of Interest Due on Underpayment of Estimated Tax,* and attach it to Form CT-1120.

See **Informational Publication 2005(14)**, *Guide to Calculating Annualized Estimated Corporation Business Tax Installments and Worksheet CT-1120AE*.

12. Interest Add Back

Check the corresponding box if the corporation deducted interest expenses or intangible expenses that it paid to a related member. Complete **Form CT-1120AB**, *Add Back and Exceptions to Add Back of Interest and Intangible Expenses*, and attach it to Form CT-1120.

13. Passive Investment Companies

Check the corresponding box if this corporation is filing **Form CT-1120 PIC**, *Information Return for Passive Investment Companies*. If this box is checked, Form CT-1120 PIC must be attached. Passive investment companies are exempt from the corporation business tax, but must file Form CT-1120 PIC.

Form CT-1120 Line Instructions

Rounding Off to Whole Dollars

You must round off cents to the nearest whole dollar on your return and schedules. Round down to the next lowest dollar all amounts that include 1 through 49 cents. Round up to the next highest dollar all amounts that include 50 through 99 cents.

However, if you need to add two or more amounts to compute the amount to enter on a line, include cents and round off **only** the total.

Example: Add two amounts (\$1.29 + \$3.21) to compute the total (\$4.50) to enter on a line. \$4.50 is rounded to \$5.00 and entered on the line.

If you do not round, DRS will disregard the cents.

Schedule A - Computation of Tax on Net Income

A corporation entitled to apportion its income must complete either **Form CT-1120A**, *Corporation Business Tax Return Apportionment Computation*, or one of the special apportionment forms listed below:

- Air carriers use Form CT-1120A-A, Corporation Business Tax Return Apportionment Computation – Air Carriers.
- Motor bus companies and motor carriers engaged in multistate business use Form CT-1120A-BMC, Corporation Business Tax Return Apportionment Computation Motor Bus and Motor Carrier Companies.

- Financial service companies use Form CT-1120A-FS, Corporation Business Tax Return Apportionment Computation of Income From Financial Service Company Activities.
- Manufacturers use Form CT-1120A-MFG, Corporation Business Tax Return Apportionment Computation – Manufacturing Companies.
- Broadcasters and production entities use Form CT-1120A-BPE, Corporation Business Tax Return Apportionment Computation Broadcasters and Production Entities.
- Corporations that receive income from rendering securities brokerage services use Form CT-1120A-SBC, Corporation Business Tax Return Apportionment Computation Securities Brokerage Services.
- Corporations that derive income from credit card activities use Form CT-1120A-CCA, Corporation Business Tax Return Apportionment Computation of Income From Credit Card Activities.
- If a corporation is a limited partner in one or more limited partnerships (other than an investment partnership) and is not otherwise carrying on or doing business in Connecticut, the partnership may elect for any income year to apportion its net income inside and outside the state as provided under the corporation business tax. Use Form CT-1120A-LP, *Corporation Business Tax Return Apportionment of Limited Partnership Interests.*

Line 1 - Enter the net income from *Schedule D*, Line 18.

Line 2 - Enter the appropriate apportionment fraction from Form CT-1120A, *Schedule Q*, Line 2; *Schedule R*, Line 6, Column C; or from the appropriate forms previously referenced. The fraction must be expressed as a decimal and carried to six places.

Line 3 - Enter the amount from Line 1 multiplied by Line 2, or enter the amount from Line 1, if not entitled to apportion.

Line 4 - Enter the amount of any unused losses from **Form CT-1120 ATT**, *Corporation Business Tax Return Attachment, Schedule H*, Line 6, Column A, attributable to Connecticut business operations as reported in years ending December 31, 2000, and thereafter.

Net operating losses incurred for income years beginning on or after January 1, 2000, may be carried forward for 20 successive income years. Losses may not be carried back. The loss entered here is limited to the loss attributed to Connecticut according to the method of apportionment prescribed in Conn. Gen. Stat. §12-218. See Form CT-1120CR instructions for information about using carryforward losses on a combined return.

Line 5 - Subtract Line 4 from Line 3 and enter the result on Line 5.

Line 6 - Multiply Line 5 by 7.5% (.075) and enter the result on Line 6.

Schedule B - Computation of Minimum Tax on Capital

Use *Schedule B* to compute the minimum tax on the capital of a corporation. The minimum tax on capital does not apply to real estate investment trusts, regulated investment companies, or interlocal risk management agencies formed under Chapter 113a of the Connecticut General Statutes. For each financial service company, the minimum tax on capital is \$250.

Line 1 - Enter the amount shown on *Schedule E*, Line 6, Column C.

Line 2 - Corporations, other than air carriers, enter the apportionment fraction from Form CT-1120A, *Schedule S*, Line 3, Column C. The fraction must be expressed as a decimal and carried to six places.

Line 3 - Enter the amount from Line 1 multiplied by Line 2, or enter the amount from Line 1, if not entitled to apportion.

Line 4 - Enter the number of months the corporation carried on business or had the right to carry on business in Connecticut, whichever is greater. A fractional part of a month is counted as a full month.

Line 5 - Multiply Line 3 by Line 4. Divide the result by 12 and enter the amount on Line 5.

Line 6 - Multiply Line 5 by 0.31% (.0031) and enter the result on Line 6. The maximum tax for *Schedule B* is \$1,000,000.

Schedule C - Computation of Amount Payable

Line 1(a) - Enter the amount from *Schedule A*, Line 6; *Schedule B*, Line 6; or \$250, whichever is greater.

Line 1(b) - For Future Use.

Line 1(c) - If a corporation has received a notice from Connecticut Housing Finance Authority (CHFA) indicating that 60% or more of a revolving loan fund has not been properly loaned on or before the date three years after the date a revolving loan fund was established by such corporation, the credit amount specified in the notice must be recaptured. This amount should be reported on the first Form CT-1120 to be filed on or after the date of notice.

If the fixed capital on account of which a corporation claimed a tax credit is not held and used in Connecticut in the ordinary course of the corporation's trade or business in Connecticut for three full years following its acquisition, the corporation is required to recapture 100% of the amount of the credit allowed on the corporation business tax return required to be filed for the income year immediately following the income year during which the three-year period expires.

If the fixed capital on account of which a corporation claimed the credit is not held and used in Connecticut in the ordinary course of the corporation's trade or business in Connecticut for five full years following its acquisition, the corporation will be required to recapture 50% of the amount of the credit allowed on its corporation business tax return required to be filed for the income year immediately following the income year during which the five-year period expires.

Line 1 - Add Line 1(a) and Line 1(c) and enter the total on Line 1. If no tax credits are being claimed, also enter this amount on Line 6.

Line 2 - Multiply Line 1 by 30% (.30) and enter the result on Line 2.

Line 3 - Enter the greater of the amount on Line 2 or \$250.

Line 4 - Subtract Line 3 from Line 1 and enter the result on Line 4.

Line 5 - Enter the total tax credits applied from Form CT-1120K, *Business Tax Credit Summary*, Part II, Line 11. Do not exceed the amount on Line 4.

Line 6 - Subtract Line 5 from Line 1 and enter the result on Line 6.

Line 7 - Enter on Lines 7(a), 7(b), and 7(c), all prepayments made. Enter the total on Line 7.

Line 8 - Subtract Line 7 from Line 6 and enter the result on Line 8.

Line 9(a) - Enter penalty if applicable. See *Interest and Penalties*.

Line 9(b) - Enter interest due on tax not paid by the original due date. See *Interest and Penalties*.

Line 9(c) - Enter interest due on underpayment of estimated tax. Complete and attach Form CT-1120I.

Line 9 - Add Lines 9(a), 9(b), and 9(c) and enter the total on Line 9.

Line 10(a) - Enter the amount of overpayment to be credited to 2006 estimated tax.

Overpayment of tax liability for a preceding income year is credited against the current estimated tax liability as of the receipt date of a completed tax return and **not** a tentative tax return. An overpayment cannot be determined to exist until a completed return is filed. Overpayments will be treated as estimated tax paid on March 15, if the tax return is filed by March 15. **Your request to apply an overpayment to the following tax year is irrevocable.**

Line 10(b) - Enter the amount of overpayment to be refunded.

Line 10 - Add Line 10(a) and Line 10(b) and enter the total on Line 10.

Line 11 - Balance Due - Add Line 8 and Line 9. Enter the total on Line 11.

Schedule D - Computation of Net Income

Line 1 - Enter your federal taxable income (loss) before net operating loss and special deductions as filed on your federal return.

Line 2 - Enter all interest income exempt from federal taxation.

Line 3 - Enter the amount from *Schedule F*, Line 8 (total unallowable deduction for corporation business tax).

Line 4 - Enter the amount of interest expenses paid to a related member as reported on Form CT-1120AB, Part I A, Line 1.

Line 5 - Enter the amount of intangible expenses paid to a related member as reported on Form CT-1120AB, Part I B, Line 1.

Line 6 - Enter the amount of the federal bonus depreciation allowed under I.R.C. §168(k) and claimed on federal Form 4562, Depreciation and Amortization.

Line 7 - Add Lines 1 through 6 and enter the total on Line 7.

Line 8 - Enter the dividend deduction calculated on Form CT-1120 ATT, *Schedule I*, Line 4.

Line 9 - Enter the amount of any available capital loss carryover not deducted in computing federal capital gain. This amount is limited to the amount of the capital gain reported on the federal return as described in Conn. Gen. Stat. §12-217.

Line 10 - Enter the value of any capital gain realized from the sale of any land, or interest in land, to the state, any political subdivision of the state, or to any nonprofit land conservation organization where such land is to be permanently preserved as protected open space or to a water company (as defined in Conn. Gen. Stat. §25-32a), where such land is to be permanently preserved as protected open space or as Class I or Class II water company land.

Line 11 - Enter the federal bonus depreciation recovery amount from Form CT-1120 ATT, *Schedule J*, Line 7.

Line 12 - Enter the amount of exceptions to interest add back as reported on Form CT-1120AB, Part II A, Line 1.

Line 13 - Enter the amount of exceptions to interest add back as reported on Form CT-1120AB, Part II A, Line 2.

Line 14 - Enter the amount of exceptions to interest add back as reported on Form CT-1120AB, Part II A, Line 3.

Line 15 - Enter the amount of exceptions to the add back of intangible expenses paid to a related member as reported on Form CT-1120AB, Part II B, Line 1.

Line 16 - Enter the amount received from a related member attributable to intangible expenses and costs or to interest expenses and costs, provided such income was:

- Included on *Schedule D*, Line 1 of this return;
- Received from a related member who filed a Connecticut corporation business tax return for the same income year; and
- Required to be added back by the related member under Conn. Gen. Stat. §§12-218c or 12-218d.

Line 17 - Add Lines 8 through 16 and enter the total on Line 17.

Line 18 - Subtract Line 17 from Line 7. Enter the result here and on *Schedule A*, Line 1.

Schedule E - Computation of Minimum Tax Base

Line 1 - Enter the beginning (Column A) and ending (Column B) values of the issued and outstanding capital stock including treasury stock at par or face value, fractional shares, scrip certificates, and payments on subscriptions. (See federal Form 1120, Schedule L, Line 22a and Line 22b.) **Line 2** - Enter the beginning (Column A) and ending (Column B) values of paid-in or capital surplus, including retained earnings. Any deficit must be reported as a negative number. (See federal Form 1120, Schedule L, Lines 23, 24, and 25.)

Line 3 - Enter the beginning (Column A) and ending (Column B) values of all surplus reserves (including deferred taxes). Attach a schedule of all surplus reserves to support the amounts shown on Line 3.

A *reserve* is an amount set aside or deducted from current or retained earnings for meeting future liabilities.

Line 4 - Add Lines 1, 2, and 3 in both Column A and Column B. Enter in Column C the average of Column A and Column B.

Line 5 - Enter the total holdings of stock in Column A and Column B. Enter the average of Column A and Column B on Line 5, Column C.

Attach a schedule that lists the beginning and ending book values of total holdings of stock of private corporations, including treasury stock. The total book value of shares must equal the amount claimed as a deduction on *Schedule E*, Line 5. The book value of stock does not include the value of other assets acquired and held in connection with or incidental to the ownership of such stock.

Private corporations means all non-governmental corporations, whether closely or publicly held.

Line 6 - Subtract Line 5, Column C, from Line 4, Column C. Enter the result here and on Form CT-1120, *Schedule B*, Line 1.

Schedule F - Taxes

Conn. Gen. Stat. §12-217 disallows any deduction for the Connecticut corporation business tax and any deduction for taxes imposed on or measured by income or profits by any state, political subdivision, or the District of Columbia.

Line 1 - Enter in Column A all payroll taxes deducted in arriving at federal taxable income.

Line 2 - Enter in Column A all real property taxes deducted in arriving at federal taxable income.

Line 3 - Enter in Column A all personal property taxes deducted in arriving at federal taxable income.

Line 4 - Enter in Column A all sales and use taxes deducted in arriving at federal taxable income.

Line 5 - Enter in Column A any other taxes not based on income or profits deducted in arriving at federal taxable income.

Line 6 - Enter in Column B the amount of Connecticut corporation business tax deducted in arriving at federal taxable income.

Line 7 - Enter in Column B any corporate tax imposed on or measured by income or profits by any state (other than Connecticut) or political subdivision, or the District of Columbia, deducted in the computation of federal taxable income.

Line 8 - Add the amounts on Line 6 and Line 7 in Column B and enter the total on Line 8. Enter also on *Schedule D*, Line 3.

Schedule G - Additional Required Information

Attach a schedule of corporate officers' names, complete home addresses, and corporate titles.

Line 1 - Enter the Connecticut towns in which the corporation owns or leases (as lessee) real or tangible personal property or performed any services.

Line 2(a) - If the corporation transferred a controlling interest in an entity where the entity owns, directly or indirectly, an interest in Connecticut real property, the corporation (the transferor) may be subject to the controlling interest transfer tax. Enter the name and FEIN of the entity in which a controlling interest was transferred. The transferor is required to file Form AU-330, Controlling Interest Transfer Taxes. (Conn. Gen. Stat. §12-638b)

Line 2(b) - If this corporation owned Connecticut real property and was the entity in which a direct or indirect controlling interest was transferred, enter the name and FEIN of the transferor. The transferor may be subject to the controlling interest transfer tax.

The entity in which a direct or indirect controlling interest was transferred is required to file **Form AU-331**, *Controlling Interest Transfer Taxes Informational Return.*

Line 3 - If any other corporation owns a majority of the voting stock of this corporation, enter the name and FEIN of the corporation.

Line 4 - Enter the last taxable year this corporation was audited by the IRS. Corrections to taxable income by the IRS must be reported within 90 days after receipt of the final notice of correction from the IRS.

All federal adjustments must be reported using Form CT-1120X.

Signature

The return must be signed by a duly authorized officer.

Paid Preparer Signature

Anyone who is paid to prepare the return must sign and date it. Paid preparers must also enter their Social Security Number or Preparer Tax Identification Number (PTIN), their firm's FEIN, and their firm's address and telephone number in the spaces provided.

Paid Preparer Authorization

If the corporation wants to authorize DRS to contact the paid preparer who signed the 2005 tax return to discuss it, check the **Yes** box in the signature area of the return. This authorization applies only to the individual whose signature appears in the *Paid Preparer's Signature* section of the return. It does not apply to the firm, if any, shown in that section.

If the **Yes** box is checked, the corporation is authorizing DRS to call the paid preparer to answer any questions that may arise during the processing of the 2005 corporation business tax return. The corporation is also authorizing the paid preparer to:

- Give DRS any information that is missing from the return;
- Call DRS for information about the processing of the corporation's return or the status of the corporation's refund or payment; **and**
- Respond to certain DRS notices that the corporation may have shared with the preparer regarding math errors, offsets, and return preparation. The notices will not be sent to the preparer.

The corporation is **not** authorizing the paid preparer to receive any refund check, bind the corporation to anything (including additional tax liability), or otherwise represent the corporation before DRS. The authorization cannot be revoked. However, the authorization will automatically end no later than the due date (without regard to extensions) for filing the 2006 Connecticut Corporation Business Tax Return. This is on or before the first day of the month following the due date of the corporation's corresponding federal income tax return for the income year (April 1 for calendar year filers).

2005 Form CT-1120K Instructions

Form CT-1120K, Business Tax Credit Summary, must be attached to Form CT-1120, Corporation Business Tax Return, or the applicable tax form whenever tax credits from the current income year are being claimed or carryforward credit balances exist from a prior year. Additional information about Connecticut tax credits is available in Informational Publication 2004(20), Guide to Connecticut Business Tax Credits.

Corporation business tax credits must be applied in a specific order, where a corporation is eligible to claim more than one tax credit. In no event, however, shall any credit be claimed more than once. The order is as follows:

- 1. The Financial Institutions Credit must be applied before any other credits.
- 2. Any credit that may be carried back to a preceding income year must be applied after the Financial Institutions Credit, but before any other credits. Any credit carryback that will expire first must be claimed before any credit carryback that will expire later. If the credit carrybacks will expire at the same time, credits must be taken in the order in which the corporation may receive the maximum benefit.
- 3. Any credit that may not be carried back to a preceding income year and that may not be carried forward to a succeeding income year must be claimed next, in the order in which the corporation may receive the maximum benefit.
- 4. Any credit that may be carried forward to a succeeding income year must be claimed next. Any credit carryforward that will expire first must be claimed before any credit carryforward that will expire later. If the credit carryforwards will expire at the same time, credits must be taken in the order in

which the corporation may receive the maximum benefit.

5. The Electronic Data Processing Equipment Property Tax Credit must be applied last, after all other credits have been applied.

Conn. Gen. Stat. §12-217aa

Limits on Credits: The amount of tax credits otherwise allowable against the corporation business tax for any income year shall not exceed 70% (.70) of the amount of tax due prior to the application of the tax credit. *Conn. Gen. Stat.* §12-217zz

No tax credit can be applied against the minimum tax of \$250. Conn. Gen. Stat. \$12-219

Form CT-1120K must be attached to the tax returns covered under the Connecticut General Statutes chapters referenced below, when tax credits from the current income year are being claimed or when carryforward credit balances exist from the prior year:

- Corporation business tax under Chapter 208;
- Domestic and foreign insurance premiums tax under Chapter 207;
- Health care centers tax under Chapter 207;
- Hospital and medical services tax under Chapter 207;
- Unrelated business income tax under Chapter 208a;
- Air carrier tax under Chapter 209;
- Railroad companies tax under Chapter 210;
- Express, telegraph or cable and community antenna television system companies tax under Chapter 211;
- Utility companies tax under Chapter 212; or
- Public service companies tax under Chapter 212a.

If the taxpayer is claiming a tax credit against more than one tax type, a duplicate Form CT-1120K and applicable tax credit forms must be attached to each tax return for which a tax credit is being claimed.

All applicable tax credit forms, schedules, and any letters of approval or eligibility received from the agency administering the tax credit, must be attached to and made part of this tax return.

Any credit balance that remains after applying the credits to the current year's tax may be carried forward or carried back as provided in the Connecticut General Statutes, if the credit has not expired.

Part I-A — Financial Institutions Tax Credit

Line 1 - Enter the credit for financial institutions constructing new facilities in Connecticut. Attach the initial Certificate of Eligibility issued by DECD. Enter in Part I-A, Column A the credit earned in 2005. Enter in Part I-A, Column B the amount actually applied to the corporation business tax. The total of Column B cannot exceed the amount from Part II, Line 1.

Part I-B — Tax Credits With Carryback Provisions

Enter in Part I-B, Lines 2 through 4, Column A all of the credits earned in 2005 that have a carryback provision. The credits indicated here are applied to the current year's tax first. Any remaining balance may be claimed against a preceding year's tax by filing **Form CT-1120X**, *Amended Corporation Business Tax Return*, or the appropriate amended tax return. For credits that also have a carryforward provision, complete Part I-D.

Enter in Part I-B, Lines 2 through 4, Column B the amount actually applied to the corporation business tax. The total of Column B cannot exceed the amount from Part II, Line 3.

Enter in Part I-B, Lines 2 through 4, Column C the amount applied to taxes other than the corporation business tax. The total of Column C cannot exceed the amount from Part III, Line 1.

Enter in Part I-B, Lines 2 through 4, Column D the amount of credit carried back to prior years.

Line 2 - Enter the Neighborhood Assistance Act (NAA) Credit computed according to the provisions of Conn. Gen. Stat. §§12-631 through 12-638. Any remaining balance may be carried back to the two immediately preceding income years.

Line 3 - Enter the Housing Program Contribution Credit as computed on Form CT-1120 HPC, *Housing Program Contribution Credit*, according to the provisions of Conn. Gen. Stat. §8-395. Any remaining balance may be carried back to the five immediately preceding income years. If you are claiming a carryforward, also complete Part I-D, Line 15. (See *Part I-D, Line 15* instructions.) Page 16 Line 4 - Enter the Employer-Assisted Housing Credit as computed on Form CT-1120 EAH, *Employer-Assisted Housing Credit*, according to the provisions of Conn. Gen. Stat. §12-217p. Any remaining balance may be carried back to the five immediately preceding income years. If you are claiming a carryforward, also complete Part I-D, Line 16. (See *Part I-D*, *Line 16* instructions.)

Line 5 - Add Lines 2 through 4 in Columns A, B, C, and D. Enter the totals in the spaces provided.

Part I-C — Tax Credits Without Carryback or Carryforward Provisions

Enter in Part I-C, Lines 6 through 13, Column A all of the credits earned in 2005 that can only be applied to the current year's tax.

Enter in Part I-C, Lines 6 through 13, Column B the amount actually applied to the corporation business tax. The total of Column B cannot exceed the amount from Part II, Line 5.

Enter in Part I-C, Line 8, Column C the amount applied to taxes other than the corporation business tax. The total of Column C cannot exceed Part III, Line 3.

Line 6 - Enter the Apprenticeship Training Credit computed according to the provisions of Conn. Gen. Stat. §12-217g.

Line 7 - Enter the Manufacturing Facility Credit as computed on **Form CT-1120 TIC/EZ**, *Manufacturing Facility Credit for Facilities Located in a Targeted Investment Community/Enterprise Zone.*

Line 8 - Enter the credit for new or used computers donated to a local or regional board of education, or public school.

Line 9 - Enter the credit for Research and Development Grants to Institutions of Higher Education, as computed on Form CT-1120GC, *Tax Credit for Research and Development Grants to Institutions of Higher Education.*

Line 10 - Enter the Machinery and Equipment Expenditures Credit, as computed on Form CT-1120 MEC, Machinery and Equipment Expenditures Credit.

Line 11 - Enter the credit for Traffic Reduction Programs computed according to the provisions of Conn. Gen. Stat. §12-217s.

Line 12 - Enter the Displaced Electric Worker Credit, as computed on Form CT-1120 DEWC, *Displaced Electric Worker Credit*.

Line 13 - Enter the Service Facility Credit, as computed on Form CT-1120SF, *Service Facility Credit*.

Line 14 - Add Lines 6 through 13 in Columns A, B, and C. Enter the totals in the spaces provided.

Part I-D — Tax Credits With Carryforward Provisions

Part I-D enables a corporation to account for any credits with carryforward provisions. This section also identifies any amounts of Research and Development or Research and Experimental Expenditures credits exchanged with the state for a credit refund.

Part I-D, Column A provides for the credit carryforward amount from previous income years. Column B provides for the credit amount claimed for the current income year. Column C provides for the credit amount applied to the corporation business tax for the current income year. Column D provides for the credit amount applied to taxes other than the corporation business tax (if applicable) in the current income year or the amount of Research and Development or Research and Experimental Expenditures credits exchanged with the state for a credit refund. Column E provides for the tax credit carryforward amount.

Line 15 - If claiming the Housing Program Contribution Credit, Part I-B, Line 3, must be completed first. Enter in Part I-D, Column A the carryforward amount from previous income years. Enter in Column C the amount applied to the corporation business tax for the current income year. Enter in Column D any amount applied to taxes other than the corporation business tax. Enter in Column E the tax credit carryforward amount. Attach Form CT-1120 HPC, *Housing Program Contribution Credit.*

Line 16 - If claiming the Employer-Assisted Housing Credit, Part I-B, Line 4, must be completed first. Enter in Part I-D, Column A the carryforward amount from previous income years. Enter in Column C the amount applied to the corporation business tax for the current income year. Enter in Column D any amount applied to taxes other than the corporation business tax. Enter in Column E the tax credit carryforward amount. Attach Form CT-1120 EAH, Employer-Assisted Housing Credit.

Line 17 - Enter in Column A the amount of the Hiring Incentive tax credit carried forward from previous income years. Enter in Column B the amount of tax credit claimed for the current income year. Enter in Column C the amount applied to the corporation business tax for the current income year. Enter in Column E the tax credit carryforward amount as computed on the current year's Form CT-1120 HIC, *Hiring Incentive Tax Credit*, Part II, Computation of Carryforward.

Line 18 - Enter in Column A the amount of the Clean Alternative Fuel - Vehicles, Equipment, and Related Filling or Recharging Stations tax credit carried forward from previous income years. Enter in Column B the

amount of tax credit claimed for the current income year. Enter in Column C the amount applied to the corporation business tax for the current income year. Enter in Column D any amount applied to taxes other than the corporation business tax. Enter in Column E the tax credit carryforward amount as computed according to the provisions of Conn. Gen. Stat. §12-217i. Attach **Form CT-1120 CAF**, *Clean Alternative Fuel Relating to Vehicles, Equipment, and Filling or Recharging Stations Credit.*

Line 19 - Enter in Column A the amount of the Research and Experimental Expenditures tax credit carried forward from previous income years. Enter in Column B the amount of tax credit claimed for the current income year. Enter in Column C the amount applied to the corporation business tax for the current income year. Enter in Column D the amount exchanged with the state for a credit refund equal to 65% of the value of the credit. Include the full credit amount exchanged, not the discounted amount of the credit refund. Enter in Column E the tax credit carryforward amount as computed on the current year's Form CT-1120RC, *Research and Experimental Expenditure Credit*, Part II, Computation of Carryforward.

Line 20 - Enter in Column A the amount of the Research and Development tax credit carried forward from previous income years. Enter in Column B the amount of tax credit claimed for the current income year. Enter in Column C the amount applied to the corporation business tax for the current income year. Enter in Column D the amount exchanged with the state for a credit refund equal to 65% of the value of the credit. Include the full credit amount exchanged, not the discounted amount of the credit refund. Enter in Column E the tax credit carryforward amount as computed on the current year's Form CT-1120 RDC, *Research and Development Credit*, Part III, Computation of Carryforward.

Line 21 - Enter in Column A the amount of the Fixed Capital Investment tax credit carried forward from previous income years. Enter in Column B the amount of tax credit claimed for the current income year. Enter in Column C the amount applied to the corporation business tax for the current income year. Enter in Column E the tax credit carryforward amount as computed on the current year's Form CT-1120 FCIC, *Fixed Capital Investment Credit, Part* II, Computation of Carryforward.

Line 22 - Enter in Column A the amount of the Human Capital Investment tax credit carried forward from previous income years. Enter in Column B the amount of tax credit claimed for the current income year. Enter in Column C the amount applied to the corporation business tax for the current income year. Enter in Column E the tax credit carryforward amount as computed on the current year's **Form CT-1120 HCIC**, *Human Capital Investment Credit*, Part III, Computation of Carryforward.

Line 23 - Enter in Column A the amount of the Insurance Reinvestment Fund tax credit carried forward from previous income years. Enter in Column B the amount of tax credit claimed for the current income year. Enter in Column C the amount applied to the corporation business tax for the current income year. Enter in Column D any amount applied to taxes other than the corporation business tax. Enter in Column E the tax credit carryforward amount as computed on the current year's Form CT-IRF, *Insurance Reinvestment Fund Credit*, Part II, Computation of Carryforward.

Line 24 - Enter in Column A the amount of the Small Business Administration Guaranty Fee tax credit carried forward from previous income years. Enter in Column B the amount of tax credit claimed for the current income year. Enter in Column C the amount applied to the corporation business tax for the current income year. Enter in Column E the total tax credit carryforward amount. Attach Form CT-1120 SBA, *Small Business Administration Guaranty Fee Tax Credit*, and the loan statement verifying the guaranty fee paid to the Small Business Administration.

Line 25 - Enter in Column A the amount of the Historic Homes Rehabilitation tax credit carried forward from previous income years. Enter in Column B the amount of tax credit claimed for the current income year. Enter in Column C the amount applied to the corporation business tax for the current income year. Enter in Column D any amount applied to taxes other than the corporation business tax. Enter in Column E the tax credit carryforward amount. Attach Form CT-1120 HHR, *Historic Homes Rehabilitation Credit*.

Line 26 - Enter in Column A the amount of the Donation of Open Space Land tax credit carried forward from previous income years. Enter in Column B the amount of tax credit claimed for the current income year. Enter in Column C the amount applied to the corporation business tax for the current income year. Enter in Column E the tax credit carryforward amount. Attach Form CT-1120 DOS, *Donation of Open Space Land Credit*, and a copy of the real estate appraisal.

Line 27 - Enter in Column A any available credit carryforward balance from previous income years for the Air Pollution Abatement Facilities tax credit. Enter in Column C the amount applied to the corporation business tax for the current income year. Enter in Column E the tax credit carryforward amount. Attach Form CT-1120AP, *Air Pollution Abatement Facilities Credit*. Line 28 - Enter in Column B the amount of tax credit claimed for the current income year. Enter in Column C the amount applied to the corporation business tax for the current income year. Enter in Column D any amount applied to taxes other than the corporation business tax. Enter in Column E the tax credit carryforward amount as computed on Form CT-UISR, *Urban and Industrial Site Reinvestment Credit*.

Line 29 - Add Lines 15 through 28 in Columns A through E. The total of Column C cannot exceed the amount from Part II, Line 7. In Column D, do not include Line 19 and Line 20 in the total amount. Also do not include in the total amount of Column D any amounts on Line 23 and Line 28 that were assigned. Enter the totals in the spaces provided.

Part I-E — Electronic Data Processing Equipment Property Tax Credit

Line 30 - Enter in Column A the amount of the Electronic Data Processing Equipment Property Tax Credit carried forward from previous income years. Enter in Column B the amount of credit claimed in the current income vear. Enter in Column C the amount applied to the corporation business tax. Enter in Column D any amount applied to taxes other than the corporation business tax. The amount in Column C cannot exceed the amount from Part II, Line 9. Enter in Column E the tax credit carryforward amount as computed on the current year's Form CT-1120 EDPC, Electronic Data Processing Equipment Property Tax Credit, Part II, Computation of Carryforward. This credit is allowed only after all other tax credits have been applied. The amount of credit allowable in any income year shall be applied first to the corporation business tax.

Part II — Tax Credits Applied to the Corporation Business Tax

If the corporation is filing a combined return, complete **Form CT-1120CR**, *Schedule KC*, and do not complete this part.

This section enables a corporation to apply its tax credits in the order required by Conn. Gen. Stat. §12-217aa. This section also limits the amount of tax credits that may be applied to the corporation business tax.

Line 1 - Enter the amount from Form CT-1120, *Schedule C*, Line 4.

Line 2 - Enter the amount from Form CT-1120K, Part I-A, Line 1, Column B. Do not exceed the amount on Line 1.

Line 3 - Enter the creditable corporation business tax balance. Subtract Line 2 from Line 1. Enter the result on Line 3.

Line 4 - Enter the amount from Form CT-1120K, Part I-B, Line 5, Column B. Do not exceed the amount on Line 3.

Line 5 - Enter the creditable corporation business tax balance. Subtract Line 4 from Line 3. Enter the result on Line 5.

Line 6 - Enter the amount from Form CT-1120K, Part I-C, Line 14, Column B. Do not exceed the amount on Line 5.

Line 7 - Enter the creditable corporation business tax balance. Subtract Line 6 from Line 5. Enter the result on Line 7.

Line 8 - Enter the amount from Form CT-1120K, Part I-D, Line 29, Column C. Carryforward credits that expire first should be claimed before any credit carryforward that will expire later or not at all. Do not exceed the amount on Line 7.

Line 9 - Enter the creditable corporation business tax balance. Subtract Line 8 from Line 7. Enter the result on Line 9.

Line 10 - Enter the amount from Form CT-1120K, Part I-E, Line 30, Column C. Do not exceed the amount on Line 9. Carryforward credits that expire first should be claimed before any credit carryforward that will expire later.

Line 11 - Add Part II, Lines 2, 4, 6, 8, and 10. Enter the total here and on Form CT-1120, *Schedule C*, Line 5. Do not exceed amount on Line 1.

Part III — Tax Credits Applied to Taxes Other Than Corporation Business Tax

Some tax credits may be applied to taxes other than the corporation business tax. This section enables a corporation to account for any credits applied to other taxes. The following is a list of other taxes to which you may be able to apply these credits:

- Domestic and foreign insurance premiums tax under Chapter 207;
- Health care centers tax under Chapter 207;
- Hospital and medical services tax under Chapter 207;
- Unrelated business income tax under Chapter 208a;

- Air carrier tax under Chapter 209;
- Railroad companies tax under Chapter 210;
- Express, telegraph or cable and community antenna television system companies tax under Chapter 211;
- Utility companies tax under Chapter 212;
- Public service companies tax under Chapter 212a; or
- Surplus lines brokers tax under Chapter 701d.

Enter the name of the tax to which you are applying the tax credit. If you are applying tax credits to more than one tax other than corporation business tax, duplicate Part III for each tax type and attach to Form CT-1120K.

Line 1 - Enter the creditable amount of tax from the appropriate tax return on Line 1. The amount of tax credits allowable against the insurance premiums and health care center taxes may not exceed 70% of the amount of tax due.

Line 2 - Enter the amount from Form CT-1120K, Part I-B, Line 5, Column C. Do not exceed the amount on Line 1.

Line 3 - Subtract Line 2 from Line 1. Enter the result on Line 3.

Line 4 - Enter the amount from Form CT-1120K, Part I-C, Line 14, Column C. Do not exceed the amount on Line 3.

Line 5 - Subtract Line 4 from Line 3. Enter the result on Line 5.

Line 6 - Enter the amount from Form CT-1120K, Part I-D, Line 29, Column D. Do not exceed the amount on Line 5.

Line 7 - Subtract Line 6 from Line 5. Enter the result on Line 7.

Line 8 - Enter the amount from Form CT-1120K, Part I-E, Line 30, Column D. Do not exceed the amount on Line 7.

Line 9 - Add Part III, Lines 2, 4, 6, and 8. Enter the total here and on the appropriate tax return. Do not exceed the amount on Line 1. If the taxpayer is claiming a tax credit against more than one tax type, attach a duplicate Form CT-1120K and applicable tax credit forms.

Connecticut Tax Assistance

	For Tax In	nformation	Forms and	Publications		
		DRS W	Veb site			
Internet		www.ct.	gov/DRS	3		
	CONN-TAX		From a touch-tone phone	call		
Talambama	1-800-382-9463 (in-state)		1-800-382-9463 (in-state) a	and select Option 2 , or		
Telephone	860-297-5962 (from anyw	·	860-297-4753 (from anyw	here)		
	TTY, TDD, and Text Telepi inquiries anytime by calling 8	hone users only may transmit 660-297-4911.	DRS TaxFax - Call 860-29 attached to your fax machin	7-5698 from the handset and select from the menu.		
Write		Taxpayer Serv	ney Street			
Walk-In	Location	Add	ress	Phone*		
Offices Free personal taxpayer	Bridgeport	10 Middle Street		203-336-7890		
assistance and forms are available by visiting our	Hartford	25 Sigourney Stree	et	860-297-5962		
offices, Monday through Friday, 8:00 a.m. to 5:00	Norwich	2 Cliff Street		860-425-4123		
p.m. Call CONN-TAX for directions to DRS offices.	Hamden	3074 Whitney Ave	enue, Building #2	203-287-8243		
If you require special accommodations,	Waterbury	55 West Main Stre	eet, Suite 100	203-805-6789		
please advise the DRS representative.	* All calls are an	swered at our Custom	er Service Center, not	at the local office.		





File Forms CT-1120 ESA, ESB, ESC, and ESD over the internet using WebFile. Visit www.ct.gov/DRS

Check this booklet for additional details!

Federal Tax Information	Statewide Services
For questions about federal taxes , contact the Internal Revenue Service (IRS) at 1-800-829-1040 or visit www.irs.gov	For information on statewide services and programs, visit the ConneCT Web site at www.ct.gov
To order federal tax forms, call 1-800-829-3676.	

Department of Revenue Services State of Connecticut 25 Sigourney Street Hartford CT 06106-5032 (Rev. 12/05)

Form CT-1120 ATT Corporation Business Tax Return Attachment Schedules H, I, and J

- See Instructions on Reverse -

Corporation Name	Connecticut Tax Registration Number

SCHEDULE H – Connecticut Apportioned Operating Loss Carryover

		Connecticut			Loss Applied	COLUMN A	~	COLUMNE	3	
		Apportioned Income (Loss)	Income Year 2001	to Income Year 2002	to Income Year 2003	to Income Year 2004	Loss Applied Income Year 2		Remaining Lo Available for 2	
1.	2000									
2.	2001									
3.	2002									
4.	2003									
5.	2004									
6.		. (Add Lines 1 thro ne amount from Li			00		00			
					, <u></u> , <u></u> ,,,,,			00		

SCHEDULE I – Dividend Deduction

		COLUMN A		COLUMN B	COLUMN C	COLUMN	D	COLUMNE	Ε		
		Amount		Deduction Rate	Balance (Col. A x Col. B)	Related Exper (attach sched					
1.	Dividend Income included in Computation of Federal Taxable Income (Form CT-1120, <i>Schedule D</i> , Line 1). See instructions.	•	00								
2.	Dividends from domestic corporations less than 20% owned.	►	00	70% (.70)		•	00		00		
3.	Dividend Balance (Subtract Line 2 from Line 1).		00	100% (1.0)			00		00		
4.	TOTAL DIVIDEND DEDUCTION (Add Line 2, Column E, and Line 3, Column E.										

SCHEDULE J – Bonus Depreciation Recovery

	Assets Subject to I.R.C. §168(k)	COLUMN A	COLUMN B	COLUMN C
	Placed in Service During Income Year	2005 MACRS Depreciation on Federal Basis (After I.R.C. §168(k) Bonus)	2005 MACRS Depreciation on Connecticut Basis (Without I.R.C. §168(k) Bonus)	2005 Recovery of I.R.C. §168(k) Bonus Depreciation (Col. B – Col. A)
1.	2000			00
2.	2001			00
3.	2002			00
4.	2003			00
5.	2004			00
6.	2005			00
7.	FEDERAL BONUS DEPRECIATION REC Enter the result here and on Form CT-1	00		

Form CT-1120 ATT Instructions

Form CT-1120 ATT must be attached to **Form CT-1120**, *Corporation Business Tax Return,* whenever *Schedule H, Schedule I, or Schedule J,* is used in the calculation of the Connecticut corporation business tax.

SCHEDULE H – Connecticut Apportioned Operating Loss Carryover

Lines 1 through 5 - Enter the amount of the Connecticut apportioned operating income (loss) carryover from the five preceding income years as reported on Connecticut corporation business tax returns filed for those years. Net operating losses incurred in income years beginning on or after January 1, 2000, may be carried forward for 20 successive income years. *Conn. Gen. Stat. §*12-217.

Line 6 - Add Lines 1 through 5 in Column A and Column B, enter the total on Line 6, Column A and Column B. Enter the amount from Line 6, Column A on **Form CT-1120**, *Schedule A*, Line 4.

SCHEDULE I – Dividend Deduction

Line 1 - Enter in Column A total dividend income included in the computation of federal taxable income, except for dividends received from a real estate investment trust, unless those dividends are: (1) deductible under I.R.C. §243; **or** (2) received by a qualified dividend recipient from a qualified real estate investment trust.

Line 2 - Enter in Column A dividends from less than 20% owned domestic corporations, which would include dividends from money market funds. The deduction is limited to 70% of gross dividends less related expenses. Multiply Column A by Column B (.70) and enter the result in Column C. Enter in Column D related expenses. (Attach schedule of related expenses and computation.) Subtract Column D from Column C and enter the result in Column E.

Line 3 - Dividend Balance: Subtract Line 2 from Line 1 and enter the result on Line 3, Column A. Multiply Column A by Column B (1.0) and enter the result in Column C. Enter in Column D related expenses. (Attach schedule of related expenses and computation.) Subtract Column D from Column C and enter the total in Column E.

Line 4 - Enter in Column E total dividend deduction. Add Line 2, Column E and Line 3, Column E. Enter the total here and on **Form CT-1120**, *Schedule D*, Line 8.

SCHEDULE J – Bonus Depreciation Recovery

Complete Schedule J if the corporation claimed the bonus depreciation under I.R.C. §168(k) for qualifying property, on its federal Form 4562, Depreciation and Amortization. For purposes of the Connecticut corporation business tax, the special deduction permitted under I.R.C. §168(k) is not allowed and depreciation must be calculated without regard to I.R.C. §168(k). Schedule J is used to account for the subtraction modification that must be made to federal net income (loss). For additional information, see **Special Notice 2002(10)**, Bonus Depreciation for Connecticut Corporation Business Tax Purposes.

Attach a copy of the 2005 federal Form 4562 and a detailed schedule of those assets for which the I.R.C. §168(k) bonus depreciation was claimed. For each asset, the schedule must list the following:

- A description of the qualifying asset;
- The year in which the asset was placed in service;
- The federal basis (reduced by the bonus depreciation) used for purposes of calculating depreciation using the Modified Accelerated Cost Recovery System (MACRS);
- The Connecticut basis used for purposes of calculating MACRS depreciation (basis not reduced by I.R.C. §168(k) amount);
- The recovery period and convention;
- The depreciation claimed for federal purposes for the income year; **and**
- The depreciation allowed for Connecticut tax purposes for the income year.

Lines 1 through 6 - These lines are used to account for any qualifying assets placed in service during the corporation's income year(s) for which the bonus depreciation under I.R.C. §168(k) was claimed on federal Form 4562.

Enter in Column A the amount of MACRS depreciation claimed by the corporation on its 2005 federal Form 4562 with respect to those qualifying assets.

Enter in Column B the amount of MACRS depreciation allowed on those same assets for Connecticut corporation business tax purposes for the 2005 income year. Connecticut depreciation is determined under the Internal Revenue Code of 1986 without regard to I.R.C. §168(k).

Enter in Column C the difference between the amount claimed in Column B and the amount claimed in Column A.

Line 7 - Add Lines 1 through 6 in Column C. Enter the total here and on Form CT-1120, *Schedule D*, Line 11.

Example: In March 2005, a corporation purchases a piece of equipment for \$100,000. Assume the equipment is MACRS 5-year property, the half-year convention applies, and no amount is expensed under I.R.C. §179. For federal tax purposes, the corporation claims the bonus depreciation under I.R.C. §168(k) in the amount of \$50,000 (\$100,000 x 50%). It then reduces its basis in the equipment to \$50,000 (\$100,000 - \$50,000) and uses that reduced basis to calculate its federal MACRS depreciation of \$10,000, (\$50,000 x 20%). For Connecticut corporation business tax purposes, the corporation must calculate the first year MACRS depreciation allowed for state purposes, using its state basis of \$100,000. This results in a state MACRS depreciation deduction in the amount of \$20,000 (\$100,000 x 20%). To properly complete Schedule J, the corporation must enter \$10,000 on Line 6, Column A; and \$20,000 on Line 6, Column B. The difference between the state MACRS depreciation (\$20,000) and the federal MACRS depreciation (\$10,000) is \$10,000, which must be entered on Line 6, Column C.

Form CT-1120A

Corporation Business Tax Return Apportionment Computation

- See Instructions on Reverse -

Corporation Name

Connecticut Tax Registration Number

SCHEDULE Q - NET II	NCOME APPORTIONMENT					
1. (a) Gross receipts f	rom business carried on within C	Connecticut			•	00
(b) Gross receipts f	rom business carried on outside	Connecticut			•	00
(c) TOTAL: Add Lir	ne 1(a) and Line 1(b)					00
	e attributable to Connecticut: Divic	le Line 1(a) by Line	1(c)	Enter on Form CT-1120 Sch. A, Line 2. Carry to six places.		OTATION
SCHEDULE R - NET IN	NCOME APPORTIONMENT					
FACTOR	ITEM	COLUMN A CONNECTICUT		COLUMN B EVERYWHERE	COLUI	MN C
	1. (a) Inventories	•	00	▶ 00	0	
TANGIBLE	(b) Depreciable assets	•	00	▶ 00	0 Divide Co 0 by Colu	
PROPERTY	(c) Land	►	00	▶ 00	0	IIIII D.
(Average Monthly	(d) Capitalized rent		00	▶ 00		
Net Book Value)	(e) Other (See instructions.)		00	▶ 00		, ,
,	1. Total		00	00	0 DECIMAL N	OTATION
WAGES, SALARIES, AND OTHER COMPENSATION	2. Total	•	00	▶ 00	0 DECIMAL N	OTATION
	3. (a) Sales of tangibles	►	00	▶ 00	0	
	(b) Services	•	00	▶ 00	0	
	(c) Interest	•	00	▶ 00	0	
	(d) Rents & royalties	►	00	▶ 00	0	
GROSS RECEIPTS	(e) Net gains from sales of assets	•	00	▶ 00	0	
	(f) Other	•	00	▶ 00	-	
	3. Total		00	00	-	
	4. Enter amount from Line 3, Co	olumn C			DECIMAL N	OTATION
APPORTIONMENT	5. Total (Add Lines 1 through 4	in Column C.)				
FRACTION	Apportionment (Line 5 divided by 6. CT-1120 , <i>Schedule A</i> , Line 2.		d). E	Enter here and on Form	DECIMAL N	OTATION
SCHEDULES - MINIMU	I TAX BASE APPORTIONMENT	COLUMN A CONNECTICUT	-	COLUMN B EVERYWHERE	COLUI	MNC
INTANGIBLE	1. (a) Cash		00			
ASSETS	(b) Notes & accounts receivable	•	00	► 00	0	
	(c) Investments (Other than stock)	•	00	► 00	Divide Line 3	
(Average Monthly	(d) Other	•	00			Jolumn B.
Net Book Value)	1. Total		00	00		w and on
TANGIBLE	2. (a) Inventories	►	00	▶ 00	0 Form C	Г-1120,
PROPERTY	(b) Depreciable assets		00		Ochechule	3, Line 2.
	(c) Land		00	▶ 00	0	
(Average Monthly	(d) Other	•	00	▶ 00	0 (Carry to s	ix places)
Net Book Value)	2. Total		00	00		
APPORTIONMENT FRACTION	3. Total (Add Line 1 and Line 2.)		00	00	0 DECIMAL N	OTATION

Form CT-1120A Instructions

Complete this form and file it as part of the Corporation Business Tax Return only if the company carried on business within and outside Connecticut and was taxable in another state during the income year for which the return is filed.

A corporation entitled to apportion its income must complete either *Schedule Q, Schedule R*, or one of the special apportionment forms listed below. Special apportionment forms are applicable for the following business types:

- AIR CARRIERS calculate their apportionment fraction on **Form CT-1120A-A**, *Corporation Business Tax Return Apportionment Computation Air Carriers*.
- COMPANIES whose income is derived from credit card activities calculate their apportionment fraction on Form CT-1120A-CCA, Corporation Business Tax Return Apportionment Computation of Income From Credit Card Activities.
- MANUFACTURERS calculate their apportionment fraction on **Form CT-1120A-MFG**, Corporation Business Tax Return Apportionment Computation Manufacturing Companies.
- BROADCASTERS and PRODUCTION ENTITIES calculate their apportionment fraction on Form CT-1120A-BPE, Corporation Business Tax Return Apportionment Computation Broadcasters and Production Entities.
- SECURITIES BROKERAGE SERVICES COMPANIES calculate their apportionment fraction on Form CT-1120A-SBC, Corporation Business Tax Return Apportionment Computation Securities Brokerage Services.
- COMPANIES (not otherwise conducting business in Connecticut) that are limited partners in a limited partnership doing business in Connecticut may elect to apportion their net income inside and outside Connecticut on Form CT-1120A-LP, Corporation Business Tax Return Apportionment of Limited Partnership Interests.
- MOTOR BUS COMPANIES and MOTOR CARRIERS calculate their apportionment fraction on **Form CT-1120A-BMC**, *Corporation Business Tax Return Apportionment Motor Bus and Motor Carrier Companies*. Income derived from sources other than carrying passengers or tangible property for hire must be apportioned by an apportionment fraction calculated on **Form CT-1120A**, *Schedule Q* or *R*.
- FINANCIAL SERVICE COMPANIES calculate their apportionment fraction on **Form CT-1120A-FS**, *Corporation Business Tax Return Apportionment Computation of Income From Financial Service Companies Activities.*

Corporate Partner

A corporation that owns an interest in a partnership or joint venture should include its pro rata share of its apportionment factor (property, payroll, and receipts) in the numerator and denominator of the Connecticut statutory apportionment formula (Conn. Gen. Stat. §12-218) which is used to determine the corporation's portion of its total net income subject to the Connecticut corporation business tax.

SCHEDULE Q - NET INCOME APPORTIONMENT

This schedule should be completed only by companies that derive business income from operations that **do not** involve the manufacture, sale, or use of tangible personal or real property, and are not entitled to apportion their income using one of the special apportionment forms listed above. **Item 1(a)** should include all receipts from business carried on within Connecticut. The components of the receipts factor in *Schedule Q* will be determined in the same manner as in *Schedule R*.

SCHEDULE R - NET INCOME APPORTIONMENT

This schedule should be completed only by companies that derive business income from operations that involve the manufacture, sale, or use of tangible personal or real property, and are not entitled to apportion their income using one of the special apportionment forms listed above.

Item 1. Enter on Lines 1(a), 1(b), 1(c), and 1(e), the average monthly net book value for each category of tangible personal and real property

that is held and owned within Connecticut. Enter on Line 1(d) the average monthly net value of capitalized rent, which is computed by multiplying by eight the gross rents paid directly or indirectly for the use or possession of the rented property. Include interest, taxes, insurance, and repairs to the rented property. Royalties are excluded. Enter on Line 1(e) items such as construction-in-progress, interest in partnerships, etc. Total the amounts and divide Column A by Column B to compute the apportionment fraction, carried to six decimal places.

Item 2. This factor must include all compensation paid by the corporation during the income year to officers and all other employees inclusive of salaries and wages that have been capitalized and not claimed as a deduction in the income year of the return.

Item 3. Enter the gross receipts from sales and other sources during the income year. Include the following: receipts from sales of tangible property delivered or shipped to a purchaser within Connecticut regardless of the f.o.b. point or other conditions of sale; receipts from services performed within Connecticut; interest earned from assets managed or controlled within Connecticut; rents and royalties from property situated within Connecticut; royalties from the use of patents and copyrights within Connecticut; net gains from sales or other disposition of intangible assets managed or controlled within Connecticut. If losses from sales or other dispositions of such tangible or intangible assets exceed the gains, enter zero for the net gains. Dividends are excluded from the receipts factor. All other receipts factor.

Item 4. This factor is the same as Item 3, Column C.

Item 6. Divide the total on Line 5 by the number of factors used. For example, if the taxpayer derives net income from retail sales, this line would contain the sum of its property factor, payroll factor, and the receipts factors on Lines 3 and 4, divided by four (less the number, if any, of factors that are not applicable).

SCHEDULE S - MINIMUM TAX BASE APPORTIONMENT

Item 3. This apportionment factor must include the average monthly net book value of all assets exclusive of holdings of stock of private (nongovernmental) corporations. The intangible assets of a company that has its principal place of business within Connecticut are deemed to have a tax situs within Connecticut unless it can be clearly established that some or all of the assets are held in connection with business conducted during the income year outside Connecticut.

APPORTIONMENT IN SPECIAL CASES

The statutory method is designed to produce a reasonable apportionment within and outside Connecticut, therefore, it must be used in all cases except those in which it has been determined by the Commissioner of Revenue Services that an exception should be made. While the statutory method may produce a result substantially different from that produced by some other method, that fact alone does not justify an exception. It is the responsibility of the taxpayer to show that the statutory apportionment fraction, when applied to its business, provides grossly inequitable results and that the income attributed to Connecticut is out of proportion to the business transacted in Connecticut. The variance must be significant enough to invalidate the assumption that the statutory method is reasonable.

The return of a taxpayer requesting relief from the statutory method of apportionment must be filed initially on the statutory basis using the formula methods prescribed in Conn. Gen. Stat. §§12-218, 12-218b, 12-219a, or 12-244 for computing the net income and the minimum tax base, together with (1) payment of the tax due on the applicable base as so computed, and (2) a statement containing a specific alternate method. Data supporting the contention that the operation of the statutory method is grossly inequitable and attributes to Connecticut an undue proportion of the taxpayer's net income or minimum tax base must be provided. Permission to determine the tax on an alternate basis will not be considered in any case in which this procedure has not been strictly followed.

The Commissioner will notify the company as to whether the proposed alternate method of apportionment is accepted or rejected. If the proposed method is accepted, the tax will be adjusted. (Rev. 12/05)

Form CT-1120K Business Tax Credit Summary

- See Instructions Before Completing This Form -

Corporation Name

Connecticut Tax Registration Number

PART I - TAX CREDITS FROM 2005 INCOME YEAR

	RT I-A ancial Institutions Tax Credit	A Credit Amount Claimed		B Amount Applied to Corporation Tax		C Amount Applied to Other Taxes		D Carryback Amount	
1	Financial Institutions		00		00				
	RT I-B Credits With Carryback Provisions	A Credit Amount Claimed		B Amount Applied to Corporation Tax		C Amount Applied to Other Taxes		D Carryback Amount	
2	Neighborhood Assistance (See instructions)		00		00		00	•	00
3	Housing Program Contribution (See instructions)		00	•	00	•	00	•	00
4	Employer-Assisted Housing (See instructions)		00	•	00	•	00	•	00
5	TOTAL PART I-B (Add Lines 2 through 4 and enter in the appropriate columns)		00		00		00	•	00
	RT I-C Credits Without Carryback or Carryforward Provisions	A Credit Amount Claimed		B Amount Applied to Corporation Tax		C Amount Applied to Other Taxes		D Carryback or Carryforward Amount	
6	Apprenticeship Training (See instructions)		00	·	00				
7	Manufacturing Facility Credit for Facilities Located in a Targeted Investment Community/Enterprise Zone (Form CT-1120 TIC/EZ)		00	•	00				
8	Computer Donation (See instructions)		00	•	00	•	00		
9	Grants to Institutions of Higher Education (Form CT-1120GC)		00	•	00				
10	Machinery and Equipment (Form CT-1120 MEC)		00	•	00				
11	Traffic Reduction (See instructions)		00	•	00				
12	Displaced Electric Worker (Form CT-1120 DEWC)		00	•	00				
13	Service Facility (Form CT-1120SF)		00	•	00				
14	TOTAL PART I-C (Add Lines 6 through 13 and enter in the appropriate columns)		00	•	00	•	00		

Тах	t T I-D Credits With yforward Provisions	A Carryforward Amount From Previous Income Years	B 2005 Credit Amount Claimed		C Amount Applied to Corporation Tax		D Amount Applied to Oth Taxes, Exchanged, or Ass		E Carryforward Amount to 2006	
15	Housing Program Contribution See instructions (Form CT-1120 HPC)	00			►	00	►	00	►	00
16	Employer-Assisted Housing See instructions (Form CT-1120 EAH)	00			•	00	•	00	•	00
17	Hiring Incentive (Form CT-1120 HIC)	00)	00	•	00			►	00
18	Clean Alternative Fuel-Vehicles, Equipment, and Related Filling or Recharging Stations (Form CT-1120 CAF)	00)	00	►	00	►	00	•	00
19	Research and Experimental Expenditures (Enter amount exchanged in Column D.) (Form CT-1120RC)	00)	00	•	00		00	•	00
20	Research and Development (Enter amount exchanged in Column D.) (Form CT-1120 RDC)	00		00	•	00		00	•	00
21	Fixed Capital Investment (Form CT-1120 FCIC)	00)	00	•	00			•	00
22	Human Capital Investment (Form CT-1120 HCIC)	00)	00	•	00			•	00
23	Insurance Reinvestment Fund (Form CT-IRF)	00)	00	•	00	►	00	•	00
24	Small Business Administration Guaranty Fee (Form CT-1120 SBA)	00)	00	•	00			►	00
25	Historic Homes Rehabilitation (Form CT-1120 HHR)	00)	00	•	00	►	00	•	00
26	Donation of Open Space Land (Form CT-1120 DOS)	00)	00	•	00			•	00
27	Air Pollution (Form CT-1120AP)	00			•	00			•	00
28	Urban and Industrial Site Reinvestment (Form CT-UISR)			00	•	00		00	•	00
	TOTAL PART I-D (Add Lines 15 through 28 in Columns A through E.) For Column D, do not include Lines 19 and 20. Also do not include in the total amount of Column D any amounts on Lines 23 and 28 that were assigned.	0()	00	►	00	►	00	►	00

PART I-E Electronic Data Processing Equipment Property Tax Credit	A Carryforward Amount From Previous Income Years	B 2005 Credit Amount Claimed	C Amount Applied to Corporation Tax	1	D Amount Applied to Other Taxes		E Carryforward Amount to 2006	
30 Electronic Data Processing Equipment Property Tax Credit (Form CT-1120 EDPC)	00	C	00	00	►	00	•	00

PART II - TAX CREDITS APPLIED TO THE CORPORATION BUSINESS TAX

(Combined return filers – Do not complete Part II.)

1	Tax Credit Limitation (Enter amount from Form CT-1120, Schedule C, Line 4)	00
2	Financial Institutions Credit (Enter amount from Form CT-1120K, Part I-A, Line 1, Column B. Do not exceed amount on Line 1.)	 00
3	Creditable corporation business tax balance (Subtract Line 2 from Line 1)	00
4	Tax Credits With Carryback Provisions (Enter amount from Form CT-1120K, Part I-B, Line 5, Column B. Do not exceed amount on Line 3.)	00
5	Creditable corporation business tax balance (Subtract Line 4 from Line 3)	00
6	Tax Credits Without Carryback or Carryforward Provisions (Enter amount from Form CT-1120K, Part I-C, Line 14, Column B. Do not exceed amount on Line 5.)	00
7	Creditable corporation business tax balance (Subtract Line 6 from Line 5)	00
8	Tax Credits With Carryforward Provisions (Enter amount from Form CT-1120K, Part I-D, Line 29, Column C. Do not exceed amount on Line 7. Carryforward credits that expire first should be claimed before any credit carryforward that will expire later or not at all.)	00
9	Creditable corporation business tax balance (Subtract Line 8 from Line 7)	00
10	Electronic Data Processing Equipment Property Tax Credit (Enter amount from Form CT-1120K, Part I-E, Line 30, Column C. Carryforward credits that expire first should be claimed before any credit carryforward that will expire later. Do not exceed amount on Line 9.)	00
11	TOTAL CORPORATION BUSINESS TAX CREDITS APPLIED (Add Part II, Lines 2, 4, 6, 8, and 10. Enter here and on Form CT-1120, Schedule C, Line 5. Do not exceed amount on Line 1.)	00

PART III - TAX CREDITS APPLIED TO TAXES OTHER THAN CORPORATION BUSINESS TAX

Name of tax:

_ _ _ _ _ _

(Duplicate Part III as necessary.)

1	Tax (Enter the creditable tax amount from the appropriate tax form. The amount of tax credit(s) allowable against the insurance premiums and health care center taxes may not exceed 70% (.70) of the amount of tax due prior to the application of the credit(s).)		00
2	Tax Credits With Carryback Provisions (Enter amount from Form CT-1120K, Part I-B, Line 5, Column C. Do not exceed amount on Line 1.)		00
3	Tax balance (Subtract Line 2 from Line 1.)		00
4	Tax Credits Without Carryback or Carryforward Provisions (Enter amount from Form CT-1120K, Part I-C, Line 14, Column C. Do not exceed the amount on Line 3.)		00
5	Tax balance (Subtract Line 4 from Line 3)		00
6	Tax Credits With Carryforward Provisions (Enter amount from Form CT-1120K, Part I-D, Line 29, Column D. Do not exceed amount on Line 5.)		00
7	Tax balance (Subtract Line 6 from Line 5)		00
8	Electronic Data Processing Equipment Property Tax Credit (Enter amount from Form CT-1120K, Part I-E, Line 30, Column D. Do not exceed amount on Line 7.)		00
9	TOTAL TAX CREDITS APPLIED TO TAX OTHER THAN CORPORATION BUSINESS TAX (Add Part III, Lines 2, 4, 6, and 8. Enter here and on the appropriate tax return. Do not exceed amount on Line 1.)	•	00

(Rev. 12/05)

FORM CT-1120K Business Tax Credit Summary Instructions



Form CT-1120K, Business Tax Credit Summary, must be attached to Form CT-1120, Corporation Business Tax Return, or the applicable tax form whenever tax credits from the current income year are being claimed or carryforward credit balances exist from a prior year. Additional information about Connecticut tax credits is available in Informational Publication 2004(20), Guide to Connecticut Business Tax Credits.

Corporation business tax credits must be applied in a specific order, where a corporation is eligible to claim more than one tax credit. In no event, however, shall any credit be claimed more than once. The order is as follows:

- 1. The Financial Institutions Credit must be applied before any other credits.
- 2. Any credit that may be carried back to a preceding income year must be applied after the Financial Institutions Credit, but before any other credits. Any credit carryback that will expire first must be claimed before any credit carryback that will expire later. If the credit carrybacks will expire at the same time, credits must be taken in the order in which the corporation may receive the maximum benefit.
- 3. Any credit that may not be carried back to a preceding income year and that may not be carried forward to a succeeding income year must be claimed next, in the order in which the corporation may receive the maximum benefit.
- 4. Any credit that may be carried forward to a succeeding income year must be claimed next. Any credit carryforward that will expire first must be claimed before any credit carryforward that will expire later. If the credit carryforwards will expire at the same time, credits must be taken in the order in which the corporation may receive the maximum benefit.
- 5. The Electronic Data Processing Equipment Property Tax Credit must be applied last, after all other credits have been applied.

Conn. Gen. Stat. §12-217aa

Limits on Credits: The amount of tax credits otherwise allowable against the corporation business tax for any income year shall not exceed 70% (.70) of the amount of tax due prior to the application of the tax credit. *Conn. Gen. Stat.* §12-217zz

No tax credit can be applied against the minimum tax of \$250. *Conn. Gen. Stat.* §12-219

Form CT-1120K must be attached to the tax returns covered under the Connecticut General Statutes chapters referenced below, when tax credits from the current income year are being claimed or when carryforward credit balances exist from the prior year:

- Corporation business tax under Chapter 208;
- Domestic and foreign insurance premiums tax under Chapter 207;
- Health care centers tax under Chapter 207;
- Hospital and medical services tax under Chapter 207;

- Unrelated business income tax under Chapter 208a;
- Air carrier tax under Chapter 209;
- Railroad companies tax under Chapter 210;
- Express, telegraph or cable and community antenna television system companies tax under Chapter 211;
- Utility companies tax under Chapter 212; or
- Public service companies tax under Chapter 212a.

If the taxpayer is claiming a tax credit against more than one tax type, a duplicate Form CT-1120K and applicable tax credit forms must be attached to each tax return for which a tax credit is being claimed.

All applicable tax credit forms, schedules, and any letters of approval or eligibility received from the agency administering the tax credit, must be attached to and made part of this tax return.

Any credit balance that remains after applying the credits to the current year's tax may be carried forward or carried back as provided in the Connecticut General Statutes, if the credit has not expired.

Part I-A — Financial Institutions Tax Credit

Line 1 - Enter the credit for financial institutions constructing new facilities in Connecticut. Attach the initial Certificate of Eligibility issued by DECD. Enter in Part I-A, Column A the credit earned in 2005. Enter in Part I-A, Column B the amount actually applied to the corporation business tax. The total of Column B cannot exceed the amount from Part II, Line 1.

Part I-B — Tax Credits With Carryback Provisions

Enter in Part I-B, Lines 2 through 4, Column A all of the credits earned in 2005 that have a carryback provision. The credits indicated here are applied to the current year's tax first. Any remaining balance may be claimed against a preceding year's tax by filing **Form CT-1120X**, *Amended Corporation Business Tax Return*, or the appropriate amended tax return. For credits that also have a carryforward provision, complete Part I-D.

Enter in Part I-B, Lines 2 through 4, Column B the amount actually applied to the corporation business tax. The total of Column B cannot exceed the amount from Part II, Line 3.

Enter in Part I-B, Lines 2 through 4, Column C the amount applied to taxes other than the corporation business tax. The total of Column C cannot exceed the amount from Part III, Line 1.

Enter in Part I-B, Lines 2 through 4, Column D the amount of credit carried back to prior years.

Line 2 - Enter the Neighborhood Assistance Act (NAA) Credit computed according to the provisions of Conn. Gen. Stat. §§12-631 through 12-638. Any remaining balance may be carried back to the two immediately preceding income years. Line 3 - Enter the Housing Program Contribution Credit as computed on Form CT-1120 HPC, *Housing Program Contribution Credit*, according to the provisions of Conn. Gen. Stat. §8-395. Any remaining balance may be carried back to the five immediately preceding income years. If you are claiming a carryforward, also complete Part I-D, Line 15. (See *Part I-D, Line 15* instructions.)

Line 4 - Enter the Employer-Assisted Housing Credit as computed on Form CT-1120 EAH, *Employer-Assisted Housing Credit*, according to the provisions of Conn. Gen. Stat. §12-217p. Any remaining balance may be carried back to the five immediately preceding income years. If you are claiming a carryforward, also complete Part I-D, Line 16. (See *Part I-D, Line 16* instructions.)

Line 5 - Add Lines 2 through 4 in Columns A, B, C, and D. Enter the totals in the spaces provided.

Part I-C — Tax Credits Without Carryback or Carryforward Provisions

Enter in Part I-C, Lines 6 through 13, Column A all of the credits earned in 2005 that can only be applied to the current year's tax.

Enter in Part I-C, Lines 6 through 13, Column B the amount actually applied to the corporation business tax. The total of Column B cannot exceed the amount from Part II, Line 5.

Enter in Part I-C, Line 8, Column C the amount applied to taxes other than the corporation business tax. The total of Column C cannot exceed Part III, Line 3.

Line 6 - Enter the Apprenticeship Training Credit computed according to the provisions of Conn. Gen. Stat. §12-217g.

Line 7 - Enter the Manufacturing Facility Credit as computed on **Form CT-1120 TIC/EZ**, *Manufacturing Facility Credit* for Facilities Located in a Targeted Investment Community/ Enterprise Zone.

Line 8 - Enter the credit for new or used computers donated to a local or regional board of education, or public school.

Line 9 - Enter the credit for Research and Development Grants to Institutions of Higher Education, as computed on **Form CT-1120GC**, *Tax Credit for Research and Development Grants to Institutions of Higher Education*.

Line 10 - Enter the Machinery and Equipment Expenditures Credit, as computed on **Form CT-1120 MEC**, *Machinery and Equipment Expenditures Credit*.

Line 11 - Enter the credit for Traffic Reduction Programs computed according to the provisions of Conn. Gen. Stat. §12-217s.

Line 12 - Enter the Displaced Electric Worker Credit, as computed on Form CT-1120 DEWC, *Displaced Electric Worker Credit.*

Line 13 - Enter the Service Facility Credit, as computed on Form CT-1120SF, *Service Facility Credit*.

Line 14 - Add Lines 6 through 13 in Columns A, B, and C. Enter the totals in the spaces provided.

Part I-D — Tax Credits With Carryforward Provisions

Part I-D enables a corporation to account for any credits with carryforward provisions. This section also identifies any amounts of Research and Development or Research and Experimental Expenditures credits exchanged with the state for a credit refund.

Part I-D, Column A provides for the credit carryforward amount from previous income years. Column B provides for the credit amount claimed for the current income year. Column C provides for the credit amount applied to the corporation business tax for the current income year. Column D provides for the credit amount applied to taxes other than the corporation business tax (if applicable) in the current income year or the amount of Research and Development or Research and Experimental Expenditures credits exchanged with the state for a credit refund. Column E provides for the tax credit carryforward amount.

Line 15 - If claiming the Housing Program Contribution Credit, Part I-B, Line 3, must be completed first. Enter in Part I-D, Column A the carryforward amount from previous income years. Enter in Column C the amount applied to the corporation business tax for the current income year. Enter in Column D any amount applied to taxes other than the corporation business tax. Enter in Column E the tax credit carryforward amount. Attach Form CT-1120 HPC, *Housing Program Contribution Credit.*

Line 16 - If claiming the Employer-Assisted Housing Credit, Part I-B, Line 4, must be completed first. Enter in Part I-D, Column A the carryforward amount from previous income years. Enter in Column C the amount applied to the corporation business tax for the current income year. Enter in Column D any amount applied to taxes other than the corporation business tax. Enter in Column E the tax credit carryforward amount. Attach Form CT-1120 EAH, *Employer-Assisted Housing Credit.*

Line 17 - Enter in Column A the amount of the Hiring Incentive tax credit carried forward from previous income years. Enter in Column B the amount of tax credit claimed for the current income year. Enter in Column C the amount applied to the corporation business tax for the current income year. Enter in Column E the tax credit carryforward amount as computed on the current year's Form CT-1120 HIC, *Hiring Incentive Tax Credit*, Part II, Computation of Carryforward.

Line 18 - Enter in Column A the amount of the Clean Alternative Fuel - Vehicles, Equipment, and Related Filling or Recharging Stations tax credit carried forward from previous income years. Enter in Column B the amount of tax credit claimed for the current income year. Enter in Column C the amount applied to the corporation business tax for the current income year. Enter in Column D any amount applied to taxes other than the corporation business tax. Enter in Column E the tax credit carryforward amount as computed according to the provisions of Conn. Gen. Stat. §12-217i. Attach Form CT-1120 CAF, *Clean Alternative Fuel Relating to Vehicles, Equipment, and Filling or Recharging Stations Credit.* Line 19 - Enter in Column A the amount of the Research and Experimental Expenditures tax credit carried forward from previous income years. Enter in Column B the amount of tax credit claimed for the current income year. Enter in Column C the amount applied to the corporation business tax for the current income year. Enter in Column D the amount exchanged with the state for a credit refund equal to 65% of the value of the credit. Include the full credit amount exchanged, not the discounted amount of the credit refund. Enter in Column E the tax credit carryforward amount as computed on the current year's Form CT-1120RC, *Research and Experimental Expenditure Credit*, Part II, Computation of Carryforward.

Line 20 - Enter in Column A the amount of the Research and Development tax credit carried forward from previous income years. Enter in Column B the amount of tax credit claimed for the current income year. Enter in Column C the amount applied to the corporation business tax for the current income year. Enter in Column D the amount exchanged with the state for a credit refund equal to 65% of the value of the credit. Include the full credit amount exchanged, not the discounted amount of the credit refund. Enter in Column E the tax credit carryforward amount as computed on the current year's Form CT-1120 RDC, *Research and Development Credit*, Part III, Computation of Carryforward.

Line 21 - Enter in Column A the amount of the Fixed Capital Investment tax credit carried forward from previous income years. Enter in Column B the amount of tax credit claimed for the current income year. Enter in Column C the amount applied to the corporation business tax for the current income year. Enter in Column E the tax credit carryforward amount as computed on the current year's Form CT-1120 FCIC, *Fixed Capital Investment Credit, Part* II, Computation of Carryforward.

Line 22 - Enter in Column A the amount of the Human Capital Investment tax credit carried forward from previous income years. Enter in Column B the amount of tax credit claimed for the current income year. Enter in Column C the amount applied to the corporation business tax for the current income year. Enter in Column E the tax credit carryforward amount as computed on the current year's Form CT-1120 HCIC, *Human Capital Investment Credit,* Part III, Computation of Carryforward.

Line 23 - Enter in Column A the amount of the Insurance Reinvestment Fund tax credit carried forward from previous income years. Enter in Column B the amount of tax credit claimed for the current income year. Enter in Column C the amount applied to the corporation business tax for the current income year. Enter in Column D any amount applied to taxes other than the corporation business tax. Enter in Column E the tax credit carryforward amount as computed on the current year's **Form CT-IRF**, *Insurance Reinvestment Fund Credit*, Part II, Computation of Carryforward.

Line 24 - Enter in Column A the amount of the Small Business Administration Guaranty Fee tax credit carried forward from previous income years. Enter in Column B the amount of tax credit claimed for the current income year. Enter in Column C the amount applied to the corporation business tax for the current income year. Enter in Column E the total tax credit carryforward amount. Attach **Form CT-1120 SBA**, *Small Business Administration Guaranty Fee Tax Credit*, and the loan statement verifying the guaranty fee paid to the Small Business Administration.

Line 25 - Enter in Column A the amount of the Historic Homes Rehabilitation tax credit carried forward from previous income years. Enter in Column B the amount of tax credit claimed for the current income year. Enter in Column C the amount applied to the corporation business tax for the current income year. Enter in Column D any amount applied to taxes other than the corporation business tax. Enter in Column E the tax credit carryforward amount. Attach Form CT-1120 HHR, *Historic Homes Rehabilitation Credit*.

Line 26 - Enter in Column A the amount of the Donation of Open Space Land tax credit carried forward from previous income years. Enter in Column B the amount of tax credit claimed for the current income year. Enter in Column C the amount applied to the corporation business tax for the current income year. Enter in Column E the tax credit carryforward amount. Attach Form CT-1120 DOS, *Donation of Open Space Land Credit*, and a copy of the real estate appraisal.

Line 27 - Enter in Column A any available credit carryforward balance from previous income years for the Air Pollution Abatement Facilities tax credit. Enter in Column C the amount applied to the corporation business tax for the current income year. Enter in Column E the tax credit carryforward amount. Attach Form CT-1120AP, *Air Pollution Abatement Facilities Credit*.

Line 28 - Enter in Column B the amount of tax credit claimed for the current income year. Enter in Column C the amount applied to the corporation business tax for the current income year. Enter in Column D any amount applied to taxes other than the corporation business tax. Enter in Column E the tax credit carryforward amount as computed on Form CT-UISR, *Urban and Industrial Site Reinvestment Credit*.

Line 29 - Add Lines 15 through 28 in Columns A through E. The total of Column C cannot exceed the amount from Part II, Line 7. In Column D, do not include Line 19 and Line 20 in the total amount. Also do not include in the total amount of Column D any amounts on Line 23 and Line 28 that were assigned. Enter the totals in the spaces provided.

Part I-E — Electronic Data Processing Equipment Property Tax Credit

Line 30 - Enter in Column A the amount of the Electronic Data Processing Equipment Property Tax Credit carried forward from previous income years. Enter in Column B the amount of credit claimed in the current income year. Enter in Column C the amount applied to the corporation business tax. Enter in Column D any amount applied to taxes other than the corporation business tax. The amount in Column C cannot exceed the amount from Part II, Line 9. Enter in Column E the tax credit carryforward amount as computed on the current year's Form CT-1120 EDPC, *Electronic Data Processing Equipment Property Tax Credit*, Part II, Computation of Carryforward. This credit is allowed only after all other tax credits have been applied. The amount of credit allowable in any income year shall be applied first to the corporation business tax.

Part II — Tax Credits Applied to the Corporation Business Tax

If the corporation is filing a combined return, complete **Form CT-1120CR**, *Schedule KC*, and do not complete this part.

This section enables a corporation to apply its tax credits in the order required by Conn. Gen. Stat. §12-217aa. This section also limits the amount of tax credits that may be applied to the corporation business tax.

Line 1 - Enter the amount from Form CT-1120, *Schedule C*, Line 4.

Line 2 - Enter the amount from Form CT-1120K, Part I-A, Line 1, Column B. Do not exceed the amount on Line 1.

Line 3 - Enter the creditable corporation business tax balance. Subtract Line 2 from Line 1. Enter the result on Line 3.

Line 4 - Enter the amount from Form CT-1120K, Part I-B, Line 5, Column B. Do not exceed the amount on Line 3.

Line 5 - Enter the creditable corporation business tax balance. Subtract Line 4 from Line 3. Enter the result on Line 5.

Line 6 - Enter the amount from Form CT-1120K, Part I-C, Line 14, Column B. Do not exceed the amount on Line 5.

Line 7 - Enter the creditable corporation business tax balance. Subtract Line 6 from Line 5. Enter the result on Line 7.

Line 8 - Enter the amount from Form CT-1120K, Part I-D, Line 29, Column C. Carryforward credits that expire first should be claimed before any credit carryforward that will expire later or not at all. Do not exceed the amount on Line 7.

Line 9 - Enter the creditable corporation business tax balance. Subtract Line 8 from Line 7. Enter the result on Line 9.

Line 10 - Enter the amount from Form CT-1120K, Part I-E, Line 30, Column C. Do not exceed the amount on Line 9. Carryforward credits that expire first should be claimed before any credit carryforward that will expire later.

Line 11 - Add Part II, Lines 2, 4, 6, 8, and 10. Enter the total here and on Form CT-1120, *Schedule C*, Line 5. Do not exceed amount on Line 1.

Part III — Tax Credits Applied to Taxes Other Than Corporation Business Tax

Some tax credits may be applied to taxes other than the corporation business tax. This section enables a corporation to account for any credits applied to other taxes. The following is a list of other taxes to which you may be able to apply these credits:

- Domestic and foreign insurance premiums tax under Chapter 207;
- Health care centers tax under Chapter 207;
- Hospital and medical services tax under Chapter 207;
- Unrelated business income tax under Chapter 208a;
- Air carrier tax under Chapter 209;
- Railroad companies tax under Chapter 210;
- Express, telegraph or cable and community antenna television system companies tax under Chapter 211;
- Utility companies tax under Chapter 212;
- Public service companies tax under Chapter 212a; or
- Surplus lines brokers tax under Chapter 701d.

Enter the name of the tax to which you are applying the tax credit. If you are applying tax credits to more than one tax other than corporation business tax, duplicate Part III for each tax type and attach to Form CT-1120K.

Line 1 - Enter the creditable amount of tax from the appropriate tax return on Line 1. The amount of tax credits allowable against the insurance premiums and health care center taxes may not exceed 70% of the amount of tax due.

Line 2 - Enter the amount from Form CT-1120K, Part I-B, Line 5, Column C. Do not exceed the amount on Line 1.

Line 3 - Subtract Line 2 from Line 1. Enter the result on Line 3.

Line 4 - Enter the amount from Form CT-1120K, Part I-C, Line 14, Column C. Do not exceed the amount on Line 3.

Line 5 - Subtract Line 4 from Line 3. Enter the result on Line 5.

Line 6 - Enter the amount from Form CT-1120K, Part I-D, Line 29, Column D. Do not exceed the amount on Line 5.

Line 7 - Subtract Line 6 from Line 5. Enter the result on Line 7.

Line 8 - Enter the amount from Form CT-1120K, Part I-E, Line 30, Column D. Do not exceed the amount on Line 7.

Line 9 - Add Part III, Lines 2, 4, 6, and 8. Enter the total here and on the appropriate tax return. Do not exceed the amount on Line 1. If the taxpayer is claiming a tax credit against more than one tax type, attach a duplicate Form CT-1120K and applicable tax credit forms.

Form CT-1120 EXT Application for Extension of Time to File Corporation Business Tax Return

- See Instructions on Reverse -

ENTER INCO	OME YE	AR	BEGINNING		5, AND	ENDI	NG ►				
TAXPAYER	Corpora	ation I	lame					CTT	ax Re	egistration Nur	nber
(Please	Numbe	r and	Street		PO Bo	x		DRS	Use (Only 	20
type	City or	Town		State	ZIP Co	ode			ral Fi	mployer ID Nu	-
or print)	eny en							Teue			liber
	REQ	UES	T FOR A SIX-MONTH I	EXTENSION TO FILE FORM	CT-112	20, FC	ORM CT-1120CR	, OR F	ORM	CT-1120U	
				ed. (See instructions on reve		appli	cation for an exte	ension (of tim	e to file, whethe	r or not an
				ctober 1, 2006, to file a Co ar ending			rporation Busine	ss Tax	Retu	rn for calendar	year 2005
				l Form 7004, Application for Au year 2005, or for fiscal year	utomatic	6-Mo	onth Extension of	Time to	File C	Certain Business	Income
				ending	·		Yes 🗖 No)			
If NO, the rea	ason for	the	Connecticut extension is								
Are you filing	g a co	mbi			see Spe	ecial	Instructions on	reverse	e.)		
Are you filing	-	-	return?	Yes 🗖 No (If Yes , s	see Spe	ecial	Instructions on	reverse	e.)		
TENTATIVE	RETU	RN									
		1.		due for this income year (Minin			,		1.		00
	2. For Future Use										
		3. Total amount of tax due for this income year					3.		00		
		4.	Multiply Line 3 by 30% (.	30)		4.		00			
		5.	Multiply the number of co	ompanies included by \$250	[5.		00			
		6.	Enter the greater of Line	e 4 or Line 5					6.		00
Computat	tion	7.	Tax Credit Limitation (Subtract Line 6 from Line 3.)						7.		00
		8.	Tax credits (Do not exceed amount on Line 7.)						8.		00
		9.	Balance of tax payable (lance of tax payable (Subtract Line 8 from Line 3.)					9.		00
		10.	Payment of estimated tax	x	[10.		00			
		11.	Overpayment from prior	year	[11.		00			
		12.	Total payments (Add Lin	e 10 and Line 11.)					12.	///////////////////////////////////////	00
		13.	Balance due with this	return (Subtract Line 12 from	1 Line 9.)		►	13.		00
				Revenue Services. Write heck to return with paper clip. I				ticut T	ax R	egistration Nu	mber and
Mail to: D F) PO Box	nen 2974	t of Revenue Services		E: If th	e du	e date falls on a the next busine				al
DECLARATI and belief, it is	ION: 1 of true, con	declar mplet	re under penalty of law that I h e, and correct. I understand	nave examined this return (including the penalty for willfully delivering a both. The declaration of a paid pre	a false ret	turn to	the Department of	Revenue	e Servi	ices is a fine of not	t more than
has any knowle	edge.							1			
SIGN HERE	Jorporat	e Oli	icer's Name (Print)	Corporate Officer's Signature			Date		-	DRS contact the n below about t	
Keep a T copy	Title Telephone Number					5110 W	See instruction	No			
of this F return for	Paid Pre	parei	's Name (Print)	Paid Preparer's Signature		,	Date		Prepa	rer's SSN or PTIN	,
your records F	Firm's Na	ame	and Address	1	FEIN]		Telep	hone Number	

Form CT-1120 EXT Instructions

Purpose

Use Form CT-1120 EXT, Application for Extension of Time to File Corporation Business Tax Return, to request a six-month extension to file Form CT-1120, Corporation Business Tax Return, Form CT-1120CR, Combined Corporation Business Tax Return, or Form CT-1120U, Unitary Corporation Business Tax Return. It is not necessary to include a reason for the Connecticut extension request if an extension on federal Form 7004, Application for Automatic 6-Month Extension of Time to File Certain Business Income Tax, Information, and Other Returns, was filed with the Internal Revenue Service.

If federal Form 7004 was not filed, the corporation may apply for a six-month extension to file the Connecticut Corporation Business Tax Return if there is reasonable cause for the request.

To get a Connecticut filing extension the corporation MUST:

- Complete Form CT-1120 EXT in its entirety;
- File it by the first day of the fourth month following the close of the income year; and
- Pay the amount shown on front, Line 13.

Form CT-1120 EXT only extends the time to file the Connecticut Corporation Business Tax Return. Form CT-1120 EXT does not extend the time to pay the amount of tax due.

Interest is assessed at 1% (.01) per month or fraction of a month on any underpayment of tax computed from the first day of the fourth month following the close of the income year. The penalty for underpayment of tax is 10% (.10) of the tax due or \$50, whichever is greater.

A taxpayer that has been granted a filing extension may avoid a late payment penalty if the outstanding balance due is 10% or less **and** is paid with the filing of the Connecticut Corporation Business Tax Return. If no tax is due, the Commissioner of Revenue Services may impose a \$50 penalty for the late filing of any return or report that is required by law to be filed.

When to File Form CT-1120 EXT: File Form CT-1120 EXT on or before the first day of the month following the due date of the company's corresponding federal income tax return for the income year (April 1 for calendar year taxpayers). In the case of any company that is not required to file a federal income tax return for the income year, the Connecticut corporation business tax return must be filed on or before the first day of the fourth month following the end of the income year. If the due date falls on a Saturday, Sunday, or legal holiday, the next business day is the due date. DRS may submit your check to your bank electronically.

Mail to: Department of Revenue Services PO Box 2974 Hartford CT 06104-2974

Limit on Credits: Effective for income years beginning on or after January 1, 2002, the amount of tax credit or credits otherwise allowable against the corporation business tax for any income year shall not exceed 70% of the amount of tax due under the corporation business tax prior to the application of tax credits. *Conn. Gen. Stat. §*12-217zz

Minimum Tax Change: No tax credit allowed against the corporation business tax shall reduce a company's minimum tax to an amount less than \$250. *Conn. Gen. Stat. §12-219*

Surtax: For income years beginning on or after January 1, 2005, and prior to January 1, 2006, the surtax **does not** apply. *2005 Conn. Pub. Acts 251, §62 & 63.*

Required Information: Enter the beginning and ending dates of the corporation's income year, corporate name, address, Connecticut Tax Registration Number, and Federal Employer Identification Number (FEIN).

Signature: An officer of the corporation must sign this form.

Paid Preparer Signature: Anyone who is paid to prepare the return must sign and date it. Paid preparers must also enter their Social Security Number or Preparer Tax Identification Number (PTIN), their firm's FEIN, and their firm's address and telephone number in the spaces provided.

Others Who May Sign: Anyone (including attorneys, accountants, and enrolled agents) with a signed Power of Attorney may sign for the corporation in place of a corporate officer.

Special Instructions — **Combined Tentative Corporation Business Tax Return:** If two or more affiliated corporations electing to file a Combined Corporation Business Tax Return apply for an extension, complete the schedule below. Attach a list of additional corporations if needed.

Form CT-1120CC, Combined Return Consent, must be attached to this Form CT-1120 EXT for the initial income year an affiliate is included. The election to file a Combined Corporation Business Tax Return will require the filing of a Combined Corporation Business Tax Return for five successive income years.

Check here for:	Addition	Deletion of Affiliates (Attach explana	tion)	
Affiliate Name		CT Tax Registration Number	Federa	al Employer ID Number

Special Instructions — **Unitary Filers**: If two or more affiliated corporations electing to file a Unitary Corporation Business Tax Return apply for an extension, complete Column A and Column B *only*, of the schedule below. Attach a list of additional corporations if needed.

Complete This Schedule if Filing a Unitary or Combined Corporation Business Tax Return

	COLUMN A	COLUMN B	COLUMN C	COLUMN D	COLUMNE	COLUMN F
NO.	Affiliated Corporations Included in This Combined Return:	CT Tax Registration No.	Tentative Amount of Tax	Tax Credits	Overpayment From Prior Year	Payments of Estimated Tax
1	COMMON PARENT OR DESIGNATED CT PARENT:	-000				
2		-000				
3		-000				
4		-000				
5		-000				
6		-000				
7		-000				
8		-000				

Form CT-1120U

Unitary Corporation Business Tax Return

ENTER INCOME YEAR BEGINNING ►	,20	05, AND ENDING ►				
Total Assets 00 Name of Parent or Designated	d Connecticut Parer	nt Corporation			ent or Designated CT Pare necticut Tax Registration Num	
Gross Receipts 00 Address Number a	und Street	PO Box		COIII		
NAICS Code (see instructions)		FO BOX			llas Orbi	
City or Town		State ZIP Code		DRS	Use Only	•
Audited By D F D O				F	20	J
Check All Applicable Boxes				Fede	eral Employer IDNumber	
1. Change of: Closing Month Address						
2. Unitary Return Status: 🗍 Final Return 🗍 Short Period	I Return					
3. Has any corporation within the group:	Withdrawn	▶ Merged/Reorganized (Ent	ter sur	vivor	's CT Tax Reg#)	
4. Is this the first year this group is filing a unitary return?		Yes (Attach Form CT-1120Q a		rm C	, _	
 Does any nexus company pay interest to a related memil Is the unitary group exchanging R & D tax credits? 		Yes (Attach Form CT-1120AB) Yes (Attach Form CT-1120 XC			☐ No ☐ No	
7. Is the unitary group annualizing its income?		Yes (Attach Form CT-1120)	•••			
8. Is any corporation filing Form CT-1120 PIC?		Yes (Attach Form CT-1120 PIC))		🗖 No	
Schedule of Corporations Included in The Unitary Retur	rn (If additional line	s are needed, attach a schedule	e.)			
Corporation Name	Nexus With CT (√)	CT Tax Registration Nun	nber		Federal Employer ID Nu	mber
1. Common Parent or Designated Connecticut Parent		•	— 0	00		
2.		•	— 0	00		
3.		•	- 0			
Tax registration number must be included for parent and all affil	iates (if applicable).					
Minimum Tax Calculation						
1. Enter the total number of corporations included in this	unitary return			1		
2. Minimum Tax (Multiply Line 1 by \$250.)	-					00
					al Pavanua Carries	00
- Attach a Complete Copy of Form 112	-	Schedules as Flied with t	ine in	tern	al Revenue Service –	
Schedule A – Computation of Tax on Net Incom 1. Net income (<i>Schedule D</i> , Line 18)				1		00
 Apportionment fraction (Form CT-1120A, Schedule F 				2	0.	00
3. Connecticut net income (Multiply Line 1 by Line 2.)				3	0.	00
4. Operating loss carryover (See instructions.)				4		00
 5. Income subject to tax (Subtract Line 4 from Line 3.) 				5		00
 6. TAX: Multiply Line 5 by 7.5% (.075). 			-	6		00
Schedule B – Computation of Minimum Tax on						00
1. Minimum tax base (<i>Schedule E</i> , Line 6, Column C)			. ►	1		00
2. Apportionment fraction (Form CT-1120A, Schedule S				2	0.	
3. Multiply Line 1 by Line 2.				3	-	00
 Number of months covered by this return 				4		
5. Multiply Line 3 by Line 4, divide the result by 12				5		00
6. TAX: (3 and 1/10 mills per dollar) Multiply Line 5 by .00				6		00
Schedule C – Computation of Amount Payable	,		-	1-1		
1a. Tax (Greater of Schedule A, Line 6; Schedule B, Line		ax)	►	1a		00
1b. For Future Use						
1c. Recapture of Tax Credits (See instructions.)						00
1. Total Tax (Enter the total of Line 1a and Line 1c. If no t				1		00
2. Multiply Line 1 by 30% (0.30)		·	►	2		00
3. Enter the greater of Line 2 or <i>Minimum Tax.</i>				3		00
4. Tax Credit Limitation (Subtract Line 3 from Line 1.)						00
5. Tax Credits (Form CT-1120K, Part II, Line 11. See in						00
6. Balance of tax payable (Subtract Line 5 from Line 1.)		,				00
7a. Paid with application for extension (Form CT-1120 E						00
7b. Paid with estimates (Forms CT-1120 ESA, ESB, ESC						00
7c. Overpayment from prior year						00
7. Tax Payments (Enter the total of Lines 7a, 7b, and 7			-			00
8. Balance of tax due (overpaid) (Subtract Line 7 from Li	,					00
9. Add Penalty ► (9a)0 Interest ► (9b)				9		00
10. Amount to be credited to 2006 estimated tax \blacktriangleright (10a) _				10		00
11. Balance due with this return (Add Line 8 and Line						00
Make check payable to: Commissioner of Revenue Service				··		00
Mail to: Department of Revenue Services		oran mar paper onp. Do not stap				
PO Box 2974, Hartford CT 06104-	2974					

Scl	hedule	D – Computation of Net Income								
1.	Federal	taxable income (loss) before net operatir	ng loss and special deductions.			▶ 1				00
2.	Interest i	ncome wholly exempt from federal tax				▶ 2				00
3.	3. Unallowable deduction for corporation tax (Schedule F, Line 8)									00
4.	Interest of	expenses paid to a related member (For	m CT-1120AB, Part I A, Line 1)			▶ 4				00
5.	Intangible	e expenses and costs paid to a related m	ember (Form CT-1120AB, Part I	B, Line 1)		▶ 5				00
6.	Federal	bonus depreciation (See instructions.)				▶ 6				00
7. '	Total (A	Add Lines 1 through 6.)				▶ 7				00
8.	Dividend	deduction (Form CT-1120 ATT, Sched	ule I, Line 4)			▶ 8				00
		oss carryover (if not deducted in comput								00
10.	Capital g	ain from sale of preserved land				▶ 10				00
11.	Federal	bonus depreciation recovery (Form CT-	1120 ATT, Schedule J, Line 7)			▶ 11				00
12.	Exceptio	ns to interest add back (Form CT-1120A	B, Part II A, Line 1)			▶ 12				00
		ns to interest add back (Form CT-1120A								00
		ns to interest add back (Form CT-1120A								00
	-	ns to add back of intangible expenses pa								
	•	T-1120AB, Part II B, Line 1)								00
		ttach explanation.)								00
		Add Lines 8 through 16.)								00
18.	Net Inco	me (Subtract Line 17 from Line 7. Ente	r here and on Schedule A, Line	1.)		▶ 18				00
Scl	hedule	E – Computation of Minimum Tax	Base	Column A		Co	lumn B		Column (C
		(See instructions.)		Beginning of Y	ear	Enc	l of Year			
1. (Capital s	tock (Federal Schedule L, Line 22a and L	_ine 22b)		00			00	(Column A p	
		and undivided profits (Federal Schedule L	,		00			00	Column B)	
		reserves (Attach schedule.)			00			00	Divided by	2
4.	Total (Ac	ld Lines 1, 2, and 3.) Enter average in Co	lumn C		00			00		00
		of stock of private corporations (attach sche			00			00		00
	-	(Subtract Line 5, Column C, from Line 4, 0		hedule B, Line 1.)						00
Se	hedule	– Taxes				<u> </u>	olumn A		Column B	
	Payroll	Тихоо						00		/////
	Real prop	ertv.						00		HHA
	Personal							00		
	Sales and							00		
		ee instructions.)						00		
		cut corporation business (Deducted in the	computation of federal taxable	ncome)		///////		////		00
		measured by income or profits imposed								00
(Deducted	d in the computation of federal taxable ind	come). Attach schedule.							00
		llowable deduction for corporation busine								
(4	Add Line	6 and Line 7, Column B. Enter here and	on <i>Schedule D</i> , Line 3.)							00
Decl	eclaration: I declare under penalty of law that I have examined this return (including any accompanying schedules and statements) and, to the best of my knowledge and belief, it is true, complete, and correct. I understand the penalty for willfully delivering a false return or document to DRS is a fine of not more than \$5,000, or imprisonment for not more than five years, or both. The declaration of a paid preparer other than the taxpayer is based on all information of which the preparer has any knowledge.									
		Corporate Officer's Name (Print)	Corporate Officer's Signature		Date		May	DRS	contact the prep	arer
SIG							show	n be	elow about this	
		Title		Telephone N	umber		retur	n?	Yes 🗌 No 🗌	ן ר
	a copy	Paid Preparer's Name (Print)	Paid Preparer's Signature		Date		Prenz	arer's	SSN or PTIN	
	f this urn for									
	and a second sec	Firm's Name and Address		FEIN	1		Teler	hone	e Number	
							()		

Form CT-1120U Back (Rev. 12/05)

Schedule C - Exception for Interest Paid to Related Members Subject to Tax in Foreign Nations

Was any interest paid, accrued, or incur force a comprehensive income tax treaty	red to a related member in a foreign i	nation which has in	🗌 Yes	🗖 No				
If the answer to the above question is "Yes," complete the following schedule. If the answer to the above question is "No," the taxpayer does not qualify for this exception.								
Name of Related Member	Name of Foreign Nation	Description of Trea	aty Amo	unt Deducted				
1.				00				
2.				00				
3.				00				
4.				00				
5. Total. Enter here and on Part II A, Li	ne 3			00				

PART IV - UNITARY ELECTION

If a taxpayer is subject to the interest expenses add back, the tax members of the unitary group, provided the taxpayer clearly	
transactions among the included corporations. The election to file successive income years.	

Does the taxpayer file on a unitary basis in another state?		🗖 No
If the answer to the above question is "Yes," are all the same companies that are filing on a unitary basis in another state included in the Connecticut Form CT-1120U, Unitary Corporation Business Tax Return?		🗖 No

If "Yes," the taxpayer may elect to file on a unitary basis subject to the following:

- The unitary group must file on Form CT-1120U, located on the DRS Web site;
- The unitary group must use a three factor apportionment formula consisting of property, payroll, and double weighted gross receipts under Conn. Gen. Stat. §12-218(c);
- Each corporation included in the unitary group is subject to the \$250 minimum tax;
- The unitary group is subject to the 25% (.25) surtax. The surtax does not apply to the \$250 minimum tax;
- The unitary group may not use net operating losses that have been carried forward. Only losses incurred by the unitary group in the first year of the unitary election (and thereafter) can be used on the unitary return;
- The unitary group may not use credits that have been carried forward. Only credits earned by the unitary group in the first year of the unitary election (and thereafter) can be used on the unitary return;
- The unitary group must complete Form CT-1120Q, Connecticut Corporate Unitary Questionnaire, located on the DRS Web site. The questionnaire must be attached to Form CT-1120U; and
- The election to file on a unitary basis is irrevocable for five successive income years.

PART V - INTANGIBLE EXPENSES AND COSTS WITH A RELATED MEMBER

1.		the taxpayer deduct intangible expenses and costs in connection with a transaction with a ted member involving:						
	a)	The direct or indirect acquisition, use, maintenance or management, ownership, sale, exchange, or any other disposition of intangible property;		Yes	🗖 No			
	b)	Factoring transactions or discounting transactions;		Yes	🗖 No			
	c)	Royalty, patents, technical and copyright fees; or		Yes	🗖 No			
	d)	Licensing fees?		Yes	🗖 No			
2.	tran	the taxpayer deduct directly or indirectly, interest expenses and costs in connection with a saction with a related member that involved the direct or indirect acquisition, maintenance, nagement, ownership, sale, exchange, or disposition of intangible property?		Yes	🗖 No			
	If the answer to any of the above questions is "Yes," the total expenses must be added back and reported on Part I B, Line 1; and Form CT-1120. Schedule D, Line 5.							

Schedule A

1.	Did the related member during the same income year directly or indirectly pay the amount deducted to an unrelated third-party?)		
2.	Did the taxpayer and the Commissioner agree in writing that the taxpayer did not have to add back expenses?					s 🗍 No		
If	If the answer to either of the above questions is "Yes," complete the schedule below:							
Name of Related Member FEIN						Amount Deducted		
1.						00		
2.	·					00		
3.						00		
4.						00		
5. Total. Enter here and on Part II B, Line 1						00		

Form CT-1120U

Unitary Corporation Business Tax Return

	AR BEGINNING ►_		,20	005, AND ENDING ►_				
Total Assets	00 Name of Parent	or Designated Con	necticut Parei	nt Corporation			rent or Designated CT Pa necticut Tax Registration Nur	
Gross Receipts	00 Address	Number and St	reet	PO E			meeueut rax negistration Nur	11001
NAICS Code (see instru		Number and St	leel	FOE	Box		O Haa Ordu	
	City or Town			State ZIP 0	Code	DR	S Use Only	
Audited By						-	2	20
Check All Applica						Fed	leral Employer IDNumber	
	ing Month 🔲 Address							
• —	us: 🗍 Final Return 🚺		rn					
	within the group:							
	this group is filing a ur			Yes (Attach Form CT- Yes (Attach Form CT-		orm	, 1	
	mpany pay interest to a exchanging R & D tax			Yes (Attach Form CT-	,		No No	
	o annualizing its income			Yes (Attach Form CT-	,			
8. Is any corporation	filing Form CT-1120 PIC	C?		Yes (Attach Form CT-	1120 PIC)		🗖 No	
Schedule of Corpor	ations Included in The	Unitary Return (If a	dditional line	s are needed, attach a	schedule.)			
	Corporation Name		Nexus With CT (√)	CT Tax Registra	tion Number		Federal Employer ID N	umber
1 Common Parent or	Designated Connecticut I	Parant	with CT (V)		0	00		
	Designated Connecticut i	arent			-			
2.					— 0	00		
3.				•	— 0	00		
-	er must be included for pa	rent and all affiliates (i	if applicable).					
Minimum Tax Cal	culation						1	
1. Enter the total nur	mber of corporations in	cluded in this unitar	ry return		•	1		
2. Minimum Tax (Mu	Itiply Line 1 by \$250.)				►	2		00
– Attac	h a Complete Copy	of Form 1120 In	cluding all	Schedules as Filed	d With the li	nter	nal Revenue Service –	
Schedule A – C	Computation of Tax	on Net Income						
1. Net income (Sche	edule D, Line 18)				····· ►	1		00
2. Apportionment fra	action (Form CT-1120)	A, Schedule R)				2	0.	
3. Connecticut net ir	ncome (Multiply Line 1 b	oy Line 2.)				3		00
4. Operating loss ca	arryover (See instructio	ons.)			►	4		00
5. Income subject to	tax (Subtract Line 4 fro	om Line 3.)			►	5		00
6. TAX: Multiply Line	e 5 by 7.5% (.075)					6		00
	Computation of Mini							
1. Minimum tax base	e (<i>Schedule E</i> , Line 6, C	olumn C)			►	1		00
2. Apportionment fra	action (Form CT-1120)	A, Schedule S)			►	2	0.	
3. Multiply Line 1 by	Line 2				►	3		00
4. Number of month	is covered by this retur	n			►	4		
5. Multiply Line 3 by	Line 4, divide the resul	t by 12			►	5		00
6. TAX: (3 and 1/10	mills per dollar) Multiply	y Line 5 by .0031. (N	/laximum tax	for <i>Sch. B</i> is \$1,000,00	00) 🕨	6		00
	Computation of Amo							
1a. Tax (Greater of S	Schedule A, Line 6; Sc	<i>hedule B</i> , Line 6; or	r Minimum T	ax)	►	1a	,,,,,,,,,,,,,,,,,,,,,,,,,,,,,,,,,,,,,,,	00
	c Credits (See instructi	,				1c		00
1. Total Tax (Enter	the total of Line 1a and	Line 1c. If no tax cre	edits claimed,	also enter on Line 6.)		1		00
2. Multiply Line 1 by	30% (0.30)				►	2		00
3. Enter the greater	of Line 2 or Minimum	Тах			►	3		00
4. Tax Credit Limitat	tion (Subtract Line 3 fro	m Line 1.)			►	4		00
5. Tax Credits (For	m CT-1120K, Part II, Li	ine 11. See instructi	ions. Do not	exceed amount on L	_ine 4.) ►	5		00
6. Balance of tax pa	ayable (Subtract Line 5	from Line 1.)			►	6		00
	tion for extension (For							00
	es (Forms CT-1120 ES							00
	m prior year							00
	Enter the total of Lines				F			00
•	ie (overpaid) (Subtract	,						00
	a)00 Interes					9		00
	dited to 2006 estimated					10		00
	th this return (Add Lin					-		00
	Commissioner of Re	· · · · · · · · · · · · · · · · · · ·						00
Mail to:	Department of Reve			eturn with paper clip. Do	noi siapie.)			
	PO Box 2974, Hartfo							

Schedule D – Computation of Net Income										
1.	Federal	taxable income (loss) before net operatir	ng loss and special deductions.			▶ 1				00
2.	Interest i	erest income wholly exempt from federal tax								00
3.	Jnallowable deduction for corporation tax (Schedule F, Line 8)					▶ 3				00
4.	Interest expenses paid to a related member (Form CT-1120AB, Part I A, Line 1)					▶ 4				00
5.	Intangible expenses and costs paid to a related member (Form CT-1120AB, Part I B, Line 1)					▶ 5				00
6.	Federal bonus depreciation (See instructions.)					▶ 6				00
7. '	Total (Add Lines 1 through 6.)									00
8.	Dividend	deduction (Form CT-1120 ATT, Sched	ule I, Line 4)			▶ 8				00
		oss carryover (if not deducted in comput								00
10.	Capital g	ain from sale of preserved land				▶ 10				00
11.	Federal	bonus depreciation recovery (Form CT-	1120 ATT, Schedule J, Line 7)			▶ 11				00
12.	Exceptio	ns to interest add back (Form CT-1120A	AB, Part II A, Line 1)			▶ 12				00
		ns to interest add back (Form CT-1120A								00
		ns to interest add back (Form CT-1120A								00
	-	ns to add back of intangible expenses pa								
	•	T-1120AB, Part II B, Line 1)								00
		ttach explanation.)								00
		Add Lines 8 through 16.)								00
18.	Net Inco	me (Subtract Line 17 from Line 7. Ente	r here and on Schedule A, Line	1.)		▶ 18				00
Scl	hedule	E – Computation of Minimum Tax	(Base	Column A		Co	lumn B		Column (C
		(See instructions.)		Beginning of Y	ear	Enc	l of Year			
1. (Capital s	tock (Federal Schedule L, Line 22a and L	_ine 22b)		00			00	(Column A p	
		and undivided profits (Federal Schedule L	'		00			00	Column B)	
		reserves (Attach schedule.)			00			00	Divided by .	2
4	Total (Ac	ld Lines 1, 2, and 3.) Enter average in Co	lumn C		00			00		00
		of stock of private corporations (attach sche			00			00		00
	-	(Subtract Line 5, Column C, from Line 4, 0		hedule B, Line 1.)						00
Se	hedule	– Taxes				<u> </u>	olumn A		Column B	
	Payroll	Тахоо						00		/////
	Real prop	perty.						00		
	Personal							00		
	Sales and							00		
		ee instructions.)						00		
		cut corporation business (Deducted in the	computation of federal taxable i	ncome)		///////		////		00
		measured by income or profits imposed								00
(Deducted	d in the computation of federal taxable in	come). Attach schedule.							00
		llowable deduction for corporation busine								
(4	Add Line	6 and Line 7, Column B. Enter here and	on <i>Schedule D</i> , Line 3.)							00
Declaration: I declare under penalty of law that I have examined this return (including any accompanying schedules and statements) and, to the best of my knowledge and belief, it is true, complete, and correct. I understand the penalty for willfully delivering a false return or document to DRS is a fine of not more than \$5,000, or imprisonment for not more than five years, or both. The declaration of a paid preparer other than the taxpayer is based on all information of which the preparer has any knowledge.										
		Corporate Officer's Name (Print) Corporate Officer's Signature Date					May DRS contact the prep			arer
SIG	N HERE	ERE					shown below about this			
		Title Telephone Number					r return? Yes			
Keep a copy of this		Paid Preparer's Name (Print)	Paid Preparer's Signature Date				Preparer's SSN or PTI			
	urn for									
	and a second sec	Firm's Name and Address FEIN					Telep	hone	Number	
					()				

Form CT-1120U Back (Rev. 12/05)

(Rev. 12/05)

Form CT-1120U

Unitary Corporation Business Tax Return Instructions

GENERAL INFORMATION

Who May File Form CT-1120U

Form CT-1120U, *Unitary Corporation Business Tax Return*, may be filed by a taxpayer in two situations:

1. Taxpayer is subject to interest add back.

If the taxpayer in computing net income under Conn. Gen. Stat. §12-217, is required to add back otherwise deductible interest expenses and costs directly or indirectly paid, accrued, or incurred to one or more related members, the taxpayer may elect to calculate its tax on a unitary basis using Form CT-1120U, including all members of the unitary group provided there are substantial intercorporate business transactions among such included corporations. *(See 2003 Conn. Pub. Acts 6, §78 (June 30 Spec. Sess.))*; **or**

2. Taxpayer petitions for and is granted approval by the Commissioner of Revenue Services (Commissioner) to file on a unitary method.

If the taxpayer petitions the Commissioner to file a combined corporation business tax return on a unitary basis, because the statutory method of determining the taxpayer's combined measure of the tax is deemed by the taxpayer to unfairly attribute an undue proportion of its taxable income or minimum tax base to Connecticut, and the petition is granted by the Commissioner, the taxpayer must calculate its tax as stated in the Commissioner's letter, filing Form CT-1120U.

Definition of a Unitary Business

A **Unitary Business** is characterized by significant flows of value evidenced by factors such as those described in *Mobil Oil Corp. v. Vermont*, 445 U.S. 425 (1980): functional integration, centralization of management, and economies of scale. These factors provide evidence of whether the business activities operate as an integrated whole or exhibit substantial mutual interdependence. Facts suggesting the presence of the factors mentioned above should be analyzed in combination for their cumulative effect and not in isolation.

Consent and Notice of Election

Each corporation that consents to be included in a Unitary Corporation Business Tax Return must submit **Form CT-1120CC**, *Combined Return Consent*, for the initial income year for which the election is being made. The election to file a unitary return must be made by the electing corporations not later than the due date or the extended due date of the returns for which the election is made. The election to file a unitary return must be in effect for at least five income years, and will continue in effect thereafter until it is revoked.

Change of Election

Any corporation that has elected to file a unitary return may subsequently revoke its election; however, the revocation will not be effective before the fifth income year immediately following the initial income year in which the corporation elected to file a unitary return. The election to discontinue the unitary filing must be submitted in writing on **Form CT-1120CC-R**, *Revocation of Election and Consent to File Combined Corporation Business Tax Return*, by each corporation included in the unitary return. The election must be made by the electing corporations by the due date or the extended due date of the return for the initial income year for which the election is made.

Calculation of the Unitary Tax

The unitary return is subject to the following:

- The unitary group must meet the definition of a unitary business as set forth above;
- The unitary tax is calculated using water's edge combined reporting;
- The unitary group must use a three factor apportionment formula consisting of property, payroll, and double weighted gross receipts under Conn. Gen. Stat. §12-218(c);
- Each corporation included in the unitary group is subject to the minimum tax under Conn. Gen. Stat. §12-219; and
- The unitary group must calculate the capital base tax under Conn. Gen. Stat. §12-219 on a unitary basis. In calculating the capital base tax, intercompany stock holdings should be eliminated;

Special Instructions for First Year Unitary Filers

- The unitary group cannot use net operating losses that have been carried forward from returns filed prior to the establishment of the Connecticut unitary group. Only losses incurred by the unitary group in the first year of the unitary return (and thereafter) can be taken on the unitary return;
- The unitary group cannot use tax credits that were earned prior to the establishment of the Connecticut unitary group. Only tax credits earned

by the unitary group in the first year of the unitary return (and thereafter) can be claimed on the unitary return; **and**

 If the taxpayer elects to file on a unitary basis, the election is irrevocable for five successive income years.

General Computation

The unitary tax shall be measured by the combined entire net income of all the corporations included in the return as if they were one corporation. In computing combined entire net income, intercorporate dividends shall be eliminated. The combined entire net income of such corporations shall be apportioned to Connecticut as if they were one corporation, and the provisions of Conn. Gen. Stat. §12-223b governing intercompany rents and business receipts shall apply.

Attachments Required

Attach to Form CT-1120U, a complete copy of the federal consolidated return, including income statements and balance sheets, federal M-1 adjustments, and a schedule of intercompany eliminations as filed with the Internal Revenue Service (IRS).

Form CT-1120 must be completed and attached to Form CT-1120U, for each corporation included in the unitary group.

Form CT-1120Q, *Connecticut Corporate Unitary Questionnaire*, must be completed and attached to Form CT-1120U.

Form CT-1120AB, Add Back and Exceptions to Add Back of Interest and Intangible Expenses, must be completed and attached to Form CT-1120U if applicable.

All applicable tax credit forms, schedules, any other required forms, and any letters of approval or eligibility received from the agency administering the tax credit must be attached to and made part of this tax return for each corporation included in the unitary group.

When to File Form CT-1120U

Every corporation must file a return on or before the first day of the month following the due date of the company's corresponding federal income tax return for the income year (April 1 for calendar year taxpayers). In the case of any company that is not required to file a federal income tax return for the income year, the Connecticut unitary corporation business tax return is due on or before the first day of the fourth month following the end of the income year. If the due date falls on a Saturday, Sunday, or legal holiday, the next business day is the due date. The return will meet the timely filed and timely payment rules if the U.S. Postal Service cancellation date, or the date recorded or marked by a designated private delivery service (PDS) using a designated type of service, is on or before the due date. Not all services provided by these designated PDSs qualify.

The following are the designated PDSs and designated types of service at the time of publication:

DHL Expr DHL Same I DHL Next D DHL Next D DHL Next D DHL Next D DHL 2nd D	Day 10:30 a.m. Day 12:00 p.m. Day 3:00 p.m.				
Federal Express (FedEx) • FedEx Priority Overnight • FedEx Standard Overnight • FedEx 2Day • FedEx International Priority • FedEx International First	United Parcel Service (UPS) UPS Next Day Air UPS Next Day Air Saver UPS 2nd Day Air UPS 2nd Day Air A.M. UPS Worldwide Express Plus UPS Worldwide Express				

This list is subject to change. See **Policy Statement 2005(12**), *Designated Private Delivery Services and Designated Types of Service*.

If Form CT-1120U is filed late, see *Interest and Penalties* on Page 3, to determine if interest and penalty should be reported with this return.

Extension Request

To get an extension of time to file the annual return, the unitary group must file **Form CT-1120 EXT**, *Application for Extension of Time to File Corporation Business Tax Return*, not later than the first day of the month following the due date of the unitary group's corresponding federal income tax return for the income year (April 1 for calendar year taxpayers). In the case of any company not required to file a federal income tax return for the income year, the extension request must be filed on or before the first day of the fourth month following the end of the income year. Payment of the total tax due must be included with the request. The timely filing of Form CT-1120 EXT will automatically extend the due date for six months.

Form CT-1120 EXT extends *only* the time to file the unitary tax return; it does not extend the time to pay the tax. Interest on any tax not paid by the original due date is computed at 1% (.01) per month or fraction of a month.

Where to File

Make check or money order payable to the Commissioner of Revenue Services, and paper clip the check or money order to the front of the return. Do not staple. DRS may submit your check to your bank electronically. Mail Form CT-1120U to:

Department of Revenue Services PO Box 2974 Hartford CT 06104-2974

Payment only may be made electronically using *Fast-File*. Visit the DRS Web site at **www.ct.gov/DRS** for more information. A corporation must continue to submit paper returns to DRS.

Amended Returns

Any corporation within the group that fails to include items of income or deduction or makes any other error on a return must file an amended return using **Form CT-1120X**, *Amended Corporation Business Tax Return*. A copy of federal Form 1120X must be attached to substantiate any changes to federal net income.

Internal Revenue Service Changes

Corrections to taxable income by the IRS must be reported to the Commissioner of Revenue Services within 90 days after receipt of the final notice of correction from the IRS. All federal adjustments must be reported using Form CT-1120X. An extension request for reporting federal audit changes may be submitted in writing to the Commissioner of Revenue Services stating the reason additional time is required.

Estimated Tax Payments

Every corporation carrying on or having the right to carry on business in Connecticut whose estimated current year tax exceeds \$1,000 must pay estimated tax payments in four installments. See *General Instructions* on **Forms CT-1120 ESA, ESB, ESC,** and **ESD**, *Estimated Corporation Business Tax.* DRS mails four preprinted estimated tax payment coupons with instructions to corporation tax liability exceeding \$1,000 in the prior taxable year. If a corporation is not required to pay its estimated tax electronically, using these preprinted forms will ensure accuracy and timeliness in processing the corporation's estimated tax payments. These forms are also available on the DRS Web site at **www.ct.gov/DRS**

The required annual payment is the lesser of:

- 90% of the tax shown on the return for the income year, or, if no return is filed, 90% of the tax for such year; **or**
- 100% of the tax shown on the return for the previous income year without regard to any tax credit, if the previous income year was an income year of 12 months and if the company filed a return for the previous income year showing a liability for tax.

Estimated tax due dates (for calendar year filers):

1st Installment - March 15, 2006	
30% of prior year tax (without regard 27% of current year tax (includin	
2nd Installment - June 15, 2006	
70% of prior year tax (without regard 63% of current year tax (includir	,
3rd Installment - September 15, 2006	

80% of prior year tax (without regard to credits) or 72% of current year tax (including surtax)

4th Installment - December 15, 2006

100% of prior year tax o(without regard to credits) or 90% of current year tax (including surtax) If the due date falls on a Saturday, Sunday, or legal holiday, the next business day is the due date.

Electronic Payment of Estimated Corporation Business Tax

Corporations can use *Fast-File* to electronically file Forms CT-1120 ESA, ESB, ESC, and ESD, and pay the tax due. *Fast-File* is a quick, easy, and secure way to fulfill Connecticut tax responsibilities without paper or postage. Visit the DRS Web site at **www.ct.gov/DRS** and click on *File/Register Online*.

DRS recommends using *Fast-File* to electronically file. However, a corporation that does not otherwise choose to use *Fast-File* must use the preprinted coupons received from DRS. A corporation that does not receive preprinted estimated coupons should use the estimated coupons available on the DRS Web site.

DRS requires those taxpayers who paid tax in excess of \$10,000 the prior year to pay the current year liability electronically. For more information on making electronic payments, see **Informational Publication 2005(30)**, *Paying Connecticut Taxes by Electronic Funds Transfer.*

Interest

Interest is computed at 1% (.01) per month or fraction of a month on the underpayment of tax from the original due date of the return through the date of payment. Interest due on the underpayment of estimated tax is computed using **Form CT-1120I**, *Computation of Interest Due on Underpayment of Estimated Tax*. Interest on underpayment or late payment of tax **cannot** be waived.

Penalty for Late Payment or Late Filing

The penalty for late payment or underpayment of corporation business tax is 10% (.10) of the tax due or \$50, whichever is greater. If a request for a filing extension has been granted, a corporation may avoid a penalty for failure to pay the full amount due by the original due date if it:

- Pays at least 90% (.90) of the tax shown to be due on the return on or before the original due date of the return; **and**
- Pays the balance due with the filing of Form CT-1120, on or before the extended due date.

If no tax is due, DRS may impose a \$50 penalty for the late filing of any return or report required by law to be filed.

Penalty for Willful Failure to File or Pay

Anyone who willfully fails to pay the tax or file a return will be fined up to \$1,000 or imprisoned up to one year, or both, in addition to any other penalty.

Penalty for Willful Filing of a Fraudulent or Materially False Return

If you willfully file a tax return you know to be fraudulent or false in any material matter, you may be fined up to \$5,000 or imprisoned from one to five years, or both.

Penalty for Failure to Disclose Listed Transaction

For audits of corporation business tax returns beginning on or after January 1, 2006, a penalty of 75% of the amount of the deficiency may be imposed when it appears that any part of the deficiency is due to failure to disclose a listed transaction, as defined in Internal Revenue Code (I.R.C.) §6707A.

Waiver of Penalty

A taxpayer may be able to have its penalty waived if the failure to file or pay tax on time was due to a reasonable cause and was not intentional or due to neglect. Interest cannot be waived. Before a penalty waiver can be granted, all tax and interest must be paid. All requests must include:

- A clear and complete written explanation;
- The corporation name, Connecticut Tax Registration Number, and Federal Employer Identification Number (if applicable);
- The name of the original form filed or billing notice received;
- The taxable filing period; and
- Documentation supporting your explanation.

Attach the request to the **front** of the tax return or mail separately to:

Department of Revenue Services Penalty Waiver Unit PO Box 5089 Hartford CT 06102-5089

GENERAL INSTRUCTIONS

Complete this return in blue or black ink only.

Required Information

Enter the beginning and ending dates of the corporation's income year regardless of whether the corporation is a calendar year or fiscal year filer. Also, enter the corporation's Connecticut Tax Registration Number, Federal Employer Identification Number (FEIN), total assets (from the corporation's federal Form 1120, U.S. Corporation Income Tax Return, Schedule L, Line 15, Column (d)), gross receipts (net of returns and allowances from federal Form 1120, Line 1c), and North American Industry Classification System (NAICS) code for principal business activity, in the spaces provided at the top of Form CT-1120U.

NAICS Code for Principal Business Activity

Enter the appropriate business activity code as indicated on **Form CT-NAICS**, *NAICS Codes for Principal Business Activity for Connecticut Tax purposes*. Form CT-NAICS is available on the DRS Web site. General information concerning the classification of principal business activity under NAICS can also be found at www.census.gov.

Name and Address

Print or type the information requested in the space provided at the top of Form CT-1120U. Be sure to enter

the parent or designated Connecticut parent corporation's Connecticut Tax Registration Number and FEIN.

Check and Complete Applicable Boxes

1. Change of Closing Month or Address. Indicate any change to the end of the unitary group's filing period by checking off the proper box and attaching an explanation of the change.

To make any changes to the parent or designated Connecticut parent's corporation address, clearly print the new information, check the *Change of Address* box, and file **Form CT-8822C**, *Corporation Business Tax Change of Address*. If the *Change of Address* box is checked, a completed Form CT-8822C **must** be attached to Form CT-1120U.

2. Unitary Return Status. If this is the last year that the unitary group is filing a unitary return, check the *Final Return* box.

If the corporation is filing for a short period, check the *Short Period Return* box.

3. Check the corresponding box to indicate if any corporation within the group has dissolved, withdrawn, merged, or reorganized:

Dissolution

To properly dissolve a domestic corporation you must file a Certificate of Dissolution with the Connecticut Office of the Secretary of the State. A dissolved corporation **must** file a return for the period up to the date of legal dissolution or the date of the final liquidation of assets, whichever is later.

Any dissolved corporation that continues to conduct business **must** be included in Form CT-1120U and pay any taxes due. If a corporation has been dissolved by forfeiture and wishes to be reinstated, it must submit a written request for a tax clearance to:

Department of Revenue Services Corporation Office Audit Unit 25 Sigourney Street Hartford CT 06106-5032

The tax clearance and certificate of reinstatement must be filed with the Connecticut Office of the Secretary of the State.

Withdrawal From State

A foreign corporation that wishes to withdraw from Connecticut must file a written application for withdrawal with the Connecticut Office of the Secretary of the State. Any corporation that has withdrawn must file Form CT-1120 up to the date of withdrawal and pay any taxes due.

Mergers and Reorganizations

A corporation that has merged must file a written application with the Connecticut Office of the Secretary of the State. Any corporation that has merged must include a Form CT-1120 covering the period up to the date of merger and pay any tax due. For further information about withdrawal from the state, mergers and reorganizations, or dissolutions, contact the Connecticut Office of the Secretary of the State at 860-509-6000.

Any corporation that is reorganized must submit the details concerning the reorganization in writing and disclose the survivor's Connecticut Tax Registration Number. Mail to:

Department of Revenue Services PO Box 2937 Hartford CT 06104-2937

4. If this is the first year this group is filing a unitary return, check the corresponding box and attach Form CT-1120Q and Form CT-1120CC.

5. Check the corresponding box and attach Form CT-1120AB, if any nexus company within the unitary group pays interest to a related member.

6. Check this box if the unitary group is exchanging Research and Development tax credits available under Conn. Gen. Stat. §§12-217j or 12-217n, for a credit refund equal to 65% (.65) of the value of the credit, subject to certain limitations. Attach Form CT-1120RC, *Research and Experimental Expenditures Credit*, or Form CT-1120 RDC, *Research and Development Credit*, and Form CT-1120 XCH, *Application for Exchange of Research and Development or Research and Experimental Expenditures Tax Credits by a Qualified Small Business*.

7. Check this box if the unitary group is annualizing its income. Complete Form CT-1120I, and attach it to Form CT-1120U.

See Informational Publication 2005(14), Guide to Calculating Annualized Estimated Corporation Business Tax Installments and Worksheet CT-1120AE.

8. Check this box if any included corporation is filing Form CT-1120 PIC, *Information Return for Passive Investment Companies*. If this box is checked, Form CT-1120 PIC must be attached. Passive Investment companies are exempt from the corporation business tax but must file Form CT-1120 PIC.

LINE INSTRUCTIONS

Rounding Off to Whole Dollars

You must round off cents to the nearest whole dollar on your return and schedules. Round down to the next lowest dollar all amounts that include 1 through 49 cents. Round up to the next highest dollar all amounts that include 50 through 99 cents.

However, if you need to add two or more amounts to compute the amount to enter on a line, include cents and round off **only** the total.

Example: Add two amounts (\$1.29 + \$3.21) to compute the total (\$4.50) to enter on a line. \$4.50 is rounded to \$5.00 and entered on the line.

If you do not round to whole dollars, DRS will disregard the cents.

Schedule of Corporations Included in The Unitary Return

Enter the corporation name, Connecticut tax registration number, and FEIN for each company included in this unitary return. Check the corresponding column if the company has nexus with Connecticut. A Connecticut tax registration number must be included for parent and all affiliates, if applicable. Attach a schedule if additional lines are needed.

Minimum Tax Calculation

Each corporation included in the unitary group is subject to the \$250 minimum tax. Enter the total number of corporations in the unitary return. Multiply Line 1 by \$250 and enter the result on Line 2. This is the minimum tax.

Schedule A - Computation of Tax on Net Income

Line 1 - Enter the total net income of all corporations included in the unitary return, as reported on *Schedule D*, Line 18.

Line 2 - Enter the apportionment fraction calculated using a three factor apportionment formula consisting of property, payroll, and double weighted gross receipts as described in Conn. Gen. Stat. §12-218(c), as reported on **Form CT-1120A**, *Corporation Business Tax Return Apportionment Computation, Schedule R*, Line 6. The fraction must be expressed as a decimal and carried to six places.

Line 3 - Complete as indicated.

Line 4 - If this is the group's first year filing a unitary return, no net operating loss carryovers are allowed.

If this is not a first year unitary filing, enter the amount of any unused unitary losses from **Form CT-1120 ATT**, *Corporation Business Tax Return Attachment*, *Schedule H*, Column A, attributable to Connecticut business operations as reported in years ending December 31, 2000, and thereafter.

Net operating losses incurred for income years beginning on or after January 1, 2000, may be carried forward for 20 successive income years. Losses may not be carried back. The loss entered here is limited to the loss attributed to Connecticut according to the method of apportionment prescribed in Conn. Gen. Stat. §12-218.

Line 5 - Subtract Line 4 from Line 3 and enter the result.

Line 6 - Multiply Line 5 by 7.5% (.075) and enter the result.

Schedule B - Computation of Minimum Tax on Capital

The unitary group must calculate the capital tax base under Conn. Gen. Stat. §12-219 on a unitary basis.

Line 1 - Enter the amount from *Schedule E*, Line 6, Column C.

Line 2 - Enter the apportionment fraction from Form CT-1120A, *Schedule S*, Line 3, Column C. The fraction must be expressed as a decimal and carried to six places.

Line 3 - Enter the amount from Line 1 multiplied by Line 2, or enter the amount from Line 1, if not entitled to apportion.

Line 4 - Enter the number of months the unitary group carried on business or had the right to carry on business in Connecticut, whichever is greater. A fractional part of a month is counted as a full month.

Line 5 - Multiply Line 3 by Line 4. Divide the result by 12 and enter the amount.

Line 6 - Multiply Line 5 by 0.31% (.0031) and enter the result. The maximum tax for *Schedule B* is \$1,000,000.

Schedule C - Computation of Amount Payable

Lines 1a and 1b - Complete as indicated.

Line 1c - If any corporation included in the unitary group has received a notice from Connecticut Housing Finance Authority (CHFA) indicating that 60% or more of a revolving loan fund has not been properly loaned on or before the date three years after the date a revolving loan fund was established, the credit amount specified in the notice must be recaptured. This amount should be reported on the first Form CT-1120U to be filed on or after the date of notice.

If any fixed capital on account of which any corporation included in the unitary return claimed a tax credit is not held and used in Connecticut in the ordinary course of the corporation's trade or business in Connecticut for three full years following its acquisition, the corporation is required to recapture 100% of the amount of the credit allowed on the corporation business tax return required to be filed for the income year immediately following the income year during which the three-year period expires.

If the fixed capital on account of which a corporation claimed the credit is not held and used in Connecticut in the ordinary course of the corporation's trade or business in Connecticut for five full years following its acquisition, the corporation will be required to recapture 50% (.50) of the amount of the credit allowed on its corporation business tax return required to be filed for the income year immediately succeeding the income year during which the five-year period expires.

Lines 1 through 4 - Complete as indicated.

Line 5 - Enter the total tax credits applied from Form CT-1120K, *Business Tax Credit Summary*, Part II, Line 11. Do not exceed the amount on Line 4. Carryforward credits from pre-unitary filing years cannot be counted.

Lines 6 through 11 - Complete as indicated.

Schedule D - Computation of Net Income

Line 1 - Enter the total federal taxable income (loss) before net operating loss and special deductions of all the companies that are included in the Connecticut unitary group.

Line 2 - Enter the total interest income exempt from federal taxation of all companies included in the Connecticut unitary group.

Line 3 - Enter the total unallowable deduction for corporation business tax of all companies included in the Connecticut unitary group.

Line 4 - Enter the total interest expense paid to related members and reported on Form CT-1120AB, Part I A, Line 1.

Line 5 - Enter the total intangible expense paid to related members as reported on Form CT-1120AB, Part I B, Line 1.

Line 6 - Enter the total amount of federal bonus depreciation allowed under I.R.C. §168(k) and claimed on federal Form 4562, Depreciation and Amortization, for all companies included in the Connecticut unitary group.

Line 7 - Add Lines 1 through 6 and enter the total.

Line 8 - Enter the dividend deduction calculated on Form CT-1120 ATT, *Schedule I*, Line 4.

Line 9 - Enter the amount of any available capital loss carryover not deducted in computing federal capital gain. This amount is limited to the amount of the capital gain reported on the federal return as prescribed in Conn. Gen. Stat. §12-217.

Line 10 - Enter the value of any capital gain realized from the sale of any land, or interest in land, to the state, any political subdivision of the state, or to any nonprofit land conservation organization where such land is to be permanently preserved as protected open space or to a water company (as defined in Conn. Gen. Stat. §25-32a), where such land is to be permanently preserved as protected open space or as Class I or Class II water company land.

Line 11 - Enter the federal bonus depreciation recovery amount from Form CT-1120 ATT, *Schedule J*, Line 7.

Line 12 - Enter the amount of exceptions to interest add back as reported on Form CT-1120AB, Part II A, Line 1.

Line 13 - Enter the amount of exceptions to interest add back as reported on Form CT-1120AB, Part II A, Line 2.

Line 14 - Enter the amount of exceptions to interest add back as reported on Form CT-1120AB, Part II A, Line 3.

Line 15 - Enter the amount of exceptions to the add back of intangible expenses paid to a related member, as reported on Form CT-1120AB, Part II B, Line 1.

Line 16 - Other. Attach explanation.

Line 17 - Add Lines 8 through 16 and enter the total.

Line 18 - Subtract Line 17 from Line 7. Enter the result here and on *Schedule A*, Line 1.

Schedule E - Computation of Minimum Tax Base

In calculating the capital base, intercompany stock holdings should be eliminated.

Line 1 - Enter the beginning (Column A) and ending (Column B) values of the issued and outstanding capital stock including treasury stock at par or face value, fractional shares, scrip certificates, and payments on subscriptions. (See federal Form 1120, Schedule L, Line 22a and Line 22b.)

Line 2 - Enter the beginning (Column A) and ending (Column B) values of paid-in or capital surplus, including retained earnings. Any deficit must be reported as a negative number. (See federal Form 1120, Schedule L, Lines 23, 24, and 25.)

Line 3 - Enter the beginning (Column A) and ending (Column B) values of all surplus reserves (including deferred taxes). Attach a schedule of all surplus reserves to support the amounts shown on Line 3.

A **reserve** is an amount set aside or deducted from current or retained earnings for meeting future liabilities.

Line 4 - Add Lines 1, 2, and 3 in both Column A and Column B. Enter in Column C the average of Column A and Column B.

Line 5 - Enter the total holdings of stock in Column A and Column B. Enter the average of Column A and Column B on Line 5, Column C.

Attach a schedule that lists the beginning and ending book values of total holdings of stock of private corporations, including treasury stock. The total book value of shares must equal the amount claimed as a deduction on *Schedule E*, Line 5. The book value of stock does not include the value of other assets acquired and held in connection with or incidental to the ownership of such stock.

Private corporations means all non-governmental corporations, whether closely or publicly held.

Line 6 - Subtract Line 5, Column C, from Line 4, Column C. Enter the result here and on Form CT-1120U, *Schedule B*, Line 1.

Schedule F - Taxes

Conn. Gen. Stat. §12-217 disallows any deduction for the Connecticut corporation business tax and any deduction for taxes imposed on or measured by income or profits by any state, political subdivision, or the District of Columbia.

Line 1 - Enter in Column A all payroll taxes deducted in arriving at federal taxable income.

Line 2 - Enter in Column A all real property taxes deducted in arriving at federal taxable income.

Line 3 - Enter in Column A all personal property taxes deducted in arriving at federal taxable income.

Line 4 - Enter in Column A all sales and use taxes deducted in arriving at federal taxable income.

Line 5 - Enter in Column A any other taxes not based on income or profits deducted in arriving at federal taxable income.

Line 6 - Enter in Column B the amount of Connecticut corporation business tax deducted in arriving at federal taxable income.

Line 7 - Enter in Column B any corporate tax imposed on or measured by income or profits by any state (other than Connecticut) or political subdivision, or the District of Columbia, deducted in the computation of federal taxable income.

Line 8 - Add the amounts on Line 6 and Line 7 in Column B and enter the result here and on *Schedule D*, Line 3.

Signature

The unitary return must be signed by a duly authorized officer.

Paid Preparer Signature

Anyone who is paid to prepare the unitary return must sign and date it. Paid preparers must also enter their Social Security Number or Preparer Tax Identification Number (PTIN), their firm's FEIN, and their firm's address and telephone number in the spaces provided.

Paid Preparer Authorization

If the unitary group wants to authorize DRS to contact the paid preparer who signed the 2005 unitary tax return to discuss it, check the **Yes** box in the signature area of the return. This authorization applies only to the individual whose signature appears in the *Paid Preparer's Signature* section of the unitary return. It does not apply to the firm, if any, shown in that section.

If the **Yes** box is checked, the unitary group is authorizing DRS to call the paid preparer to answer any questions that may arise during the processing of the 2005 unitary corporation business tax return. The unitary group is also authorizing the paid preparer to:

- Give DRS any information that is missing from the unitary return;
- Call DRS for information about the processing of the unitary group's return or the status of the unitary group's refund or payment; and
- Respond to certain DRS notices that the unitary group may have shared with the preparer regarding math errors, offsets, and return preparation. The notices will not be sent to the preparer.

The unitary group is **not** authorizing the paid preparer to receive any refund check, bind the unitary group to anything (including additional tax liability), or otherwise

represent the unitary group before DRS. The authorization cannot be revoked. However, the authorization will automatically end no later than the due date (without regard to extensions) for filing the 2006 Unitary Corporation Business Tax Return. This is on or before the first day of the month following the due date of the unitary group's corresponding federal income tax return for the income year (April 1 for calendar year filers).

For Further Information

Call DRS during business hours, Monday through Friday:

- 1-800-382-9463 (in-state), or
- 860-297-5962 (from anywhere)

TTY, TDD, and Text Telephone users only may transmit inquiries anytime by calling 860-297-4911.

Forms and Publications

Forms and publications are available anytime by:

- Internet: Preview and download forms and publications from the DRS Web site at www.ct.gov/DRS
- DRS TAX-FAX: Call 860-297-5698 from the handset attached to your fax machine and select from the menu. Only forms (not publications) are available through TAX-FAX; and
- Telephone: Call 860-297-4753 (from anywhere), or 1-800-382-9463 (in-state) and select Option 2 from a touch-tone phone.

Form CT-1120Q Connecticut Corporate Unitary Questionnaire

ENTER INCOME YEAR BEGINNING

, AND ►ENDING _

Name of Parent or Designated CT Parent Corporation

Purpose

Form CT-1120Q, *Connecticut Corporate Unitary Questionnaire*, must be completed each year by any taxpayer subject to the interest add back and who is electing to file **Form CT-1120U**, *Unitary Corporation Business Tax Return*. Form CT-1120Q must be attached to Form CT-1120U.

Parent or Designated CT Parent Connecticut Tax Registration Number

General Information

Complete this form in blue or black ink only. The questions should be analyzed for their cumulative effect, not individually. If, after completing this form, questions still exist regarding unitary activity, contact the Department of Revenue Services (DRS), Taxpayer Services Division at 1-800-382-9463 (in-state) or 860-297-5962 (from anywhere).

Affiliated Companies (If additional lines are needed, attach a worksheet.)

1.	
2.	
3.	
4.	
5.	
6.	
7.	
8.	
9.	
10.	

Insert the number of the appropriate affiliate in the proper response block for each question.

		Yes	No	Statement Attached (✓)
1.	Does the parent guarantee loans for the affiliate?			
2.	Does the parent approve loans for the affiliate?			
3.	Do the parent and the affiliate loan or advance money to each other, either by direct loans or intercompany receivable accounts?			
4.	Do the parent and affiliate have a written agreement regarding these loans or finances?			
5.	Did the parent purchase the affiliate?			
6.	Did the parent form the affiliate?			
7.	Does the affiliate provide an element of vertical integration for the parent?			
8.	Is the affiliate engaged in one specific function (e.g., exploration, transportation, processing, refining, manufacturing, or marketing) for the group?			
9.	Does the parent make the decision on or approve any major purchase contract for the affiliate?			
10.	Does the parent purchase raw materials for the affiliate?			
11.	Does the parent purchase inventory for the affiliate?			
12.	Does the parent purchase office equipment and supplies for the affiliate?			
13.	Does the parent obtain discounts or other benefits from volume purchases of raw materials or inventory?			
14.	Do the parent and the affiliate sell common or similar products?			
15.	Do the parent and affiliate make intercompany sales?			
16.	Do the parent and affiliate have common customers?			
17.	Are there any common shipping or transportation services?			
18.	Do the sales and service staffs of the parent perform the same functions for the affiliate?			
19.	Do the parent and affiliate have common personnel policies and procedures?			
20.	Are employees transferred from the parent to the affiliate or from the affiliate to the parent?			
21.	Is there a common or similar pension plan for employees of both the parent and affiliate?			
22.	Are common group insurance plans available for employees of both the parent and the affiliate?			
23.	Do the parent and the affiliate utilize a common or similar worker's compensation insurance policy?			
24.	Do the parent and the affiliate share a common labor union or bargaining unit?			

					Yes	No	Statement (✓) Attached
25.		e parent and the affiliate have commonedures?	n hiring policies or pre-employme	nt tests or screening			
26.	Do th	e parent and the affiliate have any con	nmon training programs?				
27.	Do ex	ecutives of the parent travel to locatio	ns of the affiliate?				
28.	Do ex paren	xecutives from locations of the affiliate ht?	travel to the corporate headquart	ers or other locations of the			
29.	Do th	e parent and the affiliate utilize or share	re common research and develop	ment facilities?			
30.	Does	the parent perform the research and c	levelopment for the affiliate?				
31.	Do th	e parent and affiliate utilize common p	lanning, engineering, and researc	h and development data?			
32.	Do th	e parent and the affiliate use any com	mon designs, patents, or patterns	?			
33.		e parent and the affiliate advertise its pro demark, regardless of which company p					
34.		such brand name, company name, syn ffiliate?	stationery of the parent and				
35.		the parent pay for the affiliate's advert					
36.		the parent perform the accounting fun					
37.	Do th	e parent and affiliate use the same cha	art of accounts?				
38.		e parent and affiliate use the same da					
39.	Are th syste	ne accounting reports for the affiliate p m?	repared by the parent or by the p	arent's data processing			
40.	Does	the affiliate prepare any operations re	ports for use by the parent?				
41.	Do th	e parent and the affiliate use the same	e CPA firm?				
42.	Does	the parent prepare income tax returns	for the affiliate?				
43.	Is the	e payroll prepared by the parent or the	parent's data processing system	for the affiliate?			
44.	Do th	e parent and the affiliate have any con	nmon officers or directors?				
45.	Are th	nere any intercompany dividends?					
46.	Does affilia	the Board of Directors of the parent co te?	ontrol the amount and/or distribut	on of the dividends by the			
47.	If the paren	affiliate pays dividends to the parent, ant?	are these funds segregated from	the general funds of the			
48.		the Board of Directors of the parent and itures, expansions, etc.)?	pprove the major expenditures of	the affiliate (i.e. capital			
49.	Do th	e parent and affiliate share any comm	on selling facilities?				
50.	Do th	e parent and affiliate share any comm	on manufacturing facilities?				
51.	Do th	e parent and the affiliate share any co	mmon storage facilities?				
52.	Do th	e parent and the affiliate share any co	mmon transportation facilities?				
53.	Do th	e parent and the affiliate share any co	mmon office facilities?				
54.	Are c	asualty insurance policies for any com	mon facilities administered by the	e parent?			
55.	Are th	nere any written lease agreements for	any common facilities?				
56.	Are th	nere any intercompany rents or other in	ntercompany charges between the	e parent and the affiliate?			
57.	Does	the parent approve or sign contracts f	or the affiliate?				
58.	Are m	nanagement fees paid by the affiliate to	o the parent?				
59.	Is the	e affiliate charged by the parent for data	a processing or other administrati	ve-type functions?			
60.	Does	any internal committee of the parent p	plan or monitor any aspect of the	affiliate's operations?			
61.	ls a p	ortion of the parent's centralized over	nead cost allocated to the affiliate	for accounting purposes?			
62.	Do th	e internal auditors for the parent perfo	rm the same function for the affili	ate?			
63.	Does	the parent provide legal services for the	he affiliate?				
64.		the parent approve promotions, salary onnel?	/ increases, bonuses, etc. of the a	affiliate's management			
65.	Does	the parent establish goals or formulate	e policies for the affiliate?				
Dec	laration	n: I declare under penalty of law that I have exam is true, complete, and correct. I understand th not more than five years, or both. The declara	e penalty for willfully delivering a false retur	n or document to DRS is a fine of no	ot more than	n \$5,000, o	r imprisonment for
SIGN	NHERE	Corporate Officer's Name (Print)	Corporate Officer's Signature	Date	May D	RS conta	out the preparer
		Title		Telephone Number		Yes	
o	o a copy f this urn for	Paid Preparer's Name (Print)	Paid Preparer's Signature	Date	Prepare	er's SSN c	or PTIN
	records	Firm's Name and Address		FEIN	Telepho (one Numb)	er

(Rev. 12/05)

Form CT-11201

Computation of Interest Due on Underpayment of Estimated Tax

Enter Income Year Beginning ______, ____, and Ending _____, ____,

Corporation Name	Connecticut Tax Registration Number

Purpose

Form CT-1120I, Computation of Interest Due on Underpayment of Estimated Tax, is used by corporations to determine interest due on underpayments of estimated Connecticut corporation business tax or unrelated business income tax.

General Instructions

If the taxpayer made timely installment tax payments (Forms CT-1120 ESA, ESB, ESC, and ESD or Forms CT-990T ESA, ESB, ESC, and ESD) and paid at least 90% of the current year tax or 100% of the prior year tax (including surtax) before the application of any tax credits, at the required installment rate, the taxpayer is not subject to interest on underpaid installments. If the current year tax is \$1,000 or less, it is not necessary to complete this form. Use Form CT-1120I to compute interest due for Form CT-1120, Corporation Business Tax Return; Form CT-1120CR, Combined Corporation Business Tax Return; or Form CT-990T, Connecticut Unrelated Business Income Tax Return.

Estimated tax payments may be based on the applicable percentage of the current year tax determined by annualizing net income. See Informational Publication 2005(14), Guide to Calculating Annualized Estimated Corporation Business Tax Installments and Worksheet CT-1120AE.

Limit on Credits

The amount of tax credits otherwise allowable against the corporation business tax for any income year shall not exceed 70% (.70) of the amount of total tax due prior to the application of the tax credits. (Conn. Gen. Stat. §12-217zz)

For income years beginning on or after January 1, 2002, no tax credit can be applied against the minimum tax of \$250. (Conn. Gen. Stat. §12-219)

Surtax

For income years beginning on or after January 1, 2005, and prior to January 1, 2006, there is no surtax. 2005 Conn. Pub. Acts 251, §§62 and 63

Line Instructions

Part I – Computation of Required Annual Payment

Line 1 - Enter the tax liability for the current income year from Form CT-1120, Schedule C, Line 6, minus Schedule C, Line 1c; or Form CT-1120CR, Part IV, Line 13, minus Part IV, Line 4; or Form CT-990T, Computation of Amount Payable, Line 5.

The amount entered on Line 1 should not include any recapture of tax credits.

Line 2 - Multiply Line 1 by 90% (.90).

Line 3 - Enter the total tax (including surtax) from the previous income year before the application of any tax credits. (The amount entered on this line should not include any recapture of tax credits.)

Line 4 - Multiply Line 3 by 100% (1.0).

Line 5 - Enter the lesser of Line 2 or Line 4 (this is your required annual payment).

Part II - Computation of Required Installments

The required installment payments are due on or before the 15th day of the 3rd, 6th, 9th, and 12th months of the income year. If the due date falls on a Saturday, Sunday, or legal holiday, the next business day is the due date.

Lines 6 through 9 - Calculate the required minimum installment payments due. Multiply the required annual payment from Part I, Line 5, by the required installment rate and enter the result on the appropriate line.

Part III - Annualized Income Installment Schedule

You Must Complete One Entire Column Before Continuing to the Next Column.

Line 1 - Enter the corporation's total net income for the period.

Line 4 - The Connecticut corporation business tax rate for 2005 is 7.5%. Multiply Line 3 by 7.5% (.075).

Line 5 - For Future Use.

Line 6 - Enter the corporation's estimated allowable Connecticut corporation business tax credits for the year. The credits are based on the annualized income for the period. The amount of tax credits allowable against the corporation business tax shall not exceed 70% (.70) of the amount of tax due prior to the application of the tax credits. In addition, no tax credit shall reduce an included corporation's tax (including surtax), calculated under Conn. Gen. Stat. §12-219, to an amount less than \$250.

Line 10 - Do not enter an amount in Column A. Enter in Column B the amount from Line 16, Column A. Enter in Column C the sum of Line 16, Column A, plus Line 16, Column B. Enter in Column D the sum of Line 16, Column A, plus Line 16, Column B, plus Line 16, Column C.

Line 12 - Enter the appropriate amount of your required installment as calculated in Part II, Lines 6 through 9, above.

Line 17 - Add Line 10 and Line 16. This amount is your total required installment for the period.

Line 18 - Enter all estimated tax payments made through the payment due date for the period. Include overpayments of the prior year tax applied to the current year. In determining the payment amount, the corporation may apply an overpayment from the preceding income year, but only if the tax return for such preceding income year was filed prior to the due date of the estimated installment payment.

Part IV – Computation of Interest

Lines 10a, 13c, 16c, and 19c - Enter on the appropriate line the required installment amount that is due. The required installment amounts are computed as follows:

Regular Filers

Enter the amount from Part II, Lines 6 through 9; or

Annualized Filers

Enter the amount from Part III, Line 12, Column A, on Line 10a. Enter the amount from Part III, Line 12, Column B, on Line 13c. Enter the amount from Part III, Line 12, Column C, on Line 16c. Enter the amount from Part III, Line 12, Column D, on Line 19c.

Lines 10b, 11a, 12a, 13a, 14a, 15a, 16a, 17a, 18a, 19a, 20a, 21a, and 22a - Enter the payment amounts on the appropriate line according to the date of payment. Payments are first applied to any remaining unpaid installment balances that are due, and then are applied to the next required installment due.

Lines 10, 11, 12, 13, 14, 15, 16, 17, 18, 19, 20, 21, and 22 -Interest is calculated monthly on the accumulated unpaid required installment balance due at 1% (.01) per month or fraction of a month.

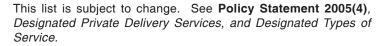
Line 23 - Enter the total interest due on unpaid required installment balances by adding the amounts on Lines 10, 11, 12, 13, 14, 15, 16, 17, 18, 19, 20, 21, and 22. This amount is also entered on the appropriate Connecticut tax form.

Payments accompanying an estimated installment Form CT-1120 ESA, ESB, ESC, and ESD or Form CT-990T ESA, ESB, ESC, and ESD, will be credited as of the U.S. Postal Service cancellation mark on the payment. The payment must be made or credit established on or before the due date of the required installment. Payments of estimated tax are credited first against underpaid installments in the order in which such installments are required to be paid. The overpayment from the filing of a corporation business tax return is established and credited as of the U.S. Postal Service cancellation mark on the completed return.

Taxpayers can use certain private delivery services, in addition to the U.S. Postal Service, for delivering returns, claims, statements or other documents, or payments, and meet the timely filing/payment rules. The timely filed and timely payment rules will be met if the U.S. Postal Service cancellation date, or the date recorded or marked by a designated private delivery service (PDS) using a designated type of service, is on or before the due date. Not all types of service provided by these designated PDSs qualify.

The following are the designated PDSs and designated types of service at the time of publication:

DHL Express DHL Same DHL Next D DHL Next D DHL Next D DHL Next D DHL 2nd D	Day Service Day 10:30 a.m. Day 12:00 p.m. Day 3:00 p.m.
Federal Express (FedEx) • FedEx Priority Overnight • FedEx Standard Overnight • FedEx 2Day • FedEx International Priority • FedEx International First	 United Parcel Service (UPS) UPS Next Day Air UPS Next Day Air Saver UPS 2nd Day Air UPS 2nd Day Air A.M. UPS Worldwide Express Plus UPS Worldwide Express



PART I – COMPUTATION OF REQUIRED ANNUAL PAYMENT								
 2005 Tax Due (2005 Form CT-1120, Schedule C, Line 6, minus Schedule C, Line 1c (see instructions); or Form CT-1120CR, Part IV, Line 13, minus Part IV, Line 4 (see instructions); or Form CT-990T, Computation of Amount Payable, Line 5.) 	1.							
2. Multiply Line 1 by 90% (.90).	2.							
 2004 Tax including surtax (2004 Form CT-1120, Schedule C, Line 1, minus Schedule C, Line 1c; or Form CT-1120CR, Part IV, Line 7, minus Part IV, Line 4; or Form CT-990T, Computation of Amount Payable, Line 3. See instructions.) 	3.							
4. Multiply Line 3 by 100% (1.00)	4.							
5. REQUIRED ANNUAL PAYMENT (Enter the lesser of Line 2 or Line 4.)	5.							
PART II - COMPUTATION OF REQUIRED INSTALLMENTS								
6. FIRST REQUIRED INSTALLMENT: Multiply Line 5 by 30% (.30). Enter here and on Part III, Line 12, Column A, or Part IV, Line 10a.	6.							
 SECOND REQUIRED INSTALLMENT: Multiply Line 5 by 40% (.40). Enter here and on Part III, Line 12, Column B, or Part IV, Line 13c. 	7.							
 THIRD REQUIRED INSTALLMENT: Multiply Line 5 by 10% (.10). Enter here and on Part III, Line 12, Column C, or Part IV, Line 16c. 	8.							
9. FOURTH REQUIRED INSTALLMENT: Multiply Line 5 by 20% (.20). Enter here and on Part III, Line 12, Column D, or Part IV, Line 19c	9.							

PART III - ANNUALIZED INCOME INSTALLMENT SCHEDULE

You Must Complete One Entire Column Before Continuing to the Next Column.

1. Enter your Connecticut corporation business income for each period. (See instructions.) 6 2. Annualization factor. 6 3. Annualized Connecticut corporation business income. Multiply Line 1 by Line 2. 4 4. Multiply Line 3 by 7.5% (.075). 5 5. For Future Use 6 6. Corporation business tax credits. (See instructions.) 7 7. Total annualized corporation business tax. Subtract Line 6 from Line 4. 2.4 8. Applicable percentages. .27 9. Multiply Line 8 by Line 7. 6 10. Add the amounts in all preceding columns of Line 16. (See instructions.) 7 11. Annualized income installment using net income. Subtract Line 10 from Line 9. (If zero or less, enter "0.") 12 12. Enter your required installment for the period. (See instructions.) 13 13. Enter the amount from Line 15 of the preceding column of this Worksheet. 14 14. Add Line 12 and Line 13 and enter here. 15 15. If Line 14 is more than Line 11, subtract Line 11 from Line 14 (otherwise enter "0"). 16. Enter the lesser of Line 11 or Line 14.	1.5 1.09	
3. Annualized Connecticut corporation business income. Multiply Line 1 by Line 2. 4. Multiply Line 3 by 7.5% (.075). 5. For Future Use 6. Corporation business tax credits. (See instructions.) 7. Total annualized corporation business tax. Subtract Line 6 from Line 4. 8. Applicable percentages. .27 9. Multiply Line 8 by Line 7. 10. Add the amounts in all preceding columns of Line 16. (See instructions.) 11. Annualized income installment using net income. Subtract Line 10 from Line 9. (If zero or less, enter "0.") 12. Enter your required installment for the period. (See instructions.) 13. Enter the amount from Line 15 of the preceding column of this Worksheet. 14. Add Line 12 and Line 13 and enter here. 15. If Line 14 is more than Line 11, subtract Line 11 from Line 14 (otherwise enter "0").	1.5 1.09	
income. Multiply Line 1 by Line 2. 4. Multiply Line 3 by 7.5% (.075). 5. For Future Use 6. Corporation business tax credits. (See instructions.) 7. Total annualized corporation business tax. Subtract Line 6 from Line 4. 8. Applicable percentages. 9. Multiply Line 8 by Line 7. 10. Add the amounts in all preceding columns of Line 16. (See instructions.) 11. Annualized income installment using net income. Subtract Line 10 from Line 9. (If zero or less, enter "0.") 12. Enter your required installment for the period. (See instructions.) 13. Enter the amount from Line 15 of the preceding column of this Worksheet. 14. Add Line 12 and Line 13 and enter here. 15. If Line 14 is more than Line 11, subtract Line 11 from Line 14 (otherwise enter "0").		9091
5. For Future Use 6. Corporation business tax credits. (See instructions.) 7. Total annualized corporation business tax. Subtract Line 6 from Line 4. 8. Applicable percentages. 9. Multiply Line 8 by Line 7. 10. Add the amounts in all preceding columns of Line 16. (See instructions.) 11. Annualized income installment using net income. Subtract Line 10 from Line 9. (If zero or less, enter "0.") 12. Enter your required installment for the period. (See instructions.) 13. Enter the amount from Line 15 of the preceding column of this Worksheet. 14. Add Line 12 and Line 13 and enter here. 15. If Line 14 is more than Line 11, subtract Line 11 from Line 14 (otherwise enter "0").		
6. Corporation business tax credits. (See instructions.) 7. Total annualized corporation business tax. Subtract Line 6 from Line 4. 8. Applicable percentages. .27 9. Multiply Line 8 by Line 7. 10. Add the amounts in all preceding columns of Line 16. (See instructions.) 11. Annualized income installment using net income. Subtract Line 10 from Line 9. (If zero or less, enter "0.") 12. Enter your required installment for the period. (See instructions.) 13. Enter the amount from Line 15 of the preceding column of this Worksheet. 14. Add Line 12 and Line 13 and enter here. 15. If Line 14 is more than Line 11, subtract Line 11 from Line 14 (otherwise enter "0").		
7. Total annualized corporation business tax. Subtract Line 6 from Line 4. .27 8. Applicable percentages. .27 9. Multiply Line 8 by Line 7.		
Line 6 from Line 4. .27 .63 8. Applicable percentages. .27 .63 9. Multiply Line 8 by Line 7.		
9. Multiply Line 8 by Line 7. 10. Add the amounts in all preceding columns of Line 16. (See instructions.) 11. Annualized income installment using net income. Subtract Line 10 from Line 9. (If zero or less, enter "0.") 12. Enter your required installment for the period. (See instructions.) 13. Enter the amount from Line 15 of the preceding column of this Worksheet. 14. Add Line 12 and Line 13 and enter here. 15. If Line 14 is more than Line 11, subtract Line 11 from Line 14 (otherwise enter "0").		
10. Add the amounts in all preceding columns of Line 16. (See instructions.) 11. Annualized income installment using net income. Subtract Line 10 from Line 9. (If zero or less, enter "0.") 12. Enter your required installment for the period. (See instructions.) 13. Enter the amount from Line 15 of the preceding column of this Worksheet. 14. Add Line 12 and Line 13 and enter here. 15. If Line 14 is more than Line 11, subtract Line 11 from Line 14 (otherwise enter "0").	.72 .9	90
(See instructions.) 11. Annualized income installment using net income. Subtract Line 10 from Line 9. (If zero or less, enter "0.") 12. Enter your required installment for the period. (See instructions.) 13. Enter the amount from Line 15 of the preceding column of this Worksheet. 14. Add Line 12 and Line 13 and enter here. 15. If Line 14 is more than Line 11, subtract Line 11 from Line 14 (otherwise enter "0").		
Subtract Line 10 from Line 9. (If zero or less, enter "0.") 12. Enter your required installment for the period. (See instructions.) 13. Enter the amount from Line 15 of the preceding column of this Worksheet. 14. Add Line 12 and Line 13 and enter here. 15. If Line 14 is more than Line 11, subtract Line 11 from Line 14 (otherwise enter "0").		
(See instructions.) 13. Enter the amount from Line 15 of the preceding column of this Worksheet. 14. Add Line 12 and Line 13 and enter here. 15. If Line 14 is more than Line 11, subtract Line 11 from Line 14 (otherwise enter "0").		
column of this Worksheet. 14. Add Line 12 and Line 13 and enter here. 15. If Line 14 is more than Line 11, subtract Line 11 from Line 14 (otherwise enter "0").		
15. If Line 14 is more than Line 11, subtract Line 11 from Line 14 (otherwise enter "0").		
from Line 14 (otherwise enter "0").		
16. Enter the lesser of Line 11 or Line 14.		
17. Total required installment for the period. Add Line 10 and Line 16.		
18. Estimated tax payments made through the due date for the period.		
19. Estimated tax payment required by the next due date. Subtract Line 18 from Line 17 and enter the result (but not less than "0").		

PA	RT IV – COMPUTATION OF INTEREST			
	10a. Enter the First Required Installment amount due on the 15th day of the third month. (See instructions.)	10a		
	10b. Enter payments made or credits received on or before the 15th day of the third month.			///////////////////////////////////////
	(FIRST INSTALLMENT DUE DATE)			
	10c. First Installment Underpayment Balance (Subtract Line 10b from Line 10a.)	10c		
10.	INTEREST DUE - 16th day of the third month through the 15th day of the fourth month	4.0		
	(Multiply Line 10c by .01 if greater than zero.)			
	11a. Enter payments made or credits received on or before the 15th day of the fourth month			
	11b. First Installment Underpayment Balance (Subtract Line 11a from Line 10c.)	11b		[[[[[[[[[[[[[[[[[[[[[[[[[[[[[[[[[[[[[[[
11.	INTEREST DUE - 16th day of the fourth month through the 15th day of the fifth month			
	(Multiply Line 11b by .01 if greater than zero.)			
	12a. Enter payments made or credits received on or before the 15th day of the fifth month.			
	12b. First Installment Underpayment Balance (Subtract Line 12a from Line 11b.)	12b		
12.	INTEREST DUE - 16th day of the fifth month through the 15th day of the sixth month	10		
	(Multiply Line 12b by .01 if greater than zero.)	12		
	13a. Enter payments made or credits received on or before the 15th day of the sixth month.	10-		
	(SECOND INSTALLMENT DUE DATE) 13b. First Installment Underpayment Balance (Subtract Line 13a from Line 12b.)			
	13c. Enter the Second Required Installment amount due on the 15th day of the sixth month (See instructions.)			
	13d. Second Installment Underpayment Balance (Add Line 13b and Line 13c.)			
13	INTEREST DUE - 16th day of the sixth month through the 15th day of the seventh month	iou		
	(Multiply Line 13d by .01 if greater than zero.)	13		
	14a. Enter payments made or credits received on or before the 15th day of the seventh month.		<i></i>	
	14b. Second Installment Underpayment Balance (Subtract Line 14a from Line 13d.)			
14.	INTEREST DUE - 16th day of the seventh month through the 15th day of the eighth month			
	(Multiply Line 14b by .01 if greater than zero.)	14		
	15a. Enter payments made or credits received on or before the 15th day of the eighth month	15a		
	15b. Second Installment Underpayment Balance (Subtract Line 15a from Line 14b.)			
15.	INTEREST DUE - 16th day of the eighth month through the 15th day of the ninth month			
	(Multiply Line 15b by .01 if greater than zero.)	15		
	16a. Enter payments made or credits received on or before the 15th day of the ninth month.			
	(THIRD INSTALLMENT DUE DATE)			
	16b. Second Installment Underpayment Balance (Subtract Line 16a from Line 15b.)			
	16c. Enter the Third Required Installment amount due on the 15th day of the ninth month. (See instructions.)			
	16d. Third Installment Underpayment Balance (Add Line 16b and Line 16c.)	16d		
16.	INTEREST DUE - 16th day of the ninth month through the 15th day of the tenth month	16		
	(Multiply Line 16d by .01 if greater than zero.)			
	17a. Enter payments made or credits received on or before the 15th day of the tenth month.			
17	17b. Third Installment Underpayment Balance (Subtract Line 17a from Line 16d.) INTEREST DUE - 16th day of the tenth month through the 15th day of the eleventh month	170		
17.	(Multiply Line 17b by .01 if greater than zero.)	17		
	18a. Enter payments made or credits received on or before the 15th day of the eleventh month.			
	18b. Third Installment Underpayment Balance (Subtract Line 18a from Line 17b.)			
18	INTEREST DUE - 16th day of the eleventh month through the 15th day of the twelfth month	100		
	(Multiply Line 18b by .01 if greater than zero.)	18		
-	19a. Enter payments made or credits received on or before the 15th day of the twelfth month.			
	(FOURTH INSTALLMENT DUE DATE)	19a		///////////////////////////////////////
	19b. Third Installment Underpayment Balance (Subtract Line 19a from Line 18b.)			///////////////////////////////////////
	19c. Enter the Fourth Required Installment amount due on the 15th day of the twelfth month. (See instructions.) .			7777777777777777777777777
	19d. Fourth Installment Underpayment Balance (Add Line 19b and Line 19c.)			
19.	INTEREST DUE - 16th day of the twelfth month through the 15th day of the thirteenth month			
	(Multiply Line 19d by .01 if greater than zero.)		<u> </u>	
	20a. Enter payments made or credits received on or before the 15th day of the thirteenth month			///////////////////////////////////////
	20b. Fourth Installment Underpayment Balance (Subtract Line 20a from Line 19d.)	20b		
20.	INTEREST DUE - 16th day of the thirteenth month through the 15th day of the fourteenth month (Multiply Line 20th by 01 if greater than zero.)	00	<i>\////////////////////////////////////</i>	
<u> </u>	(Multiply Line 20b by .01 if greater than zero.)		<i>\ </i>	
	21a. Enter payments made or credits received on or before the 15th day of the fourteenth month			
21	21b. Fourth Installment Underpayment Balance (Subtract Line 21a from Line 20b.)	210		
∠ 1.	INTEREST DUE - 16th day of the fourteenth month through the 15th day of the fifteenth month (Multiply Line 21b by .01 if greater than zero.)	21	<i>\////////////////////////////////////</i>	
<u> </u>	22a. Enter payments made or credits received on or before the 15th day of the fifteenth month.		<i>\////////////////////////////////////</i>	
	22b. Fourth Installment Underpayment Balance (Subtract Line 22a from Line 21b.)			HHHHHH
22	INTEREST DUE - 16th day of the fifteenth month to the 1st day of the sixteenth month	220		
	(Multiply Line 22b by .01 if greater than zero.)	22	\//////////////////////////////////////	
23.	TOTAL INTEREST DUE (Add Lines 10, 11, 12, 13, 14, 15, 16, 17, 18, 19, 20, 21, and 22.)		<i>\////////////////////////////////////</i>	
	Enter here and on the appropriate Connecticut tax form.	23	\//////////////////////////////////////	

2006 CT-1120 ESA	
Payment Coupon - First Ins	stallment
ESTIMATED CORPORATIO	IN BUSINESS TAX
(D 1/00)	

Department of Revenue Services PO Box 2965 Hartford CT 06104-2965

FOR INCOME YEAR ENDING

CHECK HERE **I**IF CLOSING MONTH HAS CHANGED AND ATTACH EXPLANATION.

Λ

(Rev. 1/06)					A
CT TAX REGISTRATION NUMBER	1.	Tax shown on prior year return multiplied by 30% (.30) 1			00
DRS Use Only	2.	Current year first installment (from Schedule 1, Line 5)		2.	00
► 20 FEDERAL EMPLOYER IDENTIFICATION NO.	- 3.	First installment due (Lesser of Line 1 or Line 2)		3.	00
	4.	Overpayment from prior year		4.	00
TYPE OF RETURN? ("X" one, if applicable)	5.	Payment due with this coupon (Subtract Line 4 from Line 3.)	►	5.	00
See instructions on reverse.		income If the c holiday MAKE CHECK OR I Comm MAIL TO: Depart PO Bo	e year. due date falls on /, the next busin	a Sat less da R PAY enue S le Ser	Services

2006 CT-1120 ESB Payment Coupon - Second Ins ESTIMATED CORPORATION				ECK HERE [] IF CLOSING MONTI Anged and attach explanati	
(Rev. 1/06) CT TAX REGISTRATION NUMBER	1	Tax shown on prior year return multiplied by 70% (.70)		1	
	<u> </u>			1.	00
DRS Use Only	2.	Current year second installment (from Schedule 1, Line 5)		2.	00
► 20 FEDERAL EMPLOYER IDENTIFICATION NO.	3.	Second installment due (Lesser of Line 1 or Line 2)		3.	00
►	4.	Amount paid with Form CT-1120 ESA, plus overpayment from prior ye	ear	4.	00
TYPE OF RETURN? ("X" one, if applicable)	5.	Payment due with this coupon (Subtract Line 4 from Line 3.)	•	5.	00
See instructions on reverse.	-1		lo later than the 15th d	lay of the 6th month of the	
Please				a Saturday, Sunday, or lega ess day is the due date.	ıl
correct name and Commissioner of Reve					
mailing Commissioner of Revenue address if MAIL TO: Department of Revenue shown PO Box 2965 incorrectly Hartford CT 06104-2965					

2006 CT-1120 ESC Payment Coupon - Third Instal ESTIMATED CORPORATION I (Rev. 1/06)	lme BU	PO Box 2965 C ent Hartford CT 06104-2965 FOR INCOME YEAR ENDING		K HERE 🗍 IF CLOSING MONTH Ged and attach explanatio	
CT TAX REGISTRATION NUMBER	1.	Tax shown on prior year return multiplied by 80% (.80)	1.		00
DRS Use Only	2.	Current year third installment (from Schedule 1, Line 5)	2.		00
► 20 FEDERAL EMPLOYER IDENTIFICATION NO.	з.	Third installment due (Lesser of Line 1 or Line 2)	3.		00
►	4.	Amount paid with Form CT-1120 ESA and Form CT-1120 ESB, plus overpayment from prior year	4.		00
TYPE OF RETURN? ("X" one, if applicable)	5.	Payment due with this coupon (Subtract Line 4 from Line 3.)	5.		00
See instructions on reverse. Please correct name and mailing address if shown incorrectly		income year.	n a s ness R P /enu ue S	AYABLE TO: le Services	

2006 CT-1120 ESD Payment Coupon - Fourth Insta	allm	PO Box 2965		HERE IF CLOSING MONTH HAS Ed and attach explanation.
ESTIMATED CORPORATION I (Rev. 1/06)				D
CT TAX REGISTRATION NUMBER	1.	Tax shown on prior year return multiplied by 100% (1.00)	1.	00
DRS Use Only	2.	Current year fourth installment (from Schedule 1, Line 5)	2.	00
► 20 FEDERAL EMPLOYER IDENTIFICATION NO.	3.	Fourth installment due (Lesser of Line 1 or Line 2)	3.	00
►	4.	Amount paid with Form CT-1120 ESA, Form CT-1120 ESB, and Form CT-1120 ESC, plus overpayment from prior year	4.	00
TYPE OF RETURN? ("X" one, if applicable)	5.	Payment due with this coupon (Subtract Line 4 from Line 3.)	5.	00
See instructions on reverse.		income year.	n a S ness R P /enue ue S	YABLE TO: e Services

WHO MUST FILE: Every corporation carrying on business or having the right to carry on business in Connecticut whose estimated current year tax liability, as shown on *Schedule 1*, Line 4, is more than \$1,000.

COMBINED OR UNITARY RETURNS: If filing a combined or unitary return for an affiliated group of corporations, "X" the applicable box on the front of this form and attach a list of the names and registration numbers of those corporations. Enter the total combined or unitary estimated current year tax including preference tax on *Schedule 1*, Line 1.

TAX SHOWN ON PRIOR YEAR RETURN: The tax shown on the prior year return is the amount of tax before the application of any tax credits. **LIMIT ON CREDITS:** The amount of tax credits otherwise allowable against the corporation business tax for any income year shall not exceed 70% (.70) of the amount of tax due prior to the application of tax credits.

INTEREST: If the current year tax is more than \$1,000 and the estimated payment does not equal: (1) 27% of the current year tax (including surtax); or (2) 30% of the tax shown on the prior year return (without regard to any tax credits), whichever is less, interest is assessed at 1% (.01) per month or fraction of a month on the amount of the

underpayment for the period of the underpayment. If a company uses an estimate of its current year tax to determine the required annual payment and the amount changes during the year, it may find that earlier installments of estimated tax were underpaid. Payments of estimated tax are credited first against underpaid installments in the order in which the installments are required to be paid.

ANNUALIZATION: See Informational Publication 2005(14), Guide to Calculating Annualized Estimated Corporation Business Tax Installments and Worksheet CT-1120AE.

SCHEDULE 1					
1. Estimated current year tax (including surtax, before applying corporation business tax credits)	1.	00			
2. Multiply Line 1 by 70% (.70).	2.	00			
3. Estimated corporation business tax credits (Do not exceed amount on Line 2.)	3.	00			
4. SUBTOTAL (Subtract Line 3 from Line 1.)	4.	00			
5. Current year first installment: Multiply Line 4 by 27% (.27). 5.					

CT-1120 ESA Back (Rev. 1/06)

WHO MUST FILE: Every corporation carrying on business or having the right to carry on business in Connecticut whose estimated current year tax liability, as shown on Schedule 1, Line 4, is more than \$1,000.

COMBINED OR UNITARY RETURNS: If filing a combined or unitary return for an affiliated group of corporations, "X" the applicable box on the front of this form and attach a list of the names and registration numbers of those corporations. Enter the total combined or unitary estimated current year tax including preference tax on *Schedule 1*, Line 1.

TAX SHOWN ON PRIOR YEAR RETURN: The tax shown on the prior year return is the amount of tax before the application of any tax credits.

LIMIT ON CREDITS: The amount of tax credits otherwise allowable against the corporation business tax for any income year shall not exceed 70% (.70) of the amount of tax due prior to the application of tax credits.

INTEREST: If the current year tax is more than \$1,000 and the estimated payment does not equal: (1) 63% of the current year tax (including surtax); or (2) 70% of the tax shown on the prior year return (without regard to any tax credits), whichever is less, interest is assessed at 1% (.01) per month or fraction of a month on the amount of the

underpayment for the period of the underpayment. If a company uses an estimate of its current year tax to determine the required annual payment and the amount changes during the year, it may find that earlier installments of estimated tax were underpaid. Payments of estimated tax are credited first against underpaid installments in the order in which the installments are required to be paid.

ANNUALIZATION: See Informational Publication 2005(14), Guide to Calculating Annualized Estimated Corporation Business Tax Installments and Worksheet CT-1120AE.

SCHEDULE 1

1. Estimated current year tax (including surtax, before applying corporation business tax credits)	1.	00
2. Multiply Line 1 by 70% (.70).	2.	00
3. Estimated corporation business tax credits (Do not exceed amount on Line 2.)	3.	00
4. SUBTOTAL (Subtract Line 3 from Line 1.)	4.	00
5. Current year second installment: Multiply Line 4 by 63% (.63).	5.	00

CT-1120 ESB Back (Rev. 1/06)

WHO MUST FILE: Every corporation carrying on business or having the right to carry on business in Connecticut whose estimated current year tax liability, as shown on *Schedule 1*, Line 4, is more than \$1,000.

COMBINED OR UNITARY RETURNS: If filing a combined or unitary return for an affiliated group of corporations, "X" the applicable box on the front of this form and attach a list of the names and registration numbers of those corporations. Enter the total combined or unitary estimated current year tax including preference tax on *Schedule 1*, Line 1.

TAX SHOWN ON PRIOR YEAR RETURN: The tax shown on the prior year return is the amount of tax before the application of any tax credits. **LIMIT ON CREDITS:** The amount of tax credits otherwise allowable against the corporation business tax for any income year shall not exceed 70% (.70) of the amount of tax due prior to the application of tax credits.

INTEREST: If the current year tax is more than \$1,000 and the estimated payment does not equal: (1) 72% of the current year tax (including surtax); or (2) 80% of the tax shown on the prior year return (without regard to any tax credits), whichever is less, interest is assessed at 1% (.01) per month or fraction of a month on the amount of the

underpayment for the period of the underpayment. If a company uses an estimate of its current year tax to determine the required annual payment and the amount changes during the year, it may find that earlier installments of estimated tax were underpaid. Payments of estimated tax are credited first against underpaid installments in the order in which the installments are required to be paid.

ANNUALIZATION: See Informational Publication 2005(14), Guide to Calculating Annualized Estimated Corporation Business Tax Installments and Worksheet CT-1120AE.

SCHEDULE 1

1. Estimated current year tax (including surtax, before applying corporation business tax credits)	1.	00
2. Multiply Line 1 by 70% (.70).	2.	00
3. Estimated corporation business tax credits (Do not exceed amount on Line 2.)	3.	00
4. SUBTOTAL (Subtract Line 3 from Line 1.)	4.	00
5. Current year third installment: Multiply Line 4 by 72% (.72).	5.	00

CT-1120 ESC Back (Rev. 1/06)

WHO MUST FILE: Every corporation carrying on business or having the right to carry on business in Connecticut whose estimated current year tax liability, as shown on Schedule 1, Line 4, is more than \$1,000.

COMBINED OR UNITARY RETURNS: If filing a combined or unitary return for an affiliated group of corporations, "X" the applicable box on the front of this form and attach a list of the names and registration numbers of those corporations. Enter the total combined or unitary estimated current year tax including preference tax on *Schedule 1*, Line 1.

TAX SHOWN ON PRIOR YEAR RETURN: The tax shown on the prior year return is the amount of tax before the application of any tax credits.

LIMIT ON CREDITS: The amount of tax credits otherwise allowable against the corporation business tax for any income year shall not exceed 70% (.70) of the amount of tax due prior to the application of tax credits.

INTEREST: If the current year tax is more than \$1,000 and the estimated payment does not equal: (1) 90% of the current year tax (including surtax); or (2) 100% of the tax shown on the prior year return (without regard to any tax credits), whichever is less, interest is assessed at 1% (.01) per month or fraction of a month on the amount of the

underpayment for the period of the underpayment. If a company uses an estimate of its current year tax to determine the required annual payment and the amount changes during the year, it may find that earlier installments of estimated tax were underpaid. Payments of estimated tax are credited first against underpaid installments in the order in which the installments are required to be paid.

ANNUALIZATION: See Informational Publication 2005(14), Guide to Calculating Annualized Estimated Corporation Business Tax Installments and Worksheet CT-1120AE.

SCHEDULE 1

1. Estimated current year tax (including surtax, before applying corporation business tax credits)	1.	00
2. Multiply Line 1 by 70% (.70).	2.	00
3. Estimated corporation business tax credits (Do not exceed amount on Line 2.)	3.	00
4. SUBTOTAL (Subtract Line 3 from Line 1.)	4.	00
5. Current year fourth installment: Multiply Line 4 by 90% (.90).	5.	00

Department of Revenue Services State of Connecticut (Rev. 12/05)

Form CT-1120X Amended Corporation Business Tax Return

FOR CALEN	IDAR YEAR OR FISCAL YEAR BEGI	NNI	NG,	, ►AND E	NDING			
DRS Use Only	y Corporation Name			► CO	NNECTICU	IT TAX REGISTRATION	NUMBER	
Audited by	Address Number and Street		PO	Box DR	S Use Only	у		
	0					20)	
Initial:	City or Town		State ZIP	Code	DERAL EM	PLOYER ID NUMBER		
Check and	Complete All Applicable Boxes Is this r	etur	n currently under Connec	ticut audit? 🗖 Y	es 🗆	No		
	t return being amended: ►□CT-1120		► CT-11205 ► CT-		T-1120L	►□CT-1120U	J	
	ederal return: (Attach copy)			ner (Specify)			-	
Reason for	amended return: (Check one)	stme	nts (Attach copy of IRS notific	ation and enter date	of adjustr	nent.) ►		
CT Cor	rporation Business Tax Credits 🕨 🦳 CT Apportionr	nent	Change CT Net Operation	ating Loss 🕨 🗖 O	her (Spec	cify)		
			Column A	Column		Column (-	
CORPORA	TION BUSINESS TAX		As Originally Reported or Adjusted	Net Chang (Explain on P		Correct Amo	Correct Amount	
1. Tax on	net income (See instructions.)	1.				•	00	
2. Minimu	m tax on capital (See instructions.)	2.				►	00	
3. Tax (La	rgest of Line 1, Line 2, or \$250)	3.				•	00	
4. Surtax (See instructions.)	4.				•	00	
5. Total tax	x before credits (Add Line 3 and Line 4.)	5.				•	00	
6. Total cr	redits (See instructions.)	6.				►	00	
7. Total ta	x after credits (Subtract Line 6 from Line 5.) .	7.		*****			00	
PAYMENTS	8					X/////////////////////////////////////		
8. Overpa	yment from prior year	8.					00	
9. Estimated tax payments		9.					00	
10.Paid wi	th extension	10.					00	
11. Tax pai	d with original return	•••••			11		00	
12. Tax pai	d after filing return	•••••			12		00	
13. Total pa	ayments (Add Lines 8 through Line 12, Colu	mn (C.)		13		00	
14. Overpa	yment on original return or as last adjusted	•••••			14		00	
15. Net pay	yments to date (Subtract Line 14 from Line 1	3.)			15		00	
REFUND O	R TAX DUE							
16. (a) Am	nount of overpayment to be credited to		estimated tax		16a	. ►	00	
(b) Am	ount to be refunded (If Line 15 is greater tha	n Liı	ne 7, Column C, enter the	e difference.)	16b	. ►	00	
17. Tax Du	e (If Line 7, Column C is greater than Line 15	ō, er	ter the difference.)		17	. ►	00	
18. Interest	t				18	. ►	00	
19. TOTAL	BALANCE DUE (Add Line 17 and Line 18.)				19		00	
Mail this r	MAKE CHECK PAYABLE TO: Comm				7 /			
	 return and attachments to: Department of Revenue I declare under penalty of law that I have examine knowledge and belief, it is true, complete, and compartment of Revenue Services is a fine of not paid preparer other than the taxpayer is based of the service of the	ned t orrea more	his return (including any acco ct. I understand that the per than \$5,000, or imprisonmer	ompanying schedule nalty for willfully del nt for not more than	s and stat ivering a f five years	alse return or docum	ent to the	
	Signature of Corporate Officer		Title	Date		bhone Number		
	SIGN HERE Paid Preparer's Signature Date				Prepa	Preparer's SSN or PTIN		

Federal Employer ID Number

Telephone Number

)

(

	Paid Preparer's Signature
Keep a copy of this	
of this	
	Firm's Name and Address
your records.	

SCHEDULE A --- COMPUTATION OF TAX ON NET INCOME

		Column A As Originally Reported or Adjusted	d	Column B Net Change (Explain below)	Column C Correct Amoun	ıt
1. Net income	1.				•	00
2. Apportionment factor (Carry to six places)	2.				► ·	
3. Connecticut net income	3.				•	00
4. Operating loss carryover	4.				•	00
5. Net income subject to tax	5.				•	00
6. S corporation net income subject to tax (See instructions.)	6.				•	00
7. Tax on net income (See instructions.)	7.				•	00
SCHEDULE B — COMPUTATION OF MINIMUM TAX ON		PITAL	·			
1. Minimum tax base	1.					00
2. Apportionment factor (Carry to six places)	2.				▶ .	
3. Line 1, or Line 1 multiplied by Line 2	3.				•	00
4. Number of months covered by return	4.				•	
5. Line 3 multiplied by Line 4, divided by 12	5.				•	00
6. Minimum tax on capital					•	00

EXPLAIN ANY CHANGES BELOW. Show any computation in detail. Attach additional schedules, if necessary. If you are amending to claim a tax credit, attach Form CT-1120K, Business Tax Credit Summary.

Schedule or Line Number	

Form CT-1120X Amended Corporation Business Tax Return Instructions

General Instructions

Purpose

Use **Form CT-1120X**, *Amended Corporation Business Tax Return,* to correct a Connecticut corporation business tax return:

- As it was originally filed;
- As it was later adjusted by the corporation;
- As it was later adjusted by the Department of Revenue Services (DRS);
- To report federal adjustments by the Internal Revenue Service (IRS); or
- To claim a Connecticut tax credit.

When to File

Generally, Form CT-1120X must be filed within three years from the due date of the original return, or if an extension of time to file was requested and granted, three years from the extended due date. See the information below concerning a federal Revenue Agent's Report (RAR) or federal and Connecticut amended return changes.

RAR - Internal Revenue Service Adjustments

If this return is filed as a result of IRS adjustments, the corporation also **must** attach a complete copy of the IRS notification of changes. The return **must** be filed within 90 days after having received final notification of the IRS changes.

Federal and Connecticut Amended Return Changes

Any company whose return to the IRS has been amended must file Form CT-1120X within 90 days after the filing of an amended return with the IRS. The corporation must attach a complete copy of the amended federal return.

If the change involves an adjustment to Connecticut net income, a Connecticut apportionment factor, Connecticut net operating loss, or a Connecticut corporation business tax credit, explain in detail and attach all appropriate supporting forms and schedules.

Rounding Off to Whole Dollars

You must round off cents to the nearest whole dollar on your return and schedules. If you do not round, DRS will disregard the cents.

Information Section

Enter the income year covered by this return, the corporate name, address, Connecticut Tax Registration Number, and Federal Employer Identification Number in the spaces provided.

Check the appropriate box for the Connecticut corporation business tax return being amended. Indicate whether the taxpayer is currently under Connecticut audit and the reason for amending the return.

See the instructions for the Connecticut corporation business tax return and related schedules and forms for the year that is being amended, concerning modifications, allocation and apportionment of income, tax computation, or tax credits. For additional information, call DRS Taxpayer Services Division at 1-800-382-9463 (in-state) or 860-297-5962 (from anywhere). **TTY**, **TDD**, and **Text Telephone** users **only** may transmit inquiries anytime by calling 860-297-4911.

Line Instructions

Lines 1 - 10, Column A - Enter the amounts as shown on the original return or as adjusted by any prior audit or amended return. Line 1 is the amount reported on Form CT-1120, *Corporation Business Tax Return or* Form CT-1120U, *Unitary Corporation Business Tax Return, Schedule A*, Line 6; Form CT-1120CR, *Combined Corporation Business Tax Return, Part II*, Line 25; or Form CT-1120S, *S Corporation Business Tax Return, Schedule A*, Line 7. Line 2 is the amount reported on Form CT-1120, Form CT-1120U, or Form CT-1120S, *Schedule B*, Line 6.

Lines 1 - 10, Column B - Enter the amount(s) of any change(s) and explain the change(s) on the back of Form CT-1120X. The amounts entered in Column B should be the net increase or net decrease for each line that has been changed.

Lines 1 - 10, Column C - Add the increase in Column B to the amount in Column A or subtract the decrease in Column B from the amount in Column A. Enter the result here. If Column B has no entries, enter the amount from Column A in Column C.

Line 4, Surtax (Applicable to Certain Income Years) - Compute surtax for income years beginning on or after January 1, 1989, and before January 1, 1992, by multiplying Line 3 by 20% (.20). Enter "0" if Line 3 is the minimum tax (\$250). For income years beginning on or after January 1, 1992, and before January 1, 1993, multiply Line 3 by 10% (.10). Enter "0" if Line 3 is the minimum tax (\$250). Compute surtax for income years beginning on or after January 1, 2003, and before January 1, 2004, by multiplying Line 3 by 20% (.20). For income years beginning on or after January 1, 2004, and before January 1, 2005, multiply Line 3 by 25% (.25). Enter "0" if Line 3 is the minimum tax (\$250). For income years beginning on or after January 1, 2005, and before January 1, 2006, no surtax applies (enter "0").

Line 6, Limit on Credits - For income years beginning on or after January 1, 2002, the amount of tax credits otherwise allowable against the corporation business tax for any income year shall not exceed 70% (.70) of the amount of tax due prior to the application of the tax credits. *Conn. Gen. Stat. §*12-217zz

For income years beginning on or after January 1, 2002, no tax credit can be applied against the minimum tax of \$250. *Conn. Gen. Stat. §12-219*

Line 11 - Enter the amount of tax paid with the original return.

Line 12 - Enter the amount of any tax paid after filing the original return.

Line 13 - Add the amounts on Lines 8 through 12, Column C, and enter the total here.

Line 14 - Enter the amount of any overpayment reported on the original return or as last adjusted.

Line 15 - Subtract Line 14 from Line 13 and enter the result here. Line 16 - If Line 15 is greater than Line 7, Column C, subtract Line 7, Column C, from Line 15 and enter the result on Line 16a or Line 16b.

Line 17 - If Line 7, Column C, is greater than Line 15, subtract Line 15 from Line 7, Column C, and enter the result here.

Line 18 - Enter the amount of interest due on Line 18. Interest is computed on the underpayment of tax from the original due date to the date of payment. (See *Interest Rates on Tax Underpayments* on Page 2.) Do not include the penalty with the remittance. If a penalty is due, DRS will calculate the amount of penalty due and bill the corporation.

Line 19 - Add Line 17 and Line 18, and enter the total here.

Schedule A and Schedule B

Lines 1 - 7, Column A - Enter the amounts as shown on the original return or as adjusted by any prior audit or amended return. **Lines 1 - 7, Column B** - Enter the amount(s) of any change(s) and explain the change(s) on the reverse side of Form CT-1120X. The amounts entered in Column B should be the net increase or net decrease for each line that has been changed.

Lines 1 - 7, Column C - Add the increase in Column B to the amount in Column A, or subtract the Column B decrease from Column A, and enter the result here. If Column B has no entries, enter the amount from Column A in Column C.

S Corporations Only (Line 6): Multiply Line 5 by the appropriate percentage listed below. Enter the result on Line 6. *Conn. Gen. Stat.* §12-217(c)(2) provides for the phaseout of the S corporation business tax by reducing the percentage of net income subject to corporation business tax for income years beginning on or after January 1, 1997. For income years beginning on or after January 1, 2001, S corporations are not subject to the corporation business tax.

Phaseout Schedule:	Income Years		Net Income	
	Beginning on or After	But Before	Subject to Tax	
	1-1-1997	1-1-1998	90% (.90)	
	1-1-1998	1-1-1999	75% (.75)	
	1-1-1999	1-1-2000	55% (.55)	
	1-1-2000	1-1-2001	30% (.30)	
	1-1-2001	_	0%	

Tax Rates

Income Years Beginning on or After	But Before	Net Income Base Tax Rate	Minimum Tax on Capital	Minimum Tax	Other
1-1-1981	1-1-1983	10% (.10)	.0031	\$250	Additional Base Net Income and Salaries 5% (.05)
1-1-1983	1-1-1985	11.5% (.115)	.0031	\$250	
1-1-1985	1-1-1989	11.5% (.115)	.0031	\$100	
1-1-1989	1-1-1992	11.5% (.115)	.0031	\$250	Surtax - 20% (.20) Surtax does not apply to the minimum tax
1-1-1992	1-1-1993	11.5% (.115)	.0031	\$250	Surtax - 10% (.10) Surtax does not apply to the minimum tax
1-1-1993	1-1-1995	11.5% (.115)	.0031	\$250	
1-1-1995	1-1-1996	11.25% (.1125)	.0031	\$250	
1-1-1996	1-1-1997	10.75% (.1075)	.0031	\$250	
1-1-1997	1-1-1998	10.5% (.105)	.0031	\$250	
1-1-1998	1-1-1999	9.5% (.095)	.0031	\$250	
1-1-1999	1-1-2000	8.5% (.085)	.0031	\$250	
1-1-2000	1-1-2002	7.5% (.075)	.0031	\$250	
1-1-2003	1-1-2004	7.5% (.075)	.0031	\$250	Surtax - 20% (.20) Surtax applies to the minimum ta
1-1-2004	1-1-2005	7.5% (.075)	.0031	\$250	Surtax - 25% (.25) Surtax does not apply to the minimum tax
1-1-2005	1-1-2006	7.5% (.075)	.0031	\$250	

Interest Rates on Tax Underpayments

Period	Interest Rate
7-1-1976 through 6-30-1980	1% (.01) per month or fraction of a month
7-1-1980 through 1-31-1982	$1^{1/4}$ % (.0125) per month or fraction of a month
2-1-1982 through 12-31-1993	1²/3% (.016667) per month or fraction of a month
1-1-1994 through 6-30-1995	$1^{1/4}$ % (.0125) per month or fraction of a month
On or after 7-1-1995	1% (.01) per month or fraction of a month

Remittance

Make check payable to "Commissioner of Revenue Services" and write the Connecticut Tax Registration Number on the check. DRS may submit your check to your bank electronically.

Mail to: Department of Revenue Services PO Box 2974 Hartford CT 06104-2974

Signature

The return must be signed by a duly authorized officer.

Paid Preparer Signature

Anyone paid to prepare the tax return must sign and date it. Paid preparers must also enter their Social Security Number (SSN) or Preparer Tax Identification Number (PTIN), their firm's Federal Employer Identification Number, and their firm's address and telephone number in the spaces provided. Department of Revenue Services State of Connecticut

Form CT-1120CR Combined Corporation Business Tax Return



ENTER INCOM					ηŀ	Connect	icut Tax Registrati	on Number
						ORS Use	Only	- 20
					F	ederal E	Employer ID Numb	
						-		
	-	Closing Month 🔲 Addres				🔲 Fina	al Return 🔲 Short	Period Return
	ort period, check the corresponding box: al return, has the corporation: ►□ Disso					r's CT Ta	ax Reg #)	
	n was filed on:							
	pration exchanging R & D tax credits?				_			
7. Is this corpo	oration annualizing its income?	► Yes (Attach F	orm CT-11	20I.) 🔲 No				
	oration subject to the interest add back				Form	CT-1120	AB.) 🔲 No	
, ,	pration filing Form CT-1120 PIC?	Yes (Attach F						
	RATE TAXES OF CORPORATIONS I given to the Commissioner of Rever							
Corporation Bus	iness Tax Return pursuant to the pro	visions of Conn. Gen. S	Stat. §12-2	223a(1). Attach F	orms C	T-11200	CC, if applicable.	
	Corporation Name	* CT Ta	ax Registr	ation Number	Sepa	arate Tax	x (Form CT-1120, ៩	
1. Common F	Parent or Designated Connecticut Parent	►		— 000				00
2.		▶		— 000				00
3.		▶		— 000				00
4.		▶		— 000				00
5.				— 000				00
6.				— 000				00
7.		►		— 000				00
8. Total Sep	arate Taxes (Add Lines 1 through 7.) Enter total here and o	on Part IV	, Line 1.				00
	n numbers must be included for pare							I
	al number of corporations, includ							
Check here for:	Addition of Affiliates (Attach sche							
	Deletion of Affiliates (Attach scher PUTATION OF AMOUNT PAYABLE	Ű	ame, Con	necticut Tax Regist	ration N	umber, a	and Federal Emplo	yer ID Number.
	s I, II, III, and Schedule KC befor							
	rate Taxes (Part I, Line 8)				►	1.		00
	Tax Computation:					<u>IIIX</u>		777777777777777777777777777777777777777
2a. Tax on	Combined Net Income							
(Part II,	Line 25, Combined Total Column)	►	2a		00			
	Combined Minimum Tax Base					X		
	I, Line 7, Combined Total Column).		2b		00			
	argest of Line 2a, Line 2b, or \$250).		2c		00	-//////////////////////////////////////		
2d. Tax or	companies included in the combine ed by \$250	d return less one,	24		00	, VIIIX		
	Tax (Add Line 2c and Line 2d.)						///////////////////////////////////////	00
	Use							
	of Tax Credits (See Instructions.)						///////////////////////////////////////	00
•	bined Tax (Add Lines 2 through 4.)							00
	Tax (Subtract Line 5 from Line 1. Enter							00
	Add Line 5 and Line 6.)							ŎŎ
	ne 7 by 30% (.30).				00	111111		
	e number of companies included by \$				00	~///////		
	reater of Line 8 or Line 9.							00
-	Limitation (Subtract Line 10 from Line 7							00
12. Tax Credits	s (Schedule KC, Part II, Line 11. Do n	ot exceed amount on	Line 11.)		►	12.		00
13. Balance of	Tax Payable (Subtract Line 12 from Li	ne 7.)			►	13.		00
14a. Paid w	vith application for extension, Form C	Г-1120 EXT ト	14a		00	S VIII KI		
	vith estimates (Forms CT-1120 ESA, I				00			///////////////////////////////////////
14c. Overp	ayment from prior year	►	14c		00		///////////////////////////////////////	///////////////////////////////////////
14. Tax Payme	ents (Add Lines 14a, 14b, and 14c.)				►	14.		00
15. Balance of	Tax Due (Subtract Line 14 from Line 1	3.)			►	15.		00
16. Add: Penal	ty ► (16a) Interest ► (1	6b) CT-1	120I Inter	rest ► (16c)		16.		00
17. Amount to	be credited to 2006 estimated tax ►	(17a) R	efunded 🕨	• (17b)		17.		00
	ue With This Return (Add Line 15 ar					18.		00

Make check payable to: Commissioner of Revenue Services Mail to: Department of Revenue Services, PO Box 2974, Hartford CT 06104-2974

		Combined Total	iaabla)
		(Enter the sum of all affiliate amounts where applied	cable.)
PART II	1. Form CT-1120, Schedule D, Line 1, (federal taxable income (loss) before net operating loss and special deductions)	1	00
	2. Interest income wholly exempt from federal tax	2	00
	3. Unallowable deduction for corporation tax (Form CT-1120, Schedule F, Line 8)	3	00
A	4. Interest expenses paid to a related member (Form CT-1120AB, Part I A, Line 1)	4	00
D	5. Intangible expenses and costs paid to a related member (Form CT-1120AB, Part I B, Line 1) ▶	5	00
	6. Federal bonus depreciation (See instructions.)▶		00
SE	7. TOTAL (Add Lines 1 through 6.)	7	00
ADJUSTMENT FOR CONNECTICUT TAX BASE	8. Dividends (a) Dividends from domestic companies less than 20% owned		
AX AX	Limited to 70% deduction (less related expenses)	8a	00
L L	(b) Other dividends (less related expenses)	8b	00
WIN I	(c) Intercorporate dividends from corporations included in this combined return	80	00
ST STIC	9. Capital loss carryover (If not deducted in computing federal capital gain. Attach schedule.)	9	00
	10. Capital gain from sale of preserved land▶	10	00
	11. Federal bonus depreciation recovery (Form CT-1120 ATT, Schedule J, Line 7) ▶	11	00
	12. Exceptions to interest add back (Form CT-1120AB, Part II A, Line 1)▶	12	00
- C	13. Exceptions to interest add back (Form CT-1120AB, Part II A, Line 2)▶	13	00
•	14. Exceptions to interest add back (Form CT-1120AB, Part II A, Line 3)▶	14	00
	15. Exceptions to add back of intangible expenses paid to a related member (Form CT-1120 AB, Part II B, Line 1) ▶	15	00
	16. Other (Attach explanation.)	16	00
	17. TOTAL (Add Lines 8 through 16.)	17	00
	18. NET INCOME (Loss) Subtract Line 17 from Line 7. If 100% Connecticut, enter also on Line 20.		00
НО Ш	19. Apportionment fraction (Form CT-1120, Schedule A, Line 2. Carry to six places.)	19	
COMPUTATION O COMBINED NET INCOME	20. Connecticut net income (Line 18, or Line 18 multiplied by Line 19) 🕨	20	00
IC N N N	21. Operating loss carryover from separate return year (Cannot exceed amount on Line 20. Attach schedule.)	21	00
EN L	22. Net income (Subtract Line 21 from Line 20.) 🕨	22	00
É CO	23. Operating loss carryover from combined return year (Part V, Line 6, Column A. Cannot exceed amount on Line 22.) 🕨		00
10 ²	24. Income subject to tax (Subtract Line 23 from Line 22.)▶		00
	25. TAX: Multiply Line 24 by 7.5% (.075). (Enter on Part IV, Line 2a.)▶	25	00
PART III	1. Form CT-1120, Schedule E, Line 6, Column C. If 100% Connecticut, enter also on Line 3. (See instructions.)		
zΔ	2. Apportionment fraction (Form CT-1120, Schedule B, Line 2. Carry to six places.)	2	
COMPUTATION OF COMBINED MINIMUM TAX BASE	3. Line 1, or Line 1 multiplied by Line 2	3	
	4. Number of months covered by this return	4	
	5. Line 3 multiplied by Line 4, divided by 12	5	
ZUZZ	6. Combined minimum tax base (Add all amounts on Line 5.)	6	00
<u>50</u>	7. TAX: Multiply Line 6 by .0031 (3 1/10 mills per dollar). (Enter on Part IV, Line 2b.) ▶	7	00

0.

0.

25.

1. 2.

3. 4.

5.

6.

7.

0.

	1. Parent or Designated CT Parent Corporation	2. Affiliate	3. Affiliate	4. Affiliate	5. Affiliate	6. Affiliate	7.
E	- 000	- 000	- 000	- 000	- 000	- 000	+
C	;						
1.							
2.							-
3.							
4.							
5.							
6.							
7.							
a.							
b.							
c.							
9.							
0.							
1.							
2.							
3.							
4.							
5.							
6.							
7.							
8.							
9.	0.	0.	0.	0.	0.	0.	0.
0.							
1.							
2.							

0.

0.

0.

Affiliate

- 000

24

25 1

2

3

4 5 6

7

0.

PART V — CONNECTICUT COMBINED OPERATING LOSS CARRYOVER

							Column A	Column B
		Connecticut Combined Operating Loss	Combined Loss Applied to Income Year 2001	Combined Loss Applied to Income Year 2002	Combined Loss Applied to Income Year 2003	Combined Loss Applied to Income Year 2004	Loss Applied to Income Year 2005	Remaining Loss Available for 2006
	2000							
1.								
	2001							
2.								
	2002							
3.								
	2003							
4.								
	2004							
5.								
\square	ΤΟΤΑ	L (Add Lines 1 thro	ough 5 in Column A	and Column B, and	enter here.			
6.	Enter	the amount from L	ine 6, Column A on I	Form CT-1120CR, A	Part II, Line 23.)		▶ 00	▶ 00

Declaration: I declare under penalty of law that I have examined this return (including any accompanying schedules and statements) and, to the best of my knowledge and belief, it is true, complete, and correct. I understand the penalty for willfully delivering a false return or document to the Department of Revenue Services (DRS) is a fine of not more than \$5,000, or imprisonment for not more than five years, or both. The declaration of a paid preparer other than the taxpayer is based on all information of which the preparer has any knowledge.

SIGN HERE	Corporate Officer's Name (Print)	Corporate Officer's Signature		Date	May DRS contact the preparer shown below about this return?
	Title	•	Telephone Num	ber	🗖 Yes 🗖 No
Keep a			()		(See instructions, Page 4)
copy of this	Paid Preparer's Name (Print)	Paid Preparer's Signature		Date	Preparer's SSN or PTIN
return for					
your	Firm's Name and Address		FEIN		Telephone Number
records					()

SCHEDULE KC - COMBINED TAX CREDITS

Attach 2005 Form CT-1120K for each affiliate claiming a business tax credit and enter the combined credit totals on Schedule KC.

PART I - TAX CREDITS FROM 2005 INCOME YEAR

PAR	RT I-A Financial Institutions Tax Credit					A Amount App	olied
1.	Financial Institutions					►	00
					Α	В	
PAF	RT I-B Tax Credits With Carryback Provisions				Amount Applied	Carryback A	mount
2.	Neighborhood Assistance			►	00	►	00
3.	Housing Program Contribution				00	►	00
4.	Employer-Assisted Housing			►	00		00
5.	TOTAL PART I-B (Add Lines 2 through 4.)				00	►	00
PAF	RT I-C Tax Credits Without Carryback or Carryforward	Provisions				A Amount App	
6.	Apprenticeship Training					►	00
7.	Manufacturing Facility Credit for Facilities Located in a Tai	geted Investment Community/E	nterprise Zone			►	00
8.	Computer Donation					►	00
9.	Grants to Institutions of Higher Education					►	00
10.	Machinery and Equipment					•	00
11.	Traffic Reduction					•	0
12.	Displaced Electric Worker					•	00
13.	Service Facility					•	00
14.	TOTAL PART I-C (Add Lines 6 through 13.)					•	00
PAF	RT I-D Tax Credits With Carryforward Provisions	A Carryforward Amount From Previous Income Years	B 2005 Credit Amount Claimed		C Amount Applied to Corporation Tax	D Carryforward to 2006	
15.	Housing Program Contribution (See instructions.)		0		00		00
16.	Employer-Assisted Housing (See instructions.)		0		00		00
17.	Hiring Incentive			0 ►	00		00
18.	Clean Alternative Fuel-Vehicles, Equipment, and				00	-	

16.	Employer-Assisted Housing (See instructions.)	00			00 ►	00
17.	Hiring Incentive	00	00	•	00 ►	00
18.	Clean Alternative Fuel-Vehicles, Equipment, and Related Filling or Recharging Stations	00	00	►	00 ►	00
19.	Research and Experimental Expenditures	00	00	►	00 ►	00
20.	Research and Development	00	00	►	00 ►	00
21.	Fixed Capital Investment	00	00	►	00 ►	00
22.	Human Capital Investment	00	00	►	00 ►	00
23.	Insurance Reinvestment Fund	00	00	►	00 ►	00
24.	Small Business Administration Guaranty Fee	00	00	►	00 ►	00
25.	Historic Homes Rehabilitation	00	00	•	00 ►	00
26.	Donation of Open Space Land	00	00	►	00 ►	00
27.	Air Pollution	00/////////////////////////////////////		►	00 ►	00
28.	Urban and Industrial Site Reinvestment		00	•	00 ►	00
29.	TOTAL PART I-D (Add Lines 15 through 28 in Columns A through D, and enter the result in the spaces provided.)	00	00	►	00 ►	00

Form CT-1120 CR Approved.pmd

	Α	В	С	D
PART I-E Electronic Data Processing Equipment Property	Carryforward Amount From	2005 Credit Amount	Amount Applied to	Carryforward Amount
Tax Credit	Previous Income Years	Claimed	Corporation Tax	to 2006
30 Electronic Data Processing Equipment Property Tax Credit	00	00		00 ► 00

PART II - TOTAL TAX CREDITS APPLIED

1	Enter amount from Form CT-1120CR, Part IV, Line 11.	00
2	Financial Institutions Credit (Enter amount from Schedule KC, Part I-A, Line 1, Column A. Do not exceed amount on Line 1.)	00
3	Creditable corporation business tax balance (Subtract Line 2 from Line 1.)	00
4	Tax Credits With Carryback Provisions (Enter amount from Schedule KC, Part I-B, Line 5, Column A. Do not exceed amount on Line 3.)	00
5	Creditable corporation business tax balance (Subtract Line 4 from Line 3.)	00
6	Tax Credits Without Carryback or Carryforward Provisions (Enter amount from Schedule KC, Part I-C, Line 14, Column A. Do not exceed amount on Line 5.)	00
7	Creditable corporation business tax balance (Subtract Line 6 from Line 5.)	00
8	Tax Credits With Carryforward Provisions (Carryforward credits that expire first should be claimed before any credit carryforward that will expire later or not at all. Enter amount from Schedule KC, Part I-D, Line 29, Column C. Do not exceed amount on Line 7.)	00
9	Creditable corporation business tax balance (Subtract Line 8 from Line 7.)	00
10	Electronic Data Processing Equipment Property Tax Credit (Enter amount from Schedule KC, Part I-E, Line 30, Column C. Do not exceed amount on Line 9.)	00
11	TOTAL TAX CREDITS APPLIED (Add Part II, Lines 2, 4, 6, 8, and 10. Enter total here and on Form CT-1120CR, Part IV, Computation of Amount Payable, Line 12. Do not exceed amount on Line 1.)	00

PART III - CREDIT RECONCILIATION (If additional lines are required, attach a worksheet)

Column A Name of Affiliate Computing Credit	Column B Connecticut Tax Registration Number	Column C Name of Tax Credit Claimed	Column D Amount of Tax Credit Applied
			00
			00
			00
			00
			00
			00

Department of Revenue Services State of Connecticut

Form CT-1120CR Combined Corporation Business Tax Return Instructions

(Rev. 12/05)

Corporations That Qualify for Combined Reporting:

- Any taxpayer included in a consolidated return for federal income tax purposes may elect to file a combined return together with all other companies that are subject to the tax imposed under Conn. Gen. Stat. Chapter 208 or 209 and are included in the federal consolidated corporation income tax return.
- Any taxpayer not included in a federal consolidated return but which owns or controls, either directly or indirectly, substantially all the capital stock of one or more corporations may, at the discretion of the Commissioner of Revenue Services, be required, or permitted by written approval, to make a return on a combined basis covering these other corporations.

Consent and Notice of Election: Each corporation that consents to be included in a Combined Corporation Business Tax Return must submit **Form CT-1120CC**, *Combined Return Consent*, for the initial income year for which the election is being made. The election to file a combined return must be made by the electing corporations not later than the due date or the extended due date of the returns for which the election is made. The election to file a combined return must be in effect for at least five income years, and will continue in effect thereafter, until it is revoked.

Change of Election: Any corporation that has elected to file a combined return may subsequently revoke its election even though it continues to be included in a federal consolidated corporation income tax return with other corporations that are subject to the Connecticut corporation business tax. The revocation will not be effective before the fifth income year immediately following the initial income year in which the corporation elected to file a combined return. The election to file a separate return must be submitted in writing on Form CT-1120CC-R, Revocation of Election and Consent to File Combined Corporation Business Tax Return, by each corporation included in the combined return. The election to file separate returns must be made by the electing corporations by the due date or the extended due date of the separate returns for the initial income year for which the election is made. The election to file separate returns is irrevocable for five successive income years. After five income years, the corporations may elect to file a Combined Corporation Business Tax Return.

Attachments Required: Attach to Form CT-1120CR, Combined Corporation Business Tax Return, a complete copy of the federal consolidated return, including income statements and balance sheets, federal M-1 adjustments, and a schedule of intercompany eliminations as filed with the Internal Revenue Service.

Form CT-1120 Required: Form CT-1120, *Corporation Business Tax Return,* must be completed and attached to Form CT-1120CR for each corporation included.

All applicable tax credit forms, schedules, any other required forms, and any letters of approval or eligibility received from

the agency administering the tax credit must be attached to and made part of this tax return for each corporation included.

Where to File: Make check or money order payable to the Commissioner of Revenue Services, and paper clip the check or money order to the front of the return. Do not staple. The Department of Revenue Services (DRS) may submit your check to your bank electronically. Mail to:

Department of Revenue Services PO Box 2974 Hartford CT 06104-2974

Amended Return: Any company that fails to include items of income or deduction or makes any other error on a return must file a Connecticut amended return using Form CT-1120X, Amended Corporation Business Tax Return. A copy of federal Form 1120X, Amended U.S. Corporation Income Tax Return, must be attached to substantiate any changes to federal net income.

For Further Information: Call DRS during business hours, Monday through Friday, 8:00 a.m. to 4:30 p.m.:

- 1-800-382-9463 (in-state), or
- 860-297-5962 (from anywhere)

TTY, **TDD**, **and Text Telephone users only** may transmit inquiries anytime by calling 860-297-4911.

Forms and Publications: Forms and publications are available anytime:

- Internet: Preview and download forms and publications from the DRS Web site at www.ct.gov/DRS
- DRS TAX-FAX: Call 860-297-5698 from the handset attached to your fax machine and select from the menu. Only forms (not publications) are available through TAX-FAX; and
- Telephone: Call 860-297-4753 (from anywhere), or 1-800-382-9463 (in-state) and select Option 2 from a touch-tone phone.

Line Instructions

Enter the beginning and ending dates of the Parent or Designated Connecticut Parent corporation's income year regardless of whether the corporation is a calendar year or fiscal year filer. Also enter the corporation's Connecticut Tax Registration Number and Federal Employer Identification Number (FEIN).

Check and Complete Applicable Boxes

1. Change of Closing Month or Address. Indicate any change to the end of the corporation's filing period by checking off the proper box and attaching an explanation of the change.

To make any changes to the corporation's address, clearly print the new information, check the *Change of Address* box, and file **Form CT-8822C**, *Corporation Business Tax Change of Address*. If the *Change of Address* box is checked, a completed Form CT-8822C **must** be attached to Form CT-1120CR.

2. Return Status. Check the corresponding box to indicate the type of combined return being filed.

If this is the first time the corporation is filing Form CT-1120CR, check the *Initial Return* box and attach Form CT-1120CC.

If the corporation is legally dissolved or withdrawn, check the *Final Return* box and complete Line 4, below.

If the corporation is filing for a short period, check the *Short Period Return* box and complete Line 3, below.

3. Short Period Return. Check the corresponding box to indicate the reason for a short period combined return.

4. Final Return. If the corporation is filing a final combined return, check the corresponding box providing the reason for the final return:

Dissolution

To properly dissolve a domestic corporation you must file a Certificate of Dissolution with the Connecticut Office of the Secretary of the State. A dissolved corporation **must** file a return for the period up to the date of legal dissolution or the date of the final liquidation of assets, whichever is later.

Any dissolved corporation that continues to conduct business **must** file Form CT-1120 and pay any taxes due. If a corporation has been dissolved by forfeiture and wishes to be reinstated, it must submit a written request for a tax clearance to:

Department of Revenue Services Corporation Office Audit Unit 25 Sigourney Street Hartford CT 06106-5032

The tax clearance and certificate of reinstatement must be filed with the Connecticut Office of the Secretary of the State.

Withdrawal From State

A foreign corporation that wishes to withdraw from Connecticut must file a written application for withdrawal with the Connecticut Office of the Secretary of the State. Any corporation that has withdrawn must file Connecticut Form CT-1120 up to the date of withdrawal and pay any taxes due.

Mergers and Reorganizations

A corporation that has merged must file a written application with the Connecticut Office of the Secretary of the State. Any corporation that has merged must file Connecticut Form CT-1120 covering the period up to the date of merger and pay any tax due.

For further information about withdrawal from the State, mergers and reorganizations, or dissolutions, contact the Connecticut Office of the Secretary of the State at 860-509-6000.

Any corporation that is reorganized must submit the details concerning the reorganization in writing and disclose the survivor's Connecticut Tax Registration Number. Mail to:

Department of Revenue Services PO Box 2937 Hartford CT 06104-2937

5. Type of Federal Return Filed. Check the box if the federal return was filed on a consolidated basis. If the Consolidated

Basis box is checked, enter the parent company's name and FEIN.

6. Exchange of Research and Development Tax Credits. Check this box if any included corporation is exchanging Research and Development tax credits available under Conn. Gen. Stat. §§12-217j or 12-217n, for a credit refund equal to 65% (.65) of the value of the credit, subject to certain limitations. Attach Form CT-1120RC, *Research and Experimental Expenditures Credit*, or Form CT-1120 RDC, *Research and Development Credit*, and Form CT-1120 XCH, *Application for Exchange of Research and Development or Research and Experimental Expenditures Tax Credits by a Qualified Small Business.*

7. Annualization. Check the corresponding box if the corporation is annualizing its income. Complete **Form CT-1120I**, *Computation of Interest Due on Underpayment of Estimated Tax*, and attach it to Form CT-1120CR.

See Informational Publication 2005(14), Guide to Calculating Annualized Estimated Corporation Business Tax Installments and Worksheet CT-1120AE.

8. Interest or Intangible Expense Add Back. Complete as indicated.

9. Passive Investment Companies. Check the corresponding box if any included corporation is filing **Form CT-1120 PIC**, *Information Return for Passive Investment Companies*. If the **Yes** box is checked, Form CT-1120 PIC must be attached. Passive investment companies are exempt from the corporation business tax, but must file Form CT-1120 PIC.

Rounding Off to Whole Dollars

You must round off cents to the nearest whole dollar on your return and schedules. Round down to the next lowest dollar all amounts that include 1 through 49 cents. Round up to the next highest dollar all amounts that include 50 through 99 cents. However, if you need to add two or more amounts to compute the amount to enter on a line, include cents and round off **only** the total.

Example: Add two amounts (\$1.29 + \$3.21) to compute the total (\$4.50) to enter on a line. \$4.50 is rounded to \$5.00 and entered on the line.

If you do not round, DRS will disregard the cents.

Part I - Separate Taxes of Corporations Included in the Combined Return

Each corporation included in Form CT-1120CR is required to calculate its tax as if it were not included in a combined return. Complete Part I and attach a separate Form CT-1120, including all appropriate schedules such as **Form CT-1120 ATT**, *Corporation Business Tax Return Attachment Schedules H, I, and J;* **Form CT-1120A**, *Corporation Business Tax Return Apportionment Computation;* **Form CT-1120K**, *Business Tax Credit Summary;* other applicable forms, and any letters of approval or eligibility received from the agency administering the credit, for each corporation included. Attach a schedule showing the name, Connecticut Tax Registration Number, and FEIN of each affiliate added to or deleted from the group since the filing of the prior year's Form CT-1120CR. Also attach Form CT-1120CC or Form CT-1120CC-R, as required.

Part II - Computation of Combined Net Income

The combined net income is the sum of the separate net income or loss of each corporation included in the return, but only to the extent it is separately apportioned to Connecticut in accordance with the provisions of Conn. Gen. Stat. §§12-218, 12-218a, 12-218b, or 12-244, whichever is applicable.

Do not include intercompany rents in the computation of the property factor of the apportionment fraction if the lessor and lessee are included in the combined return. See Conn. Gen. Stat. §12-223b(a).

Do not include receipts from any other company included in the combined return in the computation of the receipts factor of he apportionment fraction. See Conn. Gen. Stat. §12-223b(b).

Operating Loss Carryovers: The provisions of Conn. Gen. Stat. §12-217 pertaining to operating loss carryovers only apply to companies filing separate returns. There are specific regulations regarding the application of operating loss carryovers for companies filing a combined return. See Conn. Agencies Regs. §12-223a-2, Combined Operating Loss, for further information.

Lines 1 through 3 - Complete as indicated.

Line 4 - Enter the amount of interest expenses paid to a related member as reported on Form CT-1120AB, Add Back and Exceptions to Add Back of Interest and Intangible Expenses, Part I A, Line 1.

Line 5 - Enter the amount of intangible expenses paid to a related member as reported on Form CT-1120AB, Part I B, Line 1.

Line 6 - Enter the amount of the federal bonus depreciation allowed under I.R.C. §168(k) and claimed on federal Form 4562, Depreciation and Amortization.

Lines 7 through 9 - Complete as indicated.

Line 10 - Enter the value of any capital gain realized from the sale of any land, or interest in land, to the state, any political subdivision of the state, or to any nonprofit land conservation organization where such land is to be permanently preserved as protected open space or to a water company (as defined in Conn. Gen Stat. §25-32a), where such land is to be permanently preserved as protected open space land or as Class I or Class II water company.

Line 11 - Enter the federal bonus depreciation recovery amount from Form CT-1120 ATT, *Schedule J*, Line 7.

Line 12 through 25 - Complete as indicated.

Part III - Computation of Combined Minimum Tax Base

The combined minimum tax base is the sum of the separate minimum tax base of each corporation included in the return, but only to the extent the base is separately apportioned to Connecticut in accordance with the provisions of Conn. Gen. Stat. §§12-219a or 12-244.

If any income and expenses are eliminated in Part II, Line 16, the intangible property of the corporation eliminating the income shall not be taken into account in apportioning under the minimum tax base as provided by the provisions of Conn. Gen. Stat. §12-219a.

Part IV - Computation of Amount Payable

Line 1 - Enter the total of all separate taxes as reported on Part I, Line 8.

Line 2a - Enter the total tax on Combined Net Income as reported on Part II, Line 25, *Combined Total* Column.

Line 2b - Enter the total tax on Combined Minimum Tax Base as reported on Part III, Line 7, *Combined Total* Column.

Line 2c - Enter the largest of Line 2a, Line 2b, or \$250 (minimum tax).

Line 2d - Multiply the number of companies included in this combined return, less one (the parent or designated parent), by \$250. Each affiliate included in the combined return must pay the minimum tax of \$250.

Line 2 - To compute the combined tax, add the amounts on Line 2c and Line 2d.

Line 3 - For Future Use.

Line 4 - If a corporation has received a notice from Connecticut Housing Finance Authority (CHFA) indicating that 60% or more of a revolving loan fund has not been properly loaned on or before the date that is three years after the date a revolving loan fund is established by such corporation, the credit amount specified in the notice must be recaptured. This amount should be reported on the first Connecticut corporation business tax return required to be filed on or after the date of notice. If any amount of the recaptured credit has not been paid to the Commissioner of Revenue Services on or before the due date of the return, the amount shall accrue interest at 1% (.01) per month or fraction of a month, from the original due date to the date of payment.

If the fixed capital on account of which a corporation claimed the credit is not held and used in Connecticut in the ordinary course of the corporation's trade or business in Connecticut for three full years following its acquisition, the corporation will be required to recapture 100% of the amount of the credit allowed on its corporation business tax return required to be filed for the income year immediately succeeding the income year during which the three-year period expires.

If the fixed capital on account of which a corporation claimed the credit is not held and used in Connecticut in the ordinary course of the corporation's trade or business in Connecticut for five full years following its acquisition, the corporation will be required to recapture 50% (.50) of the amount of the credit allowed on its corporation business tax return required to be filed for the income year immediately succeeding the income year during which the five-year period expires.

Line 5 - To compute the total combined tax, add the amounts on Lines 2 through 4. Enter the result on Line 5.

Line 6 - To compute the preference tax, subtract Line 5, *Total Combined Tax*, from Line 1, *Total Separate Taxes*. If the amount is zero or less, enter zero. If the amount is greater than zero, enter the amount up to a maximum of \$250,000.

Line 7 - To compute the total tax, add Line 5 and Line 6. Enter the total.

Line 8 - Multiply Line 7 by 30% (.30) and enter the result.

Line 9 - Multiply the number of companies included by \$250 (minimum tax). Enter the result.

Line 10 - Enter the greater of Line 8 or Line 9.

Line 11 - To compute the Tax Credit Limitation, subtract Line 10 from Line 7. Enter the result.

Line 12 - Enter the total tax credits from *Schedule KC*, Part II, Line 11. Do not exceed the amount on Line 11 above.

Lines 13 through 17 - Complete as indicated.

Overpayment of tax liability for a previous income year is credited against the current estimated tax liability as of the receipt date of Form CT-1120CR and not Form CT-1120 EXT, *Application for Extension* of Time to File Corporation Business Tax Return. Accordingly, an overpayment cannot be determined to exist until a completed return is filed. Overpayments will be treated as estimated tax paid on the fifteenth day of the third month (March 15 for calendar year filers), if Form CT-1120CR is filed by the fifteenth day of the third month following the close of the income year. A request to apply an overpayment to the following income year is irrevocable.

Line 18 - To compute the balance due with this return, add Line 15 and Line 16. Enter the total.

Part V - Connecticut Combined Operating Loss Carryover

Lines 1 through 5 - Enter the amount of the combined Connecticut apportioned operating income (loss) carryover from the five preceding income years as reported on Connecticut corporation business tax returns filed for those years. Net operating losses incurred in income years beginning on or after January 1, 2000, may be carried forward for 20 successive income years. Conn. Gen. Stat. §12-217.

Line 6 - Add Lines 1 through 5 in Column A and Column B, enter the total on Line 6, Column A and Column B. Enter the amount from Line 6, Column A on Part II, *Computation of Combined Net Income*, Line 23.

Signature

The return must be signed by a duly authorized officer.

Paid Preparer Signature

Anyone who is paid to prepare the return must sign and date it. Paid preparers must also enter their Social Security Number or Preparer Tax Identification Number (PTIN), their firm's FEIN, and their firm's address and telephone number in the spaces provided. **Paid Preparer Authorization:** If the corporation wishes to allow DRS to contact the paid preparer who signed the 2005 tax return, check the **Yes** box in the signature area of the return. This authorization applies only to the individual whose signature appears in the "Paid Preparer's Signature" section of the return. It does not apply to the firm, if any, shown in that section.

If the **Yes** box is checked, the corporation is authorizing DRS to call the paid preparer to answer any questions that may arise during the processing of the 2005 corporation business tax return. The corporation is also authorizing the paid preparer to:

- · Give DRS any information that is missing from the return;
- Call DRS for information about the processing of the corporation's return or the status of the corporation's refund or overpayment; **and**
- Respond to certain DRS notices that the corporation may have shared with the preparer regarding math errors, offsets, and return preparation. The notices will be sent to the preparer.

The corporation is not authorizing the paid preparer to receive any refund check, bind the corporation to anything (including additional tax liability), or otherwise represent the corporation before DRS. The authorization cannot be revoked. However, the authorization will automatically end no later than the due date (without regard to extensions) for filing the 2006 corporation business tax return. This is on or before the first day of the month following the due date of the company's corresponding federal income tax return for the income year (April 1 for calendar year filers).

Schedule KC - Combined Tax Credits

Schedule KC, Combined Tax Credits, must be completed whenever tax credits are claimed. Schedule KC contains the combined total of the tax credits which are claimed on Form CT-1120K by the parent corporation and each affiliate in the group. Attach Form CT-1120K to Schedule KC for each corporation in the combined group claiming a business tax credit.

All applicable credit forms, schedules, and any letters of approval or eligibility received from the agency administering the tax credit must be attached to this tax return.

See Informational Publication 2004(20), *Guide to Connecticut Business Tax Credits*, for additional information on Connecticut business tax credits.

Limit on Credits: The amount of tax credits otherwise allowable against the corporation business tax for any income year shall not exceed 70% (.70) of the amount of total tax due prior to the application of the tax credits.

No tax credit can be applied against the minimum tax of \$250 for each included corporation.

Part I - Tax Credits From 2005 Income Year

Part I-A - Financial Institutions Tax Credit

Line 1 - Enter on *Schedule KC*, Part I-A, Line 1, Column A, the combined total tax credit amount being applied from **Form CT-1120K**, Part I-A, Line 1, Column B, for financial institutions constructing new facilities in Connecticut.

Part I-B - Tax Credits With Carryback Provisions

Enter on *Schedule KC*, Part I-B, Lines 2 through 4, Column A, the amounts from Form CT-1120K, Part I-B, Lines 2 through 4, Column B. This is the combined total of all credits actually applied to the corporation business tax in 2005 that have a carryback provision. The credits indicated here are applied to the current year tax first. Any remaining balance may be claimed against a preceding year tax by filing Form CT-1120X or the appropriate amended tax returns.

Enter on *Schedule KC*, Part I-B, Lines 2 through 4, Column B, the combined totals of all credit amounts from Form CT-1120K, Part I-B, Lines 2 through 4, Column D. This is the combined total of all tax credits which are being carried back to a preceding tax year. For credits that also have a carryforward provision, complete *Schedule KC*, Part I-D.

Line 2 - Enter in Column A, the amount from Form CT-1120K, Part I-B, Line 2, Column B. Enter in Column B, the amount from Form CT-1120K, Part I-B, Line 2, Column D.

Line 3 - Enter in Column A, the amount from Form CT-1120K, Part I-B, Line 3, Column B. Enter in Column B, the amount from Form CT-1120K, Part I-B, Line 3, Column D.

Line 4 - Enter in Column A, the amount from Form CT-1120K, Part I-B, Line 4, Column B. Enter in Column B, the amount from Form CT-1120K, Part I-B, Line 4, Column D.

Line 5 - Add Lines 2 through 4 in Column A and Column B. Enter the total in the spaces provided.

Part I-C - Tax Credits Without Carryback or Carryforward Provisions

Enter on *Schedule KC*, Part I-C, Lines 6 through 13, Column A, the combined total of all credits applied to the current year corporation business tax from Form CT-1120K, Part I-C, Column B, Lines 6 through 13.

Line 6 - Enter in Column A, the amount from Form CT-1120K, Part I-C, Line 6, Column B.

Line 7 - Enter in Column A, the amount from Form CT-1120K, Part I-C, Line 7, Column B.

Line 8 - Enter in Column A, the amount from Form CT-1120K, Part I-C, Line 8, Column B.

Line 9 - Enter in Column A, the amount from Form CT-1120K, Part I-C, Line 9, Column B.

Line 10 - Enter in Column A, the amount from Form CT-1120K, Part I-C, Line 10, Column B.

Line 11 - Enter in Column A, the amount from Form CT-1120K, Part I-C, Line 11, Column B.

Line 12 - Enter in Column A, the amount from Form CT-1120K, Part I-C, Line 12, Column B.

Line 13 - Enter in Column A, the amount from Form CT-1120K, Part I-C, Line 13, Column B.

Line 14 - Add Lines 6 through 13 in Column A. Enter the total in the spaces provided.

Part I-D - Tax Credits With Carryforward Provisions

Enter on *Schedule KC*, Part I-D, Lines 15 through 28, Column A, the combined total of all tax credit carryforward amounts from previous income years. Enter on Part I-D, Lines 17 through 28, Column B, the current year credit amount claimed. Enter on Part I-D, Lines 15 through 28, Column C, the amount of tax credit applied to the corporation business tax for the current year. Enter on Part I-D, Lines 15 through 28, Column D, the total available credit carryforward to 2006.

Line 15 - If you are claiming the Housing Program Contribution Credit, complete Part I-B, Line 3. Enter in Column A, the amount from Form CT-1120K, Part I-D, Line 15, Column A. This is the carryforward amount for the Employer-Assisted Housing Credit. Enter in Column C, the amount from Form CT-1120K, Part I-D, Line 15, Column C. Enter in Column D, the amount from Form CT-1120K, Part I-D, Line 15, Column E.

Line 16 - If you are claiming the Employer-Assisted Housing Credit, complete Part I-B, Line 4. Enter in Column A, the amount from Form CT-1120K, Part I-D, Line 16, Column A. Enter in Column C, the amount from Form CT-1120K, Part I-D, Line 16, Column C. Enter in Column D, the amount from Form CT-1120K, Line 16, Column E.

Line 17 - Enter in Column A, the amount from Form CT-1120K, Part I-D, Line 17, Column A. Enter in Column B, the amount from Form CT-1120K, Part I-D, Line 17, Column B. Enter in Column C, the amount from Form CT-1120K, Part I-D, Line 17, Column C. Enter in Column D, the amount from Form CT-1120K, Part I-D, Line 17, Column E.

Line 18 - Enter in Column A, the amount from Form CT-1120K, Part I-D, Line 18, Column A. Enter in Column B, the amount from Form CT-1120K, Part I-D, Line 18, Column B. Enter in Column C, the amount from Form CT-1120K, Part I-D, Line 18, Column C. Enter in Column D, the amount from Form CT-1120K, Part I-D, Line 18, Column E.

Line 19 - Enter in Column A, the amount from Form CT-1120K, Part I-D, Line 19, Column A. Enter in Column B, the amount from Form CT-1120K, Part I-D, Line 19, Column B. Enter in Column C, the amount from Form CT-1120K, Part I-D, Line 19, Column C. Enter in Column D, the amount from Form CT-1120K, Part I-D, Line 19, Column E.

Line 20 - Enter in Column A, the amount from Form CT-1120K, Part I-D, Line 20, Column A. Enter in Column B, the amount from Form CT-1120K, Part I-D, Line 20, Column B. Enter in Column C, the amount from Form CT-1120K, Part I-D, Line 20, Column C. Enter in Column D, the amount from Form CT-1120K, Part I-D, Line 20, Column E.

Line 21 - Enter in Column A, the amount from Form CT-1120K, Part I-D, Line 21, Column A. Enter in Column B, the amount from Form CT-1120K, Part I-D, Line 21, Column B. Enter in Column C, the amount from Form CT-1120K, Part I-D, Line 21, Column C. Enter in Column D, the amount from Form CT-1120K, Part I-D, Line 21, Column E.

Line 22 - Enter in Column A, the amount from Form CT-1120K, Part I-D, Line 22, Column A. Enter in Column B, the amount from Form CT-1120K, Part I-D, Line 22, Column B. Enter in Column C, the amount from Form CT-1120K, Part I-D, Line 22, Column C. Enter in Column D, the amount from Form CT-1120K, Part I-D, Line 22, Column E.

Line 23 - Enter in Column A, the amount from Form CT-1120K, Part I-D, Line 23, Column A. Enter in Column B, the amount from Form CT-1120K, Part I-D, Line 23, Column B. Enter in Column C, the amount from Form CT-1120K, Part I-D, Line 23, Column C. Enter in Column D the amount from Form CT-1120K, Part I-D, Line 23, Column E.

Line 24 - Enter in Column A, the amount from Form CT-1120K, Part I-D, Line 24, Column A. Enter in Column B, the amount from Form CT-1120K, Part I-D, Line 24, Column B. Enter in Column C, the amount from Form CT-1120K, Part I-D, Line 24, Column C. Enter in Column D, the amount from Form CT-1120K, Part I-D, Line 24, Column E.

Line 25 - Enter in Column A, the amount from Form CT-1120K, Part I-D, Line 25, Column A. Enter in Column B, the amount from Form CT-1120K, Part I-D, Line 25, Column B. Enter in Column C, the amount from Form CT-1120K, Part I-D, Line 25, Column C. Enter in Column D, the amount from Form CT-1120K, Part I-D, Line 25, Column E.

Line 26 - Enter in Column A, the amount from Form CT-1120K, Part I-D, Line 26, Column A. Enter in Column B, the amount from Form CT-1120K, Part I-D, Line 26, Column B. Enter in Column C, the amount from Form CT-1120K, Part I-D, Line 26, Column C. Enter in Column D, the amount from Form CT-1120K, Part I-D, Line 26, Column E.

Line 27 - Enter in Column A, the amount from Form CT-1120K, Part I-D, Line 27, Column A. Enter in Column C the amount from Form CT-1120K, Part I-D, Line 27, Column C. Enter in Column D, the amount from Form CT-1120K, Part I-D, Line 27, Column E.

Line 28 - Enter in Column B, the amount from Form CT-1120K, Line 28, Column B. Enter in Column C, the amount from Form CT-1120K, Part I-D, Line 28, Column C. Enter in Column D, the amount from Form CT-1120K, Part I-D, Line 28, Column E.

Line 29 - Total Part I-D. Add Lines 15 through 28 in Columns A through D. Enter the total in the spaces provided.

Part I-E - Electronic Data Processing Equipment Property Tax Credit

Line 30 - Enter on *Schedule KC*, Part I-E, Line 30, Column A, the amount from Form CT-1120K, Part I-E, Line 30, Column A. Enter in Column B, the amount from Form CT-1120K, Part I-E, Line 30, Column B. Enter in Column C, the amount from Form CT-1120K, Part I-E, Line 30, Column D, the amount from Form CT-1120K, Part I-E, Line 30, Column D, the amount from Form CT-1120K, Part I-E, Line 30, Column E.

Part II - Total Tax Credits Applied

This section enables a corporation to apply its tax credits in the order required by Conn. Gen. Stat. §12-217aa. This section also allows for the limitation of the amount of tax credits otherwise allowable against the corporation business tax. Enter on *Schedule KC*, Part II, Lines 2, 4, 6, 8, and 10 the total amount of tax credits applied to the corporation business tax.

Line 1 - Enter the amount from Form CT-1120CR, Part IV, Line 11.

Line 2 - Enter the amount from *Schedule KC*, Part I-A, Line 1, Column A. Do not exceed the amount on Line 1.

Line 3 - Enter the creditable corporation business tax balance. Subtract Line 2 from Line 1. Enter the result on Line 3.

Line 4 - Enter the amount from *Schedule KC*, Part I-B, Line 5, Column A. Do not exceed the amount on Line 3.

Line 5 - Enter the creditable corporation business tax balance. Subtract Line 4 from Line 3. Enter the result on Line 5.

Line 6 - Enter the amount from *Schedule KC*, Part I-C, Line 14, Column A. Do not exceed the amount on Line 5.

Line 7 - Enter the creditable corporation business tax balance. Subtract Line 6 from Line 5. Enter the result on Line 7.

Line 8 - Enter the amount from *Schedule KC*, Part I-D, Line 29, Column C. Do not exceed the amount on Line 7.

Line 9 - Enter the creditable corporation business tax balance. Subtract Line 8 from Line 7. Enter the result on Line 9.

Line 10 - Enter the amount from *Schedule KC*, Part I-E, Line 30, Column C. Do not exceed amount on Line 9.

Line 11 - Add Part II, Lines 2, 4, 6, 8, and 10. Enter the total here and on Form CT-1120CR, Part IV, *Computation of Amount Payable*, Line 12. Do not exceed amount on Line 1.

Part III - Credit Reconciliation

Enter on *Schedule KC*, Part III, Column A, the name of each corporation included in the combined return claiming a tax credit. Enter in Column B, the Connecticut Tax Registration Number of each corporation included in the combined return claiming a tax credit. Enter in Column C, the name of the tax credit claimed. Enter in Column D, the amount of tax credit applied.

Rev. 12/03

Form CT-1120CC Combined Return Consent

Purpose

Use **Form CT-1120CC**, *Combined Return Consent*, to authorize and consent to be included in a Combined Corporation Business Tax Return or a Unitary Corporation Business Tax Return. The affiliated corporation named below authorizes its common parent corporation to include it in a combined return or a unitary return for the initial income year indicated. This election is irrevocable for the five succeeding income years.

General Instructions

Complete and attach this form to **Form CT-1120CR**, *Combined Corporation Business Tax Return* or **Form CT-1120U**, *Unitary Corporation Business Tax Return*, for the initial income year in which each affiliated corporation consents to the election by the common parent corporation (or designated Connecticut parent) to file a Combined Corporation Business Tax Return or a Unitary Corporation Business Tax Return. When an election to file a combined return is made, each member of the combined or unitary group is jointly and severally liable for payment of the entire tax, including penalties and interest.

For Income Year B	eginning	,, and Ending,,	-•
Election to File:	Combined Return	Unitary Return	

Common Parent Corporation (or Designated Connecticut Parent)

The common parent corporation (or designated Connecticut parent) named below elects to file a Combined Corporation Business Tax Return or a Unitary Corporation Business Tax Return for this income year. This election is irrevocable for the five succeeding income years.

Name of Common Parent Corporation (or Desi	Connecticut Tax Registration Number	
Name of Authorized Officer	Signature of Authorized Officer	Federal Employer ID Number
Title		Date

Affiliated Corporation

The affiliated corporation named below consents to the election by the common parent corporation named above to file a Combined Corporation Business Tax Return or a Unitary Corporation Business Tax Return. This election is irrevocable for the five succeeding income years.

Name of Affiliate		Connecticut Tax Registration Number			
Address (No., Street, City			Federal Employer ID Number		
State of Incorporation	Date Incorporated	Type of Business	Current Status (Active/Inactive)		
Name of Authorized Offi	cer	Signature of Authorized Officer			
Title			Date		

ATTACH A SEPARATE CONSENT TO ELECTION FOR EACH AFFILIATE FOR THE INITIAL INCOME YEAR THE AFFILIATE ELECTS TO FILE A COMBINED CORPORATION BUSINESS TAX RETURN OR A UNITARY CORPORATION BUSINESS TAX RETURN.

Form CT-1120CC-R Revocation of Election and Consent to File Combined Corporation Business Tax Return

Purpose

Use Form CT-1120CC-R, Revocation of Election and Consent to File Combined Corporation Business Tax Return, to revoke a prior election to be included in a Combined Corporation Business Tax Return or a Unitary Corporation Business Tax Return.

General Instructions

Complete and attach this form to **Form CT-1120**, *Corporation Business Tax Return*, for the initial income year in which an affiliated corporation revokes its election to file a Combined Corporation Business Tax Return or a Unitary Corporation Business Tax Return.

_7 __

For Income Year Beginning _	, and Ending
-----------------------------	--------------

Common Parent Corporation (or Designated Connecticut Parent)

The common parent corporation (or designated Connecticut parent) named below hereby revokes the election to file a Combined Corporation Business Tax Return or a Unitary Corporation Business Tax Return, which was submitted on behalf of itself and its Connecticut taxpayer affiliates for the **income year** _____. This revocation is irrevocable for the five succeeding income years.

Name of Common Parent Corporation (or I	Connecticut Tax Registration Number	
Name of Authorized Officer	Signature of Authorized Officer	Federal Employer ID Number
Title		Date

Affiliated Corporation

The affiliated corporation named below revokes its election to file a Combined Corporation Business Tax Return or a Unitary Corporation Business Tax Return with the common parent corporation (or designated Connecticut parent) named above. This revocation is irrevocable for the five succeeding income years.

Name of Affiliate			Connecticut Tax Registration Number				
Address (No., Street, C	ity or Town, State, a	nd ZIP Code)	Federal Employer ID Number				
State of Incorporation	Date Incorporated	Type of Business	Business Current Status (Active/Inactive)				
Name of Authorized O	fficer	Signature of Authorized Officer					
Title			Date				

ATTACH A SEPARATE REVOCATION OF ELECTION TO THE CORPORATION BUSINESS TAX RETURN OF THE COMMON PARENT CORPORATION (OR DESIGNATED CONNECTICUT PARENT) FOR EACH AFFILIATE REVOKING ITS ELECTION.

(Rev. 12/05)

Form CT-1120 TIC/EZ

Manufacturing Facility Credit for Facilities Located in a Targeted Investment Community/Enterprise Zone

For Inco	ome Year
Beginning	Ending
DECD Eligibility Certificat	e Number

Connecticut Tax Registration Number

Corporation Name

Purpose

Complete Form CT-1120 TIC/EZ, Manufacturing Facility Credit for Facilities Located in a Targeted Investment Community/Enterprise Zone, to claim the credit for manufacturing facilities which is allowed under Conn. Gen. Stat. §12-217e against the corporation business tax. Attach it to Form CT-1120K, Business Tax Credit Summary.

Eligibility

50% Credit - Taxpayers may qualify for a credit equal to 50% (.50) of that portion of the Connecticut corporation business tax that is allocable to a manufacturing facility, as defined under Conn. Gen. Stat. §32-9p, which meets certain employment criteria and is located within a designated Enterprise Zone or other area designated as having Enterprise Zone level benefits. An Entertainment District, Enterprise Corridor Zone, Railroad Depot Zone, Contiguous Municipality Zone, Defense Plant Zone, Manufacturing Plant Zone, Qualified Manufacturing Plant Zone are areas having Enterprise Zone level benefits. A 50% credit is also available to businesses engaged in biotechnology, pharmaceutical, or photonics research and are located in a municipality that has a major research university with programs in biotechnology, pharmaceuticals, or photonics, and has an Enterprise Zone. To be eligible for a 50% credit, the corporation must obtain certification from the Department of Economic and Community Development (DECD) and establish either that at least 150 full-time employees or 30% of the full-time positions directly attributable to the manufacturing facility were held by employees that were: (1) residents of such zone; or (2) residents of such municipality and eligible for training under the federal Job Training Partnership Act or any successor program.

25% Credit - Taxpayers may qualify for a credit equal to 25% (.25) of that portion of the Connecticut corporation business tax that is allocable to a manufacturing facility located in a Targeted Investment Community. Taxpayers with manufacturing facilities located in areas with Enterprise Zone level benefits that do not meet the employment criteria for the 50% credit qualify for this 25% credit. To be eligible for a 25% credit, the manufacturing facility **must** obtain certification from DECD.

The credit period is ten years and begins with the first full income year following the year of issuance of the eligibility certificate and continues for the following nine income years. The credit may be claimed for a maximum of ten years.

Additional Information

See Informational Publication 2004(20), *Guide to Connecticut Business Tax Credits,* or contact DECD, 505 Hudson Street, Hartford CT 06106, 860-270-8143.

	Complete this form in blue or black ink only.			
Sc	nedule A - Location Criteria for 50% Credit	Yes	No	
1.	Is the certified facility located within an area having Enterprise Zone level benefits?			If Yes , go to <i>Schedule B</i> . If No , go to Question 2.
2.	Is the certified facility an eligible entertainment related project or support business located within a municipality with an approved entertainment district?			If Yes , go to <i>Schedule B</i> . If No , go to Question 3.
3.	Is the business engaged in biotechnology, pharmaceutical, or photonics research and located in a municipality that has a major research university with programs in biotechnology, pharmaceuticals, or photonics, and has an Enterprise Zone?			If Yes , go to <i>Schedule B</i> . If No , the company is eligible only for a 25% credit. Enter25% (.25) on <i>Schedule C</i> , Line 7.

Schedule B - Employment Criteria for 50% Credit

1.	Enter the average number of full-time employment positions at the manufacturing facility during the last quarter of the current income year.	1.	
2.	Enter the number of full-time employees prior to beginning the initial hiring for the facility. (See instructions.)	2.	
3.	Subtract Line 2 from Line 1, enter the result here. (If zero or less, the company is eligible only for the 25% credit. Enter 25% (.25) on <i>Schedule</i> C, Line 7.)	3.	
4.	Multiply Line 3 by 30% (.30).	4.	
5.	Enter the number of full-time employees who are residents of the Enterprise Zone, or are residents of the municipality or Enterprise Corridor Zone, and are eligible for training under the federal Job Training Partnership Act.	5.	
6.	If Line 5 is less than 150 and is less than the amount on Line 4, the company is eligible only for the 25% credit. Enter 25% (.25) here and on <i>Schedule C</i> , Line 7.	6.	
7.	If Line 5 is 150 or greater or is greater than the amount on Line 4, the company is eligible for the 50% credit. Enter 50% (.50) here and on <i>Schedule C</i> , Line 7.	7.	

Instructions for the computation of Tangible Property and			Column A	Column B		Column C
Wages, Salaries, and Other Compensation are shown below.		Eligible Facility Approved by DECD	Total Facilities Within Connecticut (Including Eligible Facility)			
TANGIBLE	a.	Depreciable assets			F	For Line 1 and Line 2, Divide Column A
PROPERTY	b.	Land				By Column B.
(Average Monthly	с.	Capitalized rent			(Carry to six decimal places)
Net Book Value)	d.	Other				<i>p</i>
	1.	TOTAL			1.	
WAGES, SALARIES, AND OTHER COMPENSATION	2.	TOTAL			2.	
FACILITY	3.	TOTAL (Add Line 1 and Line 2 in Column C.)				
CREDIT RATIO	4.	FACILITY RATIO (Divide Line 3 by two.)				
lixito	5.	TAX (From Form CT-1120,	5.			
	6.	BALANCE (Multiply Line 5 by Line 4.)			6.	
TAX CREDIT	7.	TAX CREDIT PERCENTAGE	7.			
GALOULATION	8.	TAX CREDIT (Multiply Line 6 by Line 7. Enter here and on Form CT-1120K , Part I-C, Line 7, Column A.)			8.	

Instructions

Schedule A

Schedule A is used to determine if the manufacturing facility is located in an area eligible to receive Enterprise Zone level benefits. If the facility does not meet the criteria for location, it is eligible only for the 25% credit. Skip Schedule B and continue on Schedule C.

Lines 1 and 2 - Check Yes if the manufacturing facility is located within one of the areas having Enterprise Zone level benefits.

Line 3 - Check Yes if the facility is engaged in biotechnology, pharmaceutical, or photonics research, and is located in a municipality that has a major research university with programs in biotechnology, pharmaceuticals, or photonics, and has an Enterprise Zone.

Schedule B

Schedule *B* is used to determine if the facility employs enough workers who are residents of the Enterprise Zone or are residents of the municipality and qualify for federal Job Training Partnership Act benefits. If the facility does not meet the criteria for employment of local workers, it is eligible only for the 25% credit.

Line 1 - Complete as indicated.

Line 2 - The initial hiring for the new facility is based on the start date established with DECD.

Line 3 - Subtract Line 2 from Line 1, enter result here. If zero or less, the company is eligible only for the 25% credit. Do not continue on Lines 5 through 7. Enter 25% (.25) on *Schedule C*, Line 7.

Line 4 - Multiply Line 3 by 30% (.30).

Lines 5 through 7 - Complete as indicated.

Schedule C

Schedule C is used to determine the amount of the tax credit.

Tangible Property: Column A includes the average monthly net book value of the eligible manufacturing facility including all machinery and equipment specifically acquired for and installed at that site (without reduction for any encumbrance). When rented,

the value of the eligible manufacturing facility and all machinery and equipment specifically acquired for and installed at that site should be computed by multiplying the **gross rents** payable by the taxpayer during the income year by eight. Column B consists of the average monthly net book value of all real property, machinery, and equipment held and owned by the taxpayer in Connecticut plus the value of all real property, machinery, and equipment rented to the taxpayer in Connecticut, computed by multiplying the combined **gross rents** payable during the income year by eight. **Gross rents** means gross rents as defined in Conn. Gen. Stat. §12-218.

Wages, Salaries, and Other Compensation: Column A consists of all wages, salaries, and other compensation paid during the income year to employees of the taxpayer whose positions are **directly attributable** to the eligible manufacturing facility. Column B consists of the sum of wages, salaries, and other compensation paid during the income year to all employees of the taxpayer in Connecticut.

An employee's position is **directly attributable** to an eligible manufacturing facility if: (A) the employee's service is performed or base of operation is at the eligible manufacturing facility; (B) the position did not exist prior to the construction, renovation, expansion, or acquisition of the eligible manufacturing facility; and (C) the position would not have been created but for the construction, renovation, expansion, or acquisition of the eligible manufacturing facility.

Lines 1 through 4 - Complete as indicated.

Line 5 - Enter the tax from Form CT-1120, *Schedule C*, Line 1.

Line 6 - Multiply Line 5 by Line 4.

Line 7 - Enter the tax credit percentage. This percentage will be either 25% (.25) or 50% (.50), and is determined from *Schedule A*, Line 3, or *Schedule B*, Line 6 or Line 7.

Line 8 - Enter the tax credit. Multiply Line 6 by Line 7, enter here and on Form CT-1120K, Part I-C, Line 7, Column A.

(Rev. 12/05)

Form CT-1120 RDC



Research and Development Credit

	For Income Year	DECD Eligibility Certificate Number (If applicable)
Beginning	2005, and Ending	
Corporation Name		Connecticut Tax Registration Number

Corporation Name

Purpose

Complete Form CT-1120 RDC, Research and Development Credit, to claim the credit available under Conn. Gen. Stat. §12-217n against the Connecticut corporation business tax for research and development expenses paid or incurred during the income year for research and development conducted in Connecticut.

Required Attachments

Form CT-1120 RDC and a copy of the eligibility certificate, if applicable, must be attached to Form CT-1120, Corporation Business Tax Return, or Form CT-1120CR, Combined Corporation Business Tax Return, for each income year for which the credit is claimed.

This form must also be accompanied by a detailed schedule that identifies the research and development expenditures as to the type, amount, and location in Connecticut where conducted.

Definitions

Connecticut research and development expenditures are those amounts deductible under §174 of the Internal Revenue Code of 1986, as in effect on May 28, 1993, (determined without regard to §280C(c) thereof), and basic research payments as defined under I.R.C. §41, to the extent not deducted under I.R.C. §174. The expenditures must be paid or incurred by the taxpayer for research and development and basic research conducted in Connecticut. Overhead and other expenses, including general and administrative expenses that relate to a corporation's activities as a whole and not specifically to the research and development effort will not qualify. Qualifying expenditures may include, but are not limited to:

Expenditures incurred in connection with the taxpayer's trade or business that represent research and development costs in the experimental or laboratory sense;

- All costs incident to the development of an experimental or pilot model, a plant process, a product, a formula, an invention, or similar property, and the improvement of already existing property of the type mentioned; and
- Costs of obtaining a patent, such as attorneys' fees expended in making and perfecting a patent application.

Qualified Small Business is defined as a company that has gross income for the previous income year that does not exceed \$100 million and has not met the gross income test through transactions with a related person, as defined in Conn. Gen. Stat. §12-217w.

Tentative Credit Computation

For a qualified small business, the tentative credit allowed for research and development expenses is equal to 6% (.06) of such expenses. Any company other than a qualified small business must use the tentative rate schedule below to determine the amount of the tentative credit.

The amount of credit available to companies that have revenues in excess of \$3 billion, employing more than 2,500 employees, and headquartered in an Enterprise Zone shall be the tentative credit allowed or 3.5% (.035) of the total research and development expenses, whichever is greater. A company that pays or incurs research and development expenses in excess of \$200 million for the income year must obtain an eligibility certificate from the Department of Economic and Community Development (DECD) prior to claiming the credit.

Additional Information

See Informational Publication 2004(20), Guide to Connecticut Business Tax Credits, or contact the Department of Revenue Services, Taxpayer Services Division at 1-800-382-9463 (in-state) or 860-297-5962 (from anywhere).

Complete this form in blue or black ink only.

PAF	PART I - Tentative Research and Development Credit Computation						
1.	Amount of Connecticut research and development expenditures for 2005 income year (A	n detailed schedule.)	1.				
2.	Amount of excess Connecticut research and experimental expenditures for 2005 income Conn. Gen. Stat. §12-217j (2005 Form CT-1120RC, Part I, Line 3)	2.					
3.	Amount of excess grant expenditures to institutions of higher education in Connecticut fo development pursuant to Conn. Gen. Stat. §12-217I (2005 Form CT-1120GC, Line 7)	3.					
4.	Total excess expenditures (Add Line 2 and Line 3.)	4.					
5.	5. Net research and development expenditures for 2005 (Subtract Line 4 from Line 1.)						
6a.	Qualified Small Businesses multiply amount on Line 5 by 6% (.06).	6a.					
6b.	Companies headquartered in an Enterprise Zone, with revenues in excess of \$3 billion, employing more that 2,500 employees, may elect to multiply amount on Line 5 by 3.5% (.035).						
6c.	c. All other businesses determine amount from the <i>Tentative Credit Rate Schedule</i> , below. 6c.						
6.	6. Tentative credit for 2005 (Enter the amount from Line 6a, 6b, or 6c.)						
7.	Reduction of tentative credit for 2005 (Applicable if net research and development expense workforce is reduced.)	7.					
8.	ALLOWABLE TENTATIVE CREDIT FOR 2005 (Subtract Line 7 from Line 6.)			8.			

Tentative Credit Rate Schedule

If Net Research and Development Expenditures (Line 5) are:	The tentative credit allowed is:
\$50 million or less	1% of Net Research and Development Expenditures
more than \$50 million but not more than \$100 million	\$500,000 + 2% of amount over \$50 million
more than \$100 million but not more than \$200 million	\$1.5 million + 4% of amount over \$100 million
more than \$200 million	\$5.5 million + 6% of amount over \$200 million

PA	PART II - Research and Development Credit Computation					
1.	Allowable tentative credit for 2005 (From Part I, Line 8)			1.		
2.	Multiply Line 1 by $33^{1}/_{3}$ % (.3333).			2.		
3.	3. Enter the 2005 Connecticut corporation business tax liability (or combined corporation business tax liability) due after the application of the total amount of Connecticut corporation business tax credits (except the Research and Development Credit).			3.		
4.	4. Multiply Line 3 by 50% (.50).			4.		
5a.	Multiply Line 1 by two (2). 5	ōa.				
5b.	b. Enter 90% (.90) of Line 3. 5b.					
5.	5. Enter the lesser of Line 5a or Line 5b.			5.		
6.	6. Enter the greater of Line 4 or Line 5.			6.		
7.	2005 RESEARCH AND DEVELOPMENT CREDIT (Enter the lesser of Line 2 or Line 6 here and on Form CT-1120K, Part I-D, Line 20, Column B.)			7.		

Exchange of Tax Credit

A taxpayer whose gross income does not exceed \$70 million and who cannot take the credit as a result of having no tax liability under the corporation business tax, may elect to carry 100% of the credit forward or may be eligible to exchange the credit with the State for a credit refund equal to 65% (.65) of its value. See Conn. Gen. Stat. §12-217ee, as amended. See Form CT-1120 XCH, Application for Exchange of Research and Development or

Research and Experimental Expenditures Tax Credits by a Qualified Small Business, for eligibility. Only tax credits earned in the current year and entitled to be claimed in the current year may be exchanged.

Application Procedure

Complete Form CT-1120 XCH and submit it with the original return (Form CT-1120 or Form CT-1120CR). Form CT-1120 XCH is available on the DRS Web site at www.ct.gov/DRS

PA	RT III - Computation of Carry	yforward						
		A Total Credit Earned	B Credit Applied 1995 through 2004	C Carryforward to 2005 (Subtract Column B from Column A.)	D Credit Applied in 2005	E Credit Exchanged	F Carryforward to 2006 (See instructions below.)	
1.	1995 Form CT-1120 RDC , Part I, Line 4							
2.	1996 Form CT-1120 RDC , Part I, Line 1.							
3.	1997 Form CT-1120 RDC , Part I, Line 1.							
4.	1998 Form CT-1120 RDC , Part I, Line 8.							
5.	1999 Form CT-1120 RDC , Part I, Line 8.							
6.	2000 Form CT-1120 RDC , Part I, Line 8.							
7.	2001 Form CT-1120 RDC , Part I, Line 8.							
8.	2002 Form CT-1120 RDC, Part I, Line 8.							
9.	2003 Form CT-1120 RDC, Part I, Line 8.							
10.	2004 Form CT-1120 RDC, Part I, Line 8.							
11.	2005 Form CT-1120 RDC , Part I, Line 8.							
12.	Total Research and Development Credit Carryforward to 2006 (Add Lines 1 through 11, Column F.) Enter total here and on Form CT-1120K, Part I-D, Line 20, Column E.							
Co	mputation of Carryforward	Instructions						
	es 1 through 11, Columns A t	-						
	es 6 through 10, Column E - E			-				
	e 11, Column E - Enter the amo		-					
Lin	es 1 through 5, Column F - Su es 6 through 10, Column F - So propriate lines.		-	-			•	
1	e 11, Column F - Subtract Line	11, Column D and	Column E, from Line	11, Column A. Ente	r the result.			
Lin	e 12 - Complete as indicated.							

Form CT-1120RC **Research and Experimental Expenditures Credit**

(Rev. 12/05)

For Income Year

Beginning

2005, and Ending

Corporation Name

Purpose

Complete Form CT-1120RC, Research and Experimental Expenditures Credit, to claim the credit available under Conn. Gen. Stat. §12-217j equal to 20% (.20) of the incremental increase in research and experimental expenditures that are conducted in Connecticut. Attach it to Form CT-1120K, Business Tax Credit Summary.

Required Attachment

This form must be accompanied by a detailed schedule that identifies the location in Connecticut where the research and experimentation was conducted and the amounts spent directly on research and experimentation in the current income year and in the previous income year.

Definitions

Connecticut research and experimental expenditures are those that may be deducted under §174 of the Internal Revenue Code of 1986 and related regulations. Only amounts spent directly on such research and experimental expenditures will be allowed. Overhead and other expenses, including general and administrative expenses, which relate to a corporation's activities as a whole and not specifically to the research and experimental effort will not qualify.

Qualifying expenditures include, but are not limited to:

• Expenditures incurred in connection with the taxpayer's trade or business that represent research and development costs in the experimental or laboratory sense;

Connecticut Tax Registration Number

- All costs incurred in the development of an experimental or • pilot model, a plant process, a product, a formula, an invention, or similar property, and the improvement of already existing property of the type mentioned; and
- ٠ Costs of obtaining a patent, such as attorneys' fees expended in making and perfecting a patent application.

Credit Computation

The credit is equal to 20% (.20) of the amount spent by the corporation directly on Connecticut research and experimental expenditures that exceeds the amount spent by that corporation on those expenditures during the previous income year.

Additional Information

See Informational Publication 2004(20), Guide to Connecticut Business Tax Credits, or contact the Department of Revenue Services, Taxpayer Services Division at 1-800-382-9463 (in-state) or 860-297-5962 (from anywhere).

Complete this form in blue or black ink only.

PART I - Credit Computation								
1.	Amount of Connecticut research and experimental expenditures for the 2005 income year (Attach detailed schedule.)	1.						
2.	Amount of Connecticut research and experimental expenditures for the 2004 income year (Attach detailed schedule.)	2.						
3.	Balance (Subtract Line 2 from Line 1.) (If zero or less, the corporation is not eligible for this credit.)	3.						
4.	Tax Credit: Multiply Line 3 by 20% (.20). Enter here and on Form CT-1120K, Part I-D, Line 19, Column B.							

Exchange of Tax Credit

A taxpayer whose gross income does not exceed \$70 million and who cannot take the credit as a result of having no tax liability under the corporation business tax may elect to carry 100% of the credit forward or may be eligible to exchange the credit with the state for a credit refund equal to 65% of its value. See Conn. Gen. Stat. §12-217ee, as amended. See **Form CT-1120 XCH**, *Application for Exchange of Research and Development or Research and Experimental Expenditures Tax Credits by a Qualified Small Business*, for eligibility. Only tax credits earned in the current year and entitled to be claimed in the current year may be exchanged.

Application Procedure

Complete Form CT-1120 XCH and submit it with the original return (Form CT-1120, *Corporation Business Tax Return* or Form CT-1120CR, *Combined Corporation Business Tax Return*). Form CT-1120 XCH is available on the DRS Web site at www.ct.gov/DRS

Carryforward Schedule

For income years beginning on or after January 1, 1997, the 15-year carryforward is applicable to biotechnology (biotech) companies only. However, for income years beginning on or after January 1, 2000, the 15-year carryforward is applicable to all companies.

F	PART II - Computation	of Carryforwar	ď				
		A Total Credit Earned	B Credit Applied 1997 through 2004	C Carryforward to 2005 (Subtract Column B from Column A.)	D Credit Applied in 2005	E Credit Exchanged	F Carryforward to 2006 (See line instructions below.)
1.	1997 Form CT-1120RC , Line 4 (Biotech only)						
2.	1998 Form CT-1120RC , Line 4 (Biotech only)						
3.	1999 Form CT-1120RC , Line 4 (Biotech only)						
4.	2000 Form CT-1120RC , Line 4						
5.	2001 Form CT-1120RC , Line 4						
6.	2002 Form CT-1120RC , Line 4						
7.	2003 Form CT-1120RC , Line 4						
8.	2004 Form CT-1120RC, Line 4						
9.	2005 Form CT-1120RC , Line 4						
10	Total Research and Ex Column F.) Enter the tot					hrough 9,	

Computation of Carryforward Instructions:

Lines 1 through 9, Columns A through D - Enter the amount for each corresponding year.

Lines 4 through 8, Column E - Enter the actual amount of credit exchanged for each corresponding year.

Line 9, Column E - Enter the amount of credit to be exchanged for credit refund (From 2005 Form CT-1120 XCH, Part II, Line 1).

Lines 1 through 3, Column F - Subtract Lines 1 through 3, Column D from Lines 1 through 3, Column C. Enter the result on the appropriate lines.

Lines 4 through 8, Column F - Subtract Lines 4 through 8, Column D and Column E, from Lines 4 through 8, Column C. Enter the result on the appropriate lines.

Line 9, Column F - Subtract Line 9, Column D and Column E, from Line 9, Column A. Enter the result here.

Line 10 - Complete as indicated.

Form CT-1120 EDPC Electronic Data Processing Equipment



Property Tax Credit

		FOR INCOME YEAR		
	Beginning	Beginning 2005, and Ending		
Corporation Name		Connecticut Tax Registration Number		

Purpose

Complete Form CT-1120 EDPC, *Electronic Data Processing Equipment Property Tax Credit*, to claim the credit available under Conn. Gen. Stat. §12-217t, for personal property taxes paid on electronic data processing equipment to a Connecticut municipality during the income year. Attach it to Form CT-1120K, *Business Tax Credit Summary*; Form CT-990T, *Unrelated Business Income Tax Return*; Form CT-207F, *Insurance Premiums Tax Return Domestic Companies*; or Form CT-207F, *Insurance Premiums Tax Return Nonresident and Foreign Companies*, whichever is applicable.

Definition

Electronic data processing equipment means computers, printers, peripheral computer equipment, bundled software, and any computer-based equipment acting as a computer as defined in I.R.C. §168, and any other equipment reported as Code 20 on the Personal Property Declaration, as prescribed by the Secretary of the Office of Policy and Management pursuant to Conn. Gen. Stat. §12-27.

In the case of leased electronic data processing equipment, the lessee, not the lessor, is entitled to claim the credit allowed by Conn. Gen. Stat. §12-217t, if the lease by its terms or by operation imposes

on the lessee the cost of the personal property taxes on the equipment. However, the lessor and lessee may elect, in writing, that the lessor may claim the credit. The lessor must attach the written election to the tax return.

Credit Computation

The electronic data processing property tax credit is allowed only after the application of all other tax credits. The allowable credit is applied first against the corporation business tax and then may be applied against the taxes administered under Chapters 207, 208a, 209, 210, 211, or 212 of the Connecticut General Statutes. Any remaining credit balance that exceeds the credit applied may be carried forward to five succeeding income years.

Additional Information

See Informational Publication 2004(20), *Guide to Connecticut Business Tax Credits*, or contact the Department of Revenue Services, Taxpayer Services Division at 1-800-382-9463 (in-state) or 860-297-5962 (from anywhere).

Complete this form in blue or black ink only.

PART I – Allowable Electronic Data Processing Equipment Property Tax Credit Enter the amount of personal property taxes paid or incurred on electronic data processing equipment in

Enter the amount of personal property taxes paid or incurred on electronic data processing equipment in **2005** from the October 1, 2004 grand list. Enter here and on **Form CT-1120K**, Part I-E, Line 30, Column B.

PART II – Computation	of Carryfo	orward - Credit may	be carried forward to	o the five succeeding	income years.	
		Α	В	С	D	E
		Total Credit Earned	Credit Applied 2000 through 2004	Carryforward to 2005 (Subtract Column B from Column A.)	Credit Applied to 2005	Carryforward to 2006 (See instructions below.)
1. 2000 Form CT-1120 E Part I.	DPC,					
2. 2001 Form CT-1120 E Part I.	DPC,					
3. 2002 Form CT-1120 E Part I.	DPC,					
4. 2003 Form CT-1120 E Part I.	DPC,					
5. 2004 Form CT-1120 E Part I.	DPC,					
6. 2005 Form CT-1120 E Part I, above.	DPC,					
7. Total Electronic Data (Add Lines 1 through 6 Computation of Amoun	, Column D.) Form CT-990T file				
8. Total Electronic Data (Add Lines 2 through 6,						
Computation of Carryfo	orward Inst	ructions				
Lines 1 through 6, Colum Lines 2 through 5, Colum Line 6, Column E - Subtra Lines 7 and 8 - Complete	in E - Subtra ict Column E	act Column D from Col from Column A, and	lumn C, and enter the	result on the appropriate	e lines.	

Form CT-1120GC Research and Development Credit for Grants to Institutions of Higher Education

 For Income Year

 Beginning
 2005, and Ending

Corporation Name

Purpose

Complete Form CT-1120GC, Research and Development Credit for Grants to Institutions of Higher Education, to claim the credit available under Conn. Gen. Stat. §12-217I based on the incremental increase in the amount a corporation spends in Connecticut for any grant or combination of grants to any institution of higher education in Connecticut. Attach it to Form CT-1120K, Business Tax Credit Summary.

Credit Computation

The credit equals **25%** (.25) of the amount by which qualifying grants made in the current income year exceed the average qualifying grants made during the three preceding income years.

If this credit is claimed, the taxpayer shall reduce the amount of research and development expenses that otherwise may be taken into account in computing the allowable credit under Conn. Gen. Stat. §12-217n. See Conn. Gen. Stat. §12-217n(h).

Required Attachment

This form must be accompanied by a detailed schedule that identifies the name and location of the institution of higher education, the date and amount of funds expended for the research and development grant, and a description of the grant.

Definitions

• A *grant*, for the purposes of this credit, is the donation of funds to any institution of higher education in Connecticut for the purposes of research and development related to advancements in technology.

Connecticut Tax Registration Number

- Research and development related to advancements in technology means development of new products, development of new uses for existing products, or development or improvement of methods for producing products. Research and development does not include testing or inspection for quality control purposes, efficiency surveys, management studies, consumer surveys or other market research, advertising or promotional activities, or research in connection with literary, historical, or similar projects.
- An *institution of higher education* means an educational institution in Connecticut that grants degrees beyond the high school level and is described in, and is exempt from, taxation under I.R.C. §501(c)(3), or exempt from taxation as a governmental unit.

Additional Information

See **Informational Publication 2004(20)**, *Guide to Connecticut Business Tax Credits*, or contact the Department of Revenue Services, Taxpayer Services Division at 1-800-382-9463 (in-state) or 860-297-5962 (from anywhere).

С	Credit Computation					
1.	Amount of research and development grants to institutions of higher education in Connecticut for the 2002 income year (Attach detailed schedule.)	1.				
2.	Amount of research and development grants to institutions of higher education in Connecticut for the 2003 income year (Attach detailed schedule.)	2.				
3.	Amount of research and development grants to institutions of higher education in Connecticut for the 2004 income year (Attach detailed schedule.)	3.				
4.	Add Lines 1, 2, and 3.	4.				
5.	Divide Line 4 by three (3). This is the average annual amount of grants during the three immediately preceding income years.	5.				
6.	Amount of research and development grants to institutions of higher education in Connecticut for the 2005 income year (Attach detailed schedule.)	6.				
7.	Balance (Subtract Line 5 from Line 6.) (If zero or less, the corporation is not eligible for this credit.)	7.				
8.	TAX CREDIT: Multiply Line 7 by 25% (.25). Enter here and on Form CT-1120K, Part I-C, Line 9, Column A.	8.				

Form CT-1120 MEC Machinery and Equipment Expenditures Credit

For Income Year

Beginning

2005, and Ending

Corporation Name

Purpose

Complete Form CT-1120 MEC, Machinery and Equipment Expenditures Credit, to claim the credit available under Conn. Gen. Stat. §12-2170 for the incremental increase in the amount spent by a corporation on machinery and equipment. Attach it to Form CT-1120K, Business Tax Credit Summary.

Definitions

- **Qualifying expenditures** are any expenditures that fall within the definition of machinery and equipment acquired for and installed in a facility in Connecticut.
- *Machinery* is the basic machine itself, including all of its component parts such as belts, pulleys, shafts, moving parts, operating structures, replacement and repair parts, whether purchased separately or in conjunction with a complete machine and regardless of whether the machine or component parts are assembled by the taxpayer or another related party; and all equipment or devices used or required to control, regulate, or operate the machinery, including, without limitation, computers and data processing equipment. Furniture and fixtures, automobiles, or other property used for transportation are not machinery.
- **Equipment** is a device separate from machinery but essential to the business. Repair and replacement parts for equipment also qualify for the credit under the same terms as provided for parts purchased for machinery. Furniture and fixtures, automobiles, construction equipment, or other property used for transportation are not equipment.

 Facility means any plant, building, or other real property improvement used by the corporation in its trade or business.

Connecticut Tax Registration Number

 A *full-time, permanent employee* is an employee whose wages, salaries or other compensation is paid in Connecticut and whose employment requires an average of 35 hours or more of service each week for at least eight consecutive weeks.

Machinery and Equipment Expenditures Credit Percentages

In the case of a corporation that has not more than 250 full-time permanent employees in Connecticut, the credit is equal to 10% (.10) of the amount spent on machinery and equipment acquired for and installed in a facility in Connecticut that exceeds the amount spent by the corporation during the preceding income year for such expenditures.

In the case of a corporation that has between 251 and 800 full-time permanent employees in Connecticut, the credit is equal to 5% (.05) of the amount spent by the corporation on machinery and equipment acquired for and installed in a facility in Connecticut that exceeds the amount spent by the corporation during the preceding income year for such expenditures.

Additional Information

See **Informational Publication 2004(20)**, *Guide to Connecticut Business Tax Credits*, or contact the Department of Revenue Services, Taxpayer Services Division at 1-800-382-9463 (in-state) or 860-297-5962 (from anywhere).

Cr	edit Computation		
1.	Amount of Connecticut machinery and equipment expenditures incurred during the 2005 income year (Attach schedule.)	1.	
2.	Amount of any Connecticut expenditures incurred during the prior income year that fall within the definition of machinery and equipment (Attach schedule.)	2.	
3.	Balance (Subtract Line 2 from Line 1. If zero or less, the corporation is not eligible for this credit.)	3.	
4.	Enter the number of full-time permanent employees for 2005. 4.		
4a.	If Line 4 is 250 or fewer, enter 10% (.10) on Line 5.		
4b.	If Line 4 is at least 251, but not more than 800, enter 5% (.05) on Line 5.		
5.	Enter the applicable percentage (5% or 10%) from Line 4a or Line 4b.	5.	
6.	Tax credit (Multiply Line 3 by Line 5.) Enter here and on Form CT-1120K, Part I-C, Line 10, Column A.	6.	

·

Form CT-1120 HIC Hiring Incentive Tax Credit

FOR INCOME YEAR

Beginning

2005, and Ending

Connecticut Tax Registration Number

Corporation Name

Purpose

Complete Form CT-1120 HIC, *Hiring Incentive Tax Credit*, to claim the credit available under Conn. Gen. Stat. §12-217y for hiring a **qualifying employee**. Attach it to Form CT-1120K, *Business Tax Credit Summary*.

Definitions

A *qualifying employee* is any employee who, upon the initial hiring of such employee, is employed not less than 30 hours per week for a full calendar month by the same business firm and who, at the time of being hired, is and has been receiving benefits from the temporary family assistance program for more than nine consecutive months immediately preceding the date of employment. (Conn. Agencies Regs. §12-217y-1(9)). Include the number of hours per week an employee participates in a job

training program approved by the Commissioner of the Connecticut Department of Labor (CTDOL), in calculating the number of hours the employee works.

Credit Computation

Multiply the number of full calendar months worked by **qualifying employees** during the income year by \$125 to determine the amount of credit.

Additional Information

Contact CTDOL, Program Support Unit, 200 Folly Brook Boulevard, Wethersfield CT 06109-1114, 860-263-6030, or see **Informational Publication 2004(20)**, *Guide to Connecticut Business Tax Credits.*

P/	PART I - Credit Computation (If additional lines are needed, attach a worksheet.)							
	A Qualifying Employee Name	B Employee Social Security Number	C Date of Hire	D Number of Full Calendar Months Employed	E Column D Multiplied by \$125			
1.								
2.								
3.								
4.								
5.								
6.								
7.								
8.								
9.								
10.								
11.	Tax Credit: Add Lines 1 through 10, Colu	umn E. Enter here and on For	m CT-1120K, Part I-D,	Line 17, Column B.				



F	PART II - Computation	of Carryforward	- Credit may be ca	arried forward to five s	ucceeding income	years
		Α	В	C	D	E
		Total Credit Earned	Credit Applied 1999 through 2003	Carryforward to 2004 (Subtract Column B from Column A)	Credit Applied to 2004	Carryforward to 2005 (See instructions below)
1.	1999 Form CT-1120 OC, Line 11					
2.	2000 Form CT-1120 OC, Line 11					
3.	2001 Form CT-1120 OC, Line 11					
4.	2002 Form CT-1120 HIC, Line 11				.	
5.	2003 Form CT-1120 HIC, Line 11					
6.	2004 Form CT-1120 HIC, Line 11					
7.	Total Hiring Incentive Ta Enter total here and on Fo				mn E.	

Computation of Carryforward Instructions:

Lines 1 through 6, Columns A through D - Complete as indicated.

Lines 2 through 5, Column E - Subtract Lines 2 through 5, Column D from Lines 2 through 5, Column C. Enter the result on the appropriate lines.

Line 6, Column E - Subtract Column D from Column A. Enter the result here.

Line 7- Complete as indicated.

FOR INCOME YEAR

Beginning

2005, and Ending

ведіппінд

Connecticut Tax Registration Number

Purpose

Corporation Name

Complete Form CT-1120 FCIC, *Fixed Capital Investment Credit*, to claim the credit allowed under Conn. Gen. Stat. §12-217w. Attach it to Form CT-1120K, *Business Tax Credit Summary*.

Required Attachment

This form must be accompanied by a detailed schedule that identifies the fixed capital acquired; date of acquisition; cost of the fixed capital; location where the fixed capital is used in Connecticut; and from whom the fixed capital was acquired.

Expenditures claimed for this credit cannot be claimed in connection with any other corporation business tax credit.

Definitions

Fixed capital is defined as tangible personal property that:

- Has a class life of more than four years, as described under I.R.C. §168(e);
- Is purchased from a person other than a related person;
- Is not acquired to be leased, and is not leased, to another person during the 12 months following its acquisition; and
- Will be held and used in Connecticut by a corporation in the ordinary course of the corporation's trade or business in Connecticut for not less than five full years following its acquisition.

Fixed capital **does not** include inventory, land, buildings or structures, or **mobile transportation property**.

Mobile transportation property is considered to be any transport equipment designed to move or convey people or property from one place to another, including, but not limited to: trucks; buses; forklifts; snowplows; or certain construction equipment such as backhoes, bulldozers, cement mixers, and loaders.

Recapture Provision

- If the fixed capital on account of which a corporation claimed the credit is not held and used in Connecticut in the ordinary course of the corporation's trade or business in Connecticut for three full years following its acquisition, the corporation will be required to recapture 100% of the amount of the credit allowed on its corporation business tax return required to be filed for the income year immediately succeeding the income year during which the three-year period expires.
- If the fixed capital on account of which a corporation claimed the credit is not held and used in Connecticut in the ordinary course of the corporation's trade or business in Connecticut for five full years following its acquisition, the corporation will be required to recapture 50% (.50) of the amount of the credit allowed on its corporation business tax return required to be filed for the income year immediately succeeding the income year during which the five-year period expires.
- The recapture provisions do not apply if the property that is the subject of the tax credit is replaced.

Additional Information

See **Informational Publication 2004(20)**, *Guide to Connecticut Business Tax Credits*, or contact the Department of Revenue Services, Taxpayer Services Division at 1-800-382-9463 (in-state) or 860-297-5962 (from anywhere).

P	ART I - Credit Computation		
1.	Fixed capital investment expenditures made during the income year (Attach detailed schedule.)	1.	
2.	Enter fixed capital expenditures from Line 1 that were applied against any other corporation business tax credit.	2.	
3.	Subtract Line 2 from Line 1 and enter the result here.	3.	
4.	Tax Credit : Multiply Line 3 by 5% (.05). Enter here and on Form CT-1120K , Part I-D, Line 21, Column B.	4.	

P	PART II - Computation of Carryforward - Credit may be carried forward to five succeeding income years.								
		A Total Credit Earned	B Credit Applied 2000 through 2004	C Carryforward to 2005 (Subtract Column B from Column A.)	D Credit Applied to 2005	E Carryforward to 2006 (See instructions below.)			
1.	2000 Form CT-1120 FCIC , Line 4								
2.	2001 Form CT-1120 FCIC , Part I, Line 4								
3.	2002 Form CT-1120 FCIC , Part I, Line 4								
4.	2003 Form CT-1120 FCIC, Part I, Line 4								
5.	2004 Form CT-1120 FCIC, Part I, Line 4								
6.	2005 Form CT-1120 FCIC, Part I, Line 4								
7.	Total Fixed Capital Investor total here and on Form CT-			d Lines 2 through 6, Co	lumn E.) Enter				

Computation of Carryforward Instructions:

Lines 1 through 6, Columns A through D - Complete as indicated.

Lines 2 through 5, Column E - Subtract Lines 2 through 5, Column D from Lines 2 through 5, Column C. Enter the result on the appropriate lines.

Line 6, Column E - Subtract Line 6, Column D from Line 6, Column A. Enter the result.

Line 7 - Complete as indicated.

P	PART III - Computation of Recapture					
1.	Enter the amount of fixed capital investment credit from income year 1999 and 2000 required to be recaptured. (Attach detailed schedule.)	1.				
2.	Multiply Line 1 by 50% (.50).	2.				
З.	Enter the amount of fixed capital investment credit from income year 2001 required to be recaptured. (Attach detailed scheduled.)	3.				
4.	Enter the amount of fixed capital investment credit from income years 2002 through 2004 to be recaptured. (Attach detailed schedule.)	4.				
5.	Total Recapture Amount (Add Lines 2 through 4.) Enter total here and on Form CT-1120 , <i>Schedule C</i> , Line 1c.	5.				

Computation of Recapture Instructions:

The corporation is required to recapture 100% of the credit allowed if the fixed capital, for which the credit was claimed or its replacement, is not held and used in Connecticut in the ordinary course of the corporation's trade or business in Connecticut for three full years following its acquisition.

The corporation is required to recapture 50% of the credit allowed if the fixed capital, for which the credit was claimed or its replacement, is not held and used in Connecticut in the ordinary course of the corporation's trade or business in Connecticut for five full years following its acquisition.

Recapture is required in the income year following the income year during which such three-year or five-year period expires. Fixed capital investment credits claimed in income year 2000 are therefore subject to the 50% recapture in income year 2006. Corporations electing to recapture these credits earlier than required may enter these amounts on Line 1.

Fixed capital investment credits claimed in income year 2001 are subject to full recapture in income year 2005.

Fixed capital investment credits taken in subsequent income years are not required to be recaptured in income year 2005. Corporations electing to recapture these credits earlier than required may enter these amounts on Line 4.

Form CT-1120 HCIC Human Capital Investment Credit

FOR INCOME YEAR

Beginning

2005, and Ending

Corporation Name

Purpose

Complete **Form CT-1120 HCIC**, *Human Capital Investment Credit*, to claim the credit available under Conn. Gen. Stat. §12-217x. Attach it to **Form CT-1120K**, *Business Tax Credit Summary*.

Required Attachments

This form must be accompanied by a detailed schedule that identifies the dates, locations, and descriptions of the training programs, and the expenditures for each program. All other requested schedules must also be attached.

Definitions

Human Capital Investment means the amount paid or incurred by a corporation on: In-state job training of persons employed in Connecticut; Work education programs in Connecticut including but not limited to programs in public high schools and work education-diversified occupation programs; In-state training and education of persons employed in Connecticut provided by institutions of higher learning in Connecticut; Donations or capital contributions to institutions of higher learning in Connecticut for technical improvements, including physical plant improvements; planning, site preparation, construction, renovation, or acquisition of facilities in Connecticut for the purpose of establishing a day care facility in Connecticut; child care subsidies paid to employees employed in Connecticut; and contributions made to the Individual Development Account Reserve Fund as defined in Conn. Gen. Stat. §31-51ww.

Connecticut Tax Registration Number

- Training is the instruction, maintenance, or improvement of the skills required by the employer for the proper performance of the employee's duties that are conducted in Connecticut.
- Work education programs include, but are not limited, to programs in public high schools and work educationdiversified occupation programs.
- *Expenditures* are those amounts paid or incurred for the income year.

Additional Information

See **Informational Publicaton 2004(20)**, *Guide to Connecticut Business Tax Credits*, or contact the Department of Revenue Services, Taxpayer Services Division at 1-800-382-9463 (in-state) or 860-297-5962 (from anywhere).

Expenditures claimed for this credit cannot be claimed in connection with any other corporation business tax credit.

P/	ART I - Credit Computation		
1.	Expenditures for in-state job training of employees employed in Connecticut. (Attach detailed schedule.)	1.	
2.	Expenditures for work education programs in Connecticut. (Attach detailed schedule.)	2.	
3.	Expenditures for in-state training and education of persons employed in Connecticut provided by institutions of higher learning in Connecticut. (Attach detailed schedule.)	3.	
4a.	Donations or capital contributions to institutions of higher learning in Connecticut. (Attach a schedule listing the names of the institutions and the amounts of donations.)4a.		
4b.	Enter the amount from Form CT-1120GC, Tax Credit for Research and Development Grants to Institutions of Higher Education, Line 7.4b.		
4.	Subtract Line 4b from Line 4a and enter the result here.	4.	
5.	Expenditures for planning, site preparation, construction, renovation, or acquisition of facilities in Connecticut for the purpose of establishing a day care facility in Connecticut. (Complete Part II.)	5.	
6.	Expenditures for child care subsidies paid to employees employed in Connecticut. (Attach a schedule listing the name, address, and Social Security Number of each employee who received a subsidy, the amount of the subsidy, and the name, address, and Taxpayer Identification Number of the child care provider.)	6.	
7.	Contributions made to the Individual Development Account Reserve Fund. (Attach detailed schedule.)	7.	
8.	Total Human Capital Investment Expenditures. (Add Lines 1 through 7.)	8.	
9.	TAX CREDIT: Multiply Line 8 by 5% (.05). Enter here and on Form CT-1120K, Part I-D, Line 22, Column B.	9.	

PA	PART II - Capital Expenditures for Child Day Care Facilities				
1.	Land acquisition	1.			
2.	Site development	2.			
3.	Acquisition of building	3.			
4.	Planning	4.			
5.	Construction	5.			
6.	Construction supervision	6.			
7.	Building renovations	7.			
8.	Equipment	8.			
9.	Other (specify)	9.			
10.	Total (Add Lines 1 through 9. Enter here and on Part I, Line 5.)	10.			

PART III - Computation of Carryforward - Credit may be carried forward to five succeeding income years. Ε С В D Α Credit Applied to 2005 Total Credit Earned Credit Applied Carryforward to 2005 Carryforward to 2006 2000 through 2004 (Subtract Column B (See instructions below.) from Column A.) 1. 2000 Form CT-1120 HCIC, Part I, Line 8 2. 2001 Form CT-1120 HCIC, Part I, Line 9 2002 Form CT-1120 HCIC, 3. Part I, Line 9 4. 2003 Form CT-1120 HCIC, Part I, Line 9 5. 2004 Form CT-1120 HCIC, Part I, Line 9 6. 2005 Form CT-1120 HCIC, Part I, Line 9 7. Total Human Capital Investment Credit Carryforward to 2006 (Add Lines 2 through 6, Column E.) Enter here and on Form CT-1120K, Part I-D, Line 22, Column E. **Computation of Carryforward Instructions**

Lines 1 through 6, Columns A through D - Complete as indicated.

Lines 2 through 5, Column E - Subtract Lines 2 through 5, Column D, from Lines 2 through 5, Column C. Enter the result on the appropriate lines.

Line 6, Column E - Subtract Line 6, Column D, from Line 6, Column A. Enter the result.

Line 7 - Complete as indicated.

Form CT-1120 DEWC

Tax Credit for Displaced Workers

Hired by Electric Suppliers

Beginning

For Income Year

2005, and Ending

Connecticut Tax Registration Number

Corporation Name

Purpose

Complete Form CT-1120 DEWC, *Tax Credit for Displaced Workers Hired by Electric Suppliers,* to claim a credit available to **electric suppliers** that hire a **displaced worker** for a minimum period of six months of full-time employment. Attach it to Form CT-1120K, *Business Tax Credit Summary.*

Credit Computation

The credit amount available to each electric supplier equals \$1,500 for each displaced worker and is only allowed in the income year in which the displaced worker first completes six full months of full-time employment (Conn. Gen. Stat. §12-217bb).

NOTE:	Electric suppliers can only claim credits once for
	each displaced worker that is hired.

Required Attachment

This form must be accompanied by a detailed schedule identifying employee name, job title and description, name and address of previous employer, and date of hire.

Definitions

- **Displaced Worker** means any Connecticut employee, other than an officer or a director, of an electric company, as defined in Conn. Gen. Stat. §16-1, or a generation entity or affiliate, who has been terminated as a direct result of the restructuring of the electric industry.
- *Electric Supplier* means a facility that provides electric generation services, as defined in Conn. Gen. Stat. §16-1.

Additional Information

See **Informational Publication 2004(20)**, *Guide to Connecticut Business Tax Credits*, or contact the Department of Revenue Services, Taxpayer Services Division at 1-800-382-9463 (in-state) or 860-297-5962 (from anywhere).

Cr	Credit Computation					
1.	Total number of displaced workers hired that have completed at least six months of full-time employment (Attach detailed schedule.)	1.				
2.	Amount of credit available per displaced worker	2.	\$1,500.00			
3.	TOTAL TAX CREDIT (Multiply Line 1 by Line 2.) Enter the result here and on Form CT-1120K , Part I-C, Line 12, Column A.	3.	.00			

Form CT-CDC

Computer Donation Credit Application

Purpose

Complete **Form CT-CDC**, *Computer Donation Credit Application*, to apply for the Computer Donation Credit available under Conn. Gen. Stat. §10-228b.

Credit Information

A business tax credit is available to be applied against any tax due under the provisions of Chapters 207, 208, 209, 210, 211, or 212 of the Connecticut General Statutes for the donation of new or used computers, not more than two years old at the time of donation, to a local or regional board of education or a public school.

The amount of the credit shall not exceed 50% (.50) of the fair market value of the new or used computers at the time of donation. The amount of the credit granted to any business firm cannot exceed \$75,000 annually.

The total amount of tax credit allowed to all business firms is limited to \$1 million in any one fiscal year. DRS will provide written approval or disapproval of the credit within 30 days of receipt of this application. A copy of the approval letter **must** be attached to the business firm's tax return in order to claim the credit.

A completed **Form CT-CDC** must be submitted to the Department of Revenue Services (DRS), 25 Sigourney Street, Hartford CT 06106, Attention: Research Unit. A faxed **Form CT-CDC** will **not** be accepted.

Required Attachments

To qualify for the credit, the following must be attached to this form:

- Documentation of the fair market value of the donated equipment;
- A copy of the written agreement between the business firm and the board of education or public school accepting the computers, acknowledging that the computers are in good working condition, and requiring the business firm to install, set up, and provide training to the school staff on such equipment; **and**
- A detailed schedule that includes **all** of the following information: the date of the donation; the age of all equipment donated; the quantity of equipment donated; and the original cost of the equipment donated.

Additional Information

See Informational Publication 2004(20), *Guide to Connecticut Business Tax Credits*, or contact DRS Taxpayer Services Division at 1-800-382-9463 (in-state) or 860-297-5962 (from anywhere).

PART I Business Firm Info	ormation				
Name of Business Firm Telephone Number					
		()			
Address					
Federal Employer ID Number		Connecticut Tax Registration Number			
Name and Title of Contact Person					
Name and Title of Authorized Busines	ss Firm Representative	Signature of Authorized Business Firm Representative			
PART II Recipient Informa	tion	•			
Name of Board of Education or Public	School	Telephone Number			
		()			
Address					
Name and Title of Contact Person					

PART III	Equipment Information	
Brief Descri	ption of Equipment	
		Original Equipment Cost
		Fair Market Value
PART IV	Training Information	
Brief Descr	iption of Training to be Provided to School Staff (Include dates)	

Form CT-1120 XCH

Application for Exchange of Research and Development or Research and Experimental Expenditures Tax Credits by a Qualified Small Business

	For	Income Year
	Beginning	Ending
	2005	
Company Name		Connecticut Tax Registration Number

Purpose

Complete this form in order to exchange with the State of Connecticut any tax credit under Conn. Gen. Stat. §§12-217j or 12-217n for a credit refund equal to 65% (.65) of the value of the credit. A taxpayer may receive not more than \$1.5 million in any one income year. *See Conn. Gen. Stat.* §12-217ee.

This form must be attached to Form CT-1120, Corporation Business Tax Return, or Form CT-1120CR, Combined Corporation Business Tax Return, on or before the due date or, if applicable, the extended due date of such year's return. No application for refund of the tax credit may be made after the due date or extended due date of such return.

Eligibility

In order to be eligible for a credit refund, a taxpayer must have no corporation business tax liability. For purposes of this tax credit refund, payment of a capital base tax under Conn. Gen. Stat. §12-219 in a year that the taxpayer reports no net income as defined in Conn. Gen. Stat. §12-213, or payment of the \$250 minimum tax under Conn. Gen. Stat. §\$12-219 or 12-223C, shall not be considered a liability.

Check the appropriate box on Form CT-1120 or Form CT-1120CR and attach this form and Form CT-1120RC, *Research and Experimental Expenditures Credit*, or Form CT-1120 RDC, *Research and Development Credit*, to the original return for the above income year. This form must be completed in its entirety. All supporting documentation must be attached or this form will be considered incomplete and returned to the applicant.

Definitions

Qualified Small Business means a company that has gross income for the previous income year that does not exceed \$70 million and has not met this test through transactions with a related person. *Conn. Gen. Stat. §12-217ee(d).*

Gross Income means gross income as defined by the Internal Revenue Code including any interest or exempt interest dividends, but not including dividends received by a domestic United States corporation from a foreign corporation on account of foreign taxes deemed paid when the domestic corporation elects the foreign tax credit or dividends received directly or indirectly from a passive investment company. *Conn. Gen. Stat.* §12-213(a)(9)(A)-(C).

Related Person means a corporation, partnership, association, or trust controlled by such corporation; an individual, corporation, partnership, association, or trust that is in control of such corporation; a corporation, partnership, association, or trust controlled by an individual, corporation, partnership, association, or trust that is in control of such corporation; or a member of the same controlled group as such corporation. *Conn. Gen. Stat. §12-217w.*

Additional Information

Contact the Department of Revenue Services, Taxpayer Services Division at 1-800-382-9463 (in-state) or 860-297-5962 (from anywhere).

PAI	RT I - Eligibility Criteria						
1.	Does the company report no net income but pay the minimum tax or the minimum tax on capital on Form CT-1120, <i>Schedule C</i> , Line 1a? If Yes , the company may be eligible to obtain a tax credit refund.	🗖 Yes	🗖 No				
2.	Did the company engage in transactions with related persons during the 2005 income year? If Yes , identify the related persons, their gross incomes, their relationship to the company, and provide an organizational chart of related persons in which the company is a member. Also attach a separate schedule describing each of the company's transactions with these related persons during the 2005 income year, the gross income of the company derived from each of these transactions, and the dates of these transactions.	🗖 Yes	🗖 No				
3.	Enter the total gross income of the company for the previous income year from all sources, including the total gross income of the company derived from transactions with related persons, as noted above. Note: The gross income of the company should be annualized if this application is for a short period. If the total gross income of the company for the previous income year exceeds \$70 million, the company is not eligible for an exchange of tax credits. Do not check the box on Form CT-1120 or Form CT-1120CR.	\$.00				
4.	Does the company or its combined group, on the date of this application, have any taxes due and unpaid to the State of Connecticut including interest, penalties, fees, and other related charges? If Yes , attach a schedule that describes the nature and amounts of any unpaid taxes.	TYes	🗖 No				

PA	RT II - Computation of Exchange Amount				
1a.	Enter the amount of 2005 Research and Experimental Expenditures Credit (From 2005 Form CT-1120RC, Part I, Line 4).	1a.			
1b.	Enter the amount of 2005 Research and Experimental Expenditures Credit applied (From 2005 Form CT-1120RC, Part II, Line 9, Column D).	1b.			
1.	Enter the amount of 2005 Research and Experimental Expenditures (Subtract Line 1b from Line 1a.)			1.	
2a.	Enter the amount of 2005 Research and Development Credit (From 2005 Form CT-1120 RDC, Part II, greater of Line 2 or Line 7).	2a.			
2b.	Enter the amount of 2005 Research and Development Credit applied (From 2005 Form CT-1120 RDC, Part III, Line 11, Column D).	2b.			
2.	Enter the amount of 2005 Research and Development Credit availal (Subtract Line 2b from Line 2a.)			2.	
3.	Add Line 1 and Line 2			3.	
4.	TOTAL CREDIT REFUND REQUESTED (Multiply amount on Line 3 b Maximum credit refund is \$1.5 million. Do not exceed \$1.5 million	y 65 1.)	% (.65).	4.	

PART III - Required Attachments

In addition to Form CT-1120RC or Form CT-1120 RDC (both if applicable), attach detailed schedules supporting the claimed research expenditures. The detailed schedules must include:

- 1. A full and complete description of the nature of the research projects conducted by the company during the income year and the location(s) where such research is conducted;
- A full and complete description of the methods used to obtain: (a) the amount spent directly on research and experimental expenditures conducted in Connecticut, in accordance with Conn. Gen. Stat. §12-217j; and (b) the total expenditures and payments for research and experimentation, and basic research conducted in Connecticut, in accordance with Conn. Gen. Stat. §12-217n;
- 3. A detailed description of each source of information used to compute the credit, including the methods and calculations of expense allocation, if any; **and**
- 4. The job title and detailed job description of each employee whose wages are included in the research expenditures.

Contact Person

Name	Telephone Number
	()
Title	
Address (number and street)	PO Box
City or Town Sta	e ZIP Code
City or Town Sta	ZIP Code

Form CT-1120 HPC **Housing Program Contribution Credit**

Beginning

2005, and Ending

FOR INCOME YEAR

Corporation Name

Connecticut Tax Registration Number

Purpose

Complete Form CT-1120 HPC, Housing Program Contribution Credit, to claim the credit allowed under Conn. Gen. Stat §8-395. Attach it to Form CT-1120K, Business Tax Credit Summary.

Credit Computation

Enter the amount of tax credit, as indicated on the credit voucher, in Part I. The allowable credit may be applied against the taxes administered under Chapters 207, 208, 209, 210, 211, or 212 of the Connecticut General Statutes. Any remaining credit balance that exceeds the credit applied may be carried forward or back to five succeeding or preceding income years.

Additional Information

Contact CHFA Tax Credit Unit, 999 West Street, Rocky Hill CT 06067-4005, at 860-721-9501 Ext. 377; see Informational Publication 2004(20), Guide to Connecticut Business Tax Credits; or contact the Department of Revenue Services, Taxpayer Services Division at 1-800-382-9463 (in-state) or 860-297-5962 (from anywhere).

Complete this form in blue or black ink only.

Enter the amount of tax credit as listed on the voucher issued by CHFA for contributions made in the 2005 income	
year. Enter here and on Form CT-1120K, Part I-B, Line 3, Column A.	

PART II - Computation of Carryforward Credit may be carried forward or back to the five succeeding or preceding income years.									
	A B C D E Total Credit Earned Credit Applied 2000 through 2004 Credit Carried Back to Prior Income Years D E								
1.	2000 Housing Program Contribution Credit								
2.	2001 Housing Program Contribution Credit								
3.	2002 Housing Program Contribution Credit								
4.	4. 2003 Housing Program Contribution Credit								
5.	5. 2004 Housing Program Contribution Credit								
6.	6. 2005 Housing Program Contribution Credit								
7.	7. Total Housing Program Contribution Credit Carryforward Applied to 2005 (Add Lines 1 through 5, Column D.) Enter here and on Form CT-1120K, Part I-D, Line 15, Column A and Column C.								
8.	8. Total Housing Program Contribution Credit Carryforward to 2006 (Add Lines 2 through 6, Column E.) Enter here and on Form CT-1120K, Part I-D, Line 15, Column E.								
Computation of Carryforward and Carryback Instructions									
	nes 1 through 6, Columns A	• .							
	nes 2 through 5, Column E - S propriate lines.	Subtract Lines 2 throug	h 5, Columns B, C, an	d D, from Lines 2 throug	h 5, Column A. En	iter the result on the			
	ne 6, Column C - Any availabl Diumn A and Column D.	e credit first must be a	pplied against the 200	5 income year liability.	Do not exceed the	e difference between			
	ne 6, Column E - Enter any 200		ng after credits are app	lied to the 2005 income	year and any cred	lit carrybacks are claimed.			
1.2.	a Zandlina O. Camplete es	indiantad							

Line 7 and Line 8 - Complete as indicated.

Form CT-1120 EAH **Employer-Assisted Housing Credit**

FOR INCOME YEAR

Beginning

2005, and Ending

Corporation Name	Connecticut Tax Registration Number

Purpose

Complete Form CT-1120 EAH, Employer-Assisted Housing Credit, to claim the credit allowed under Conn. Gen. Stat. §12-217p. Attach it to Form CT-1120K, Business Tax Credit Summary.

Credit Computation

Business firms receive tax credits equal to the amount contributed into a revolving loan fund.

The allowable credit may be applied against the taxes administered under Chapters 207, 208, 209, 210, 211, or 212 of the Connecticut General Statutes. Any remaining credit balance that exceeds the credit applied may be carried forward or back for five succeeding or preceding income years.

Recapture Provisions

Any business firm that does not loan at least 60% (.60) of the fund's capital within three years after the date the revolving loan fund is established will be required to recapture some or all of the previous tax credits claimed. CHFA notifies the business firm and the Department of Revenue Services (DRS) that recapture is required, and the business firm must recapture the tax credit on the first tax return required to be filed on or after the date of the CHFA notice.

Additional Information

Contact CHFA Tax Credit Unit, 999 West Street, Rocky Hill CT 06067-4005, at 860-571-4232; see Informational Publication 2004(20), Guide to Connecticut Business Tax Credits; or contact DRS, Taxpayer Services Division at 1-800-382-9463 (in-state) or 860-297-5962 (from anywhere).

Complete this form in blue or black ink only.

PART I – Credit Computation

Enter the amount of tax credit earned for contributions made to a revolving loan fund in the 2005 income year. Enter here and on Form CT-1120K, Part I-B, Line 4, Column A.

PART II - Computation of Carryforward and Carryback

Cr	edit may be carried forward	d or back for five suc	cceeding or precedir	ng income years.			
		A Total Credit Earned	B Credit Applied 2000 through 2004	C Credit Carried Back to Prior Income Years	D Credit Applied to 2005	E Carryforward to 2006 (See instructions below.)	
1.	2000 Employer-Assisted Housing Credit						
2.	2001 Employer-Assisted Housing Credit						
3.	2002 Employer-Assisted Housing Credit						
4.	2003 Employer-Assisted Housing Credit						
5.	2004 Employer-Assisted Housing Credit						
6.	2005 Employer-Assisted Housing Credit						
7.	Total Employer-Assisted Hou Column D.) Enter here and on Fo						
8.	8. Total Employer-Assisted Housing Credit Carryforward to 2006 (Add Lines 2 through 6, Column E.) Enter here and on Form CT-1120K, Part I-D, Line 16, Column E.						
Computation of Carryforward and Carryback Instructions							
Lines 1 through 6, Columns A through D – Complete as indicated. Lines 2 through 5, Column E – Subtract Columns B, C, and D, from Column A. Enter the result on the appropriate lines.							
	Line 6, Column C – Any available credit must first be applied against the 2005 income year liability. Do not exceed the difference between Column A and Column D.						

Line 6, Column E – Enter any 2005 tax credits remaining after credits are applied to the 2005 income year and any credit carrrybacks are claimed. Line 7 and Line 8 - Complete as indicated.

Form CT-1120 CAF

Clean Alternative Fuel – Vehicles, Equipment, and Related Filling or Recharging Stations Credit

	For Income Year
Beginning	2005, and Ending
	Connecticut Tax Registration Number
	Beginning

Purpose

Complete **Form CT-1120 CAF**, Clean Alternative Fuel – Vehicles, Equipment, and Related Filling or Recharging Stations Credit, to claim the credit allowed under Conn. Gen. Stat. §12-217i. Attach it to **Form CT-1120K**, Business Tax Credit Summary.

Credit Computation

A tax credit is allowed and may be applied against the taxes administered under Chapters 208, 209, 210, 211, or 212 of the Connecticut General Statutes for 10% (.10) of the expenditures paid or incurred for the incremental cost of purchasing vehicles exclusively powered by clean alternative fuel.

A 50% (.50) credit is available and may be applied against the corporation business tax (Chapter 208), for the expenses of equipment used in a compressed natural gas, liquefied petroleum gas or liquefied natural gas filling, or electric recharging station, and the purchase of equipment needed to convert a vehicle to either exclusive or dual use of a clean alternative fuel. The credit also applies to amounts spent directly on the construction of any filling station or improvements to any existing filling station in order to provide compressed natural gas, liquefied petroleum gas, or liquefied natural gas. Any remaining credit balance that exceeds the credit applied may be carried forward to three succeeding income years.

Required Attachment

Documentation substantiating the expenditures, reflecting the details of the computations including the dates on which expenses were paid or incurred, must be attached to this form.

Definitions

- **Incremental cost** means the difference between the purchase price of a vehicle that is exclusively powered by a clean alternative fuel and the manufacturer's suggested retail price of a comparably equipped vehicle that is not powered by a clean alternative fuel.
- *Clean alternative fuel* means compressed natural gas, liquefied petroleum gas, liquefied natural gas, or electricity when used as a motor vehicle fuel.

Additional Information

See Informational Publication 2004(20), *Guide to Connecticut Business Tax Credits*, or contact the Department of Revenue Services, Taxpayer Services Division at 1-800-382-9463 (in-state) or 860-297-5962 (from anywhere).

P	Part I – Credit Computation						
1.	Cost of vehicles purchased for use in Connecticut exclusively powered by clean alternative fuel	1.					
2.	Cost of such vehicles if such modifications were not purchased	2.					
3.	Incremental Cost (Subtract Line 2 from Line 1.)	3.					
4.	Multiply Line 3 by 10% (.10).	4.					
5.	Cost of equipment used in a compressed natural gas, liquefied petroleum gas or liquefied natural gas filling, or electric recharging station	5.					
6.	Cost of equipment used to convert a vehicle to clean alternative fuel	6.					
7.	Amount spent directly on the construction of any filling station or improvements to any existing filling station in order to provide compressed natural gas, liquefied petroleum gas, or liquefied natural gas	7.					
8.	Add Lines 5, 6, and 7.	8.					
9.	Multiply Line 8 by 50% (.50).	9.					
10.	Total Credit (Add Line 4 and Line 9.) Enter here and on Form CT-1120K, Part I-D, Line 18, Column B.	10.					

	Part II – Computation of Carryforward Credit may be carried forward to three succeeding income years.							
		A Total Credit Earned	B Credit Applied 2002 through 2004	C Carryforward to 2005 (Subtract Column B from Column A.)	D Credit Applied to 2005	E Carryforward to 2006 (See instructions below.)		
1.	2002 Clean Alternative Fuel Credit							
2.	2003 Clean Alternative Fuel Credit							
3.	2004 Clean Alternative Fuel Credit							
4.	2005 Clean Alternative Fuel Credit, Part I, Line 10							
5.	Total Clean Alternative Fue (Add Lines 1 through 4, Colum							
6.	6. Total Clean Alternative Fuel Credit Carryforward to 2006 (Add Lines 2 through 4, Column E.) Enter here and on Form CT-1120K, Part I-D, Line 18, Column E.							
C	computation of Carryfo	orward Instruction	ıs					
Li	nes 1 through 4, Colu	mns A through D	- Complete as indic	cated.				
	ne 2 and Line 3, Colur In the appropriate lines.	nn E - Subtract Lir	ne 2 and Line 3, Co	lumn D, from Line 2	and Line 3, Colu	mn C. Enter the result		
Li	ne 4, Column E - Subt	ract Line 4, Colum	n D, from Line 4, C	olumn A. Enter the	result.			

Line 5 and Line 6 - Complete as indicated.

Form CT-1120 SBA

Small Business Administration Guaranty Fee Tax Credit

For Income Year

Beginning

2005, and Ending

Corporation Name

Connecticut Tax Registration Number

Purpose

Complete **Form CT-1120 SBA**, *Small Business Administration Guaranty Fee Tax Credit*, to claim the credit allowed under Conn. Gen. Stat. §12-217cc. Attach it to **Form CT-1120K**, *Business Tax Credit Summary*.

Credit Computation

A tax credit is allowed against the Connecticut corporation business tax in an amount equal to the amount paid by a **small business** to the federal Small Business Administration, as a guaranty fee to obtain guaranteed financing.

Any remaining credit balance that exceeds the credit applied may be carried forward to four succeeding income years.

Definition

Small business means any business entity qualifying as a small business under 13 CFR Part 121, which has gross receipts of not more than \$5 million for the income year in which the credit is first allowed.

Additional Information

See **Informational Publication 2004(20)**, *Guide to Connecticut Business Tax Credits*, or contact the Department of Revenue Services, Taxpayer Services Division at 1-800-382-9463 (in-state) or 860-297-5962 (from anywhere).

Complete this form in blue or black ink only.

PART I – Computation Credit Enter the amount paid to the federal Small Business Administration as a guaranty fee to obtain guaranteed financing in the 2005 income year. Enter here and on Form CT-1120K, Part I-D, Line 24, Column B. PART II – Computation of Carryforward

Credit may be carried forward to four succeeding income years.

	,		<u> </u>					
		A Total Credit Earned	B Credit Applied 2001 through 2004	Carryforward to 2005 (Subtract Column B from Column A.)	D Credit Applied to 2005	E Carryforward to 2006 (See instructions below.)		
1.	2001 Small Business Administration Guaranty Fee Tax Credit							
2.	2002 Small Business Administration Guaranty Fee Tax Credit							
3.	2003 Small Business Administration Guaranty Fee Tax Credit							
4.	2004 Small Business Administration Guaranty Fee Tax Credit							
5.	2005 Small Business Administration Guaranty Fee Tax Credit							
6.	Total Small Business Adminis (Add Lines 1 through 5, Column I		Tax Credit Applied to	2005				
7.	7. Total Small Business Administration Guaranty Fee Tax Credit Carryforward to 2006 (Add Lines 2 through 5, Column E.) Enter here and on Form CT-1120K, Part I-D, Line 24, Column E.							
C	omputation of Carryfo	orward Instruction	ons					
	nes 1 through 5, Columr	•	•					
	Lines 2 through 4, Column E - Subtract Lines 2 through 4, Column D, from Lines 2 through 4, Column C. Enter the result on the appropriate lines.							
Li	ne 5, Column E - Subtrac	ct Line 5, Column I	D, from Line 5, Colu	umn A. Enter the re	esult.			
Li	ne 6 and Line 7 - Comple	ete as indicated						

Form CT-1120 HHR

Historic Homes Rehabilitation Credit

FOR INCOME YEAR

Beginning

2005, and Ending

Corporation Name Connecticut Tax Registration Number

Purpose

Complete Form CT-1120 HHR, Historic Homes Rehabilitation Credit, to claim the credit allowed under Conn. Gen. Stat. §10-320j. Attach it to Form CT-1120K, Business Tax Credit Summary.

Credit Computation

A tax credit is allowed against the Connecticut Corporation Business Tax in an amount equal to the lesser of 30% (.30) of projected qualified rehabilitation expenditures or 30% (.30) of the actual rehabilitation expenditures incurred in the rehabilitation of an historic home. Owners of historic homes must incur gualified rehabilitation expenditures that exceed \$25,000 in order to qualify. After the rehabilitation work is performed by the owner and verified by the Connecticut Commission on Culture and Tourism (the Commission), a tax credit voucher is provided to either the owner rehabilitating the historic home or to the taxpayer named by the owner as contributing to the rehabilitation. The credit is limited to \$30,000 per dwelling unit.

The allowable credit may be applied against the taxes administered under Chapters 207, 208, 209, 210, 211, or 212 of the Connecticut General Statutes. Any remaining credit balance that exceeds the credit applied may be carried forward for four income years.

Definitions

Owner means any taxpayer filing a State of Connecticut tax return who possesses title to an historic home or prospective title to an historic home in the form of a purchase agreement or option to purchase, or a nonprofit corporation that possesses such title or prospective title.

Historic home means a building that:

· Will contain one to four dwelling units of which at least one unit will be occupied as the principal residence of the owner for not less than five years following the completion of rehabilitation work;

Is located in a targeted area; and •

• Is listed individually on the National or State Register of Historic Places or located in a district listed on the National or State Register of Historic Places, and has been certified by the Commission as contributing to the historic character of the district.

Qualified rehabilitation expenditures means any costs incurred for the physical construction involved in the rehabilitation of an historic home, but excludes:

- The owner's personal labor; •
- The cost of site improvements, unless to provide building access to persons with disabilities;
- The cost of a new addition, except as may be required to comply with any provision of the State Building Code or the State Fire Safety Code:
- Any cost associated with the rehabilitation of an outbuilding, unless such building contributes to the historical significance of the historic home; and
- Any nonconstruction costs such as architectural fees, legal fees, and financing fees.

Targeted area means:

- A federally designated qualified census tract in which 70% or more of the families have a median income of 80% or less of the state-wide median family income;
- A state designated and federally approved area of chronic economic distress; or
- An urban and regional center as identified in the Connecticut Conservation and Development Policies Plan.

Additional Information

See Informational Publication 2004(20), Guide to Connecticut Business Tax Credits, or contact the Department of Revenue Services, Taxpayer Services Division at 1-800-382-9463 (in-state) or 860-297-5962 (from anywhere).

PART I – Credit Computation	
Enter the amount of tax credit as listed on the voucher issued by the Commission for the 2005 income year. Enter here and on Form CT-1120K , Part I-D, Line 25, Column B.	



	ART II - Computation of redit may be carried forward	•					
		Α	B	С	D	E	
		Total Credit Earned	Credit Applied 2001 through 2004	Carryforward to 2005 (Subtract Column B from Column A.)	Credit Applied to 2005	Carryforward to 2006 (See instructions below.)	
1.	2001 Historic Homes Rehabilitation Credit						
2.	2002 Historic Homes Rehabilitation Credit						
3.	2003 Historic Homes Rehabilitation Credit						
4.	2004 Historic Homes Rehabilitation Credit						
5.	2005 Historic Homes Rehabilitation Credit						
 6. Total Historic Homes Rehabilitation Credit Applied to 2005. Add Lines 1 through 5, Column D. 							
 7. Total Historic Homes Rehabilitation Credit Carryforward to 2006. (Add Lines 2 through 5, Column E.) Enter here and on Form CT-1120K, Part I-D, Line 25, Column E. 							
Computation of Carryforward Instructions							
Lines 1 through 5, Columns A through D – Complete as indicated. Lines 2 through 4, Column E – Subtract Lines 2 through 4, Column D, from Lines 2 through 4, Column C. Enter the result on the appropriate lines. Line 5, Column E – Subtract Line 5, Column D, from Line 5, Column A. Enter the result. Line 6 and Line 7 – Complete as indicated.							

Form CT-1120 DOS Donation of Open Space Land Credit

2005

FOR INCOME YEAR

Beginning

2005, and Ending

Corporation Name

Connecticut Tax Registration Number

Purpose

Complete Form CT-1120 DOS, *Donation of Open Space Land Credit*, to claim the credit allowed under Conn. Gen. Stat. §12-217dd. Attach it to Form CT-1120K, *Business Tax Credit Summary*.

Credit Computation

A tax credit is allowed against the Connecticut corporation business tax in an amount equal to 50% (.50) of any donation of open space land. In order to qualify for the credit, the donated land must be permanently preserved as protected open space.

The amount of the donation shall be based on the fair market value of the land at its highest and best use, as determined by a certified real estate appraiser.

For income years beginning on or after January 1, 2000, any remaining credit balance that exceeds the credit applied may be carried forward for ten succeeding income years.

Definitions

Donation of open space land means the value of any land conveyed without financial consideration, or the value of any discount of the sale price in any sale of land or any interest in land, to the state, a political subdivision of the state, or a nonprofit land conservation organization, where the land is to be permanently preserved as protected open space.

Use value means the fair market value of land at its highest and best use, as determined by a certified real estate appraiser.

Additional Information

See **Informational Publication 2004(20)**, *Guide to Connecticut Business Tax Credits*, or contact the Department of Revenue Services, Taxpayer Services Division at 1-800-382-9463 (in-state) or 860-297-5962 (from anywhere).

Complete this form in blue or black ink only.

P	PART I - Credit Computation						
1.	Enter the value of any land conveyed without financial consideration to the state, a political subdivision of the state, or a nonprofit land conservation organization, where the land is to be permanently preserved as protected open space.	1.					
2.	Enter the value of any discount of the sale price of land conveyed to the state, a political subdivision of the state, or a nonprofit land conservation organization, where the land is to be permanently preserved as protected open space.	2.					
3.	Add Line 1 and Line 2.	3.					
4.	Multiply Line 3 by 50% (.50).	4.					
5.	Total Credit (Subtract Line 4 from Line 3.) Enter here and on Form CT-1120K, Part I-D, Line 26, Column B.	5.					

PART II - Computation of Carryforward

Credit may be carried forward to ten succeeding income years.

				1		
		Α	В	C	D	E
		Total Credit Earned	Credit Applied	Carryforward to 2005	Credit Applied	Carryforward to 2006
			2000 through 2004	(Subtract Column B from Column A.)	to 2005	(See instructions below.)
1.	2000 Donation of Open					
	Space Land Credit					
2.	2001 Donation of Open Space Land Credit					
3.	2002 Donation of Open Space Land Credit, Part I, Line 5					
4.	2003 Donation of Open Space Land Credit, Part I, Line 5					
5.	2004 Donation of Open Space					
	Land Credit, Part I, Line 5		,,,,,,,,,,,,,,,,,,,,,,,,,,,,,,,,,,,,,,,	,,,,,,,,,,,,,,,,,,,,,,,,,,,,,,,,,,,,,,,		
6.	2005 Donation of Open pace Land Credit, Part I, Line 5					
7.	Total Donation of Open Space Enter here and on Form CT-1120			ough 5, Column D.)		
8.		, ,		noo 1 through 6 Column		
0.	Total Donation of Open Space Enter here and on Form CT-112			nes i through 6, Column	i E.)	
С	omputation of Carryforw	ard Instructions				
Li	nes 1 through 6, Columns A	through D - Complet	e as indicated.			
Li	nes 1 through 5, Column E - S	Subtract Lines 1 throug	ah 5. Column D. from L	ines 1 through 5. Columi	n C. Enter the resu	It on the appropriate lines.
	ne 6, Column E - Subtract Line		-	-		
	,		ie o, columna. Linter			
Li	ne 7 and Line 8 - Complete as	indicated.				

Form CT-1120AP Air Pollution Abatement Facilities Credit

FOR INCOME YEAR

Beginning

2005, and Ending

Corporation Name

Purpose

Complete **Form CT-1120AP**, *Air Pollution Abatement Facilities Credit*, to claim the carryforward credit formerly allowed under Conn. Gen. Stat. §12-217c. Attach it to **Form CT-1120K**, *Business Tax Credit Summary*.

Credit Computation

The Air Pollution Abatement Facilities tax credit was previously allowed against the Connecticut corporation business tax for expenditures related to the construction, rebuilding, acquisition, planning or expansion of air pollution abatement facilities. This credit was repealed effective for income years beginning on or after January 1, 1998.

Connecticut Tax Registration Number

Any remaining credit balance that exceeds the credit applied may be carried forward to nine succeeding income years.

Additional Information

Contact the Department of Revenue Services, Taxpayer Services Division at 1-800-382-9463 (in-state) or 860-297-5962 (from anywhere).

Complete this form in blue or black ink only.

	Computation of Car		eding income years.			
		A Total Credit Earned	B Credit Applied 1996 through 2004	C Carryforward to 2005 (Subtract Column B from Column A.)	D Credit Applied to 2005	E Carryforward to 2006 (See instructions below.)
1.	1996 Air Pollution Abatement Facilities Credit					
2.	1997 Air Pollution Abatement Facilities Credit					
3.	Total Air Pollution Ab Column D.) Enter here					
4.		atement Facilities Cre 120K, Part I-D, Line 27,		006. (Enter amount from	Line 2, Column E	

Computation of Carryforward Instructions

Line 1 and Line 2, Columns A through D - Complete as indicated.

Line 2, Column E - Subtract Line Line 2, Column D, from Line 2, Column C. Enter the result.

Line 3 and Line 4 - Complete as indicated.

Form CT-UISR Urban and Industrial Site Reinvestment Credit

(New 12/05)

)			
		For Income Year	
	Beginning	2005, and Ending	
Name of Eligible Taxpayer		Connecticut Tax Registration Number or	SSN

Purpose

Complete **Form CT-UISR**, *Urban and Industrial Site Reinvestment Credit*, to claim the tax credit available for investments in:

- · Eligible industrial site investment projects;
- · Eligible urban reinvestment projects; or
- Investments in an eligible project for the preservation of an historic facility and redevelopment of the facility for mixed uses that includes at least four housing units as long as there is an investment with a total asset value of not less than \$2 million,

as provided in Conn. Gen. Stat. §32-9t, as amended. This form must be used to claim the credit against any combination of the applicable taxes.

General Information

This credit is administered by the Department of Economic and Community Development (DECD). To be eligible for this credit, a written application must have been submitted to and approved by the Commissioner of DECD. See Conn. Gen. Stat. §32-9t.

Any tax credit not used in the income year for which it is allowed may be carried forward for five immediately succeeding income years until the full credit has been applied.

Any taxpayer allowed a credit may assign such credit in part or in whole to another taxpayer, provided such taxpayer may claim the credit only with respect to a calendar year for which the assigning taxpayer would have been eligible to claim the credit, and such other taxpayer may not further assign the credit. Taxpayers claiming this tax credit **must** attach this form and a copy of the eligibility certificate issued by DECD to the **back** of **Form CT-1120K**, *Business Tax Credit Summary*.

Available Credit

The credit is allowable over ten years, and the available credit is equal to the following percentages of the moneys of the taxpayer invested through a fund manager, or a community development entity making an investment, that meets all of the requirements set forth in Conn. Gen. Stat. §38a-88a, with respect to the succeeding income years of the taxpayer:

- The income year in which the investment was made and the two succeeding income years, 0% (.0);
- The third full income year following the year in which the investment was made and the three succeeding income years, 10% (.10); and
- The seventh full income year following the year in which the investment was made and the two succeeding income years, 20% (.20).

Additional Information

See **Informational Publication 2004(20)**, *Guide to Connecticut Business Tax Credits*. Applications and registration information can be obtained by contacting DECD. Direct inquiries to DECD, 505 Hudson Street, Hartford CT 06106, 860-270-8128.

Complete	this	form	in	blue	or	black	ink	only	,
Complete	uno	101111		Diuc	UI.	DIGUN	II II	Unit	y.

	Name of eligible industrial site investment or urban reinvestment proj	ects in which the inve	stmen	nt(s)	was made:			
2.	Available credit was received by:							
	🗖 Investment 🗖 Assignment 🗖 Par	tly by investment and	partly	by a	issignment			
	If available credit was received by assignment, enter the name and Connecticut Taxpayer Identification Number of the assignor below. (Attach explanation.)							
	Assignor's Name	Assignor's Conn	ecticut	Tax	Registration Number			
3.	Credit is being applied against:							
	Insurance premium tax Health care centers tax Corp	poration business tax	Π Α	Air Ca	arriers Tax			
	Surplus lines brokers Railroad companies tax Utility	ty companies tax	🗖 Р	Public	c Service companies tax			
	Express, telegraph or cable and community antenna television syste	m companies tax						
4.	Total amount of Urban and Industrial Site Reinvestment Credit earned	for the 2005 income	year	4.				
5.	Amount of Line 4 claimed on Form SL-9, Tax on Premiums on Insural Lines Brokers	nce Provided by Surp		5.				
6.	Amount of Line 4 claimed on CT-1120K			6.				
7.	Amount of credit carryforward to 2006			7.				

Form CT-1120SF Service Facility Credit

For Income Year				
Beginning	Ending			

Complete this form in blue or black ink only.

Connecticut Tax Registration Number

Decd Eligibility Certificate Number

Corporation Name

Purpose

Complete **Form CT-1120 SF**, *Service Facility Credit*, to claim the credit allocable to a service facility located outside of an Enterprise Zone in a targeted investment community, as allowed under Conn. Gen. Stat. §12-217e, against the corporation business tax. Attach it to **Form CT-1120K**, *Business Tax Credit Summary*.

A service facility located in an Enterprise Zone cannot qualify for this credit.

This credit is administered by the Department of Economic and Community Development (DECD). To be eligible for this credit, a written application must have been submitted to and approved by the Commissioner of DECD. See Conn. Gen. Stat. §32-9r.

Credit Percentages

There are six credit percentages to be applied against the portions of the Connecticut corporation business tax that is allocable to the service facility. The percentage varies depending on the number of new employees working at the service facility, as determined on *Schedule A*, Line 5.

The credit period is ten years and begins with the first full income year following the year of issuance of the eligibility certificate and continues for the following nine income years. The credit may be claimed for a maximum of ten years. If within the ten year period the facility ceases to qualify as a service facility or the taxpayer ceases to occupy the property, the entitlement to the credit terminates and there is no pro-rata application of the credit during the income year in which the entitlement or occupancy terminates.

Attach a copy of the eligibility certificate received from DECD to the Connecticut corporation business tax return in each income year for which the credit is claimed.

No carry forward or carryback is allowed.

Number of New Employees Working at the Service Facility	Credit Percentage
300-599	15%
600-899	20%
900-1,199	25%
1,200-1,499	30%
1,500-1,999	40%
2,000 or more	50%

Additional Information

See Informational Publication 2004(20), *Guide to Connecticut Business Tax Credits,* or contact DECD, 505 Hudson Street, Hartford CT 06106, 860-270-8143.

Schedule A - Employment Criteria

1.	Enter the highest number of employees in Connecticut in the year preceding the formal application for certification with DECD.	1.	
2.	Enter the number of employees in Connecticut during 2005.	2.	
3.	Enter the number of new employees in Connecticut. (Subtract Line 2 from Line 1. If zero or less the corporation is not eligible for this credit.)	3.	
4.	Enter the number of employees working at the service facility during 2005.	4.	
5.	Number of new employees working at the service facility (Enter the lesser of Line 3 or Line 4.)	5.	

Schedule B - Credit Computation

See instructions for the	See instructions for the computation of Tangible		Column A	Column B		Column C
Property and Wages, Compensation on Page 2	, Sa		Eligible Facility Approved by DECD	Total Facilities Within Connecticut (Including Eligible Facility)		
	1a.	Depreciable assets				
Tangible	1b.	Land				
Property (Average Monthly	1c.	Capitalized rent				or Lines 1 and 2, Divide Column A by Column B.
Net Book Value)	1d.	Other				rry to six decimal places)
	1.	Total			1.	0.
Wages, Salaries, and Other Compensation	2.	Total			2.	0.
Facility	3.	Total (Add Line 1 and L	ine 2 in Column C.)		3.	
Credit Ratio	Credit 4 Facility Ratio (Divide Lin				4.	0.
	5.	5. Tax (From Form CT-1120, Schedule C, Line 1)				
	6. Balance (Multiply Line 5 by Line 4.)				6.	
Tax Credit Calculation	7.	Tax Credit Percentage (See instructions.)			7.	
			ne 6 by Line 7. Enter here and	l on Form CT-1120K , Part I-C,	8.	

Schedule A

Schedule A is used to determine whether the service facility meets the employment criteria for the credit. The available percentage of the credit depends upon the number of new employees working at the facility.

Complete Lines 1 - 5 as indicated.

Schedule B

Schedule B is used to determine the amount of the tax credit.

Tangible Property: Column A includes the average monthly net book value of the eligible service facility including all machinery and equipment specifically acquired for and installed at that site (without reduction for any encumbrance). When rented, the value of the eligible service facility and all machinery and equipment specifically acquired for and installed at that site should be computed by multiplying the **gross rents** payable by the taxpayer during the income year by eight. Column B consists of the average monthly net book value of all real property, machinery, and equipment held and owned by the taxpayer in Connecticut plus the value of all real property, machinery, and equipment rented to the taxpayer in Connecticut, computed by multiplying the combined **gross rents** payable during the income year by eight. **Gross rents** means gross rents as defined in Conn. Gen. Stat. §12-218. Wages, Salaries, and Other Compensation: Column A consists of all wages, salaries, and other compensation paid during the income year to employees of the taxpayer whose positions are **directly attributable** to the eligible service facility. Column B consists of the sum of wages, salaries, and other compensation paid during the income year to all employees of the taxpayer in Connecticut.

An employee's position is *directly attributable* to an eligible service facility if: (A) the employee's service is performed or base of operation is at the eligible service facility; (B) the position did not exist prior to the construction, renovation, expansion, or acquisition of the eligible service facility; and (C) the position would not have been created but for the construction, renovation, expansion, or acquisition of the eligible service facility.

Lines 1 through 4 - Complete as indicated.

Line 5 - Enter the tax from Form CT-1120, Schedule C, Line 1.

Line 6 - Multiply Line 5 by Line 4.

Line 7 - Enter the tax credit percentage. This percentage is determined from the number of new employees working at the facility. See chart on Page 1.

Line 8 - Enter the tax credit. Multiply Line 6 by Line 7, enter here and on Form CT-1120K, Part I-C, Line 13, Column A.

Form CT-IRF



Insurance Reinvestment Fund Credit

	For Income Year				
	Beginning 20	05, and Ending			
Name of Eligible Taxpayer		Connecticut Tax Registration Number or SSN			

Purpose

Complete **Form CT-IRF**, *Insurance Reinvestment Fund Credit*, to claim the tax credit available for moneys invested through a fund manager in an insurance business as provided in Conn. Gen. Stat. §38a-88a. This form must be used to claim the credit against the insurance premium tax, the health care centers tax, the corporation business tax, or the individual income tax.

General Information

This credit may only be claimed by taxpayers who have invested in an insurance business through a fund that meets all of the requirements set forth in Conn. Gen. Stat. §38a-88a. Taxpayers must submit a copy of both the eligibility certificate and the certification of continued eligibility issued by the Commissioner of the Connecticut Department of Economic and Community Development (DECD) with the tax return for each taxable year for which the credit is claimed.

Any tax credit not used in the income year for which it is allowed may be carried forward for five succeeding income years until the full credit has been allowed.

Any taxpayer allowed a credit may assign such credit to another person, as defined in Conn. Gen. Stat. §12-1, provided such person may claim the credit only with respect to a calendar year for which the assigning taxpayer would have been eligible to claim the credit.

Applying Credit to the Individual Income Tax

Taxpayers applying the Insurance Reinvestment Fund Credit to the individual income tax (Forms CT-1040, Connecticut Resident Income Tax Return, CT-1040NR/PY, Connecticut Nonresident or Part-Year Resident Income Tax Return, CT-1041, Connecticut Income Tax Return for Trusts and Estates, CT-1065/ CT-1120SI, Connecticut Composite Income Tax Return, or Form CT-G, Connecticut Group Income Tax Return) must mail this form and a copy of both the eligibility certificate and the certification of continued eligibility issued by DECD to: Department of Revenue Services (DRS), 25 Sigourney Street, Hartford CT 06106, Attn: Research Unit. For questions call 860-297-5694.

Applying Credit to Business Taxes

Taxpayers applying the Insurance Reinvestment Fund Credit to any business tax **must** attach this form, a copy of the eligibility certificate, and the certification of continued eligibility issued by DECD to the **back** of **Form CT-1120K**, *Business Tax Credit Summary*.

Available Credit

The available credit is equal to the following percentages of the moneys of the taxpayer invested through a fund manager in insurance businesses that meet all of the requirements provided in Conn. Gen. Stat. §38a-88a, with respect to the succeeding income years of the taxpayer:

- Income year in which the investment was made and the two succeeding income years, 0% (.0);
- Third full income year following the year in which the investment in the insurance business was made and the three succeeding income years, 10% (.10); and
- Seventh full income year following the year in which the investment in the insurance business was made and the two succeeding income years, 20% (.20).

Additional Information

See **Informational Publication 2004(20)**, *Guide to Connecticut Business Tax Credits*, or contact DRS, Taxpayer Services Division at 1-800-382-9463 (in-state) or 860-297-5962 (from anywhere). TTY, TDD, and Text Telephone users only may transmit inquiries anytime by calling 860-297-4911.

PA	PART I - Credit Computation						
1.	Name of insurance fund in which the investment was made:						
2.	Available credit was received by:						
	Investment Assignment Partly by investment and partly by as	signr	nent				
	If available credit was received by assignment, enter the name and Connecticut Taxpayer Identification Number of the assignor below. (Attach explanation.)						
	Assignor's Name Assignor's Connecticut	Tax F	Registration Number				
3.	Credit is being applied against:						
	Insurance premium tax Health care centers tax Corporation business tax Income	tax	Surplus lines brokers				
4.	Total amount of Insurance Reinvestment Fund Credit earned for the 2004 income year	4.					
5.	5.Amount of Line 4 claimed on Form SL-9, Tax on Premiums on Insurance Provided by Surplus Lines Brokers5.						
6.	Amount of Line 4 claimed on Forms CT-1040, CT-1040NR/PY, CT-1041, CT-1065/CT-1120SI, CT-G, or CT-1120K	6.					

F	PART II - Computation of Carryforward - Credit may be carried forward to five succeeding income years.						
		A Total Credit Earned	B Credit Applied 2000 through 2004	C Carryforward to 2005 (Subtract Column B from Column A.)	D Credit Applied to 2005	E Carryforward to 2006 (See Instructions below.)	
1.	2000 Form CT-IRF, Line 4						
2.	2001 Form CT-IRF, Line 4						
3.	2002 Form CT-IRF, Line 4						
4.	2003 Form CT-IRF, Line 4						
5.	2004 Form CT-IRF, Line 4						
6.	2005 Form CT-IRF, Line 4						
7.	Total Insurance Reinvestmer Enter the total here and on Fo						

Computation of Carryforward Instructions:

Lines 1 through 6, Columns A through D - Complete as indicated. Lines 2 through 5, Column E - Subtract Column D from Column C. Enter the result on the appropriate lines. Line 6, Column E - Subtract Column D from Column A. Enter the result here. Line 7 - Complete as indicated.

Form CT-8822C

Corporation Business Tax Change of Address

- See Instructions on Reverse -

Purpose of Form:

Use **Form CT-8822C** to notify the Connecticut Department of Revenue Services (DRS) of a change in the physical location or mailing address of the corporation. Check the appropriate box and enter below any change to the corporation's physical location or mailing address.

Check ALL boxes this change affects:		Connecticut Tax	Registration Number			
Change in Physical Location		Federal Employe	Federal Employer Identification Number			
Change in Mailing Address						
		Effective Date of	Change:			
			/ /			
Corporation Name						
Old Physical Address (Number and Street)	City	State	ZIP			
	ony	Cialo				
Old Mailing Address (Number and Street or DO Day)	City	State	ZIP			
Old Mailing Address (Number and Street or PO Box)	City	State	ZIP			
New Physical Address (Number and Street)	City	State	ZIP			
	City	Cialo				
New Meiling Address (Newborned Oberdary DO Dec)	0.1	0.44				
New Mailing Address (Number and Street or PO Box)	City	State	ZIP			
Signature		D	ate			
Title						

Mail to: Department of Revenue Services Registration Unit PO Box 2937 Hartford CT 06104-2937

Form CT-8822C Instructions

Required Information

Enter in the spaces provided the corporation's Connecticut Tax Registration Number and Federal Employer Identification Number.

Check the corresponding box identifying the reason for the change.

Enter the old physical or mailing address of the corporation and enter the new physical location or mailing address of the corporation.

Enter the effective date of the change.

Any change in ownership requires a new Connecticut Tax Registration Number.

Signature

Sign your name, enter your title, and the date. This form must be signed by an officer of the corporation.

Others Who May Sign

Anyone with a signed Power of Attorney on file may sign on behalf of the principal officer (including attorneys, accountants, and enrolled agents). If you are a representative signing for the taxpayer, attach a copy of your Power of Attorney to **Form CT-8822C**.

Mail to:

Department of Revenue Services Registration Unit PO Box 2937 Hartford CT 06104-2937

Further information

For further information, contact the DRS Registration Unit at 860-297-4885.

Department of Revenue Services PO Box 5030 Hartford CT 06102

Form OS-114

For Period Ending

lartford CT 06102-5030	Sales and Use Tax Return		
General Instructions		Connecticut Tax Registration Number	r
1. You must file a return even if no tax is due or 2. Return must be postmarked on or before the d			
 Deductions: Fill out reverse side of this form Interest: For late payment - 1% of tax due per Penalty: For failure to pay tax when due - 15% 	if you claim deductions. r month from due date. 9 of tax due or \$50, whichever is greater.	Federal Employer Identification Numb	ber
7. You must round off cents to the nearest whole 8. Make check payable to: Commissioner of Re	to file your return. Any change in ownership requires a new permit. dollar on your returns and schedules. enue Services . DRS may submit your check to your bank ber on your check. For complete instructions, see Form O-88 .	Due Date	
Г		For Department Use Only	

Check here if this is an **amended** return.

Rounding: You must round off cents to the nearest whole dollars on your return. If you do not round, DRS will round for you.

Complete return in blue or black ink only.

1	Gross receipts from sales of goods	1	
2	Gross receipts from leases and rentals	2	
3	Gross receipts from labor and services	3	
4	Purchases of goods by your business subject to use tax	4	
5	Leases and rentals by your business subject to use tax	5	
6	Purchase of services by your business subject to use tax	6	
7	Total: Add Lines 1 through 6.	7	
8	Total deductions: Complete reverse side and enter the amount from Total Deductions here.	8	
9	Balance subject to tax: Subtract Line 8 from Line 7, but not less than zero.	9	
10	Gross amount of tax due: Multiply Line 9 by 6% (.06).	10	
11	For an amended return only, enter the tax paid on prior return.	11	
12	Net amount of tax due: Subtract Line 11 from Line 10.	12	
13	For late payment of tax: See General Instructions above. Interest ▶ + Penalty ▶	13	
14	Total amount due: Add Line 12 and Line 13.	14	

Check any boxes that apply and provide the information requested:

□ If you are permanently out of business, enter last business date:	□ If this is your first return, enter business start date:	
New mailing address or trade name:	New physical location:	
Enter new mailing address:	Enter new physical location: (PO box is not acceptable.)	
	New ownership: Enter name of new owner:	
Enter new trade name:	Address of new owner:	
	Date sold:	

Declaration: I declare under penalty of law that I have examined this return (including any accompanying schedules and statements) and, to the best of my knowledge and belief, it is true, complete, and correct. I understand the penalty for willfully delivering a false return or document to DRS is a fine of not more than \$5,000, or imprisonment for not more than five years, or both. The declaration of a paid preparer other than the taxpayer is based on all information of which the preparer has any knowledge.

Taxpayer's Signature	Title	Date
Paid Preparer's Signature	Paid Preparer's Address	Date

Did you know you can file this form by Internet or Telephone?



Web site: www.ct.gov/DRS

(for information and filing)

Call:

860-947-1988 (for filing) 860-297-5962 (for information)

Deductible Items at 6% Tax Rate

15 Seles for rease - leases and rentals 15 16 Seles for rease - lease rentals 16 17 Seles for rease - lease rentals 17 18 All newspapers and subscription seles of magazines and puzzle magazines 18 19 Trucks with gross vehicle weight rating over 28.000 lbs. or used exclusively for carniage of interstate freight 19 21 Food for human consumption, food sold in vending machines, and any items purchased with food stamps 21 23 Sales of electricity, sold monthy chargo per business Heating Fuel Companies 22 23 Sales of electricity, sold monthy chargo per business Heating Fuel Companies 28 24 Sales of electricity, sold monthy chargo per business Heating Fuel Companies 28 24 Avaion fuel 27 27 27 Avaion fuel 27 28 28 Sales of electricity, sold monthy chargo per busines 18 20 29 Individual Stoks, and healing fuel for commercial fishing 32 20 30 Out-of-state - lease and rentals 34 36 36 31 Out-of-state - lease and rentals 36 38					
17 Sales for resale - labor and services 17 18 All newspapers and subscription sales of magazines and puzzle magazines 18 17 Trucks with gross vehice weight rating over 28,000 bis. or used exclusively for carriage of interstate freight 18 21 Fuel for molar vehicles 23 23 Fuel for molar vehicles 23 24 Sales of electrichy, 150 molarity charge per business Heating Fuel Compaties 24 25 Sales of electrichy, 251 molarity charge per business Heating Fuel Compaties 25 26 Sales of electrichy, 251 monopnent and entranoment parts. materiais, tools, and fuel for manufacturing or agricultural production Only 26 29 Tanglible personal property to persons issued a Farmer Tax Exemption Permit 28 29 20 Machinery, materiais, tools, and fuel for commercial fishing 31 31 24 20 Out-of-state - labar and agroupent used in commercial printing process or publishing 33 33 34 31 Out-of-state - labar and services 36 36 36 36 32 Out-of-state - labar and services 33 33 33 33 33 33 <	15	Sales for resale - sales of goods		15	
18 All newspapers and subscription sales of magazines and puzzle magazines 18 19 Tructs with gross vehicle weight rating over 28.000 lbs. or used exclusively for carriage of interstate freight 19 21 Food for human consumption, food sold in vending machines, and any items purchased with food stamps 21 23 Fuel for motor vehicles 23 24 Sales of electricity, gas, and heating fuel for residential dwellings For Utility and 24 25 Sales of electricity, gas, and heating fuel for manufacturing or agricultural production Only 26 27 Aviation fuel 27 28 Sales of electricity, gas, and neating fuel for manufacturing or agricultural production 010 29 Tangible personal property to persons issued a Farmer Tax Exemption Permit 26 20 Machinery, materials, took, and twel for commercial printing process or publishing 31 30 Out-of-state - sales of goods 33 31 Out-of-state - laser and rentals 34 32 Out-of-state - laser and rentals 34 33 Out-of-state - laser and rentals 36 34 Out-of-state - laser and rentals 38 35 Preco	16	Sales for resale - leases and rentals		16	
19 Trucks with gross vehicle weight range over 28 000 lbs. or used exclusively for carriage of interstate freight 19 21 Food for human consumption, food sold in vending machines, and any items purchased with food stamps 21 23 Fuel for motor vehicles 23 24 Sales of electricity, gas, and heating fuel for manufacturing or agricultural production Only 24 25 Sales of electricity, gas, and heating fuel for manufacturing or agricultural production Only 25 26 Sales of electricity, gas, and heating fuel for manufacturing or agricultural production Only 26 27 Aviation fuel 27 27 28 Inaglible personal property to persons issued a Farmer Tax Exemption Parmit 28 28 30 Machinery, materials, tools, and fuel for commercial printing process or publishing 31 31 31 Machinery, materials, tools, and tell for commercial printing process or publishing 33 32 32 Out-of-state - labor and services 33 33 34 33 Out-of-state - labor and services 33 34 34 Out-of-state - labor and services 33 34 35 Machinery, materials,	17	Sales for resale - labor and services		17	
21 Food for human consumption, food sold in vending machines, and any items purchased with food stamps 21 23 Fuel for motor vehicles 23 24 Sales of electricity, gas, and heating fuel for residential dwellings For Utility and 24 25 Sales of electricity, sas, and heating fuel for manufacturing or agricultural production Only 26 27 Avaiton fuel 27 28 28 Tangible personal procept ty beprosin sizes de a farmer Tax Exemption Permit 29 29 Tangible personal procept ty beprosin sizes de a farmer Tax Exemption Permit 29 29 Tangible personal procept ty beprosin sizes de a farmer Tax Exemption Permit 29 30 Machinery, materials, tools, and fuel for commercial printing process or publishing 31 31 Matchinery, materials, tools, and fuel for commercial fishing 32 32 Out-of-state - lakes of goods 33 33 Out-of-state - lakes and rentals 34 34 Out-of-state - religous organizations - lakes of goods 33 37 Prescription medicines and isbetic euplement - sales of goods 33 36 Indurity enable or religious organizations - lakes of goods 33	18	All newspapers and subscription sales of magazines and puzzle magazines	►	18	
23 Fuel for motor vehicles 23 24 Sales of electricity, as, and heating fuel for nesidential dwellings For Utility and > 24 25 Sales of electricity, as, and heating fuel for manufacturing or agricultural production Only > 25 26 Sales of electricity, as, and heating fuel for manufacturing or agricultural production Only > 26 27 Aviation fuel > 27 29 tragible personal property to persons issued a farmer Tax Exemption Permit > 28 20 Machiney, its replacement, regair, component and enhancement parts, materials, tools, and eujoment used in commercial printing process or publishing > 31 21 Out-of-state - leases and goods > 33 32 Out-of-state - lease and goods > 33 34 Out-of-state - leases and idebetic equipment - sales of goods > 38 37 Prescription medicines - sales of goods > 38 39 Charitable or religious organizations - leases and rentals > 44 41 Charitable or religious organizations - leases and rentals > 44 42 Federal,	19	Trucks with gross vehicle weight rating over 26,000 lbs. or used exclusively for carriage of interstate freight		19	
24 Sales of electricity, gas, and heating fuel for residential dwellings For Utility and 24 25 Sales of electricity, as, and heating fuel for residential go agricultural production Only 26 27 Aviation fuel 27 28 Tangible personal program heating fuel for manufacturing or agricultural production Only 26 29 Tangible personal program heating fuel for common tends. International production 30 27 29 Tangible personal program heating fuel for commercial finiting process or publishing 31 31 30 Und-of-fatte - sales of goods 33 32 32 31 Out-of-fatte - leases and rentals 34 32 32 32 Vessels, machinery, materials, tools, and fuel for commercial fishing 32 32 32 33 Out-of-fatte - leases and rentals 34 34 34 34 34 34 Out-of-fatte - religious organizations - leases of goods 38 37 38 38 44 44 34 Connectiout, or municipal agencies - sales of goods 39 44 44 44 44 44 44 44	21	Food for human consumption, food sold in vending machines, and any items purchased with food stamps		21	
15 Sales of electricity, sags, and heating fuel for manufacturing or agricultural production Only 26 26 Sales of electricity, gas, and heating fuel for manufacturing or agricultural production Only 26 27 Intaglube personal property to persons issued a Farmer Tax. Exemption Permit 27 27 Intaglube personal property to persons issued a Farmer Tax. Exemption Permit 28 28 Machinery, materials, tools, and fuel for commercial fishing 30 20 U-of-state - sales of goods 33 21 Out-of-state - sales of goods 33 20 Out-of-state - sales of goods 33 21 Out-of-state - sales of goods 36 21 Out-of-state - sales of goods 37 21 Out-of-state - sales of goods 37 22 Out-of-state - sales of goods 38 23 Nonprescription medicines and dabetic equipment - sales of goods 38 24 Federal, Connecticut, or municipal agencies - sales of goods 40 24 Federal, Connecticut, or municipal agencies - labor and services 44 24 Federal, Connecticut, or municipal agencies - labor and services 44 <	23	Fuel for motor vehicles	►	23	
26 Sales of electricity, gas, and heating fuel for manufacturing or agricultural production Only 26 27 Aviation fuel 27 37 Aviation fuel fuel for manufacturing or agricultural production 29 38 Machinery, its replacement, repair, component and enhancement parts, materials, tools, and fuel for manufacturing ▶ 30 30 Machinery, materials, tools, and fuel for commercial printing process or publishing 31 32 Vessels, machinery, materials, tools, and fuel for commercial fishing 32 31 Out-of-state - sales of goods 33 40 Out-of-state - leases and rentals 34 35 Intervises or vessels purchased by promesidents 36 36 Nonprescription medicines - sales of goods 37 37 Prescription medicines - sales of goods 38 40 Charitable or religious organizations - sales of goods 39 41 Charitable or religious organizations - sales of goods 41 42 Federal, Connecticut, or municipal agencies - sales of goods 42 43 Federal, Connecticut, or municipal agencies - sales of goods 43 44 Federal, Connecticut, or municipal agencies - sales of goods <td>24</td> <td>Sales of electricity, gas, and heating fuel for residential dwellings For Utility and</td> <td></td> <td>24</td> <td></td>	24	Sales of electricity, gas, and heating fuel for residential dwellings For Utility and		24	
7 Aviation fuel 27 29 Tangible personal properly to persons issued a Farmer Tax Exemption Permit 29 13 Machinery, its replacement, repair, component and enhancement parts, materials, tools, and fuel for manufacturing 30 14 Machinery, materials, tools, and equipment used in commercial fishing 31 20 Vessels, machinery, materials, tools, and fuel for commercial fishing 32 21 Out-of-state - sales of goods 33 20 Out-of-state - leases and rentals 34 20 Out-of-state - leases and rentals 34 20 Out-of-state - leases and rentals 34 21 Prescription medicines - sales of goods 37 28 Nonprescription medicines - sales of goods 39 29 Charitable or religious organizations - leases and rentals 40 21 Federal, Connecticut, or municipal agencies - leases and rentals 43 24 Federal, Connecticut, or municipal agencies - leases and rentals 44 24 Federal, Connecticut, or municipal agencies - leases and rentals 43 24 Federal, Connecticut, or municipal agencies - lease and rentals 44 24 Fe	25	Sales of electricity - \$150 monthly charge per business Heating Fuel Companies		25	
29 Tangible personal property to persons issued a Farmer Tax Exemption Permit 29 30 Machinery, its replacement, repair, component and enhancement pats, materials, tools, and fuel for manufacturing 30 30 Machinery, materials, tools, and equipment used in commercial printing process or publishing 31 31 Out-of-state - sales of goods 33 32 Out-of-state - leases and rentals 34 33 Out-of-state - leases and rentals 34 34 Out-of-state - leases and rentals 36 35 Out-of-state - leases and rentals 36 36 Motor vehicles or vessels purchased by nonresidents 36 37 Prescription medicines - sales of goods 38 38 Nonprescription medicines - sales of goods 38 40 Charitable or religious organizations - leases and rentals 40 41 Charitable or religious organizations - leases and rentals 44 42 Federal, Connecticut, or municipal agencies - sales of goods 42 43 Federal, Connecticut, or municipal agencies - labor and services 44 44 Federal, Connecticut, or municipal agencies - sales of goods 45 45	26	Sales of electricity, gas, and heating fuel for manufacturing or agricultural production Only		26	
10 Machiney, its replacement, repair, component and enhancement parts, materials, tools, and fuel for manufacturing > 30 11 11 Machiney, materials, tools, and equipment used in commercial fishing > 31 12 Vessels, machiney, materials, tools, and fuel for commercial fishing > 32 13 Out-of-state - sales of goods > 33 14 Out-of-state - labora and services > 36 15 Motor vehicles or vessels purchased by nonresidents > 36 16 Nonprescription medicines - sales of goods > 37 17 Prescription medicines - sales of goods > 38 10 Charitable or religious organizations - laese and rentals > 40 10 Charitable or religious organizations - laese and rentals > 40 11 Charitable or religious organizations - laese and rentals > 41 12 Federal, Connecticut, or municipal agencies - laeses and rentals > 43 14 Charitable or and lavices > 44 15 Items certified for air or water pollution abatement - sales, leases, and rentals of goods > 44 14 Federal, Connecticut, or municipal agencies - leases and rentals of goods > 45 15 Items certified for air or water	27	Aviation fuel		27	
11 Machinery, materials, tools, and equipment used in commercial fishing 31 21 Vessels, machinery, materials, tools, and fuel for commercial fishing 32 32 Vessels, machinery, materials, tools, and fuel for commercial fishing 33 33 Out-of-state - slaes of goods 33 34 Out-of-state - labor and services 36 35 Out-of-state - labor and services 36 36 Motor vehicles or vessels purchased by nonresidents 36 37 Prescription medicines - sales of goods 37 38 Nonprescription medicines - sales of goods 38 39 Charttable or religious organizations - labor and services 41 40 Charttable or religious organizations - labor and services 41 41 Charttable labor and services 44 42 Federal, Connecticut, or municipal agencies - labor and services 44 43 Federal, Connecticut, or municipal agencies - labor and services 44 44 Federal, Connecticut, or municipal agencies - labor and services 47 45 Items certified for air or water pollution abatement - sales, leases, and rentals of goods 48 50	29	Tangible personal property to persons issued a Farmer Tax Exemption Permit		29	
32 Vessels, machinery, materials, tools, and fuel for commercial fishing 32 33 Out-of-state - leases and rentals 33 41 Out-of-state - leases and rentals 34 52 Out-of-state - leases and rentals 35 53 Out-of-state - leases and rentals 36 54 Out-of-state - leases and rentals 36 55 Out-of-state - leases and rentals 36 56 Motor vehicles or vessels purchased by nonresidents 36 57 Prescription medicines - sales of goods 37 58 Nonprescription medicines - sales of goods 38 59 Charitable or religious organizations - leases and rentals 40 51 Charitable or religious organizations - leases and rentals 44 52 Federal, Connecticut, or municipal agencies - leases and rentals 43 52 Federal, Connecticut, or municipal agencies - leases and rentals of goods 45 50 Trade-ins of all like-kind tragble personal property (See instructions, Form O-88.) 44 52 Taxed goods returned within 90 days at 6% (.06) rate 55 54 Doud plasma, prostheses, etc sales, leases, rentals, or repair services	30	Machinery, its replacement, repair, component and enhancement parts, materials, tools, and fuel for manufacturing		30	
33 Out-of-state - sales of goods 33 43 Out-of-state - labor and services 35 55 Out-of-state - labor and services 35 61 Motor vehicles or vessels purchased by nonresidents 36 77 Prescription medicines - sales of goods 37 81 Nonprescription medicines - sales of goods 38 92 Charitable or religious organizations - leases and rentals 40 94 Charitable or religious organizations - leases and rentals 40 95 Charitable or religious organizations - leases and rentals 44 96 Charitable or religious organizations - leases and rentals 44 97 Federal, Connecticut, or municipal agencies - leaser and rentals 43 94 Federal, Connecticut, or municipal agencies - leaser and rentals of goods 44 96 Items certified for air or water pollution abatement - sales, leases, and rentals of goods 44 97 Nontaxable labor and services 44 98 Services between wholp owned business entities (See instructions, Form O-88.) 56 90 Trade-ins of all like-kind tangible personal property (See instructions, Form O-88.) 56 90<	31	Machinery, materials, tools, and equipment used in commercial printing process or publishing		31	
34 Out-of-state - leases and rentals 34 35 Out-of-state - labor and services 35 36 Motor vehicles or vessels purchased by nonresidents 36 37 Prescription medicines - sales of goods 37 38 Nonprescription medicines and diabetic equipment - sales of goods 38 39 Charitable or religious organizations - sales of goods 39 40 Charitable or religious organizations - labor and services 41 41 Charitable or religious organizations - labor and services 41 42 Federal, Connecticut, or municipal agencies - sales of goods 42 43 Federal, Connecticut, or municipal agencies - labor and services 44 44 Federal, Connecticut, or municipal agencies - labor and services 44 45 Items certified for air or water pollution abatement - sales, leases, and rentals of goods 45 47 Nontaxable labor and services 47 48 Services between wholly owned business entities (See instructions, Form 0-88.) 50 50 Trade-ins of all like-kind tangible personal property (See instructions, Form 0-88.) 58 59 Artices of clothing or honoxerunder \$50 58	32	Vessels, machinery, materials, tools, and fuel for commercial fishing		32	
35 Out-of-state - labor and services 35 36 Motor vehicles or vessels purchased by nonresidents 36 37 Prescription medicines - sales of goods 37 38 Nonprescription medicines and diabetic equipment - sales of goods 38 39 Charitable or religious organizations - sales of goods 39 40 Charitable or religious organizations - leases and rentals 40 41 Charitable or religious organizations - leases and rentals 40 42 Federal, Connecticut, or municipal agencies - leases and rentals 43 43 Federal, Connecticut, or municipal agencies - leases and rentals 44 44 Federal, Connecticut, or municipal agencies - leases and rentals 43 45 Items certified for air or water pollution abatement - sales, leases, and rentals of goods 44 46 Trade-ins of all like-kind tangible personal property (See instructions, Form O-88.) 48 50 Trade-ins of all like-kind tangible personal property (See instructions, Form O-88.) 56 51 Taxed goods returned within 90 days at 6% (OB) rate 55 56 Oxygen, blood plasma, prostheses, etc sales, leases, rentals, or repair services of goods 66 <td< td=""><td>33</td><td>Out-of-state - sales of goods</td><td></td><td>33</td><td></td></td<>	33	Out-of-state - sales of goods		33	
38 Motor vehicles or vessels purchased by nonresidents 36 37 Prescription medicines - sales of goods 37 38 Nonprescription medicines and diabetic equipment - sales of goods 38 39 Charitable or religious organizations - leases and rentals 40 41 Charitable or religious organizations - leases and rentals 40 42 Federal, Connecticut, or municipal agencies - sales of goods 41 43 Federal, Connecticut, or municipal agencies - leases and rentals 43 44 Federal, Connecticut, or municipal agencies - leases, and rentals of goods 44 44 Federal, Connecticut, or municipal agencies - leases, and rentals of goods 44 45 Items certified for air or water polition abatement - sales, leases, and rentals of goods 45 47 Nontaxable labor and services 44 48 Evrices between wholly owned business entities (See instructions, Form 0-88.) 55 50 Trade-ins of all like-kind tangible personal property (See instructions, Form 0-88.) 56 59 Articles of clothing or footwear under \$50 59 60 Material and components for noncommercial production of clothing 63 61 Repa	34	Out-of-state - leases and rentals	►	34	
37 Prescription medicines - sales of goods 37 38 Nonprescription medicines and diabetic equipment - sales of goods 38 40 Charitable or religious organizations - leases and rentals 40 41 Charitable or religious organizations - lease and rentals 40 42 Federal, Connecticut, or municipal agencies - leases and rentals 41 43 Federal, Connecticut, or municipal agencies - leases and rentals 43 44 Federal, Connecticut, or municipal agencies - leases, and rentals 44 45 Items certified for air or water pollution abatement - sales, leases, and rentals of goods 44 46 Items certified for air or water pollution abatement - sales, leases, and rentals of goods 45 46 Nontaxable labor and services 44 50 Trade-ins of all like-kind tangible personal property (See instructions, Form 0-88.) 48 51 Taxed goods returned within 90 days at 6% (.06) rate 52 52 Taxed goods returned within 90 days at 6% (.06) rate 58 54 Printed material for future delivery out of state 58 55 Future alexpenses (Gee instructions, Form 0-88.) 63 56 Goxygen, blood plasma, pro	35	Out-of-state - labor and services		35	
38 Nonprescription medicines and diabetic equipment - sales of goods 38 39 Charitable or religious organizations - sales of goods 39 40 Charitable or religious organizations - leases and rentals 40 41 Charitable or religious organizations - labor and services 41 42 Federal, Connecticut, or municipal agencies - sales of goods 42 43 Federal, Connecticut, or municipal agencies - leases and rentals 43 44 Federal, Connecticut, or municipal agencies - leases, and rentals of goods 44 45 Items certified for air or water pollution abatement - sales, leases, and rentals of goods 45 47 Nontaxable labor and services 44 48 Services between wholly owned business entities (See instructions, Form O-88.) 45 50 Trade-ins of all like-kind tangible personal property (See instructions, Form O-88.) 56 51 Taxed goods returned within 90 days at 6% (06) rate 56 52 Taxed goods returned within 90 days at 6% (06) rate 58 54 Articles of clothing or fontwear under \$50 56 55 Fritted material for future delivery out of state 58 54 Federal expenses (See ins	36	Motor vehicles or vessels purchased by nonresidents	►	36	
39 Charitable or religious organizations - sales of goods 39 40 Charitable or religious organizations - leases and rentals 40 41 Charitable or religious organizations - labor and services 41 42 Federal, Connecticut, or municipal agencies - sales of goods 42 43 Federal, Connecticut, or municipal agencies - labor and services 44 44 Federal, Connecticut, or municipal agencies - labor and services 44 45 Items certified for air or water pollution abatement - sales, leases, and rentals of goods 45 46 Items certified for air or water pollution abatement - sales, leases, and rentals of goods 47 48 Services between wholly owned business entities (See instructions, Form O-88.) 50 50 Trade-ins of all like-kind tangible personal property (See instructions, Form O-88.) 50 51 Taxed oods returned within 90 days at 6% (OB rate 52 52 58 58 53 Articles of clothing or footwear under \$50 59 60 Material and components for noncommercial production of clothing 60 63 Fepair and replacement parts for aircraft, and certain aircraft (See instructions, Form 0-88.) 71 <td< td=""><td>37</td><td></td><td></td><td>37</td><td></td></td<>	37			37	
39 Charitable or religious organizations - leases and rentals 40 40 Charitable or religious organizations - leases and rentals 40 41 Charitable or religious organizations - labor and services 41 42 Federal, Connecticut, or municipal agencies - sales of goods 42 43 Federal, Connecticut, or municipal agencies - leases and rentals 43 44 Federal, Connecticut, or municipal agencies - leases and rentals 43 45 Items certified for air or water pollution abatement - sales, leases, and rentals of goods 44 46 Services between wholly owned business entities (See instructions, Form 0-88.) 47 47 Nontaxable labor and services 47 48 Services between wholly owned business entities (See instructions, Form 0-88.) 50 50 Trade-ins of all like-kind tangible personal property (See instructions, Form 0-88.) 50 51 Taxed goods returned within 90 days at 6% (.06) rate 52 56 Oxygen, blood plasma, prostheses, etc sales, leases, rentals, or repair services of goods 56 58 Printed material for future delivery out of state 58 59 Articles of clothing or footwear under \$50 59	38	Nonprescription medicines and diabetic equipment - sales of goods	►	38	
41 Charitable or religious organizations - labor and services 41 42 Federal, Connecticut, or municipal agencies - sales of goods 42 43 Federal, Connecticut, or municipal agencies - labor and services 43 44 Federal, Connecticut, or municipal agencies - labor and services 44 45 Items certified for air or water pollution abatement - sales, leases, and rentals of goods 45 47 Nontaxable labor and services 44 48 Services between wholly owned business entities (See instructions, Form 0-88.) 46 50 Trade-ins of all like-kind tangible personal property (See instructions, Form 0-88.) 50 51 Taxed goods returned within 90 days at 6% (.06) rate 52 52 Taxed goods returned within 90 days at 6% (.06) rate 52 54 Printed material for future delivery out of state 58 59 Articles of clothing or footwear under \$50 56 60 Material and components for noncommercial production of clothing 63 61 Repair services, repair and replacement parts for aircraft, and certain aircraft (See instructions, Form 0-88.) 71 72 Machinery, equipment, tools, supplies, and fuel used in the biotechnology industry 72	39			39	
42 Federal, Connecticut, or municipal agencies - sales of goods 42 43 Federal, Connecticut, or municipal agencies - leases and rentals 43 44 Federal, Connecticut, or municipal agencies - labor and services 44 45 Items certified for air or water pollution abatement - sales, leases, and rentals of goods 45 47 Nontaxable labor and services 47 48 Services between wholly owned business entities (See instructions, Form O-88.) 50 50 Trade-ins of all like-kind tangible personal property (See instructions, Form O-88.) 50 52 Taxed goods returned within 90 days at 6% (.06) rate 52 54 Printed material for future delivery out of state 58 59 Articles of clothing or footwear under \$50 59 60 Material and components for noncommercial production of clothing 60 61 Future all expenses (See instructions, Form O-88.) 69 71 Certain machinery under the Manufacturing Recovery Act of 1992 (See instructions, Form 0-88.) 71 72 Machinery, equipment, tools, supplies, and fuel used in the biotechnology industry 72 73 Repair and maintenance services (see instructions, Form 0-88.) 73 <t< td=""><td>40</td><td>Charitable or religious organizations - leases and rentals</td><td></td><td>40</td><td></td></t<>	40	Charitable or religious organizations - leases and rentals		40	
43 Federal, Connecticut, or municipal agencies - leases and rentals 43 44 Federal, Connecticut, or municipal agencies - labor and services 44 45 Items certified for air or water pollution abatement - sales, leases, and rentals of goods 45 47 Nontaxable labor and services 47 48 Services between wholly owned business entities (See instructions, Form O-88.) 48 50 Trade-ins of all like-kind tangible personal property (See instructions, Form O-88.) 50 52 Taxed goods returned within 90 days at 6% (.06) rate 52 50 Oxygen, blood plasma, prostheses, etc sales, leases, rentals, or repair services of goods 56 58 Printed material for future delivery out of state 58 59 Articles of clothing or footwear under \$50 59 60 Material and components for noncommercial production of clothing 60 63 Funeral expenses (See instructions, Form O-88.) 69 71 Certain machinery under the Manufacturing Recovery Act of 1992 (See instructions, Form 0-88.) 69 71 Certain machinery equipment, tools, supplies, and fuel used in the biotechnology industry 72 73 Repair and maintenance services and fabrication labor to vessels (41			41	
43 Federal, Connecticut, or municipal agencies - leases and rentals 43 44 Federal, Connecticut, or municipal agencies - labor and services 44 45 Items certified for air or water pollution abatement - sales, leases, and rentals of goods 45 47 Nontaxable labor and services 47 48 Services between wholly owned business entities (See instructions, Form O-88.) 48 50 Trade-ins of all like-kind tangible personal property (See instructions, Form O-88.) 50 52 Taxed goods returned within 90 days at 6% (.06) rate 52 50 Oxygen, blood plasma, prostheses, etc sales, leases, rentals, or repair services of goods 56 58 Printed material for future delivery out of state 58 59 Articles of clothing or footwear under \$50 59 60 Material and components for noncommercial production of clothing 60 63 Funeral expenses (See instructions, Form O-88.) 69 71 Certain machinery under the Manufacturing Recovery Act of 1992 (See instructions, Form 0-88.) 69 71 Certain machinery equipment, tools, supplies, and fuel used in the biotechnology industry 72 73 Repair and maintenance services and fabrication labor to vessels (42	Federal, Connecticut, or municipal agencies - sales of goods	►	42	
45 Items certified for air or water pollution abatement - sales, leases, and rentals of goods 45 47 Nontaxable labor and services 47 48 Services between wholly owned business entities (See instructions, Form O-88.) 48 50 Trade-ins of all like-kind tangible personal property (See instructions, Form O-88.) 50 52 Taxed goods returned within 90 days at 6% (.06) rate 52 50 Soygen, blood plasma, prostheses, etc sales, leases, rentals, or repair services of goods 56 58 Printed material for future delivery out of state 58 59 Articles of clothing or footwear under \$50 59 60 Material and components for noncommercial production of clothing 60 63 Funeral expenses (See instructions, Form O-88.) 63 64 Funeral expenses (See instructions, Form O-88.) 69 71 Certain machinery under the Manufacturing Recovery Act of 1992 (See instructions, Form 0-88.) 71 72 Machinery, equipment, tools, supplies, and fuel used in the biotechnology industry 72 73 Repair and maintenance services (See instructions, Form 0-88.) 73 74 Computer and data processing services (See instructions, Form 0-88.) 74	43			43	
45 Items certified for air or water pollution abatement - sales, leases, and rentals of goods 45 47 Nontaxable labor and services 47 48 Services between wholly owned business entities (See instructions, Form O-88.) 48 50 Trade-ins of all like-kind tangible personal property (See instructions, Form O-88.) 50 52 Taxed goods returned within 90 days at 6% (.06) rate 52 50 Soygen, blood plasma, prostheses, etc sales, leases, rentals, or repair services of goods 56 58 Printed material for future delivery out of state 58 59 Articles of clothing or footwear under \$50 59 60 Material and components for noncommercial production of clothing 60 63 Funeral expenses (See instructions, Form O-88.) 63 64 Funeral expenses (See instructions, Form O-88.) 69 71 Certain machinery under the Manufacturing Recovery Act of 1992 (See instructions, Form 0-88.) 71 72 Machinery, equipment, tools, supplies, and fuel used in the biotechnology industry 72 73 Repair and maintenance services (See instructions, Form 0-88.) 73 74 Computer and data processing services (See instructions, Form 0-88.) 74	44	Federal, Connecticut, or municipal agencies - labor and services		44	
48 Services between wholly owned business entities (See instructions, Form O-88.) 48 50 Trade-ins of all like-kind tangible personal property (See instructions, Form O-88.) 50 52 Taxed goods returned within 90 days at 6% (.06) rate 52 56 Oxygen, blood plasma, prostheses, etc sales, leases, rentals, or repair services of goods 56 58 Printed material for future delivery out of state 58 59 Articles of clothing or footwear under \$50 59 60 Material and components for noncommercial production of clothing 60 61 Funeral expenses (See instructions, Form O-88.) 63 69 Repair services, repair and replacement parts for aircraft, and certain aircraft (See instructions, Form 0-88.) 69 71 Certain machinery under the Manufacturing Recovery Act of 1992 (See instructions, Form 0-88.) 71 72 Repair and maintenance services and fabrication labor to vessels (See instructions, Form 0-88.) 73 74 Computer and data processing services (See instructions, Form 0-88.) 74 75 Renovation and repair services to residential real property (See instructions, Form 0-88.) 74 75 Sales of college textbooks 78 78 Sales of col	45		►	45	
50 Trade-ins of all like-kind tangible personal property (See instructions, Form O-88.) 50 52 Taxed goods returned within 90 days at 6% (.06) rate 52 56 Oxygen, blood plasma, prostheses, etc sales, leases, rentals, or repair services of goods 56 58 Printed material for future delivery out of state 58 59 Articles of clothing or footwear under \$50 59 60 Material and components for noncommercial production of clothing 60 61 Funeral expenses (See instructions, Form 0-88.) 63 62 Repair services, repair and replacement parts for aircraft, and certain aircraft (See instructions, Form 0-88.) 69 71 Certain machinery under the Manufacturing Recovery Act of 1992 (See instructions, Form 0-88.) 71 72 Machinery, equipment, tools, supplies, and fuel used in the biotechnology industry 72 73 Repair and maintenance services and fabrication labor to vessels (See instructions, Form 0-88.) 73 74 Computer and data processing services (See instructions, Form 0-88.) 75 75 Renovation and repair services to residential real property (See instructions, Form 0-88.) 76 75 Sales of college textbooks 78 76 Renovati	47	Nontaxable labor and services		47	
52 Taxed goods returned within 90 days at 6% (.06) rate 52 56 Oxygen, blood plasma, prostheses, etc sales, leases, rentals, or repair services of goods 56 58 Printed material for future delivery out of state 58 59 Articles of clothing or footwear under \$50 59 60 Material and components for noncommercial production of clothing 60 63 Funeral expenses (See instructions, Form 0-88.) 63 69 Repair services, repair and replacement parts for aircraft, and certain aircraft (See instructions, Form 0-88.) 69 71 Certain machinery under the Manufacturing Recovery Act of 1992 (See instructions, Form 0-88.) 71 72 Machinery, equipment, tools, supplies, and fuel used in the biotechnology industry 72 73 Repair and maintenance services (See instructions, Form 0-88.) 73 74 Computer and data processing services (See instructions, Form 0-88.) 74 75 Renovation and repair services to residential real property (See instructions, Form 0-88.) 75 77 Sales of college textbooks 78 78 Sales of college textbooks 78 79 A Other Adjustments - sales of goods (Describe:) A <td>48</td> <td>Services between wholly owned business entities (See instructions, Form O-88.)</td> <td></td> <td>48</td> <td></td>	48	Services between wholly owned business entities (See instructions, Form O-88.)		48	
56 Oxygen, blood plasma, prostheses, etc sales, leases, rentals, or repair services of goods 56 58 Printed material for future delivery out of state 58 59 Articles of clothing or footwear under \$50 59 60 Material and components for noncommercial production of clothing 60 63 Funeral expenses (See instructions, Form O-88.) 63 69 Repair services, repair and replacement parts for aircraft, and certain aircraft (See instructions, Form 0-88.) 69 71 Certain machinery under the Manufacturing Recovery Act of 1992 (See instructions, Form 0-88.) 71 72 Machinery, equipment, tools, supplies, and fuel used in the biotechnology industry 72 73 Repair and maintenance services and fabrication labor to vessels (See instructions, Form 0-88.) 73 74 Computer and data processing services (See instructions, Form 0-88.) 74 75 Renovation and repair services to residential real property (See instructions, Form 0-88.) 77 78 Sales of college textbooks 78 79 Sales of college textbooks 79 79 A Other Adjustments - leases and rentals (Describe:) 79 A Other Adjustments - leases and renta	50	Trade-ins of all like-kind tangible personal property (See instructions, Form O-88.)		50	
58 Printed material for future delivery out of state 58 59 Articles of clothing or footwear under \$50 59 60 Material and components for noncommercial production of clothing 60 63 Funeral expenses (See instructions, Form O-88.) 63 69 Repair services, repair and replacement parts for aircraft, and certain aircraft (See instructions, Form 0-88.) 69 71 Certain machinery under the Manufacturing Recovery Act of 1992 (See instructions, Form 0-88.) 71 72 Machinery, equipment, tools, supplies, and fuel used in the biotechnology industry 72 73 Repair and maintenance services and fabrication labor to vessels (See instructions, Form 0-88.) 73 74 Computer and data processing services (See instructions, Form 0-88.) 74 75 Renovation and repair services to residential real property (See instructions, Form 0-88.) 77 78 Sales of college textbooks 78 79 Sales at x holiday (See instructions, Form 0-88.) 79 A Other Adjustments - labor and services (Describe:) A B Other Adjustments - labor and services (Describe:) A	52	Taxed goods returned within 90 days at 6% (.06) rate		52	
59 Articles of clothing or footwear under \$50 59 60 Material and components for noncommercial production of clothing 60 63 Funeral expenses (See instructions, Form 0-88.) 63 69 Repair services, repair and replacement parts for aircraft, and certain aircraft (See instructions, Form 0-88.) 69 71 Certain machinery under the Manufacturing Recovery Act of 1992 (See instructions, Form 0-88.) 71 72 Machinery, equipment, tools, supplies, and fuel used in the biotechnology industry 72 73 Repair and maintenance services and fabrication labor to vessels (See instructions, Form 0-88.) 73 74 Computer and data processing services (See instructions, Form 0-88.) 74 75 Renovation and repair services to residential real property (See instructions, Form 0-88.) 77 75 Sales of college textbooks 78 79 Sales of college textbooks 78 79 Sales and rentals (Describe:) A 8 Other Adjustments - leases and rentals (Describe:) A 0 Other Adjustments - labor and services (Describe:) C	56	Oxygen, blood plasma, prostheses, etc sales, leases, rentals, or repair services of goods		56	
60 Material and components for noncommercial production of clothing 60 63 Funeral expenses (See instructions, Form 0-88.) 63 69 Repair services, repair and replacement parts for aircraft, and certain aircraft (See instructions, Form 0-88.) 69 71 Certain machinery under the Manufacturing Recovery Act of 1992 (See instructions, Form 0-88.) 71 72 Machinery, equipment, tools, supplies, and fuel used in the biotechnology industry 72 73 Repair and maintenance services and fabrication labor to vessels (See instructions, Form 0-88.) 73 74 Computer and data processing services (See instructions, Form 0-88.) 74 75 Renovation and repair services to residential real property (See instructions, Form 0-88.) 75 77 Sales of college textbooks 78 79 Sales of college textbooks 79 79 Sales of goods (Describe:) A 8 Other Adjustments - leases and rentals (Describe:) B 0 Other Adjustments - labor and services (Describe:) C	58	Printed material for future delivery out of state		58	
60 Material and components for noncommercial production of clothing 60 63 Funeral expenses (See instructions, Form 0-88.) 63 69 Repair services, repair and replacement parts for aircraft, and certain aircraft (See instructions, Form 0-88.) 69 71 Certain machinery under the Manufacturing Recovery Act of 1992 (See instructions, Form 0-88.) 71 72 Machinery, equipment, tools, supplies, and fuel used in the biotechnology industry 72 73 Repair and maintenance services and fabrication labor to vessels (See instructions, Form 0-88.) 73 74 Computer and data processing services (See instructions, Form 0-88.) 74 75 Renovation and repair services to residential real property (See instructions, Form 0-88.) 75 77 Sales of qualifying items to direct payment permit holders 77 78 Sales of college textbooks 78 79 Sales tax holiday (See instructions, Form 0-88.) 79 A Other Adjustments - sales of goods (Describe:) A B Other Adjustments - leases and rentals (Describe:) A C Other Adjustments - labor and services (Describe:) C <td>59</td> <td>Articles of clothing or footwear under \$50</td> <td></td> <td>59</td> <td></td>	59	Articles of clothing or footwear under \$50		59	
69 Repair services, repair and replacement parts for aircraft, and certain aircraft (See instructions, Form 0-88.) ▶ 69 71 Certain machinery under the Manufacturing Recovery Act of 1992 (See instructions, Form 0-88.) ▶ 71 72 Machinery, equipment, tools, supplies, and fuel used in the biotechnology industry ▶ 72 73 Repair and maintenance services and fabrication labor to vessels (See instructions, Form 0-88.) ▶ 73 74 Computer and data processing services (See instructions, Form 0-88.) ▶ 74 75 Renovation and repair services to residential real property (See instructions, Form 0-88.) ▶ 75 77 Sales of qualifying items to direct payment permit holders ▶ 77 78 Sales of college textbooks ▶ 78 79 Sales tax holiday (See instructions, Form 0-88.) ▶ 79 A Other Adjustments - leases and rentals (Describe:) ▶ A B Other Adjustments - labor and services (Describe:) ▶ C	60			60	
71 Certain machinery under the Manufacturing Recovery Act of 1992 (See instructions, Form 0-88.) 71 72 Machinery, equipment, tools, supplies, and fuel used in the biotechnology industry 72 73 Repair and maintenance services and fabrication labor to vessels (See instructions, Form 0-88.) 73 74 Computer and data processing services (See instructions, Form 0-88.) 74 75 Renovation and repair services to residential real property (See instructions, Form 0-88.) 75 77 Sales of qualifying items to direct payment permit holders 77 78 Sales of college textbooks 78 79 Sales tax holiday (See instructions, Form 0-88.) 79 A Other Adjustments - sales of goods (Describe:) A B Other Adjustments - leases and rentals (Describe:) B C Other Adjustments - labor and services (Describe:) B	63	Funeral expenses (See instructions, Form O-88.)		63	
72 Machinery, equipment, tools, supplies, and fuel used in the biotechnology industry 72 73 Repair and maintenance services and fabrication labor to vessels (See instructions, Form 0-88.) 73 74 Computer and data processing services (See instructions, Form 0-88.) 74 75 Renovation and repair services to residential real property (See instructions, Form 0-88.) 75 77 Sales of qualifying items to direct payment permit holders 77 78 Sales of college textbooks 78 79 Sales tax holiday (See instructions, Form 0-88.) 79 A Other Adjustments - sales of goods (Describe:) A B Other Adjustments - labor and services (Describe:) B C Other Adjustments - labor and services (Describe:) C	69	Repair services, repair and replacement parts for aircraft, and certain aircraft (See instructions, Form 0-88.)		69	
73 Repair and maintenance services and fabrication labor to vessels (See instructions, Form 0-88.) 73 74 Computer and data processing services (See instructions, Form 0-88.) 74 75 Renovation and repair services to residential real property (See instructions, Form 0-88.) 75 77 Sales of qualifying items to direct payment permit holders 77 78 Sales of college textbooks 78 79 Sales tax holiday (See instructions, Form 0-88.) 79 A Other Adjustments - sales of goods (Describe:) A B Other Adjustments - leases and rentals (Describe:) B C Other Adjustments - labor and services (Describe:) C	71	Certain machinery under the Manufacturing Recovery Act of 1992 (See instructions, Form 0-88.)		71	
74 Computer and data processing services (See instructions, Form 0-88.) ▶ 74 75 Renovation and repair services to residential real property (See instructions, Form 0-88.) ▶ 75 77 Sales of qualifying items to direct payment permit holders ▶ 77 78 Sales of college textbooks ▶ 78 79 Sales tax holiday (See instructions, Form 0-88.) ▶ 79 A Other Adjustments - sales of goods (Describe:) ▶ A B Other Adjustments - leases and rentals (Describe:) ▶ B C Other Adjustments - labor and services (Describe:) ▶ C	72	Machinery, equipment, tools, supplies, and fuel used in the biotechnology industry		72	
75 Renovation and repair services to residential real property (See instructions, Form O-88.) 75 77 Sales of qualifying items to direct payment permit holders 77 78 Sales of college textbooks 78 79 Sales tax holiday (See instructions, Form 0-88.) 79 A Other Adjustments - sales of goods (Describe:) A B Other Adjustments - leases and rentals (Describe:) B C Other Adjustments - labor and services (Describe:) C	73	Repair and maintenance services and fabrication labor to vessels (See instructions, Form 0-88.)		73	
77 Sales of qualifying items to direct payment permit holders ▶ 77 78 Sales of college textbooks ▶ 78 79 Sales tax holiday (See instructions, Form 0-88.) ▶ 79 A Other Adjustments - sales of goods (Describe:) ▶ A B Other Adjustments - leases and rentals (Describe:) ▶ B C Other Adjustments - labor and services (Describe:) ▶ C	74	Computer and data processing services (See instructions, Form 0-88.)	►	74	
78 Sales of college textbooks ▶ 78 79 Sales tax holiday (See instructions, Form 0-88.) ▶ 79 A Other Adjustments - sales of goods (Describe:) ▶ A B Other Adjustments - leases and rentals (Describe:) ▶ B C Other Adjustments - labor and services (Describe:) ▶ C	75	Renovation and repair services to residential real property (See instructions, Form O-88.)		75	
79 Sales tax holiday (See instructions, Form 0-88.) ▶ 79 A Other Adjustments - sales of goods (Describe:) ▶ A B Other Adjustments - leases and rentals (Describe:) ▶ B C Other Adjustments - labor and services (Describe:) ▶ C	77	Sales of qualifying items to direct payment permit holders		77	
A Other Adjustments - sales of goods (Describe:) ▶ A B Other Adjustments - leases and rentals (Describe:) ▶ B C Other Adjustments - labor and services (Describe:) ▶ C	78	Sales of college textbooks		78	
B Other Adjustments - leases and rentals (Describe:) ▶ B C Other Adjustments - labor and services (Describe:) ▶ C	79	Sales tax holiday (See instructions, Form 0-88.)		79	
C Other Adjustments - labor and services (Describe:) ► C	А	Other Adjustments - sales of goods (Describe:)	►	Α	
	В	Other Adjustments - leases and rentals (Describe:)	►	В	
Total Deductions (Enter here and on Line 8 on the front of this return.)	С	Other Adjustments - labor and services (Describe:)		С	
		Total Deductions (Enter here and on Line 8 on the front of this return)			

Instructions for Form OS-114, Sales and Use Tax Return

Filing Instructions

You must use **blue or black ink only** to complete your return.

You must complete and file Form OS-114 even if no sales were made or no tax is due. Use the preprinted tax return the Department of Revenue Services (DRS) mailed to you.

If you are filing an **amended return**, check the box on the return.

Due Date: Form OS-114 is due on or before the last day of the month following the end of the filing period. The return must be postmarked on or before the due date. A return is filed timely if received or if the date shown by the U.S. Postal Service cancellation mark is on or before the last day of the month following the filing period shown on the return. If the due date falls on a Saturday, Sunday or legal holiday, the next business day is the due date.

Taxpayer Information: Verify that the correct Connecticut Tax Registration Number and period ending appear on the return.

Verify that the mailing address on the front of the return is correct. If you have changed your **mailing address or trade name**, check the box and enter your new mailing address or trade name in the space provided.

If you have changed your **physical location**, check the box and enter your new location in the space provided.

If you are permanently out of business, check the box and enter your last business day.

Return and Remittances: We will return improperly completed returns or unsigned checks.

Make your check payable to: **Commissioner of Revenue Services**. DRS may submit your check to your bank electronically.

Write your **Connecticut Tax Registration Number** on the check.

Mail the return and payment in the enclosed self-addressed envelope.

Deductions: You **must itemize** all deductions claimed on the back of the return.

Rounding: You must round off cents to the nearest whole dollar on your returns and schedules. However, if you need to add two or more amounts to compute the amount to enter on a line, include cents and round off only the total. If you do not round, DRS will disregard the cents.

Alternative Method: Use this alternative method to determine amounts for Lines 1, 2, and 3 if you do not account for sales tax separately from gross receipts.

Step 1: Deduct the total of all exempt sales from gross receipts.

Step 2: For receipts subject to the 6% tax rate, multiply the remaining balance by 94.3% (.943).

Step 3: Add back the amount subtracted for exempt sales.

Step 4: Enter total on appropriate gross receipts line (Line 1, 2, or 3).

Successor's Liability: The purchaser of a business is liable for the taxes of the predecessor to the extent of the purchase price unless the purchaser obtains **Form AU-712**, *Tax Clearance Certificate*, from DRS. (See Conn. Gen. Stat. §12-424(2).)

Responsible Person Liability: Responsible persons may be held liable for sales and use taxes incurred by their business under Conn. Gen. Stat. §12-414a.

For More Information: If you have any questions, contact the Taxpayer Services Division at 860-297-5962 (from anywhere) or 1-800-382-9463 (in-state) or visit the DRS Web site at **www.ct.gov/DRS**

TTY, TDD, and Text Telephone users only may transmit inquiries anytime by calling 860-297-4911.

Line Instructions

- Line 1 Enter total gross receipts from the sale of tangible personal property.
 - (a) Include receipts from:
 - Sales of cigarettes and motor vehicle fuel;
 - Tax-exempt sales;
 - Total credit sales;
 - Federal and state excise taxes and state petroleum products gross earnings tax;
 - · Sales of heating fuel, electricity, and gas; and
 - Shipping and delivery charges.
 - (b) Exclude from Line 1 receipts from:
 - Installment payments from conditional or credit sales previously reported;
 - · Sales and use taxes;
 - Sales of real estate; and
 - Commissions received, except sales agents services.
- Line 2 Enter total gross receipts from the leasing and renting of tangible personal property. Include receipts from:
 - Royalties or periodic payments received;
 - Maintenance charges;
 - · Cancellation charges;
 - Installation charges; and
 - Shipping and delivery charges.

Line 3 Enter total gross receipts derived from the rendering of all services, including but not limited to:

- a. Computer and data processing services;
- b. Credit information and reporting services;
- c. Employment agencies and agencies providing personnel services;
- d. Private investigation, protection, patrol work, watchman, and armored car services, excluding services of off-duty police officers and off-duty firefighters;
- e. Painting and lettering services;
- f. Photographic studio services;
- g. Telephone answering services;
- h. Stenographic services;
- i. Services to existing industrial, commercial, or income-producing real property;
- j. Business analysis, management, management consulting, and public relations services;
- k. Piped-in music services;
- I. Flight instruction and chartering services by a certified air carrier;
- m. Motor vehicle repair services;
- n. Motor vehicle parking excluding valet parking at any airport;
- o. Radio or television repair services;
- p. Furniture reupholstering and repair services;
- q. Repair services to electrical or electronic devices;
- r. Lobbying or consulting services;
- s. Sales agent services for selling tangible personal property, excluding auctioneer services;
- t. Locksmith services;
- Advertising or public relations services not related to the development of media advertising or cooperative direct mail advertising;
- v. Landscaping and horticulture services;
- w. Window cleaning services;

- x. Maintenance services;
- y. Janitorial services;
- z. Exterminating services;
- aa. Swimming pool cleaning and maintenance services;
- bb.Renovation and repair services to other than industrial, commercial, or income-producing real property;
- cc. Miscellaneous personal services (SIC Industry Group 729 or NAICS 532220, 812191, 812199, and 812990), excluding services by licensed massage therapists or licensed electrologists;
- dd. Repair or maintenance services to tangible personal property including any contract of warranty or service related to the item;
- ee. Business analysis, management, or management consulting services rendered by a general partner or an affiliate to a limited partnership;
- ff. Health and athletic club services;
- gg. Telecommunications services;
- hh. Community antenna television services;
- Noncommercial vessel storage or mooring charges (exclusive of the period from November 1 through April 30);
- jj. Prepaid telephone calling service; and
- kk. Furnishing of space for storage.
- Line 4 Enter gross purchases of tangible personal property subject to use tax.
- Line 5 Enter gross lease and rental payments subject to use tax.
- Line 6 Enter gross payments for services subject to use tax.
- Line 7 Enter total of Lines 1 through 6.
- Line 8 Enter deduction total from the Total Deductions line on the back of the return. If you claim deductions on Line 8, you must enter an amount on the appropriate deduction line(s) on the back of the return.
- Line 9 Subtract Line 8 from Line 7 and enter the difference. (Not less than zero)
- Line 10 Multiply the amount on Line 9 by the 6% tax rate (.06).
- Line 11 For amended returns only, enter the tax paid on any prior return(s) filed for the period.
- Line 12 Subtract Line 11 from Line 10 and enter the difference.
- Line 13 Interest: If this is a late or amended return, interest is computed at the rate of 1% per month, or fraction of a month, from the due date until the date of payment. Interest is based on the amount that should have been remitted on time.

Penalty for failure to pay tax when due: 15% (.15) of the tax due or \$50, whichever is greater.

Penalties for late electronic funds transfer (EFT) payments are:

- 2% (.02) of the tax due for EFT payments not more than 5 days late;
- 5% (.05) for EFT payments more than 5 days but not more than 15 days late; **and**
- 10% (.10) for EFT payments more than 15 days late.

Line 14 Add Line 12 and Line 13 and enter the total.

Deductions

DRS may require certificates from purchasers to support exempt sales. The term *sales* includes services, leases, and rentals.

- Lines Sales for resale. Enter total sales made during the period
- **15 17** for which resale certificates have been accepted.
- Line 18 Sales of all newspapers and subscription sales of magazines and puzzle magazines.
- Line 19 Sales of commercial trucks (including tractors and semitrailers) with gross vehicle weight rating over 26,000 pounds or operated actively and exclusively for carriage of interstate freight, under a certificate or permit issued by the Interstate Commerce Commission or its successor agency.
- Line 21 Sales of food products for human consumption, vegetable seeds, and food sold through vending machines and sales of certain nonfood products purchased with food stamps. Food does not include alcoholic beverages, soda, candy, gum, tobacco products, or food prepared for immediate consumption at or near the seller's location.
- Line 23 Sales of fuel for motor vehicles. Enter the sales of gasoline and diesel fuels on which the Connecticut motor vehicle fuels tax has been paid.
- Line 24 Sales of heating fuel, electricity, and gas for use in any residential dwelling.
- Line 25 Sales of electricity to businesses of \$150 or less per month.
- Line 26 Sales of heating fuel, gas, and electricity to agricultural producers and manufacturers when 75% or more of the heating fuel, gas or electricity is consumed in a building or location used for agricultural production or manufacturing.
- Line 27 Sales of aviation fuel used exclusively for aviation purposes.
- Line 29 Sales of tangible personal property for exclusive use in agricultural production if a copy of Form OR-248, Farmer Tax Exemption Permit, was provided.
- Line 30 Sales of machinery and its replacement, repair, component and enhancement parts, materials, tools, and fuel for manufacturing production. Sales of machinery and replacement, repair, component, and enhancement parts, parts to build machinery, used directly in the manufacturing process. Sales of materials, tools, and fuel used directly in an industrial plant in the manufacturing process or in furnishing gas, water, steam, or electricity when delivered to consumers through mains, lines or pipes. See also Line 71.
- Line 31 Sales of machinery, materials, tools, equipment, and supplies used predominantly in the production of printed material by a commercial printer or in a related printing production process including publishing.
- Line 32 Sales for commercial fishing. Sales of vessels, machinery, or equipment for exclusive use on commercial fishing vessels. Sales of materials, tools, and fuel used directly in commercial fishing.

Lines Sales in interstate and foreign commerce where delivery

- **33 34** was provided by seller to a point outside of Connecticut, irrespective of transportation facilities involved.
- Line 35 Out-of-state sales of services when the benefit of the services is exclusively realized outside this state.
- Line 36 Sales of motor vehicles or vessels purchased by nonresidents. Sales of motor vehicles or vessels are exempt from tax when the purchaser is not a resident of this state and does not maintain a permanent place of abode in this state, provided the motor vehicle or vessel is not presented for registration with the Department of Motor Vehicles in this state.

- Line 37 Sales of medicines, syringes, and needles by prescription.
- Line 38 Sales of nonprescription medicines. The exemption includes items used in or on the body: vitamin or mineral concentrates; dietary supplements; natural or herbal medicines; cough, cold or allergy medicines; antihistamines; laxatives; antidiarrheal medicines; analgesics; antibiotic, antiviral, and antifungal medicines; antiseptics; astringents; anesthetics; steroidal medicines; anthelmintics; emetics and antiemetics; antacids; and eye, ear, or nose medications. Test strips, tablets, lancets, and glucose monitoring equipment for diabetes, and any replacement, repair, and enhancement parts for the equipment are also exempt. Excluded from the exemption are cosmetics, dentifrices, mouthwash, shaving and hair care products, soaps, and deodorants.
- Lines Sales to exempt charitable or religious organizations
- **39 41** under I.R.C. §501(c)(3) or cemetery organizations exempt under I.R.C. §501(c)(13) if the organization furnishes a valid exemption certificate.
- Lines Sales to governmental agencies. Enter sales to the United
- 42 44 States, State of Connecticut, or any political subdivision or agency thereof, including public schools, police, fire departments, etc.
- Line 45 Sales of certified items for air or water pollution abatement. Enter the sales of tangible personal property or supplies to be incorporated into or used and consumed in facilities whose primary purpose is the reduction, control or elimination of air or water pollution, certified as approved for this purpose by the Commissioner of the Department of Environmental Protection.
- Line 47 Nontaxable labor and service charges included in Line 3 but not deductible on another line of this return. Example: Labor on new construction.
- Line 48 Sales of services between wholly-owned business entities. The exemption applies to services between entities, including entities other than corporations, where either entity owns a 100% controlling interest in the other. Business entities include corporations, trusts, estates, partnerships, limited partnerships, limited liability partnerships, limited liability companies, sole proprietorships, nonstock corporations, and federally recognized indian tribes. The exemption also applies to telecommunications services and community antenna television services. Note that a business entity cannot purchase services on resale when the services are purchased for resale to another affiliate.
- Line 50 Trade-ins. Enter total trade-in allowance on any like-kind item of tangible personal property. All trade-ins, other than motor vehicles, farm tractors, snowmobiles, vessels, aircraft, and certain construction equipment, must be intended for resale.
- Line 52 Returned goods taxed at 6%. Enter goods returned for credit within 90 days of date of sale.
- Line 56 Sales of oxygen, blood, artificial devices, crutches, and wheelchairs. Enter sales of oxygen, blood or blood plasma, prostheses or the sales or repair services of crutches, walkers, wheelchairs, inclined stairway chairlifts, etc., vital life support equipment, and replacement, repair, and enhancement parts for this equipment.
- Line 58 Sales of printed material delivered to Connecticut where purchaser has certified it will be delivered for use out of state within 30 days.

- Line 59 Sales of clothing or footwear under \$50 each. This exemption does not apply to purchases of: special clothing or footwear primarily designed for athletic activity or protective use; jewelry, handbags, luggage, wallets, umbrellas, watches, and similar items carried on or about the human body.
- Line 60 Sales of cloth and components and yarn used in the noncommercial production of clothing.
- Line 63 Funeral expenses. Enter sales of caskets used for burials and cremation and the first \$2,500 of tangible personal property for each funeral.
- Line 69 Sales of aircraft having a maximum certificated take-off weight of 6,000 lbs or more and repair or replacement parts and repair services exclusively for use in such aircraft owned or leased by a certificated air carrier, or in significant overhauling or rebuilding of aircraft on a factory basis.
- Line 71 Materials, tools, fuels, and machinery and equipment to be used primarily in manufacturing, as described in the Manufacturing Recovery Act of 1992. Multiply applicable gross receipts by 50% (.50) and enter.
- Line 72 Sales of machinery, equipment, supplies, tools, and fuel used directly in the biotechnology industry.
- Line 73 Sales of fabrication labor and repair and maintenance services for vessels. Vessel means every description of watercraft, other than seaplane.
- Line 74 Computer and data processing services taxable at 1%. Multiply the applicable gross receipts by 83.33% (.8333) and enter. Internet access services are not taxable.
- Line 75 Renovation and repair services to residential property. Paving, painting or staining, wallpapering, roofing, siding, and exterior sheet metal work services to other than industrial, commercial or income-producing real property.
- Line 77 Sales to direct payment permit holders. Direct payment permits allow taxpayers to pay use tax on certain purchases directly to DRS, rather than paying sales or use taxes to vendors.
- Line 78 Sales of college textbooks to full-time or part-time students enrolled at institutions of higher education, with presentation of valid student identification cards. The exemption applies only to new and used books and related workbooks required or recommended for courses. Effective July 1, 2005, the exemption for sales of college text books is extended to sales to full and part-time students enrolled at private occupational schools.
- Line 79 Sales tax holiday: Enter total receipts from the sale of: Clothing or footwear under \$300 nontaxable for one week per year. In 2005, the week is from August 21 through August 27; and

Residential weatherization products. A sales tax holiday was enacted that runs from November 25, 2005, through April 1, 2006.

Lines A, Other adjustments: Explain fully. On the applicable line,

B, and C enter and describe any other deductions not enumerated. For example, include on these lines: Sales to senior centers or sales made by eleemosynary nonprofit organizations of not more than \$20. For a complete list of sales and use tax exemptions, see Conn. Gen. Stat. §12-412.

Form OP-186



Connecticut Individual Use Tax Return

For the year January 1 -

December 31, 2005

Your First Name and Middle Initial	Last Name			Your Social Security Number
If a Joint Return, Spouse's First Name and Middle Initial	Last Name			Spouse's Social Security Number
Home Address Number and Street			PO Box	For Department Use Only
City, Town or Post Office		State	ZIP Code	

Use this form to report purchases of goods or services subject to Connecticut use tax for calendar year 2005. Use the form to report either a single transaction or multiple transactions for the same calendar year. Instead of using this form, you may use Line 15 on Form CT-1040, Line 7 on Form CT-1040EZ, Line 17 on Form CT-1040NR/PY, or Line 9 on the Telefile worksheet to report your use tax.

Name and ID: Enter your name and Social Security Number (SSN) at the top of this form, and if applicable, your spouse's name and SSN. You may file either a separate or a joint return regardless of your filing status for income tax purposes.

Calendar Year: You may file more than one form for a given calendar year, but do not combine transactions for different years.

		5	0	· ·			
Part I.	Column 1:	Enter the month, day, and year o	f the purchases	3.	Column	5:	Μ
	Column 2:	Enter a brief description of the	e taxable item	s or			th
		services purchased, such as jew	elry, a boat, et	c.	Column	6:	Er
	Column 3:	Enter the name of the retailer from	m which the ite	m or			ju
		service was purchased.			Column	7:	Sı
	Column 4:	Enter the purchase price.					ar

Column 5: Multiply the purchase price in Column 4 by 6% (.06) or the applicable rate, and enter the result.
Column 6: Enter the tax, if any, correctly paid to another jurisdiction on the taxable item purchased.
Column 7: Subtract the amount entered in Column 5 and enter the amount entered in Column 5.

amount entered in Column 5 and enter the difference. Calculate Total Amount Due. (If less than zero, enter 0, and do not file this form.)

Column 1	Column 2	Column 3	Column 4	Column 5	Column 6	Column 7
Date of Purchase	Description of Goods or Services	Retailer or Service Provider	Purchase Price	CT Tax Due (.06 X Col. 4)*	Tax Paid to Another Jurisdiction	Balance Due (Col. 5 minus Col. 6 but not less than zero)
			-			
If no use ta	ax is due, you are not requi	ed to file a use tax return.		1 1		
*See Quest	ion 4 on the back of this form fo	r information about tax rates	on certain servic	es.	Total Tax 🕨	00
Penalty: Fo	or failure to pay tax when due -	10% (.10) of the tax due.			Penalty 🕨	00
	or late payment - 1% (.01) of ta	-	of a month, from	due date.	Interest 🕨	00
Ad	ditional interest accrues on the	e 16th day of each month.		Total A	mount Due 🕨	00

Part II. Check one of the following, whichever applies:

A. This return represents all purchases subject to use tax made during the calendar year listed above.

B. **This return represents one of the following:**

A single taxable purchase made during the calendar year listed above;

Multiple taxable purchases made through a date prior to the end of the calendar year listed above; or

A subsequent return for the calendar year listed above for items not previously reported.

Do not mail this return with your income tax return. A separate check must accompany this return. Make check or money order payable to: **Commissioner** of **Revenue Services**. Write **2005 Individual Use Tax** on your check or money order. Writing your SSN(s) (optional) on the front of your check ensures accuracy and timeliness in processing your payment. The Department of Revenue Services (DRS) may submit your check to your bank electronically. Mail this return with check or money order to: Department of Revenue Services, PO Box 2973, Hartford CT 06104-2973.

Due Date: This return may be filed at the time of purchase, but not later than April 15 for purchases made during the preceding calendar year. Do not file this return for use tax that was already paid on a motor vehicle, snowmobile, vessel, or aircraft upon registration.

Declaration: I declare under penalty of law that I have examined this return (including any accompanying schedules and statements) and, to the best of my knowledge and belief, it is true, complete, and correct. I understand the penalty for willfully delivering a false return or document to DRS is a fine of not more than \$5,000, or imprisonment for not more than five years, or both. The declaration of a paid preparer other than the taxpayer is based on all information of which the preparer has any knowledge.

	Your Signature	Date	Spouse's Signature	Date
Sign Here				
Keep a copy for your	Paid Preparer's Signature		Date	Preparer's SSN or PTIN
	Firm Name and Address			Federal Employer ID Number

Q & A on the Connecticut Individual Use Tax

Here are answers to some commonly-asked questions about the Connecticut use tax. Understanding use tax provisions is important because failure to comply can result in payment of interest and penalties. You must pay the Connecticut use tax on taxable goods and services when a Connecticut merchant fails to collect Connecticut sales tax from you or when you purchase taxable goods or services for use in Connecticut from an out-of-state merchant.

1. What is the use tax?

Use tax is the tax you pay when Connecticut sales tax is not paid to a retailer. The use tax is complementary to the sales tax. Together, the sales and use taxes act to tax Connecticut purchasers equally, whether they purchase goods and services within or without Connecticut.

2. On what kinds of goods or services must I pay use tax?

You must pay use tax on taxable tangible personal property, whether purchased or leased. Examples of taxable tangible personal property include items of clothing costing \$50 or more, automobiles, appliances, furniture, jewelry, cameras, VCRs, computers, and computer software. Some taxable services include repair services to your television, motor vehicle, or computer; landscaping services for your home; and reupholstering services for your household furniture.

3. Are there exemptions from the use tax?

Yes. Some examples are items of clothing that cost less than \$50 or repair and maintenance services to vessels.

Additionally, use tax does not apply to sales of residential weatherization products during the period that begins on November 25, 2005, and ends on April 1, 2006.

4. What is the use tax rate?

In general, the use tax rate for purchases of taxable goods or services is 6%. However, computer and data processing services are taxed at 1%.

5. What if a Connecticut retailer doesn't collect tax from me on a sale of taxable goods or services?

You must report the use tax liability on your Connecticut income tax return, Form CT-1040EZ, Connecticut EZ Resident Income Tax Return, Form CT-1040, Connecticut Resident Income Tax Return, Form CT-1040NR/PY, Connecticut Nonresident or Part-Year Resident Income Tax Return, Connecticut Telefile Tax Return, or Form OP-186, Connecticut Individual Use Tax Return, for purchases made during the preceding calendar year.

6. When must individuals pay the use tax?

You must file your Connecticut income tax return by April 15 for the preceding calendar year. If you are not required to file a Connecticut income tax return, you must pay the use tax using Form OP-186. You may file Form OP-186 for the entire year or you may file several returns throughout the year, but, in either case, Form OP-186 is due by April 15 for the preceding calendar year. If the purchases are made in connection with a trade or business carried on by an individual, see Question 12.

7. What if I buy taxable goods or services from an out-of-state mail-order company, television shopping channel, or computerized shopping service and no Connecticut tax is charged by the vendor?

If you buy goods or services for use in Connecticut, you must report the use tax liability on your Connecticut income tax return or Form OP-186 for purchases you made during the preceding calendar year.

8. What if I buy taxable goods or services in another state and the vendor charges sales tax for the other state?

If the goods or services were purchased for use in Connecticut, and you have taken title to the goods outside Connecticut, and the tax correctly paid to the other state is less than the Connecticut tax, you must report and pay the use tax. Your use tax is the difference between the Connecticut tax and the tax paid to the other state. If the tax paid to the other state is equal to or more than the Connecticut tax, you owe no use tax to Connecticut. There is no refund for tax paid to another state when that state's tax rate exceeds 6%. **Example**: You purchased a \$1,000 refrigerator in another state, and paid a \$50 tax to that state. If you bought the refrigerator for use in Connecticut, you owe Connecticut use tax. The Connecticut tax of \$60 is reduced to \$10 after allowing \$50 credit for the tax paid to the other state. If no tax was paid to the other state, Connecticut use tax is \$60.

9. Is an out-of-state merchant misleading me if he tells me I do not need to pay Connecticut use tax?

Yes. While you may not have to pay sales tax in the state where you bought the goods or services, you **must** pay Connecticut use tax on taxable goods or services purchased for use in Connecticut.

10. Do I owe Connecticut use tax on all my out-of-state purchases of taxable goods and services?

No. If all the items you purchased and **brought into** Connecticut at one time total \$25 or less, you do not have to pay Connecticut use tax. The \$25 exemption does not apply to items **shipped or mailed** to you.

11. Can an out-of-state business, such as a mail-order company, collect Connecticut use tax on taxable goods that are mailed or delivered into Connecticut?

Yes. If the business is registered to collect Connecticut use tax, it must collect the tax from you. If the business is not registered, then you must report and pay the tax yourself.

12. Does a person engaged in a trade or business have to pay use tax on purchases made for the trade or business?

Yes. If the person makes taxable purchases of goods or services out-of-state for use in a trade or business (such as office furniture, computers, and supplies), that person should be registered with DRS for business use tax purposes and report purchases on Form **OS-114**, *Sales and Use Tax Return*. (See **Informational Publication 2003(31)**, *Q & A on the Connecticut Use Tax for Businesses and Professions*.)

- 13. What are the penalties and interest for not paying the use tax? The penalty is 10% of the tax due. Interest is charged at the rate of 1% per month from the due date of the tax return. There are also criminal sanctions for willful failure to file a tax return.
- 14. What are the use tax filing requirements for motor vehicles, snowmobiles, vessels, and aircraft?

Generally, if the item is not purchased from a retailer, the Connecticut Department of Motor Vehicles collects the use tax when you register a motor vehicle, snowmobile, or vessel. You must report the use tax liability on aircraft on your Connecticut income tax return or on Form OP-186. If you do not intend to register your motor vehicle, snowmobile, or vessel immediately after you purchase it, you must report the use tax liability for purchases made during the prior calendar year on your Connecticut income tax return or Form OP-186. If the purchase is made in connection with a trade or business carried on by an individual, see Question 12.

15. On what amount should the use tax be calculated?

Calculate the use tax by multiplying the total cost of the taxable goods or services purchased, including separately stated charges such as shipping and handling, by the tax rate (generally 6%).

For More Information: Forms and publications are available by calling 860-297-4753 (from anywhere), or 1-800-382-9463 (in-state) and select Option 2. TTY, TDD, and Text Telephone users only may transmit inquiries anytime by calling 860-297-4911. Internet: preview and download forms and publications from the DRS Web site at www.ct.gov/DRS

Department of Revenue Services State of Connecticut 25 Sigourney Street Hartford CT 06106-5032

(Rev. 01/05)

CERT-100

Materials, Tools, and Fuel

General Purpose: The purchaser of materials, tools, and fuel uses this certificate to establish that the item(s) being purchased will be used directly in:

- An industrial manufacturing plant in the actual fabrication of a product to be sold;
- Furnishing power to an industrial manufacturing plant; or
- Furnishing gas, water, steam, or electricity when delivered to consumers through mains, lines, pipes, or bottles.

Whether or not the materials, tools, and fuel will be used in Connecticut, charges for those materials, tools, and fuel when used as indicated above are not subject to sales and use taxes.

If the materials, tools, or fuel are not used in the manner described above, a purchaser who claimed an exemption owes use tax on the total price of any items purchased under this exemption.

Statutory Authority: Conn. Gen. Stat. §12-412(18); Conn. Agencies Regs. §12-412(18)-1.

Instructions for the Purchaser: An owner or officer of a business purchasing materials, tools, or fuel for use in the manner described above can sign and issue this certificate to advise the seller of these items that the purchase is exempt. Issue this certificate only for materials, tools, or fuel, as defined in Conn. Agencies Regs. §12-412(18)-1. Keep a copy of the certificate and records that substantiate the information entered on this certificate for at least six years from the date it is issued. If you do not have a Connecticut tax registration number, enter the tax registration number assigned by another state and identify the state.

Instructions for the Seller: Acceptance of this certificate, when properly completed, relieves the seller from the burden of proving that the sale and storage, use, or other consumption, of the materials, tools, or fuel is not subject to sales and use taxes. The certificate is valid only if taken in good faith from a person who is purchasing materials, tools, or fuel for use in the actual fabrication of finished products to be sold, in furnishing power to an industrial manufacturing plant, or in furnishing gas, water, steam, or electricity to consumers through mains, lines, pipes, or bottles. For example, the good faith of the seller will be questioned if the seller knows of facts that suggest the purchaser is not engaged in fabrication or that the materials, tools, or fuel will not be used directly in actual fabrication of finished products to be sold. Keep this certificate and bills or invoices to the purchaser for at least six years from the date of the purchase. The bills, invoices, or records covering all purchases made under this certificate must be marked to indicate this was an exempt purchase. The words "Exempt under CERT-100" satisfy the requirement.

This certificate can be used for individual exempt purchases, in which event the purchaser must check the box marked "Certificate for One Purchase Only." The certificate can also be used for a continuing line of exempt purchases, in which event the purchaser must check the box marked "Blanket Certificate." A blanket certificate remains in effect for a three-year period unless the purchaser revokes it in writing before the period expires.

Name of Purchaser	Address	CT Tax Registration Number (<i>If none, explain</i>)	Federal Employer ID #
Name of Seller	Address	CT Tax Registration Number (<i>If none, explain</i>)	Federal Employer ID #
Check One Box			•
🗖 Blanket Certifi	cate Certificate for	One Purchase Only	
Check Appropriate Box and Provide Write	ten Description of Each Item Purch	ased	
☐ Materials	□ Tools □ Fuel		
Description			

The item(s) described on the front are materials, tools, or fuel as defined in Conn. Agencies Regs. §12-412(18)-1 to be used directly in:

- An industrial manufacturing plant in the actual fabrication of a product to be sold;
- Furnishing power to an industrial manufacturing plant; or
- Furnishing gas, water, steam, or electricity when delivered to consumers through mains, lines, pipes, or bottles.

In accordance with Conn. Agencies Regs. \$12-412(18)-1, the purchase of these item(s) is exempt from sales and use taxes.

Declaration: I declare under penalty of law that I have examined this return or document (including any accompanying schedules and statements) and, to the best of my knowledge and belief, it is true, complete, and correct. I understand the penalty for willfully delivering a false return or document to DRS is a fine of not more than \$5,000, or imprisonment for not more than five years, or both.

Name of Purchasing Company

By:

Authorized Signature of Owner or Officer

Title

CERT-101

Machinery, Component Parts, and Replacement and Repair Parts of Machinery Used Directly in a Manufacturing Process

General Purpose: This certificate is used by the purchaser of:

- Machinery to be used directly in the manufacturing production process;
- Component parts and contrivances used or required to control, regulate, or operate the machinery, or to enhance or alter its productivity or functionality;
- All replacement and repair parts for this machinery or its component parts and contrivances; **or**
- Any parts of a machine purchased exclusively to assemble into a machine to be used directly in a manufacturing production process. These parts will be assembled into a machine by the purchaser or someone acting on behalf of the purchaser.

Whether or not the machinery, component parts and contrivances, or replacement and repair parts of a machine will be used in Connecticut, charges for the machinery, component parts and contrivances, or replacement and repair parts when used as indicated above are not subject to sales and use taxes.

If the machinery, component parts and contrivances, or replacement and repair parts of a machine are not used in the manner described above, a purchaser who claimed an exemption owes use tax on the total price of any items purchased under this exemption.

Statutory Authority: Conn. Gen. Stat. §12-412(34) and (73); Conn. Agencies Regs. §12-412(34)-1

Instructions for the Purchaser: An owner or officer of a business purchasing manufacturing machinery, component parts and contrivances, or replacement and repair parts of a machine to be used in the manner described above can sign and issue this certificate to advise the seller of these items that the purchase is exempt. Issue this certificate only for machinery used directly in a manufacturing production process, as defined in Conn. Gen. Stat. §12-412(34) and Conn. Agencies Regs. §12-412(34)-1, or for any parts of a machine purchased exclusively for the purpose of assembling a machine for use directly in a manufacturing production process as described in Conn. Gen. Stat. §12-412(73). Keep a copy of the certificate and records that substantiate the information entered on this certificate for at least six years from the date it is issued. In addition, the purchaser must prepare and

maintain a record for the use of a component part purchased under Conn. Gen. Stat. §12-412(73) for at least three years following the date of purchase. If you do not have a Connecticut tax registration number, enter the tax registration number assigned by another state and identify the state.

Instructions for the Seller: Acceptance of this certificate, when properly completed, relieves the seller from the burden of proving the sale and storage, use, or other consumption, of the machinery, component parts and contrivances, or replacement and repair parts of a machine is not subject to sales and use taxes. The certificate is valid only if taken in good faith: (1) in the case of machinery, component parts and contrivances, or replacement or repair parts as described above, purchased under Conn. Gen. Stat. §12-412(34), from a person purchasing the items for use in manufacturing; and (2) in the case of component parts of a machine purchased under Conn. Gen. Stat. §12-412(73), from a person purchasing the parts for use in manufacturing machinery or who will assemble the parts into a machine on behalf of a person engaged in manufacturing. The good faith of the seller will be questioned if the seller knows of facts that suggest the purchaser is not engaged in manufacturing or that the machinery will not be used directly in a manufacturing production process. Keep this certificate and bills or invoices to the purchaser for at least six years from the date of the purchase. The bills, invoices, or records covering all purchases made under this certificate must be marked to indicate this was an exempt purchase. The words "Exempt under CERT-101" satisfy the requirement.

This certificate can be used for individual exempt purchases, in which event the purchaser must check the box marked "Certificate for One Purchase Only." The certificate can also be used for a continuing line of exempt purchases, in which event the purchaser must check the box marked "Blanket Certificate." A blanket certificate remains in effect for a three-year period unless the purchaser revokes it in writing before the period expires.

Name of Purchaser	Address	CT Tax Registration Number (<i>If none, explain</i>)	Federal Employer ID #
Name of Seller	Address	CT Tax Registration Number (<i>If none, explain</i>)	Federal Employer ID #
Check One Box: 🛛 Blanket Certifi	cate Certificate for One Pu	rchase Only	
Description of Machinery, Component Pa	rts and Contrivances, or Replacement	and Repair Parts:	

The item(s) described on this certificate are:

- Machinery to be used directly in the manufacturing production process, as defined in Conn. Gen. Stat. §12-412(34) and Conn. Agencies Regs. §12-412(34)-1;
- Component parts and contrivances that are used or required to control, regulate, or operate the machinery, or to enhance or alter its productivity or functionality;
- All replacement and repair parts for this machinery or its component parts and contrivances; or
- Component parts of a machine purchased exclusively for the purpose of assembling a machine for use directly in a manufacturing production process as described in Conn. Gen. Stat. §12-412(73).

In accordance with Conn. Gen. Stat. §12-412(34) or (73), the purchase of the described items is exempt from sales and use taxes.

Declaration: I declare under penalty of law that I have examined this return or document (including any accompanying schedules and statements) and, to the best of my knowledge and belief, it is true, complete, and correct. I understand the penalty for willfully delivering a false return or document to DRS is a fine of not more than \$5,000, or imprisonment for not more than five years, or both.

Name of Purchaser

By:

Authorized Signature of Owner, Agent, or Officer

Title

Department of Revenue Services State of Connecticut 25 Sigourney Street Hartford CT 06106-5032

(Revised 01/05)

CERT-102

Certified Rehabilitation Certificate for Certified Historic Structures

General Purpose: An owner or general contractor uses this certificate to establish that services to real property being rendered by a general contractor or subcontractor are directly connected with a certified and substantial rehabilitation of a certified historic structure. Charges for that portion of the services to a qualifying project are not subject to sales and use taxes.

Services to real property include such services as: management, electrical, plumbing, paving, painting, staining, carpentry, roofing, siding, plastering, heating, air conditioning, ventilation, exterior sheet metal work, flooring, sandblasting, carpeting, masonry, wallpapering, and refuse removal services when rendered to industrial, commercial, or income-producing real property.

However, services to real property **do not** include: locksmith, landscaping and horticultural, window cleaning, maintenance, janitorial, exterminating, or swimming pool cleaning and maintenance services. Charges for these services are fully subject to sales and use taxes. See Conn. Agencies Regs. \$12-407(2)(i)(I)-1(g)(2).

Contractors are consumers of tangible personal property physically incorporated into buildings being constructed or renovated by them. Sales of such property to contractors are retail sales subject to sales and use taxes.

If a subcontractor does not accept a resale certificate issued by the general contractor for the services to real property rendered to the general contractor by the subcontractor, the general contractor may issue this certificate to the subcontractor. If the subcontractor accepts a resale certificate, the general contractor does not issue this certificate.

Statutory Authority: Conn. Agencies Regs. §12-407(2)(i)(I)-1. Instructions for the Service Recipient (Owner or General Contractor): An owner can sign and issue this certificate to advise its general contractor that sales and use taxes do not apply to all or a portion of the charges made by the general contractor for services rendered to the owner's certified historic structure. The general contractor, in turn, should sign and issue this certificate to its subcontractors to advise each subcontractor that sales and use taxes do not apply to all or a portion of the charges made by the subcontractor for services rendered to the general contractor. Keep a copy of the certificate and records that substantiate the information entered on this certificate for at least six years from the date it is issued. The owner must attach a copy of the listing of the building in the National Register or the certification by the Secretary of the Interior to the Secretary of the Treasury that the building is located in a registered historic district and is of historic significance to the district. The owner must also attach a copy of the application for certification by the Secretary of the Interior to the Secretary of the Treasury that the rehabilitation is consistent with the historic character of the building or the district in which the building is located.

Instructions for the Service Provider: Acceptance of this certificate, when properly completed, relieves the service provider from the burden of proving the services were rendered in the certified rehabilitation of a certified historic structure. The certificate is valid only if taken in good faith from the owner or general contractor. The good faith of the service provider will be questioned if the provider knows of facts that suggest the certificate is inaccurate. Keep this certificate and bills or invoices to the owner or general contractor for at least six years from the date the services were rendered. The bills, invoices, or records covering all charges made under this certificate must be marked to indicate the services were partially or totally exempted from sales and use taxes. The words "Exempt under CERT-102" satisfy the requirement.

Name of Service Recipient	Address	CT Tax Registration Number (<i>If none, explain</i>)	Federal Employer ID #
Name of Service Provider	Address	CT Tax Registration Number (<i>lf none, explain</i>)	Federal Employer ID #
Location of Real Property			
General Description of Services Rendered			

Declaration by Service Provider

The real property identified in this certificate is a certified historic structure as defined in Internal Revenue Code §47(c)(3)(A).

The structure is being substantially rehabilitated as defined in Internal Revenue Code §47(c)(1)(C).

The rehabilitation will be a certified rehabilitation as defined in Internal Revenue Code 47(c)(2)(C).

 $\$ % of the services being rendered to the real property identified on the front of this certificate are directly connected with its substantial and certified rehabilitation. As defined in Conn. Agencies Regs. 12-407(2)(i)(I)-1(c)(1), these services are treated as services rendered in the construction of new real property and this percentage of the charges is not subject to sales and use taxes.

Declaration: I declare under penalty of law that I have examined this return or document (including any accompanying schedules and statements) and, to the best of my knowledge and belief, it is true, complete, and correct. I understand the penalty for willfully delivering a false return or document to DRS is a fine of not more than \$5,000, or imprisonment for not more than five years, or both.

	Check one: Owner
	General Contractor
Name of Service Recipient	□ Subcontractor

By:-

Authorized Signature of Service Recipient

Title

CERT-103

Residential Condominium Association

Statutory and Regulatory Authority: Conn. Gen. Stat. §12-407(a)(37)(I) and Conn. Agencies Regs. §12-407(2)(i)(I)-1 and §12-407(2)(i)(BB)-1; Conn. Gen. Stat. §12-407(2)(i)(BB).

General Purpose: A residential condominium association uses this certificate to establish, for a particular calendar year, the percentage of the condominium units that are not owner-occupied. That percentage will be used by the service provider as the percentage of charges for services to real property that are subject to sales and use taxes.

Services to real property include such services as management, electrical, plumbing, carpentry, plastering, heating, air conditioning, ventilation, flooring, sandblasting, carpeting, masonry, refuse and sanitary waste removal services, paving, painting or staining, wallpapering, roofing, siding, and exterior sheet metal work. Use this certificate to establish the percentage of these services that are taxable.

Services to real property do not include locksmith, landscaping and horticulture, window cleaning, maintenance, janitorial, exterminating or swimming pool cleaning, and maintenance services. Charges for these services are fully subject to sales and use taxes. See Conn. Agencies Regs. 12-407(2)(i)(I)-1(g)(2).

Contractors are consumers of tangible personal property physically incorporated into buildings being constructed or renovated by them. Sales of such property to contractors are retail sales subject to sales and use taxes. Where a subcontractor will not accept a resale certificate issued by a general contractor in connection with services to industrial, commercial, or income-producing real property being rendered to the general contractor by the subcontractor, this certificate may be issued by the general contractor to the subcontractor. Where a subcontractor will accept a resale certificate issued by the general contractor in connection with services to industrial, commercial, or income-producing real property being rendered to the general contractor by the subcontractor, this certificate need not be issued by the general contractor to the subcontractor. In all instances, the condominium association must issue CERT-103 to any contractor that renders services to the common elements.

Instructions for Service Recipient (Condominium Association or General Contractor): A principal officer of the association must sign this certificate. The information must be accurate as of the first day of the calendar year covered by this certificate. Keep a copy of the certificate and records that substantiate the information entered on the certificate for at least six years from the end of the calendar year covered by this certificate. You may issue this certificate only where the services are rendered to the common elements and where the services are "services to industrial, commercial or income-producing real property," as defined in Conn. Agencies Regs. §12-407(2)(i)(I)-1(g). You may not issue this certificate in connection with rendering any other services to the condominium association or where the services are not rendered to the common elements.

Instructions for Service Provider (General Contractor or Subcontractor): Acceptance of this certificate, when properly completed by a service recipient, relieves the service provider from the burden of proving that services were not rendered to income-producing real property only if taken in good faith from the condominium association or the general contractor. The good faith of the service provider will be questioned if the provider has knowledge of facts that give rise to a reasonable inference the information in this certificate is inaccurate. Keep this certificate and bills or invoices to the condominium association for at least six years from the date the services were rendered. The bills or invoices must be appropriately marked to indicate the charges for services were partially or totally exempted from sales and use taxes. The words "Exempt under CERT-103" satisfy this requirement.

Name of Residential Condominium Assn.	Address	CT Tax Registration Number (<i>If none, explain</i>)	Federal Employer ID #		
Name of Service Provider	Address	CT Tax Registration Number (<i>If none, explain</i>)	Federal Employer ID #		
General Description of services being rendered to residential condominium association by service provider					
Period covered by this certificate:					
(Calendar Year)					

Declaration by Condominium Association

As of the first day of the calendar year covered by this certificate, there were ______ units in this residential condominium association of which ______ units were not occupied by their owners as dwellings. This information concerning occupancy was obtained from unit owners.

In accordance with Conn. Agencies Regs. 12-407(2)(i)(I)-1(f)(4), because ______ % of the units were not owner-occupied, the same percentage of any charges made to this condominium association by any service provider rendering services to industrial, commercial, or income-producing real property, as defined in Conn. Agencies Regs. 12-407(2)(i)(I)-1(g), is subject to sales and use taxes at the rate of 6% during the calendar year covered by this certificate.

Declaration: I declare under penalty of law that I have examined this return or document (including any accompanying schedules and statements) and, to the best of my knowledge and belief, it is true, complete, and correct. I understand the penalty for willfully delivering a false return or document to DRS is a fine of not more than \$5,000, or imprisonment for not more than five years, or both.

Name of Condominium Association

By:

Signature of Principal Officer

Title

Department of Revenue Services State of Connecticut 25 Sigourney Street Hartford CT 06106-5032

(Rev. 01/05)

CERT-104

Services Certificate for New Construction

General Purpose: Charges for that portion of the services to real property directly connected with construction of a new building or a new addition that expands the cubic footage of an existing building, or with making site improvements that put the property affected to a new use are not subject to sales and use taxes. An owner or general contractor uses this certificate to establish that services to real property being rendered by a general contractor or subcontractor are directly connected with:

- Construction of a new building or a new addition that expands the cubic footage of an existing building; or
- Making site improvements that put the property affected to a new use.

Site improvements are improvements made to real property. Certain site improvements put the property to a new use, such as the construction of roadways, walkways (concrete or asphalt), driveways (concrete or asphalt), parking lots, patios (concrete or asphalt), in ground swimming pools, tennis courts, or decks. These services are considered new construction work whether or not these improvements are connected with the construction of a new building.

Other site improvements merely enhance an existing use of the property, such as installation of wells, septic systems, utility lines, storm water drainage systems, or outdoor lighting systems. These services are **not** considered new construction unless the construction of the improvements is directly connected with the construction of a new building or a new addition that expands the cubic footage of an existing building.

Services to real property include: management, electrical, plumbing, paving, painting, staining, carpentry, roofing, siding, plastering, heating, air conditioning, ventilation, exterior sheet metal work, flooring, sandblasting, carpeting, masonry, wallpapering, and refuse removal services. However, services to real property **do not** include: locksmith, landscaping and horticultural, window cleaning, maintenance, janitorial, exterminating, or swimming pool cleaning and maintenance services. Charges for these services are fully subject to sales and use taxes. See Conn. Agencies Regs. \$12-407(2)(i)(I)-1(g)(2).

Contractors are consumers of tangible personal property physically incorporated into buildings being constructed or renovated by them. Sales of such property to contractors are retail sales subject to sales and use taxes. Statutory Authority: Conn. Agencies Regs. §12-407(2)(i)(I)-1.

Instructions for the Service Recipient (Owner or **General Contractor):** An owner can sign and issue this certificate to advise its general contractor that sales and use taxes do not apply to all or a portion of the charges made by the general contractor for services rendered to the owner's industrial, commercial, or income-producing property. The general contractor, in turn, should sign and issue this certificate to its subcontractors to advise each subcontractor that sales and use taxes do not apply to all or a portion of the charges made by the subcontractor for services rendered to the general contractor. The owner or general contractor must attach a copy of the building permit issued by the municipality where the property is located to support the percentage of the project that is new construction. This certificate is issued only where the services rendered are "services to industrial, commercial, or income-producing real property," as defined in Conn. Agencies Regs. \$12-407(2)(i)(I)-1(g)(2). Keep a copy of the certificate and records that substantiate the information entered on this certificate for at least six years from the date it is issued.

Instructions for the Service Provider: Acceptance of this certificate, when properly completed, relieves the service provider from the burden of proving that the services were rendered in the construction of new real property. The certificate is valid only if taken in good faith from the owner or general contractor. The good faith of the service provider will be questioned if the provider knows of facts that suggest the certificate is inaccurate. Keep this certificate and bills or invoices to the owner or general contractor for at least six years from the date the services were rendered. The bills, invoices, or records covering all charges made under this certificate must be marked to indicate that the services were partially or totally exempted from sales and use taxes. The words "Exempt under CERT-104" satisfy the requirement.

Name of Service Recipient	Address	CT Tax Registration Number (<i>If none, explain</i>)	Federal Employer ID #
Name of Service Provider	Address	CT Tax Registration Number (<i>If none, explain</i>)	Federal Employer ID #
Location of Affected Property			
General Description of Services Rendered			

Declaration by Service Recipient

 $\$ % of the services being rendered to the real property identified above are directly connected with the construction of a new building or a new addition that expands the cubic footage of an existing building or with the making of site improvements that put the property affected to a new use. As defined in Conn. Agencies Regs. 12-407(2)(i)(I)-1(c)(1), these services are services rendered in the construction of new real property and this percentage of the charges is not subject to sales and use taxes.

Declaration: I declare under penalty of law that I have examined this return or document (including any accompanying schedules and statements) and, to the best of my knowledge and belief, it is true, complete, and correct. I understand the penalty for willfully delivering a false return or document to DRS is a fine of not more than \$5,000, or imprisonment for not more than five years, or both.

			Check one: Owner
	Name of Service Recipient		General Contractor
By:			
	Authorized Signature of Service Recipient	Title	Date

CERT-105

Commercial Motor Vehicle Purchased Within Connecticut for Use Exclusively in the Carriage of Freight in Interstate Commerce

General Purpose: This certificate must be used by the purchaser of a commercial truck, truck tractor, tractor or semitrailer, or vehicle used in combination with these, which will be operated actively and exclusively during the one-year period following the purchase date of the vehicle for the carriage of freight under a certificate or permit issued by the Interstate Commerce Commission (ICC) or its successor agency to the purchaser to claim exemption.

If the motor vehicle is not used in the manner described above, the purchaser owes use tax on the total purchase price. A motor vehicle is used exclusively in interstate commerce only if each and every payload qualifies as an interstate commerce venture. Any other vehicle use, such as transporting payloads originating and terminating within Connecticut, make the purchaser liable for the use tax.

Statutory Authority: Conn. Gen. Stat. §12-412(70).

Instructions for the Purchaser: An owner or officer of a business purchasing a commercial truck, truck tractor, tractor or semitrailer, or vehicle used in combination with these for use in the manner described above can sign and issue this certificate to advise the seller of these items that the purchase is exempt. Attach a copy of the certificate or permit issued by the ICC to this certificate. Keep a copy of the certificate and records that substantiate the information entered on this certificate for at least six years from the date it is issued. If you do not have a Connecticut tax registration number, enter the tax registration number assigned by another state and identify the state. **Instructions for the Seller:** Acceptance of this certificate, when properly completed and accompanied by a copy of the certificate or permit issued by the ICC to the purchaser, relieves the seller from the burden of proving that the sale and storage, use, or other consumption, of a motor vehicle as described above is not subject to sales and use taxes. The certificate is valid only if taken in good faith from a person who is purchasing a commercial truck, truck tractor, tractor or semitrailer, or vehicle used in combination with these for use as described above. For example, the good faith of the seller will be questioned if the seller knows of facts that suggest the commercial motor vehicle or motor bus will not be operated actively and exclusively during the one-year period following the purchase date for the carriage of interstate freight under a certificate or permit issued by the ICC to the purchaser. Keep this certificate and bills or invoices to the purchaser for at least six years from the date of the purchase. The bills, invoices, or records covering all purchases made under this certificate must be marked to indicate this was an exempt purchase. The words "Exempt under CERT-105" satisfy the requirement.

This certificate can be used for a single exempt purchase only and cannot be used as a "blanket certificate" for a continuing line of purchases.

Name of Purchaser	Address	CT Tax Registration Number (<i>If none, explain</i>)	Federal Employer ID #		
			ICC Permit Number		
Name of Seller	Address	CT Tax Registration Number (<i>If none, explain</i>)	Federal Employer ID #		
Vehicle Identification Dat	-	Model	Year		
			Vehicle Identification Number		
	Weight Rating				
Comp	utation of Price	Trade-in	n Data		
Gross Sales Price		Make	Model		
Trade-in Allowance		Year	Year		
Net Sales Price		State of Registration and Plate N	State of Registration and Plate Number		
		Vehicle Identification Number	Vehicle Identification Number		

The motor vehicle described above is a commercial truck, truck tractor, tractor or semitrailer, or vehicle used in combination with these, which will be operated actively and exclusively during the one-year period following the purchase date of such vehicle for the interstate carriage of freight under a certificate or permit issued by the Interstate Commerce Commission (ICC) or its successor agency to the purchaser.

If the vehicle is not used in this manner during the period, the purchaser will be liable for Connecticut use tax on the total purchase price of the vehicle.

As described in Conn. Gen. Stat. §12-412(70), the purchase of this motor vehicle is exempt from sales and use taxes.

Declaration: I declare under penalty of law that I have examined this return or document (including any accompanying schedules and statements) and, to the best of my knowledge and belief, it is true, complete, and correct. I understand the penalty for willfully delivering a false return or document to DRS is a fine of not more than \$5,000, or imprisonment for not more than five years, or both.

Name of Purchaser

By:

Signature of Authorized Person

Title

CERT-106

Claim for Refund of Use Tax Paid on a Motor Vehicle Purchased From Other Than a Motor Vehicle Dealer

Part I Instructions

Statutory Authority: Conn. Gen. Stat. §12-431(b)

General Purpose: A person purchasing a motor vehicle from a person other than a motor vehicle dealer or licensed motor vehicle lessor must pay Connecticut use tax on the average trade-in value of the vehicle as shown in the N.A.D.A. Official Used Car Guide, Eastern Edition for the month of purchase. The average trade-in value does not include additions or deductions, such as for low or high mileage or for optional equipment or the absence of optional equipment. If the purchaser can prove the actual purchase price of the motor vehicle was less than the average trade-in value and submits a properly completed CERT-106 and the documentation described below within three years of paying the tax to the Connecticut Department of Motor Vehicles (DMV), the Department of Revenue Services (DRS) will refund the overpayment of Connecticut use tax. Do not use CERT-106 if the actual purchase price of the vehicle equals or exceeds its average trade-in value. You owe Connecticut use tax on the actual purchase price of the vehicle.

Who Should Use This Form: Any person who:

- Purchased a motor vehicle from a person who is not a motor vehicle dealer or licensed motor vehicle lessor; **and**
- Paid less for the motor vehicle than its average trade-in value, as shown in the *N.A.D.A. Official Used Car Guide, Eastern Edition,* for the month of purchase; **and**
- Paid Connecticut use tax, when registering the vehicle with DMV, based on the vehicle's average trade-in value; **and**
- Claims a partial refund of Connecticut use tax because the person can prove the actual purchase price of the motor vehicle was less than the vehicle's average trade-in value; **or**
- Claims a full refund of the Connecticut use tax because the person can prove the original purchase was exempt.

To Submit a Claim: Submit CERT-106 and the documentation described above within three years of paying the tax to:

Department of Revenue Services PO Box 5088 Hartford CT 06102-5088

All Claims Must Include:

- Purchaser's Declaration: The purchaser or purchasers must complete the Purchaser's Declaration on the back of this form. Indicate if the motor vehicle was purchased by more than one person by checking the appropriate box in Part IV as to whether the vehicle is owned in common or jointly. This information should match the information entered on Form H-13, Official Registration of a Motor Vehicle and Application for Certificate of Title.
- □ Seller's Declaration: The seller or sellers must complete the Seller's Declaration on the back of this form.
- □ **Validated Form H-13:** Attach a copy of the validated Form H-13. (Do not attach a copy of the certificate of title.)
- □ Cancelled Check or Other Evidence of Payment of the Purchase Price of the Motor Vehicle: If payment was made by check, attach a copy of the cancelled check issued to the seller of the vehicle (front and back). Do not include a copy of the check issued to DMV for payment of sales tax. If payment was not made by check, attach other evidence of payment, such as a copy of the bank statement showing the withdrawal if you paid with cash.
- □ Explanation for Actual Purchase Price Being Less Than N.A.D.A. Average Trade-in Value: Attach an explanation, and documenting evidence such as a dated photograph from the time the motor vehicle was acquired, repair bill, or appraisal of the condition of the vehicle.

Notice of Allowance or Disallowance of a Claim: DRS generally gives notice that a claim for refund was allowed or disallowed within 90 days after it receives a properly completed CERT-106. Allowed claims are subject to further examination as provided by law.

For Further Information: Call Taxpayer Services at 1-800-382-9463 (in-state) or 860-297-5962 (from anywhere). TTY, TDD, and Text Telephone users only may transmit inquiries anytime by calling 860-297-4911.

Part II Purchaser: Read the ins	structions first, then com	plete Parts II, III, and IV.	(Please print clearly)
Name of Purchaser			Social Security Number
► Last	First		
Address			
City		State	ZIP Code
► Name of Purchaser (If co-ownershi	(g		Social Security Number
► Last			►
Address			
City		State	ZIP Code
Part III Motor Vehicle Identific	ation and Refund Calc	ulation	
Description of Motor Vehicle			
Date of Purchase ►		Date of Registration ►	
Make of Vehicle		Model	Year
Vehicle Identification Number		Odometer Reading on	Date of Purchase
Refund Calculation			
Value Used by DMV to Compute Tax			
Actual Purchase Price	▶\$	X 6% = Tax Actually Due	
	Refund Claimed (Tax Paid	d Less Tax Actually Due)	▶\$
Part IV Purchaser's Declarati	on		
vehicle identified in Part III. I declare	e under the penalty of law th I understand the penalty for	nat I have examined this certi	by me in connection with my purchase of the ficate and to the best of my knowledge and urn to DRS is a fine of not more than \$5,000,
Signature of Purchaser		Date	
Print Name of Purchaser		Telephone	()
If co-ownership, check the appro			nd (common) 🛛 Or (joint)
Signature of Other Purchaser		Date	
Print Name of Other Purchaser		Telephone	()
Part V Seller's Declaration			
was \$ of debts owed to the purchaser, has to I declare under the penalty of law that	. No other consideration, s been or will be paid or transf t I have examined this certif	such as transfers of property of ferred to me in connection with ficate and to the best of my kn	II. The actual purchase price of the vehicle other than money, or cancellations or offsets h my sale of the vehicle identified in Part III. howledge and belief it is true, complete, and re than \$5,000, or imprisonment of not more
Signature of Seller		Date	
			()
Address of Seller			
If Jointly Sold,			
Print Name of Other Seller		Telephone	()
Address of Other Seller			
CERT-106 (Back) (Rev. 11/04)			

Department of Revenue Services State of Connecticut 25 Sigourney Street Hartford CT 06106-5032

(Rev. 01/05)

CERT-108

Partial Exemption of Materials, Tools, and Fuels

General Purpose: The purchaser of materials, tools, and fuels uses this certificate to establish that the items being purchased will be used or consumed in an industrial plant:

- Directly in the manufacturing, processing, or fabricating of tangible personal property to be sold;
- In any process preparatory or related to the manufacturing, processing, or fabricating of tangible personal property to be sold, including research and development; **or**
- In measuring or testing tangible personal property to be sold.

This certificate entitles the purchaser to an exemption from sales and use taxes based on a 50 percent reduction of the gross receipts or sales price for the sale of qualifying materials, tools, or fuels. Whether or not the materials, tools, and fuel will be used in Connecticut, charges for those materials, tools, and fuel when used as indicated above are partially exempt.

If the materials, tools, or fuels are not used in the manner described above, a purchaser who claimed an exemption owes use tax that is the difference between the amount of tax paid and the amount of tax that would have been due if no exemption were claimed.

Statutory Authority: Conn. Gen. Stat. §12-412i.

Instructions for the Purchaser: An owner or officer of a business purchasing materials, tools, or fuel for use in the manner described above can sign and issue this certificate to advise the seller of these items that the sales and use taxes do not apply to the charges for the purchase. Issue this certificate only for materials, tools, or fuel, as defined in Conn. Gen. Stat. §12-412i. Keep a copy of the certificate and records that substantiate the information entered on this certificate for at least six years from the date it is issued. If you do not have a Connecticut tax registration number, enter the tax registration number assigned by another state and identify the state. Instructions for the Seller: Acceptance of this certificate, when properly completed, relieves the seller from the burden of proving that the sale and storage, use, or other consumption, of the materials, tools, or fuel were entitled to an exemption for a portion of the gross receipts or sales price. The certificate is valid only if taken in good faith from a person who is purchasing materials, tools, or fuel for use in an industrial plant for: (1) manufacturing, processing, or fabricating of tangible personal property to be sold; (2) in any process preparatory or related to the manufacturing, processing, or fabricating, including research and development; or (3) in measuring or testing tangible personal property to be sold. For example, the good faith of the seller will be questioned if the seller knows of facts that suggest the purchaser is not engaged in manufacturing, processing, or fabricating or that the materials, tools, or fuel will not be used directly in any manner described above. Keep this certificate and bills or invoices to the purchaser for at least six years from the date of the purchase. The bills, invoices, or records covering all purchases made under this certificate must be marked to indicate this was an exempt purchase. The words "Exempt under CERT-108" satisfy the requirement.

This certificate can be used for individual exempt purchases, in which event the purchaser must check the box marked "Certificate for One Purchase Only." The certificate can also be used for a continuing line of exempt purchases, in which event the purchaser must check the box marked "Blanket Certificate." A blanket certificate remains in effect for a three-year period unless the purchaser revokes it in writing before the period expires.

Note: If materials, tools, and fuel are exempt under Conn. Gen. Stat. §12-412(18) rather than Conn. Gen. Stat. §12-412i, use **CERT-100**, *Materials, Tools, and Fuel*, to make an exempt purchase.

Name of Purchaser	Address	CT Tax Registration Number (<i>If none, explain</i>)	Federal Employer ID #
Name of Seller	Address	CT Tax Registration Number (<i>If none, explain</i>)	Federal Employer ID #
Check One Box	•	-	
🗖 Blanket Certifi	cate Certificate for O	ne Purchase Only	
Check Appropriate Box and Provide Write	ten Description of Each Item Purchas	ed	
☐ Materials	Tools Fuel		
Description			

The item(s) described on the front are materials, tools, or fuel as defined in Conn. Gen. Stat. §12-412i for use in an industrial plant:

- Directly in the manufacturing, processing, or fabricating of tangible personal property to be sold;
- In any process preparatory or related to the manufacturing, processing, or fabricating of tangible personal property to be sold, including research and development; or
- In measuring or testing tangible personal property to be sold.

In accordance with Conn. Gen. Stat. §12-412i, the purchase of these item(s) is subject to an exemption from sales and use taxes.

Declaration: I declare under penalty of law that I have examined this return or document (including any accompanying schedules and statements) and, to the best of my knowledge and belief, it is true, complete, and correct. I understand the penalty for willfully delivering a false return or document to DRS is a fine of not more than \$5,000, or imprisonment for not more than five years, or both.

Name of Purchasing Company

By:_

Authorized Signature of Owner or Officer

Title

CERT-109

Partial Exemption for Machinery, Equipment, or Repair and Replacement Parts

General Purpose: The purchaser of machinery, equipment, or repair and replacement parts for the machinery and equipment uses this certificate to establish that items purchased are to be used primarily in the manufacturing, processing, or fabricating of tangible personal property.

A purchaser uses this certificate to claim a partial exemption from sales and use taxes on purchases of qualifying machinery, equipment, or repair or replacement parts. The exemption excludes 50 percent of the gross receipts or sales price of the qualifying machinery, equipment, or parts from tax. Whether or not the machinery or equipment will be used in Connecticut, charges for the property, when used as indicated above, are entitled to the exemption.

Description of the Use of Item(s) Being Purchased: To qualify for the partial exemption from sales and use taxes, the machinery or equipment must be used primarily:

- For research and development with respect to or in the furtherance of the manufacturing, processing, or fabricating of tangible personal property;
- For measuring or testing with respect to or in the furtherance of the manufacturing, processing, or fabricating of tangible personal property;
- At any stage of the manufacturing, processing, or fabricating process from the time raw materials are received to the time the product is ready for delivery or storage;
- To maintain or repair any machinery or equipment described above; or
- For metal finishing.

If the machinery, equipment, or repair and replacement parts are not used in this manner, a purchaser who has claimed a partial exemption owes use tax. The use tax due is the difference between the amount of tax paid under a partial exemption and the amount of tax due if no exemption were claimed.

Statutory Authority: Conn. Gen. Stat. §12-412i

Instructions for the Purchaser: This certificate must be signed by an owner or officer of a business purchasing the machinery, equipment, or repair or replacement parts for use in the manufacturing, processing, or fabricating of tangible personal property to advise the seller of machinery or equipment that the purchase is entitled to partial exemption. The certificate may be issued only for machinery and equipment used primarily in the process of manufacturing, processing, or fabricating, as defined in Conn. Gen. Stat. §12-412i. Keep a copy of this certificate and records that substantiate the information entered on it for at least six years from the date the certificate is issued. If you do not have a Connecticut tax registration number, enter the tax registration number assigned by another state and identify the state.

Instructions for the Seller: Acceptance of this certificate, when properly completed, relieves the seller from the burden of proving that the gross receipts from the sale of the item(s) described on this certificate are eligible for a partial exemption from sales and use taxes. This certificate is valid only if taken in good faith from a person who is purchasing the machinery, equipment, or repair or replacement parts for use in manufacturing, fabricating, or processing. The good faith of the seller will be questioned if the seller knows of facts that suggest the purchaser is not engaged in manufacturing, processing, or fabricating or that the machinery or equipment will not be used primarily in the process of manufacturing, processing, or fabricating tangible personal property.

Keep a copy of this certificate and bills or invoices to the purchaser for at least six years from the date the items were purchased. The bills, invoices, or records covering all purchases made under this certificate must be appropriately marked to indicate a purchase of machinery or equipment entitled to a partial exemption has occurred. The words "Exempt under Conn. Gen. Stat. §12-412i: Machinery and Equipment" satisfy this requirement.

The certificate may be used for individual purchases, in which case the box marked "Certificate for One Purchase Only" must be checked. The certificate may also be used for a continuing line of purchases, in which case the box marked "Blanket Certificate" must be checked. A blanket certificate remains in effect for a three-year period unless the purchaser revokes it in writing before the period expires.

Note: If machinery, repair or replacement parts are exempt under Conn. Gen. Stat. §12-412(34), they do not fall within the scope of Conn. Gen. Stat. §12-412i. Use **CERT-101**, *Machinery*, *Component Parts, and Repair and Replacement Parts of Machinery Used Directly in a Manufacturing Process*, to make exempt purchases of machinery under Conn. Gen. Stat. §12-412(34).

Name of Purchaser	Address	Connecticut Tax Registration # (If None, explain)	Federal Employer ID #	
Name of Seller	Address	Connecticut Tax Registration # (If None, explain)	Federal Employer ID #	
Check One				
	Blanket Certificate	Certificate for One Purchase Only		
Description of Machinery, Equipment, Replacement Parts, or Repair Parts				

The items described above are machinery, equipment, or repair or replacement parts to be used primarily in the process of manufacturing, processing or fabricating, as defined in Conn. Gen. Stat. §12-412i.

According to Conn. Gen. Stat. §12-412i, the purchase of these items is subject to a partial exemption from sales and use taxes.

Declaration: I declare under penalty of law that I have examined this return or document (including any accompanying schedules and statements) and, to the best of my knowledge and belief, it is true, complete, and correct. I understand the penalty for willfully delivering a false return or document to DRS is a fine of not more than \$5,000, or imprisonment for not more than five years, or both.

Name of Purchasing Company

By:

Authorized Signature of Owner or Officer

Title

Department of Revenue Services State of Connecticut 25 Sigourney Street Hartford CT 06106-5032

(Rev. 01/05)

CERT-110

Aircraft Repair Services Aircraft Repair and Replacement Parts

General Purpose:

- (1) The purchaser of aircraft repair services use this certificate to establish that aircraft repair services are being purchased in connection with:
 - Aircraft owned or leased by a certificated air carrier;
 - Any aircraft having a maximum certificated takeoff weight of 6,000 pounds or more; **or**
 - The significant overhauling or rebuilding of aircraft or aircraft parts or components on a factory basis.
- (2) The purchaser of aircraft repair and replacement parts uses this certificate to establish that items are to be used exclusively in:
 - Aircraft owned or leased by a certificated air carrier;
 - Any aircraft having a maximum certificated takeoff weight of 6,000 pounds or more; **or**
 - The significant overhauling or rebuilding of aircraft or aircraft parts or components on a factory basis.

If the aircraft repair services or the aircraft repair and replacement parts are not used in the manner described above, a purchaser who claimed an exemption will owe a use tax on the total price of the repair services or the repair and replacement parts.

Statutory Authority: Conn. Gen. Stat. §12-412(76) and (77).

Instructions for the Purchaser: An owner or officer of a business that is a certificated air carrier or that owns an aircraft with a maximum certificated takeoff weight of 6,000 pounds or more, or a business that is involved in the significant overhauling or rebuilding of aircraft or aircraft parts or components on a factory basis can issue and sign this certificate to advise the seller of aircraft repair services or aircraft repair and replacement parts that the sales and use taxes do not apply for the purchase. This certificate may only be issued for aircraft repair services or aircraft repair and replacement parts as defined in Conn. Gen. Stat. §12-412(76) and (77). You must keep a copy of the certificate and records that substantiate the information entered on this certificate for at least six years from the date of the purchase. If you do not have a Connecticut tax registration number, enter the tax registration number assigned by another state and identify the state.

Instructions for the Seller: Acceptance of this certificate, when properly completed, relieves the seller from the burden of proving that the sale and the storage, use or other consumption, of the aircraft repair services or the aircraft repair and replacement parts were not subject to sales and use taxes. The certificate is valid only if taken in good faith from a person who is a certificated air carrier, owns an aircraft with a maximum certificated takeoff weight of 6,000 pounds or more, or is engaged in the significant overhauling or rebuilding of aircraft or aircraft parts or components on a factory basis. The good faith of the seller will be questioned if the seller knows of facts that suggest the purchaser is not a certificated air carrier, owner of an aircraft with a maximum certificated takeoff weight of 6,000 pounds or more, or is not engaged in the significant overhauling or rebuilding of aircraft or aircraft parts or components on a factory basis. Keep this certificate and bills or invoices to the purchaser for at least six years from the date of the purchase. The bills, invoices or records covering all purchases made under this certificate must be marked to indicate this was an exempt purchase. The words "Exempt under CERT-110" satisfy the requirement.

This certificate can be used for individual exempt purchases, in which event the box marked "Certificate for One Purchase Only" must be checked. The certificate can also be used for a continuing line of exempt purchases, in which event the box marked "Blanket Certificate" must be checked. A blanket certificate remains in effect for a three-year period unless the purchaser revokes it in writing before the period expires.

Name of Purchaser	Address	CT Tax Registration Number (<i>If none, explain</i>)	Federal Employer ID #
Name of Seller	Address	CT Tax Registration Number (If none, explain)	Federal Employer ID #
Check One Box:	•		
Blanket Certifi	cate Certificate for O	ne Purchase Only	
Check Appropriate Box and Provide Writ	ten Description of Each Item Purchas	ed	
🗖 Aircraft Repai	Services Aircraft Repair of	or Replacement Parts	
Description:			

The services or item(s) described above are aircraft repair services or aircraft repair and replacement parts, as described in Conn. Gen. Stat. \$12-412(76) and (77), used exclusively in:

Aircraft owned or leased by a certificated air carrier;

Aircraft having a maximum certificated takeoff weight of 6,000 pounds or more; or

The significant overhauling or rebuilding of aircraft or aircraft parts or components on a factory basis.

In accordance with Conn. Gen. Stat. §12-412(76) and (77), the purchase of these item(s) is exempt from sales and use taxes.

Declaration: I declare under penalty of law that I have examined this return or document (including any accompanying schedules and statements) and, to the best of my knowledge and belief, it is true, complete, and correct. I understand the penalty for willfully delivering a false return or document to DRS is a fine of not more than \$5,000, or imprisonment for not more than five years, or both.

Name of Purchasing Company

By:_

Authorized Signature of Owner or Officer

Title

CERT-111

Machinery, Equipment, Materials, Tools, and Fuel Used by an Aircraft Manufacturer Operating an Aircraft Manufacturing Facility

General Purpose: The purchaser of machinery, equipment, materials, tools, and fuel uses this certificate to establish that the items being purchased will be used by an aircraft manufacturer operating an aircraft manufacturing facility in Connecticut.

If the machinery, equipment, materials, tools, and fuel are not used in the manner described above, the purchaser who claimed an exemption owes use tax on the total price of the items purchased under this exemption.

Statutory Authority: Conn. Gen. Stat. §12-412(78).

Instructions for the Purchaser: An owner or officer of a business that is an aircraft manufacturer operating an aircraft manufacturing facility, as described in Conn. Gen. Stat. §12-412(78), in Connecticut purchasing machinery, equipment, materials, tools, or fuel for use in the manner described above can sign and issue this certificate to advise the seller of these items that the purchase is exempt. Issue this certificate only for machinery, equipment, materials, tools, or fuel seller of the earlier of the certificate for a copy of the certificate and records that substantiate the information entered on this certificate for at least six years from the date it is issued. If you do not have a Connecticut tax registration number, enter the tax registration number assigned by another state and identify the state.

Instructions for the Seller: Acceptance of this certificate, when properly completed, relieves the seller from the burden of proving that the sale and storage, use, or other consumption of the machinery, equipment, materials, tools, or fuel was not subject to sales and use taxes. The certificate is valid only if taken in good faith from a person who is an aircraft manufacturer operating an aircraft manufacturing facility in Connecticut. For example, the good faith of the seller will be questioned if the seller knows of facts that suggest the purchaser is not an aircraft manufacturer operating an aircraft manufacturing facility in Connecticut. Keep this certificate and bills or invoices to the purchaser for at least six years from the date of the purchase. The bills, invoices, or records covering all purchases made under this certificate must be marked to indicate this was an exempt purchase. The words "Exempt under CERT-111" satisfy the requirement.

This certificate can be used for individual exempt purchases, in which event the purchaser must check the box marked "Certificate for One Purchase Only." The certificate can also be used for a continuing line of exempt purchases, in which event the purchaser must check the box marked "Blanket Certificate." A blanket certificate remains in effect for a three-year period unless the purchaser revokes it in writing before the period expires.

Name of Purchaser	Address	CT Tax Registration Number (<i>If none, explain</i>)	Federal Employer ID #
Name of Seller	Address	CT Tax Registration Number (<i>If none, explain</i>)	Federal Employer ID #
Check One Box			
D Blanket Certific	cate Certificate for On	e Purchase Only	
Check Appropriate Box and Provide Writt	en Description of Each Item Purchase	ed	
□ Machinery	Equipment D Material	s 🛛 Tools 🖓 Fuel	
Description			

The item(s) described on the front are machinery, equipment, materials, tools, or fuel as defined in Conn. Gen. Stat. 12-412(78) for use by an aircraft manufacturer operating an aircraft manufacturing facility, as described in Conn. Gen. Stat. 12-412(78), in Connecticut.

In accordance with Conn. Gen. Stat. §12-412(78), the purchase of these item(s) is exempt from sales and use taxes.

Declaration: I declare under penalty of law that I have examined this return or document (including any accompanying schedules and statements) and, to the best of my knowledge and belief, it is true, complete, and correct. I understand that the penalty for willfully delivering a false return or document to DRS is a fine of not more than \$5,000, or imprisonment for not more than five years, or both.

	Name of Purchasing Company			
By:	Authorized Signature of Owner or Officer	Title	Date	

CERT-112

Exempt Purchases of Meals or Lodging by Exempt Entities

General Purpose: Exempt organizations, qualifying governmental agencies, nonprofit charitable hospitals, nonprofit nursing homes, nonprofit rest homes, and nonprofit residential care homes must use this certificate to establish that their purchases of meals or lodging are exempt from tax. (Any reference to *tax* in this document includes sales and use taxes and room occupancy tax, as applicable.) These organizations, governmental agencies, hospitals, and homes are referred to as **exempt entities** throughout this certificate. CERT-112 allows an exempt entity to purchase meals or lodging, or both, tax exempt for a single event and may not be used for repeat purchases. See **CERT-123**, *Blanket Certificate for Exempt Qualifying Purchases of Meals or Lodging by an Exempt Entity or Qualifying Governmental Agency*, for repeat qualifying exempt purchases of meals or lodging. Use this certificate **only** if these three conditions are met:

- 1. The retailer directly invoices and charges the exempt entity for the meals or lodging; **and**
- 2. The exempt entity directly pays the retailer with a check drawn on its own account or with a credit card issued in its own name; **and**
- The exempt entity is not reimbursed, in whole or in part, by donation or otherwise, for its payment of the meals or lodging by those consuming the meals or lodging.

Statutory Authority: Conn. Gen. Stat. §12-412(1)(A), (8), and (94).

Credit Card Purchases: If a credit card is used to pay the retailer of meals or lodging, the card must be issued in the name of the exempt entity. The credit card must be used exclusively to make purchases for the use of the exempt entity (not for the convenience of its officers, employees, or members). The credit card charges must be paid by a check drawn on the exempt entity's own checking account.

Nonqualifying Purchases: This certificate may not be used (and tax must be paid) for the purchase of meals or lodging not meeting all three conditions above. Nonqualifying purchases include fund raisers where those who attend are charged or are required to make any payment and seminars or conferences where meals or lodging charges are included in the conference or seminar registration fee, except as described below.

An exempt entity may purchase meals tax exempt using **CERT-113**, *Purchases of Tangible Personal Property and Services by a Nonprofit Charitable Hospital, Nonprofit Nursing Home, Nonprofit Rest Home, or Nonprofit Residential Care Home;* **CERT-119**, *Purchases of Tangible Personal Property and Services by Qualifying Exempt Organizations;* or **CERT-134**, *Exempt Purchases by Qualifying Governmental Agencies;* and does not have to get prior approval from the Department of Revenue Services (DRS), when it will resell the meals at one of five fundraising or social events per year that is exempt from tax under Conn. Gen. Stat. §12-412(94) including meals resold at conferences and seminars. See **Special Notice 98(11)**, *Exemption From Sales and Use Taxes of Sales by Nonprofit Organizations at Fundraising or Social Events.*

Government Purchases Not Requiring Preapproval: The federal government has implemented the "GSA SmartPay" program, which uses four categories of credit cards: Fleet, Purchase, Travel, and Integrated cards. Federal employees may purchase meals and lodging tax exempt by using **certain** GSA SmartPay cards when the purchases are billed to and paid by the federal government. U.S. government agencies making tax-exempt purchases of meals and lodging using GSA SmartPay cards are not required to get preapproval for these purchases from DRS and are not required to provide the retailer with CERT-112. See **Policy Statement 2000(1.1)**, *Retailer's Acceptance of U.S. Government "GSA SmartPay" Credit Card for Exempt Purchases.*

Instructions for the Purchaser: An officer of an exempt entity must complete and sign this certificate and submit it to DRS at least three weeks before an event to request the tax-exempt purchase of meals or lodging at a specific event. The exempt entity should include a copy of the flyer, announcement, or other promotional literature about the event with CERT-112. If the purchaser is an exempt organization, it must either attach a

copy of its I.R.C. §501(c)(3) or (13) determination letter issued by the U.S. Treasury Department or, if it was issued an exemption permit by DRS, enter its exemption permit number on CERT-112. If the purchaser is a qualifying governmental agency, no attachment is required. If the purchaser is a nonprofit charitable hospital, nonprofit nursing home, nonprofit rest home, or nonprofit residential care home, it must attach a copy of a valid and active license issued by the Department of Public Health under Chapter 368v of the Connecticut General Statutes and a copy of its I.R.C. §501(c)(3) or (4) determination letter issued by the U.S. Treasury Department or, if it was issued an exemption permit by DRS, enter its exemption permit number on CERT-112. If DRS concludes that the applicant is making a qualifying exempt purchase, CERT-112 with DRS official approval noted will be returned to the exempt entity. The exempt entity then provides CERT-112 to the retailer of meals or lodging. Keep a copy of this certificate, the documents attached, and records that substantiate the information on this certificate for at least six years from the date it is issued.

Events That Qualify for Refund Only: If the exempt entity will be paying (and will not be reimbursed, in whole or in part) for the meals or lodging of some of the attendees, but will be reimbursed in whole or in part for the meals or lodging of others, a preappproved exemption will **not** be issued. The exempt entity must pay tax on **all** the meals or lodging at the time of the purchase. However, DRS will refund the tax on those meals or lodging that were paid for by the exempt entity for which it was not reimbursed in whole or in part. The exempt entity must file, and DRS must approve, **CERT-122**, *Refund of Sales Tax Paid on Purchases of Meals or Lodging by Exempt Entities*. The exempt entity is not eligible for refund of the tax paid on meals or lodging for which it received full or partial reimbursement other than for meals sold under five one-day fundraising or social events per calendar year exemption. See **Policy Statement 2003(4)**, *Purchases of Meals or Lodging by Exempt Entities*, for more information.

Example 1: B, an exempt organization, sponsors a dinner to honor one of its members. The restaurant charges B \$50 per meal and B sells tickets for \$50 per person. The honoree and members of the immediate family attend as guests of the organization. B must pay sales tax on all meals purchased. It may, however, complete and file CERT-122 to claim a refund of the taxes paid only on meals consumed by the honoree and members of the immediate family.

Example 2: C, an exempt organization, sponsors a retirement dinner to honor one of its employees. The restaurant charges C \$60 per meal. C sells tickets for \$50 per person and pays the \$10 difference to the restaurant from its own funds. C must pay sales tax on the full price of all meals purchased. Because the organization received partial reimbursement for all of the meals, C is not eligible for a refund of any of the tax paid.

Instructions for Retailer of Meals or Lodging: Acceptance of this certificate, when properly completed and with DRS official approval noted, relieves the retailer from the burden of proving the sale of meals or lodging was not subject to tax. This certificate is valid only if taken in good faith from an exempt entity.

Do **not** accept this certificate unless you directly invoice and charge the exempt entity for the meals or lodging. Do **not** accept the certificate unless you are directly paid by the exempt entity with a check drawn on the exempt entity's own checking account or with a credit card issued in the exempt entity's name (not in the name of one of its members, employees, or officers). Cash payments do not satisfy this condition, regardless of the cost of the meals or lodging.

Keep this certificate, the documents attached, and bills or invoices to the exempt entity for at least six years from the date that the meals or lodging were purchased. The bills, invoices, or records covering the purchase made under this certificate must be marked "Exempt Under CERT-112" to indicate an exempt purchase has occurred. This certificate only applies to the specific event indicated and may not be used for the exempt purchase of any meals or lodging at any other event.

Name of Exempt Entity: Federal			deral Employer Identification Number			
Address of Exempt Entity Conne				Connecticut Exemption Permit Number (If any)		
(If the exempt entity was not issued a Connecticut exempt	tion permit (E-number), attach a copy of the exempt entity's I.R.C. §5	01(c)(3), (4), or (1	13) determination lette	er.)		
Name of Retailer			Check Appropriate B	ox(es)		
Address of Retailer			Date(s) of Event			
	xample, meeting of board of trustees, or luncheon to honor volunteers)	ee instructions))			
Column A	Column B		Column C			
Total Number of Meals or Lodging to be PurchasedNumber for Which No Reimbursement, Full or Partial, Will Be ReceivedNumber for Which Reimbursement Partial, Will Be Received			rsement, Full or			
The sum of the number	rs entered in Column B and in Column C should equal the	number entere	ed in Column A.			
1. Will the exempt entity make a charge for the	e meals or lodging to those attending the event?		□ Yes	□ No		
2. Will the retailer of the meals or lodging dire	ctly invoice and charge the exempt entity for the meals or	lodging?	□ Yes	□ No		
. Will the exempt entity directly pay the retailer of the meals or lodging with a check drawn on its own checking account or with a credit card issued in its own name (and not in the name of one of its members, employees, or officers)?				□ No		

Declaration by Exempt Entity

I declare that the exempt organization, qualifying governmental agency, nonprofit charitable hospital, nonprofit nursing home, nonprofit rest home, or nonprofit residential care home:

- Is being directly invoiced and charged by the retailer;
- Is directly paying the retailer with a check drawn on its own account or with a credit card issued in its own name; and
- Will not be reimbursed, directly or indirectly, by donation or otherwise, for all or a portion of the cost of the meals or lodging by those consuming the meals or lodging.

I also declare that any exemption permit noted on this certificate, any determination letter or group exemption letter (as the case may be), and license issued by the Department of Public Health, if applicable, attached to this certificate, has not been canceled or revoked. I declare under penalty of law that I have examined this document (including any accompanying schedules and statements) and, to the best of my knowledge and belief, it is true, complete, and correct. I understand the penalty for willfully delivering a false return or document to DRS is a fine of not more than \$5,000, or imprisonment for not more than five years, or both. The declaration of a paid preparer other than the taxpayer is based on all information of which the preparer has any knowledge.

Print Name	Title	
Signature of Authorized Person	Date	Telephone Number

Notice to Retailers: Do not accept this certificate if DRS has not completed the following section and noted official approval.

For DRS Use Only

Request Approved by DRS

Official Approval/DRS

Request Disapproved by DRS

- □ Exempt entity did not provide proof of exempt status. (Connecticut exemption permit number or I.R.C. §501(c)(3), (4), or (13) determination letter, and license issued by the Department of Public Health, if applicable.)
- □ Exempt entity will not be directly invoiced and charged by the retailer of the meals or lodging.
- Exempt entity will not directly pay the retailer of the meals or lodging with a check drawn on its own checking account or with a credit card issued in its own name (and not in the name of one of its members, employees, or officers).
- □ Exempt entity will be reimbursed, in full or in part, for its payment for the meals or lodging by those consuming the meals or lodging.

Official Disapproval/DRS

Date Disapproved

Date Approved

Submit this certificate for approval to:

Department of Revenue Services Taxpayer Services Division - Exempt Organization Coordinator 25 Sigourney Street Hartford CT 06106-5032

For More Information: For other information, call the *Exempt Organization Coordinator* at **1-800-382-9463** (in-state) and choose Option 0 or **860-297-5962** (from anywhere). **TTY, TDD, and Text Telephone users** only may transmit inquiries anytime by calling **860-297-4911**. Preview and download forms and publications from the DRS Web site at **www.ct.gov/DRS**

CERT-113

Purchases of Tangible Personal Property and Services by a Nonprofit Charitable Hospital, Nonprofit Nursing Home, Nonprofit Rest Home, or Nonprofit Residential Care Home

General Purpose: A nonprofit charitable hospital, nonprofit nursing home, nonprofit rest home, or nonprofit residential care home must issue this certificate to retailers when purchasing tangible personal property or taxable services to be used by the institution exclusively for the purposes for which it was established.

The term **hospital** is defined in Conn. Gen. Stat. §19a-490(b) as an establishment for the lodging, care, and treatment of persons suffering from disease or other abnormal physical or mental conditions and includes inpatient psychiatric services in general hospitals.

The terms **nursing home, rest home, and residential care home** are defined in Conn. Gen. Stat. §19a-490(c) as an establishment that furnishes, in single or multiple facilities, food and shelter to two or more persons unrelated to the proprietor and in addition, provides services that meet a need beyond the basic provisions of food, shelter, and laundry.

Under Conn. Gen. Stat. §12-412(5), a qualifying nonprofit charitable hospital, nonprofit nursing home, nonprofit rest home, or nonprofit residential care home is:

- An institution that holds a valid and active license issued by the Department of Public Health under Conn. Gen. Stat. §19a-491 of Chapter 368v; and either
- An institution issued an exemption permit before July 1, 2002, by the Department of Revenue Services (DRS) that has not been cancelled or revoked by DRS; **or**
- An institution that is exempt from federal income tax under I.R.C. §501(a) and has been issued a determination letter by the Internal Revenue Service (IRS) as an organization described in I.R.C. §501(c)(3) or (4), and that has not been revoked by IRS.

A qualifying nonprofit charitable hospital, nonprofit nursing home, nonprofit rest home, or nonprofit residential care home that is not, and is not required to be, registered as a retailer with DRS may use this certificate to purchase any tangible personal property for resale at one of the five fundraising or social events of a day's duration during any calendar year. The event must be exempt from tax under Conn. Gen. Stat. §12-412(94). Otherwise, these nonprofit institutions may not purchase tangible personal property for resale with this certificate.

This certificate may not be used for purchases of taxable services for resale. This certificate may not be used for the purchase of meals or lodging, unless a qualifying nonprofit charitable hospital, nonprofit nursing home, nonprofit rest home, or nonprofit residential care home that is not, and is not required to be, registered as a retailer with DRS is purchasing meals for resale at one of the five fundraising or social events per year that is exempt from tax under Conn. Gen. Stat. §12-412(94). (See **Special Notice 98(11)**, *Exemption From Sales and Use Taxes of Sales by Nonprofit Organizations at Fundraising or Social Events* or **Informational Publication 2002(11)**, *Nonprofit Hospitals, Nonprofit Nursing Homes, Nonprofit Rest Homes, and Nonprofit Residential Care Homes.*)

If the purchaser is not a qualifying nonprofit charitable hospital, nonprofit nursing home, nonprofit rest home, or nonprofit residential care home or does not use the property or services purchased exclusively for the purposes for which the institution was established, the purchaser owes use tax on the total purchase price of the property or services. **Statutory Authority:** Conn. Gen. Stat. §12-412(5) and (94), and Chapter 368v of the Connecticut General Statutes.

Instructions for the Purchaser: An officer of a qualifying nonprofit charitable hospital, nonprofit nursing home, nonprofit rest home, or nonprofit residential care home must issue and sign this certificate to advise the seller of tangible personal property or taxable services that sales and use taxes do not apply to the purchase. Keep a copy of the certificate, the documents attached, and records that substantiate the information entered on this certificate for at least six years from the date this certificate is issued.

The purchaser must attach to this certificate a copy of the:

- License issued by the Department of Public Health under Chapter 368v of the Connecticut General Statutes and either;
- Exemption permit issued to the organization by DRS prior to July 1, 2002; or
- Determination letter issued by the IRS that establishes the organization is an exempt organization as described in I.R.C. §501(c)(3) or (4).

Instructions for the Seller: Acceptance of this certificate, when properly completed, relieves the seller from the burden of proving that the sale and storage, use, or other consumption, of the tangible personal property or taxable services are not subject to sales and use taxes. The certificate is valid only if taken in good faith from a qualifying nonprofit charitable hospital, nonprofit nursing home, nonprofit rest home, or nonprofit residential care home. For example, the good faith of the seller will be questioned if the seller knows of facts that suggest the purchaser is not a qualifying nonprofit charitable hospital, nonprofit nursing home, nonprofit nest home, or nonprofit rest home, or nonprofit charitable hospital, care home.

Keep this certificate, the documents attached, and bills or invoices to the purchaser for at least six years from the date the items or services were purchased. The bills, invoices, or records covering the purchases made under this certificate must be marked "Exempt Under CERT-113" to indicate that the purchases were exempt.

This certificate may be used for a single exempt purchase, in which case the box marked "Certificate for One Purchase Only" must be checked. This certificate may also be used for a continuing line of exempt purchases, in which event the purchaser must check the box marked "Blanket Certificate." A blanket certificate remains in effect from the date CERT-113 is issued until the date the institution's license with the Department of Public Health expires unless the purchaser revokes CERT-113 in writing before the date the license with the Department of Public Health expires.

A nonprofit charitable hospital, nonprofit nursing home, nonprofit rest home, or nonprofit residential care home must pay for its exempt purchases by a check drawn on its checking account or by a credit card issued in its name (and not in the name of any of its members or officers). A nonprofit charitable hospital, nonprofit nursing home, nonprofit rest home, or nonprofit residential care home may make a purchase of \$10 or less using cash from the institution's own funds. However, a blanket CERT-113 may not be used for a cash purchase, and a properly completed CERT-113, with the appropriate documents attached, must be issued to the retailer at the time of each cash purchase.

Name of Purchaser	Address	CT Tax Registration Number	Exemption Permit Number		
			Federal Employer ID #		
Name of Seller	Address	CT Tax Registration Number	Federal Employer ID #		
Check One Box Blanket Certificate Certificate for One Purchase Only					
Check Appropriate Box and Provide Writt	en Description of Each Item Purchase	ed			
Tangible Personal	Property Service(s)				
Description					

The nonprofit charitable hospital, nonprofit nursing home, nonprofit rest home, or nonprofit residential care home declares that the tangible personal property or taxable services described above will be used exclusively for the purposes for which the organization was established and will not be resold unless the purchase of tangible personal property or meals are for resale at one of the five fundraising or social events per year that are exempt from tax and the institution is not, and is not required to be, a registered retailer with DRS. The organization further declares that the license with the Department of Public Health attached to this certificate is active and valid and the state exemption permit or federal determination letter attached to this certificate has not been cancelled or revoked.

According to Conn. Gen. Stat. §12-412(5) or Conn. Gen. Stat. §12-412(94), the purchase of the item(s) is exempt from sales and use taxes.

Declaration: I declare under penalty of law that I have examined this return or document (including any accompanying schedules and statements) and, to the best of my knowledge and belief, it is true, complete, and correct. I understand the penalty for willfully delivering a false return or document to DRS is a fine of not more than \$5,000, or imprisonment for not more than five years, or both.

Name of Purchasing Institution

By:

Authorized Signature of Owner or Officer

Title

Date

CERT-114

Commercial Motor Vehicle or Motor Bus Purchased Within Connecticut for Use in Interstate Commerce as an Interstate Motor Bus

General Purpose: The purchaser of either: (1) a commercial motor vehicle as defined in Conn. Gen. Stat. §14-1(11)(A) and (B); or (2) a motor bus as defined in Conn. Gen. Stat. §14-1(44); should use this certificate to purchase the commercial motor vehicle or motor bus which will:

- Be operated as defined in Conn. Gen. Stat. §13b-88 or 13b-89; and
- Derive 75% of its revenue from its days in service from out-of-state trips or trips crossing state lines during the one-year period following the purchase date of the vehicle.

If the commercial motor vehicle or motor bus is not used in the manner described above, the purchaser owes use tax on the total purchase price.

Statutory Authority: Conn. Gen. Stat. §12-412(82) and (83).

Instructions for the Purchaser: An owner or officer of a business purchasing a commercial motor vehicle or motor bus for use in the manner described above can sign and issue this certificate to advise the seller of these items that the purchase is exempt. Keep a copy of the certificate and records that substantiate the information entered on this certificate for at least six years from the date it is issued. If you do not have a Connecticut tax registration number, enter the tax registration number assigned by another state and identify the state.

Instructions for the Seller: Acceptance of this certificate, when properly completed, relieves the seller from the burden of proving the sale and storage, use, or other consumption, of the commercial motor vehicle or motor bus is not subject to sales and use taxes. The certificate is valid only if taken in

good faith from a person who is purchasing a commercial motor vehicle or motor bus that will be operated as defined in Conn. Gen. Stat. §13b-88 or 13b-89, and that will derive 75% of its revenue from its days in service from out-of-state trips or trips crossing state lines during the one-year period following the purchase date of the vehicle. For example, the good faith of the seller will be questioned if the seller knows of facts that suggest the commercial motor vehicle or motor bus will not be operated under the provisions of Conn. Gen. Stat. §13b-88 or 13b-89. Keep this certificate and bills or invoices to the purchaser for at least six years from the date of the purchase. The bills, invoices, or records covering all purchases made under this certificate must be marked to indicate this was an exempt purchase. The words "Exempt under CERT-114" satisfy the requirement.

This certificate can be used for a single exempt purchase only and cannot be used as a "blanket certificate" for a continuing line of purchases.

You may enter a permit number issued by the Connecticut Department of Public Utility Control instead of a permit number issued by the Connecticut Department of Transportation (DOT) if the permit was issued prior to October 1, 1979, and has not been suspended or revoked by the DOT.

Name of Purchaser	Address	CT Tax Registration Number (<i>If none, explain</i>)	Federal Employer ID #
			Permit Number
Name of Seller	Address	CT Tax Registration Number (<i>If none, explain</i>)	Federal Employer ID #

Vehicle Identification Data

Make of Vehicle	Model	Year	
Color	Vehicle Identification Number		
Manufacturer's Gross Vehicle Weight Rating	Number of Passengers (including drive	er)	
Will this vehicle be used to transport students under age 21 to and from se	chool? 🛛 Yes 🗖 No		
Computation of Price	Trade-in Dat	а	
Gross Sales Price	Make	Model	
Trade-in Allowance	Year		
Net Sales Price	State of Registration and Plate Number		
	Vehicle Identification Number		

Declaration by Purchaser

The vehicle described above is a commercial motor vehicle as defined in Conn. Gen. Stat. §14-1(11)(A) and (B); or a motor bus as defined in Conn. Gen. Stat. §14-1(44) that:

- Will be operated as defined in Conn. Gen. Stat. §13b-88 or 13b-89; and
- Will derive 75% of its revenue from its days in service from out-of-state trips or trips crossing state lines during the one-year period following the purchase date of the vehicle.

Declaration: I declare under penalty of law that I have examined this return or document (including any accompanying schedules and statements) and, to the best of my knowledge and belief, it is true, complete, and correct. I understand the penalty for willfully delivering a false return or document to DRS is a fine of not more than \$5,000, or imprisonment for not more than five years, or both.

Name of Purchaser

By:

Signature of Authorized Person

Title

CERT-115

Exempt Purchases of Gas, Electricity, and Heating Fuel

General Purpose: This certificate is used by the purchaser of: gas, including bottled gas; electricity when delivered to consumers through mains, lines, pipes, or bottles; or heating fuel for use:

- In any residential dwelling when the meter through which the gas, electricity, or heating fuel is measured furnishes gas, electricity, or heating fuel for both residential and non-residential purposes. (If a building is used solely for housing, the consumer need not provide this certificate to make exempt purchases of gas, electricity, or heating fuel.);
- Directly in agricultural production provided the exemption is allowed only for a metered building, location, or premises at which not less than 75% of the gas, electricity, or heating fuel consumed at the building, location, or premises is used for agricultural production;
- Directly in the fabrication of a finished product to be sold provided the exemption is allowed only for a metered building, location, or premises at which not less than 75% of the gas, electricity, or heating fuel consumed at the building, location, or premises is used for fabrication; or
- Directly in an industrial manufacturing plant provided the exemption is allowed only for a metered building, location, or premises at which not less than 75% of the gas, electricity, or heating fuel consumed at the building, location, or premises is used for manufacturing.

If the gas, electricity, or heating fuel is not used in the manner described above, the purchaser who claimed an exemption owes use tax on the total price of the gas, electricity, or heating fuel purchased under this exemption.

Statutory Authority: Conn. Gen. Stat. §§12-412(1), 12-412(3)(A), 12-412(5), 12-412(8), 12-412(16), and 12-412h.

Instructions for the Purchaser: This certificate is used by:

- An owner of a commercial building at which the gas, electricity, or heating fuel is used predominantly (more than 50%) for residential purposes; or
- An owner or officer of an establishment that uses the gas, electricity, or heating fuel in a location at which (A) agricultural production; (B) the fabrication of a finished product to be sold; or (C) production in an industrial manufacturing plant takes place.

The certificate advises the seller of gas, electricity, or heating fuel that the purchase is exempt. Keep a copy of the certificate and records that substantiate the information entered on this certificate for at least six years from the date it is issued. If you do not have a Connecticut tax registration number, enter the tax registration number assigned by another state and identify the state.

Instructions for the Seller: Acceptance of this certificate, when properly completed, relieves the seller from the burden of proving that the sale and storage, use, or other consumption of the gas, electricity, or heating fuel is not subject to sales and use taxes. The certificate is valid only if taken in good faith from the owner of a commercial building at which the gas, electricity, or heating fuel is used predominantly (more than 50%) for residential purposes; or the owner or officer of an establishment that uses the gas, electricity, or heating fuel in a location at which (A) agricultural production; (B) the fabrication of a finished product to be sold; or (C) production in an industrial manufacturing plant takes place. For example, the good faith of the seller will be questioned if the seller knows of facts that suggest the purchaser is not purchasing gas, electricity, or heating fuel for use in the portion of the building in which a finished product to be sold is fabricated. Keep this certificate and bills or invoices to the purchaser for at least six years from the date of the purchase. The bills, invoices, or records covering all purchases made under this certificate must be marked to indicate this was an exempt purchase. The words "Exempt under CERT-115" satisfy the requirement.

This certificate is a "blanket certificate" covering all purchases of gas, electricity, or heating fuel made under it. A blanket certificate remains in effect for a three-year period unless the purchaser revokes it in writing before the period expires.

For More Information: Call Taxpayer Services at 1-800-382-9463 (in-state) or 860-297-5962 (from anywhere). **TTY, TDD, and Text Telephone users** only may transmit inquiries anytime by calling 860-297-4911. Preview and download forms and publications from the DRS Web site at **www.ct.gov/DRS**

Name of Purchaser		Service Location		Federal Employer ID #
		Mailing Address if Differ	ent From Service Location	CT Tax Registration Number (If none, explain)
Name of Seller		Address		Federal Employer ID #
				CT Tax Registration Number (If none, explain)
Check One Box:	Gas	Electricity	Heating Fuel	

Continued on Reverse

- □ If the purchaser is a commercial customer whose gas, electricity, or heating fuel usage is predominantly for residential purposes and claims exemption under Conn. Gen. Stat. §12-412(3) or (16) as a residential user, check this box and sign the declaration below.
- □ If the purchaser claims exemption from sales and use taxes as a governmental entity under Conn. Gen. Stat. §12-412(1), check this box and sign the declaration below.
- □ If the purchaser claims exemption from sales and use taxes as a nonprofit charitable hospital, nonprofit nursing home, nonprofit rest home, or nonprofit residential care home, check this box. Provide your exemption certificate number here, and sign the declaration below.
- If the purchaser claims exemption from sales and use taxes as an organization established exclusively for charitable, religious, scientific, educational, literary, historical, or cemetery purpose, check this box. Provide your Connecticut exemption number, if any, or attach a copy of the determination letter or group exemption letter issued by the I. R. S. that establishes the organization has been determined to be an exempt organization described in I.R.C. \$501(c)(3) or (13), and sign the declaration below.

□ If the purchaser claims exemption under Conn. Gen. Stat. §12-412(3) or (16) for purchases of gas, electricity, or heating fuel for use in a location at which agricultural production, the fabrication of a finished product to be sold, or production in an industrial manufacturing plant takes place, check this box, complete the remainder of this certificate, and sign the declaration below.

Note: If there is any change in the circumstances enabling you to claim exemption under Conn. Gen. Stat. §12-412(3) or (16), you must notify the seller within 60 days of the change.

Purchasers using gas, electricity, or heating fuel in agricultural production, fabrication of a finished product to be sold, or in an industrial manufacturing plant must complete this section.

I certify that the gas, electricity, or heating fuel being purchased under this exemption certificate is consumed in a metered building, location, or premises for use in:

- Agricultural production
- **G** Fabrication of a finished product to be sold

□ An industrial manufacturing plant

and that not less than 75% of the gas, electricity, or heating fuel consumed at the metered building, location, or premises is used in a location at which production, fabrication, or manufacturing takes place. When gas, electricity, or heating fuel measured by a single meter has a mixed use, the purchaser must establish that 75% or more of the gas, electricity, or heating fuel measured by the meter is used in a location at which production, fabrication, or manufacturing takes place.

How was the percentage of gas, electricity, or heating fuel used for exempt purposes computed?

List the product(s) being produced, fabricated, or manufactured at the building, location, or premises for which the exemption is claimed.

Do you presently use Form OR-248, *Farmer Tax Exemption Permit*, or an exemption permit for purchases of machinery, materials, tools, and fuel? Yes No

Declaration by Purchaser

The gas, electricity, or heating fuel being purchased under this certificate will be used in a commercial building at which the gas, electricity, or heating fuel is used predominantly (more than 50%) for residential purposes; or used directly in a location at which (A) agricultural production; (B) the fabrication of a finished product to be sold; or (C) production in an industrial manufacturing plant takes place.

In accordance with Conn. Gen. Stat. §§12-412(1), 12-412(3)(A), 12-412(5), 12-412(8), 12-412(16), and 12-412h, the purchase of gas, electricity, or heating fuel under this certificate is exempt from sales and use taxes.

Declaration: I declare under penalty of law that I have examined this return or document (including any accompanying schedules and statements) and, to the best of my knowledge and belief, it is true, complete, and correct. I understand the penalty for willfully delivering a false return or document to DRS is a fine of not more than \$5,000, or imprisonment for not more than five years, or both.

Name of Purchaser

By:

Authorized Signature of Owner or Officer

(Rev. 05/04)

CERT-116

Exempt Petroleum Products Certificate

Statutory Authority: Conn. Gen. Stat. §12-587.

General Purpose: To establish that charges made by a distributor selling **exempt petroleum products** to a purchaser are not subject to the petroleum products gross earnings tax, this certificate must be issued to the distributor by any person who is purchasing exempt petroleum products.

Definitions: For petroleum products gross earning tax purposes, the following products are **exempt petroleum products**:

- The product designated by the American Society for Testing and Materials as "Specification for Heating Oil D396-69," commonly known as number 2 heating oil, to be used exclusively for heating purposes or to be used in a commercial fishing vessel that qualifies for an exemption under Conn. Gen. Stat. §12-412;
- Kerosene, commonly known as number 1 oil, to be used exclusively for heating purposes, provided delivery is of both number 1 and number 2 oil and via a truck with a metered delivery ticket to a residential dwelling or to a centrally metered system serving a group of residential dwellings;
- The product identified as propane gas to be used exclusively for heating purposes;
- Bunker fuel oil, intermediate fuel, marine diesel oil, and marine gas oil to be used in any vessel having a displacement exceeding 4,000 dead weight tons;
- Any first sale of propane gas made on or before June 30, 2004, when the fuel is used as fuel for a motor vehicle;
- Any first sale occurring on or after July 1, 2002, of number 6 fuel oil, as defined in regulations adopted according to Conn. Gen. Stat. §16a-22c, to be used exclusively by a company that, in accordance with census data contained in the *Standard Industrial Classification (SIC) Manual*, 1987, is included in code classifications 2000 to 3999, inclusive, or in Sector 31, 32 or 33 in the *North American Industry Classification Systems* (NAICS) *United States*, 1997;
- Any first sale occurring on or after July 1, 2002, of number 2 heating oil used exclusively in a vessel primarily engaged in interstate commerce, which vessel qualifies for an exemption under Conn. Gen. Stat. §12-412;
- · Paraffin or microcrystalline waxes; and
- Any first sale of petroleum products to be used as fuel for a fuel cell, as defined in Conn. Gen. Stat §12-412(113), for the period July 1, 2002, to June 30, 2004.

Instructions for the Purchaser: Any person who is purchasing exempt petroleum products, **whether or not for resale to others**, must issue this certificate to the distributor from whom those products are being purchased.

If more than one type of exempt petroleum product is being purchased from the distributor, the purchaser must issue a separate **CERT-116** to the distributor for each type of product being purchased.

A purchaser who is required to issue this certificate to a distributor must keep a copy of this certificate and the records that substantiate the information entered on the certificate for at least three years from the date it is issued.

This certificate may be used for a single exempt purchase (in which event the purchaser must check the box marked "Certificate for One Purchase Only") or may be used for a continuing line of exempt purchases (in which event the purchaser must check the box marked "Blanket Certificate"). A blanket certificate remains in effect for three years from the date the certificate is issued unless the purchaser revokes it in writing before the period expires.

If the purchaser issues CERT-116 to the distributor for exempt petroleum products that ultimately are not put to an exempt use (for example, number 2 heating oil to be used exclusively for heating purposes is ultimately used as fuel for a motor vehicle), the purchaser is subject to and must pay the petroleum products gross earnings tax on the products.

Instructions for the Seller: Acceptance of this certificate, when properly completed, relieves the seller from the burden of proving the seller's gross earnings from the sale of an exempt petroleum product were not subject to the petroleum products gross earnings tax. The certificate is valid only if taken in good faith by the seller. The good faith of the seller will be questioned if the seller has knowledge of facts that give rise to a reasonable inference that the product sold is not an exempt petroleum product (because, for example, the seller has knowledge of facts that number 2 heating oil the seller has sold to the purchaser is likely to be used as fuel for a motor vehicle).

The seller must maintain a copy of this certificate and bills or invoices to the purchaser for at least three years from the date of purchase (or, if the certificate is used for a continuing line of exempt purchases, three years from the date of the last purchase). The seller will mark the bills, invoices, or records covering all purchases made under this certificate with the words "Exempt Petroleum Products Certificate" or "Exempt under CERT-116" to indicate an exempt purchase has occurred.

If the distributor is making a first sale in this state of petroleum products, some of which are exempt petroleum products and others of which are non-exempt petroleum products, tax is due on the distributor's gross earnings from the first sale of non-exempt petroleum products. The distributor's invoice should indicate that the tax applies to the gross earnings from the sale of the non-exempt petroleum products.

For More Information: Call the Excise Taxes Unit at 860-541-3225.

If you have questions about other Connecticut taxes, call DRS during business hours, Monday through Friday at **1-800-382-9463** (in-state) or **860-297-5962** (from anywhere). **TTY, TDD, and Text Telephone users** only may transmit inquiries 24 hours a day by calling **860-297-4911**. Preview and download forms and publications from the DRS Web site at **www.ct.gov/DRS**

Name of Purchaser	Address	Federal Employer Identification Number
		Connecticut Tax Registration Number (If none, explain)
Name of Distributor	Address	Federal Employer Identification Number
		Connecticut Tax Registration Number (If none, explain)
Check One Box:	Blanket Certificate	Certificate for One Purchase Only
Description of Petroleum Product(s) Sold:		
 The product designated by the American Society for Testing and Materials as "Specification for Heating Oil D396-69", commonly known as number 2 heating oil, to be used exclusively for heating purposes or to be used in a commercial fishing vessel, which vessel qualifies for an exemption under Conn. Gen. Stat. §12-412; Kerosene, commonly known as number 1 oil, to be used exclusively for heating purposes, provided delivery is of both number 1 and number 2 oil and via a truck with a metered delivery ticket to a residential dwelling or to a centrally metered system serving a group of residential dwellings; The product identified as propane gas to be used exclusively for heating purposes; Bunker fuel oil, intermediate fuel, marine diesel oil, and marine gas oil to be used in any vessel having a displacement exceeding 4,000 dead weight tons; 		
Any first sale of propane gas made on or before June 30, 2004, when the fuel is used as fuel for a motor vehicle;		
Any first sale occurring on or after July 1, 2002, of number 6 fuel oil, as defined in regulations adopted according to Conn. Gen. Stat. §16a-22c, to be used exclusively by a company which, in accordance with census data contained in the <i>Standard Industrial Classification (SIC) Manual</i> , 1987, is included in code classifications 2000 to 3999, inclusive, or in Sector 31, 32 or 33 in the <i>North American Industry Classification Systems (NAICS) United States</i> , 1997;		
Any first sale occurring on or after July 1, 2002, of number 2 heating oil to be used exclusively in a vessel primarily engaged in interstate commerce, which vessel qualifies for an exemption under Conn. Gen. Stat. §12-412;		
Paraffin or microcrystalline waxes;		
Any first sale of petroleum products to be used as fuel for a fuel cell, as defined in Conn. Gen. Stat §12-412(113), for the period July 1, 2002 to June 30, 2004.		

The petroleum product(s) described above is an **exempt petroleum product** as defined in this certificate and charges for the product(s) are not subject to the petroleum products gross earnings tax.

I declare under penalty of law that I have examined this certificate (including any accompanying schedules and statements) and to the best of my knowledge and belief, it is true, complete, and correct. I understand the penalty for willfully delivering a false return to DRS is a fine of not more than \$5,000, or imprisonment for not more than five years, or both. The declaration of a paid preparer other than the taxpayer is based on all information of which the preparer has any knowledge.

Name of Purchaser

By:

Signature of Authorized Owner, Officer, or Agent

Title

CERT-117

Purchases of Tangible Personal Property Incorporated Into or Consumed in Air Pollution Control Facilities

General Purpose: The purchaser uses this certificate to claim exemption from sales and use taxes under Conn. Gen. Stat. §12-412(22). The exemption is for purchases of tangible personal property or supplies acquired for incorporation into or used and consumed in the operation of facilities, the primary purpose of which is the reduction, control, or elimination of air pollution, certified as approved for such purpose by the Commissioner of the Department of Environmental Protection. The Commissioner may certify to a portion of the tangible personal property acquired for incorporation into such facilities to the extent that the portion has as its primary purpose the reduction, control, or elimination of air pollution.

This certificate may also be used to certify that, for purposes of the municipal property tax exemption under Conn. Gen. Stat. §12-81(52), the tangible personal property has been approved for incorporation into or used and consumed in the operation of air pollution abatement facilities. For information on either of these provisions, see **Policy Statement 99(2)**, *Tax Exemptions for Certain Air Pollution Control Equipment*.

Statutory Authority: Conn. Gen. Stat. §§12-412(22) and 12-81(52)

Repeal of the Corporation Business Tax Credit: Effective for income years beginning on or after January 1, 1998, the corporation business tax credit under Conn. Gen. Stat. §12-217c, for certain expenses for air pollution abatement is repealed. Any corporation eligible for this tax credit may carry any remaining tax credit forward as the provisions of this section would have allowed prior to repeal.

Purchases of Items Not Listed in PS 99(2): The purchaser must obtain and attach to this certificate written approval from the Commissioner of the Department of Environmental Protection indicating that an item of tangible personal property is approved for use in an air pollution control facility. For information on how to obtain written approval from the Department of Environmental Protection (DEP), see PS 99(2).

Instructions for the Purchaser: An owner or officer of a business that purchases tangible personal property to be incorporated into or consumed in the operation of facilities, the primary purpose of which is the reduction, control or elimination of air pollution, certified as approved for such purpose by the Commissioner of the Department of Environmental Protection can issue and sign this certificate. To qualify for the exemption from sales and use taxes under Conn. Gen. Stat. §12-412(22), the purchaser must present this certificate to the retailer at the time of purchase of the qualifying tangible personal property.

To obtain the municipal property tax exemption under Conn. Gen. Stat. §12-81(52) which may be available for qualifying structures or equipment, the taxpayer must file a properly completed copy of this certificate with the assessor of the municipality in which the structures or equipment are located after confirming the municipality's procedures for qualifying for the exemption.

Instructions for the Seller: Acceptance of this certificate, when properly completed, relieves the seller from the burden of proving the sale of tangible personal property is not subject to sales and use taxes when the tangible personal property or supplies will be used or consumed in the operation of facilities, the primary purpose of which is the reduction, control, or elimination of air pollution, and is certified as approved for such purpose by the Commissioner of the Department of Environmental Protection.

The certificate is valid only if taken in good faith from a person who is an owner or officer of a business that will use tangible personal property being purchased as provided in Conn. Gen. Stat. §12-412(22). For example, the good faith of the seller will be questioned if the seller knows of facts that suggest the purchaser will not use the tangible personal property for air pollution abatement or that the tangible personal property cannot be used for such purpose or that the tangible personal property has not been approved by DEP. Keep this certificate together with proof that the tangible personal property is approved for use or consumption in air pollution abatement, and bills or invoices to the purchaser for at least six period from the date the items were purchased. The bills, invoices, or records covering purchases made under this certificate must be appropriately marked to indicate this is an exempt purchase. The words "Exempt Under CERT-117" satisfy the requirement.

This certificate may be used for individual exempt purchases, in which event the box marked "Certificate for One Purchase Only" must be checked. This certificate may also be used for a continuing line of exempt purchases, in which event the box marked "Blanket Certificate" must be checked. A blanket certificate remains in effect for a three-year period unless the purchaser revokes it in writing before the period expires.

Name of Purchaser	Address		CT Tax Registration Number (If none, explain)	Federal Employer ID Number
Name of Seller	Address		CT Tax Registration Number (If none, explain)	Federal Employer ID Number
Check One Box:		Blanket Certificate	Certificate for Or	ne Purchase Only
Check Applicable Box(es):		Air Pollution Equipment	Supplies/Consu	mables

Itemized Description of Items Purchased (For the municipal property tax exemption, include date acquired, date installed, and purchase price. These items must also be included on the *Declaration of Personal Property*):

Declaration by Purchaser

The item(s) described above are tangible personal property to be used or consumed by a business in the operation of facilities, the primary purpose of which is the reduction, control or elimination of air pollution, certified as approved for such purpose by the Commissioner of the Department Environmental Protection.

In accordance with Conn. Gen. Stat. §12-412(22), the purchase of these item(s) is exempt from sales and use taxes.

In accordance with Conn. Gen. Stat. §12-81(52), these items may be exempt from municipal property tax. Describe the items above and include on the *Declaration of Personal Property*.

Declaration: I declare under penalty of law that I have examined this return or document (including any accompanying schedules and statements) and, to the best of my knowledge and belief, it is true, complete, and correct. I understand the penalty for willfully delivering a false return or document to DRS is a fine of not more than \$5,000, or imprisonment for not more than five years, or both.

Name of Purchasing Business

By:

Authorized Signature of Owner or Officer

Title

Department of Revenue Services State of Connecticut Taxpayer Services Division 25 Sigourney Street Hartford CT 06106-5032

(Rev. 05/04)

CERT-119

Purchases of Tangible Personal Property and Services by Qualifying Exempt Organizations

General Purpose: A qualifying exempt organization must issue this certificate to retailers when purchasing items to be used by the organization exclusively for the purposes for which it was established. Under Conn. Gen. Stat. §12-412(8), a **qualifying exempt organization** is either:

- An organization issued an exemption permit by the Department of Revenue Services (DRS) under Conn. Agencies Regs. §12-426-15, if the permit has not been canceled or revoked by DRS; or
- An organization that is exempt from federal income tax under I.R.C. §501(a) and has been issued a determination letter by the U.S. Treasury Department as an organization described in I.R.C. §501(c)(3) or (13), if the determination letter has not been revoked by the Internal Revenue Service (IRS).

A qualifying exempt organization may use this certificate to purchase any tangible personal property for resale at one of five fundraising or social events of a day's duration during any calendar year. The event must be exempt from tax under Conn. Gen. Stat. §12-412(94). Otherwise, exempt organizations are not allowed to purchase tangible personal property for resale with this certificate. See **Special Notice 98(11)**, *Exemption From Sales and Use Taxes of Sales by Nonprofit Organizations at Fundraising or Social Events*.

Purchases of Meals and Lodging: In general, qualifying exempt organizations may not use this certificate to purchase meals and lodging, but must get preapproval from DRS for these purchases, and use **CERT-112**, *Exempt Purchases of Meals and Lodging by Exempt Entities*, or **CERT-123**, *Blanket Certificate for Exempt Qualifying Purchases of Meals or Lodging by an Exempt Entity*.

However, a qualifying exempt organization may purchase meals tax exempt using this certificate, without prior approval from DRS, when it will resell the meals at one of five fundraising or social events per year exempt under Conn. Gen. Stat. §12-412(94). See **Policy Statement 2003(4)**, *Purchases of Meals of Lodging by Exempt Entities*.

If the purchaser is not a qualifying exempt organization or does not use the property or services purchased exclusively for the purposes for which the organization was established, the purchaser owes use tax on the total purchase price of the property or services.

Statutory Authority: Conn. Gen. Stat. §12-412(8) and (94).

Instructions for the Purchaser: An officer of a qualifying exempt organization must issue and sign this certificate to advise the seller of tangible personal property or taxable services that sales and use taxes do not apply to the purchase. Keep a copy of this certificate, the documents attached, and records that substantiate the information entered on this certificate for at least six years from the date this certificate is issued.

The purchaser must attach to this certificate a copy of the:

- Exemption permit issued to the organization by DRS under Conn. Agencies Regs. §12-426-15; or
- Determination letter or group exemption letter issued by the IRS which establishes that the organization has been determined to be an exempt organization described in I.R.C. §501(c)(3) or (13).

For purchases made on or after January 1, 1996, a qualifying exempt organization covered by a group exemption letter, and that was **not** issued an exemption permit by DRS under Conn. Agencies Regs. §12-426-15, must attach to this certificate a copy of:

- The group exemption letter issued by the IRS to subordinate organizations (including the qualifying exempt organization) on whose behalf a central organization applied for recognition of exemption;
- The organization's written consent to the central organization to be covered by the group exemption letter; **and**
- The central organization's written notification to the IRS that the organization consents to be covered by the group exemption letter.

Instructions for the Seller: Acceptance of this certificate, when properly completed, relieves the seller from the burden of proving the sale and the storage, use, or consumption of the tangible personal property or taxable services are not subject to sales and use taxes. This certificate is valid only if taken in good faith from a qualifying exempt organization. The good faith of the seller will be questioned if the seller knows of facts that suggest the purchaser is not a qualifying exempt organization.

Keep this certificate, the documents attached, and bills or invoices to the purchaser for at least six years from the date the items or services were purchased. The bills, invoices or records covering the purchase made under this certificate must be marked "Exempt Under CERT-119" to indicate the purchase was exempt.

This certificate may be used for a single exempt purchase, in which case the box marked "Certificate for One Purchase Only" must be checked. This certificate may also be used for a continuing line of exempt purchases, in which case the box marked "Blanket Certificate" must be checked. A blanket certificate remains in effect for three years unless the purchaser revokes it in writing before the expiration of the three-year period. CERT-119 may not be used as a blanket certificate for purchases of tangible personal property for resale at any one of five fundraising or social events per calendar year exempt under Conn. Gen. Stat. §12-412(94).

An exempt organization must pay for its exempt purchases by a check drawn on its checking account or by a credit card issued in its name (and not in the name of any of its members or officers). An exempt organization may make a purchase of \$10 or less using cash from the organization's own funds. However, a blanket CERT-119 may not be used for a cash purchase, and a properly completed CERT-119, with the appropriate documents attached, must be issued to the retailer at the time of each cash purchase.

Name of Purchaser	Address	CT Tax Registration Number (If none, explain)	Exemption Permit # (<i>If any</i>)
			Federal Employer ID #
Name of Seller	Address	CT Tax Registration Number (<i>If none, explain</i>)	Federal Employer ID #

Check one box:

Blanket certificate (CERT-119 may not be used as a blanket certificate for purchases of tangible personal property for resale at any one of five fundraising or social events per calendar year exempt under Conn. Gen. Stat. §12-412(94). See below.)

Certificate for one purchase only

Purchases that qualify for exemption under Conn. Gen. Stat. §12-412(94). Indicate the number of prior fundraising or social events during this calendar year for which you claimed exemption under Conn. Gen. Stat. §12-412(94): ______

Check the appropriate box and provide a written description of each item purchased:

Tangible Personal Property Taxable Services

Description:

Declaration by Purchaser

The qualifying exempt organization declares that the tangible personal property or taxable services described above will be used exclusively for the purposes for which the organization was established, including the purchase of tangible personal property or meals for resale at one of five fundraising or social events per year exempt from tax. The organization further declares the exemption permit, determination letter, or group exemption letter (as the case may be) attached to this certificate has not been canceled or revoked.

According to Conn. Gen. Stat. §12-412(8) or Conn. Gen. Stat. §12-412(94), the purchase of the item(s) is exempt from sales and use taxes.

I declare under penalty of law that I have examined this certificate (including any accompanying schedules and statements) and, to the best of my knowledge and belief, it is true, complete, and correct. I understand the penalty for willfully delivering a false return to DRS is a fine of not more than \$5,000, or imprisonment for not more than five years, or both.

Name of Purchaser

By:

Signature of Authorized Person

Title

Department of Revenue Services State of Connecticut 25 Sigourney Street Hartford CT 06106-5032

(Rev. 01/05)

CERT-120

Machinery, Equipment, Tools, Materials, and Supplies Used in the Production of Printed Material or in Prepress Production

General Purpose: This certificate is used by the purchaser of machinery, equipment, tools, materials, and supplies to establish that the item(s) being purchased will be used predominantly:

- (a) In the production of printed material by a commercial printer or publisher; **or**
- (b) In the typesetting, color separation, finished copy with type proofs and artwork or similar content mounted for photomechanical reproduction, or other similar products to be sold for use in the production of printed materials (prepress production).

If the machinery, equipment, tools, materials, or supplies are not used in this manner, a purchaser who claimed the exemption owes a use tax on the total price of the item(s) purchased using this certificate.

Statutory Authority: Conn. Gen. Stat. §12-412(71) and (72).

Instructions for the Purchaser: An owner or officer of a purchaser described above can issue and sign this certificate to advise the seller of machinery, equipment, tools, materials, or supplies that the sales and use taxes do not apply to the charges for the purchase. This certificate may only be issued for machinery, equipment, tools, materials, or supplies used predominantly in the production of printed material by a commercial printer or publisher or by a person engaged in prepress production as described in Conn. Gen. Stat. §12-412(71) and (72). You must keep a copy of the certificate and records that substantiate the information entered on this certificate for at least six years from the date of the purchase. If you do not have a Connecticut tax registration number, enter the tax registration number assigned by another state and identify the state.

Instructions for the Seller: Acceptance of this certificate, when properly completed, relieves the seller from the burden of proving the sale and the storage, use, or other consumption of machinery, equipment, tools, materials, or supplies is not subject to sales and use taxes. The certificate is valid only if taken in good faith from a person who is a commercial printer or publisher engaged in the production of printed material or prepress production of products to be sold for use in the production of printed material. The good faith of the seller will be questioned if the seller knows of facts that suggest the purchaser is not a commercial printer, publisher or engaged in prepress production. Keep this certificate and bills or invoices to the purchaser for at least six years from the date of the purchase. The bills, invoices, or records covering all purchases made under this certificate must be marked to indicate this was an exempt purchase. The words "Exempt under CERT-120" satisfy the requirement.

This certificate can be used for individual exempt purchases, in which event the box marked "Certificate for One Purchase Only" must be checked. The certificate can also be used for a continuing line of exempt purchases, in which event the box marked "Blanket Certificate" must be checked. A blanket certificate remains in effect for a three-year period unless the purchaser revokes it in writing before the period expires.

Name of Purchaser	Address		CT Tax Registration Nun (If none, explain)	nber	Federal Employer ID #
Name of Seller	Address		CT Tax Registration Nun (If none, explain)	nber	Federal Employer ID #
Check One Box:			•		
🗖 Blanket Certifi	cate 🛛 Certif	ficate for On	e Purchase Only		
Check Appropriate Box and Provide Writt	en Description of Each It	em Purchase	ed		
□ Machinery	Equipment	□ Tools	☐ Materials	🗖 Suppli	es
Description:					

Declaration by Purchaser

The item(s) described on the front are machinery, equipment, tools, materials, or supplies to be used predominantly in:

- (a) The production of printed material by a commercial printer or publisher, as described in Conn. Gen. Stat. §12-412(71); or
- (b) The prepress production of products to be sold for use in the production of printed material, as described in Conn. Gen. Stat. §12-412(72).

In accordance with Conn. Gen. Stat. §12-412(71) and (72), the purchase of these item(s) is exempt from sales and use taxes.

Declaration: I declare under penalty of law that I have examined this return or document (including any accompanying schedules and statements) and, to the best of my knowledge and belief, it is true, complete, and correct. I understand the penalty for willfully delivering a false return or document to DRS is a fine of not more than \$5,000, or imprisonment for not more than five years, or both.

Name of Purchasing Company

By:

Title

(Revised 07/03)

CERT-121

Exemption for Landscaping and Horticulture Services, Window Cleaning Services, and Maintenance Services Provided to Recipients of Total Disability Benefits

General Purpose: A person eligible for and currently receiving total disability benefits under Title II of the Social Security Act (42 USC §401 et seq.) uses this certificate to purchase landscaping and horticulture services, window cleaning services, or maintenance services when the services are provided at that person's residence. If the services purchased exempt under this certificate are not provided at the person's residence, the purchaser who claimed the exemption owes use tax on the total price of the services purchased under the exemption.

Statutory Authority: Conn. Gen. Stat. §12-412(85).

Instructions for the Purchaser: A person eligible for and currently receiving total disability benefits under Title II of the Social Security Act signs and issues this certificate to the provider of the services described above to purchase the services to be provided at that person's home.

For this exemption, a *residence* is a place of abode for which the purchaser bears the primary financial responsibility of the upkeep. Therefore, a homeowner or condominium owner may qualify for the exemption. However, the Department of Revenue Services (DRS) will presume a renter or person living with a family member does not qualify unless there is a written agreement stating that the person receiving total disability benefits is responsible for the upkeep of the residence.

In the event of an audit by DRS, the purchaser must be able to present a Third Party Query certificate from the Social Security Administration proving the purchaser was eligible for and receiving total disability benefits at the time the services were purchased.

Keep a copy of this certificate for at least six years from the date the services were purchased.

Instructions for the Seller: Acceptance of this certificate, when properly completed, relieves the seller from the burden of proving that the sale and the consumption of landscaping and horticulture services, window cleaning services, or maintenance services are not subject to sales and use taxes. This certificate is valid only if taken in good faith from a person eligible for and receiving total disability benefits under the Social Security Act who is purchasing services to be provided at that person's residence. The good faith of the seller will be questioned if the seller knows of facts that suggest that the person furnishing this certificate is not receiving total disability benefits under the Social Security Act or that the services are to be provided at a location that is not the residence of that person. Keep this certificate and bills or invoices to the purchaser for at least six years from the date on which the services were purchased. The bill, invoices, or records covering all purchases made under this certificate must be marked **Exempt Under CERT-121** to indicate that the purchase was not taxable.

This certificate may be used for a single purchase, in which event the box marked **Certificate for One Purchase Only** must be checked. This certificate may also be used for a continuing line of purchases, in which event the box marked **Blanket Certificate** must be checked. A blanket certificate remains in effect for three years unless the purchaser revokes it in writing before the period expires.

Name of Purchaser	Address		Social Security Number
Name of Seller	Address	CT Tax Registration Number (If None, <i>explain)</i>	Federal Employer ID Number
Check One Box	Blanket Certificate	Certificate for One Purchase Only	

Description of Services Purchased

Declaration by Purchaser

I am eligible for and am currently receiving total disability benefits under the Social Security Act. The services described on this certificate are landscaping and horticulture services, window cleaning services, or maintenance services to be provided at my residence, as described in Conn. Gen. Stat. §12-412(85).

In accordance with Conn. Gen. Stat. §12-412(85), the purchase of these services is not subject to sales and use taxes.

I declare under penalty of law that I have examined the information in this certificate and to the best of my knowledge and belief it is true, complete, and correct. I understand the penalty for willfully delivering a false return to DRS is a fine of not more than \$5,000, or imprisonment for not more than five years, or both.

By:

Name of Purchaser

Signature

CERT-122

Refund of Tax Paid on Purchases of Meals or Lodging by Exempt Entities

General Purpose: Exempt organizations, qualifying governmental agencies, nonprofit charitable hospitals, nonprofit nursing homes, nonprofit rest homes, and nonprofit residential care homes must use this certificate to request a refund of tax paid on a qualifying exempt purchase of meals or lodging. (Any reference to *tax* in this document includes sales and use taxes and room occupancy tax, as applicable.) These organizations, governmental agencies, hospitals, and homes will be referred to as exempt entities throughout this certificate. Use this certificate **only** if all four of these conditions are met:

- 1. The retailer directly invoices and charges the exempt entity for the meals or lodging; **and**
- 2. The exempt entity directly pays the retailer with a check drawn on its own account or with a credit card issued in its own name; **and**
- 3. The exempt entity is not reimbursed, in whole or in part, by donation or otherwise, for its payment for the meals or lodging by those consuming the meals or lodging; **and**
- 4. This certificate is filed with the Department of Revenue Services (DRS) within three years from the last day of the month after the period for which the sales tax was paid.

Statutory Authority: Conn. Gen. Stat. §12-412(1)(A), (5), (8), and (94); §12-425.

Credit Card Purchases: If a credit card is used to pay the retailer of meals or lodging, the card must be issued in the name of the exempt entity. The credit card must be used exclusively to make purchases for the use of the exempt entity (not for the convenience of its officers, employees, or members). The credit card charges must be paid by a check drawn on the exempt entity's own checking account.

Nonqualifying Purchases: This certificate may not be used (and tax will not be refunded) on the purchase of meals or lodging not meeting all four conditions above. Nonqualifying purchases include fundraisers where those who attend are charged or are required to make any payment and seminars or conferences where meals or lodging are included in the conference or seminar registration fee except as described below.

An exempt entity may purchase meals tax exempt using **CERT-113**, *Purchases* of Tangible Personal Property and Services by a Nonprofit Charitable Hospital, Nonprofit Nursing Home, Nonprofit Rest Home, or Nonprofit Residential Care Home; **CERT-119**, *Purchases of Tangible Personal Property and Services by Qualifying Exempt Organizations*; or **CERT-134**, *Exempt Purchases by Qualifying Governmental Agencies*; when it will resell the meals at one of five fundraising or social events per year that is exempt from tax under Conn. Gen. Stat. §12-412(94) including meals resold at conferences and seminars. If a qualifying exempt entity pays tax on meals and later resells them at these events, the organization may request a refund from DRS without using CERT-122. See **Special Notice 98(11)**, *Exemption From Sales and Use Taxes* of Sales by Nonprofit Organizations at Fundraising or Social Events, **Informational Publication 2002(11)**, *Nonprofit Hospitals*, *Nonprofit Nursing Homes*, *Nonprofit Rest Homes*, and *Nonprofit Residential Care Homes*and **Policy Statement 98(5)**, *Sales and Use Tax Refund Policy*.

Government Purchases Not Requiring Preapproval: The federal government has implemented the "GSA SmartPay" program, which uses four categories of credit cards: Fleet, Purchase, Travel, and Integrated cards. Federal employees may purchase meals and lodging tax exempt by using **certain** GSA SmartPay credit cards when the purchases are billed to and paid by the federal government. U.S. government agencies making tax-exempt purchases of meals and lodging using GSA SmartPay cards are not required to get preapproval for these purchases from DRS and are not required to provide the retailer with **CERT-112**, *Exempt Purchases of Meals or Lodging by Exempt Entities*. See **Policy Statement 2000(1.1)**, *Retailer's Acceptance of U.S. Government "GSA SmartPay" Credit Card for Exempt Purchases.*

Who Should File This Certificate: If the exempt entity did not receive prior approval of exemption from DRS, either because it was reimbursed in whole or in part, for certain meals or lodging (although not reimbursed in whole or in part for other meals or lodging) or because it did not submit a properly completed CERT-112 at least three weeks before the event, the exempt entity must pay the tax to the retailer at the time of the purchase of the meals or lodging. It may then request a refund of tax paid on the particular meals or lodging for which it was not reimbursed, in whole or in part, by submitting this certificate to DRS.

Events That Qualify for Refund Only: If the exempt entity will be paying (and will not be reimbursed, in whole or in part) for the meals or lodging of some of the attendees, but will be reimbursed in whole or in part for the meals or lodging of others, a preapproved exemption will **not** be issued. The exempt entity must pay tax on **all** the meals or lodging at the time of purchase. However, if the exempt entity files CERT-122, and DRS approves the certificate, DRS will refund the tax on those meals or lodging paid by the exempt entity and not reimbursed in whole or in part. The exempt entity is not eligible for a refund of the tax paid on meals or lodging for which it received full or partial reimbursement other than for meals sold under the five one-day fundraising events per calendar year exemption. See **Policy Statement 2003(4)**, *Purchases of Meals or Lodging by Exempt Entities*, for more information.

Example 1: B, an exempt organization, sponsors a dinner to honor one of its members. The restaurant charges B \$50 per meal and B sells tickets for \$50 per person. The honoree and members of the immediate family attend as guests of the organization. B must pay sales tax on all meals purchased. It may, however, complete and file CERT-122 to claim a refund of the taxes paid only on meals consumed by the honoree and members of the immediate family.

Example 2: C, an exempt organization, sponsors a retirement dinner to honor one of its employees. The restaurant charges C \$60 per meal. C sells tickets for \$50 per person and pays the \$10 difference to the restaurant from its own funds. C must pay sales tax on the full price of all meals purchased. Because the organization received partial reimbursement for all of the meals, C is not eligible for a refund of any of the tax paid.

Instructions for the Purchaser: An officer of an exempt entity must complete and sign this certificate to request a refund of taxes paid on the qualifying exempt purchase of meals or lodging. If the purchaser is an exempt organization, it must attach either a copy of its I.R.C. §501(c)(3) or (13) determination letter issued by the U.S. Treasury Department or, if it was issued an exemption permit by DRS, enter its exemption permit number on CERT-122. If the purchaser is a qualifying governmental agency, no attachment is required. If the purchaser is a nonprofit charitable hospital, nonprofit nursing home, nonprofit rest home, or nonprofit residential care home, it must attach a copy of a valid and active license issued by the Department of Public Health under Chapter 368v of the Connecticut General Statutes and either a copy of its I.R.C. §501(c)(3) or (4) determination letter issued by the U.S. Treasury Department or, if it was issued an exemption permit by DRS, enter its exemption permit number on CERT-122. If DRS concludes a qualifying exempt purchase was made, the tax paid will be refunded to the purchaser. Keep a copy of this certificate and records that substantiate the information entered on this certificate for at least six years from the date it was issued. The following items must be included with CERT-122:

- 1. A copy of an itemized bill directly invoicing and charging the exempt entity for the meals or lodging. The bill must separately state the amount of sales tax charged on meals and lodging; **and either**
- 2. A copy of the cancelled check(s) (front and back), including the initial deposit, drawn on the exempt entity's checking account, directly paying for the meals or lodging; **or**
- 3. If payment is made by credit card, a copy of the exempt entity's credit card statement showing the purchase of the meals and lodging and a copy of the cancelled check(s) (front and back) drawn on the exempt entity's checking account that paid the credit card bill.

Name of Exempt Entity:	Federa	al Employer Identification Number	
Address of Exempt Entity	Connecticut Exemption Permit Number (<i>If any</i>)		
(If the exempt entity was not issued a Connecticut exemption permit (E-number), attach a copy of the exempt entity's I.R.C. §501(c)(3),	(4), or ((13) determination letter.)	
Name of Retailer		Check Appropriate Box(es)	
Address of Retailer		Date(s) of Event	
Describe Purpose or Reason for Event: (Be specific. For example, meeting of board of trustees, or luncheon to honor volunteers)			

The exempt entity must provide the following information about the purchases of meals or lodging: (See instructions)					
Column A	Column B	Column C			
Total Number of Meals or Lodging Purchased	Number for Which <i>No</i> Reimbursement, Full or Partial, Was Received	Number for Which Reimbursement, Full or Partial, Was Received			
Total Cost of Meals or Lodging Purchased (Excluding Tax) \$	Cost of Meals or Lodging for Which <i>No</i> Reimbursement, Full or Partial, Was Received (Excluding Tax)	Cost of Meals or Lodging for Which Reimbursement, Full or Partial, Was Received (Excluding Tax) \$			
Total Tax Paid on This Amount \$ <i>The sum of the numbers of</i>	Total Tax Paid on This Amount \$	Total Tax Paid on This Amount \$ number entered in Column A.			

Declaration by Exempt Entity

I declare that the exempt organization, qualifying governmental agency, nonprofit charitable hospital, nonprofit nursing home, nonprofit rest home, or nonprofit residential care home:

- Was directly invoiced and charged by the retailer;
- Directly paid the retailer with a check drawn on its own account or with a credit card issued in its own name; and
- Was not or will not be reimbursed, directly or indirectly, by donation or otherwise, for all or a portion of the cost of the meals or lodging by those consuming the meals or lodging.

I also declare that any exemption permit noted on this certificate, any determination letter or group exemption letter (as the case may be), and license issued by the Department of Public Health, if applicable, attached to this certificate, has not been canceled or revoked. I declare under penalty of law that I have examined this document (including any accompanying schedules and statements) and, to the best of my knowledge and belief, it is true, complete, and correct. I understand the penalty for willfully delivering a false return or document to DRS is a fine of not more than \$5,000, or imprisonment for not more than five years, or both. The declaration of a paid preparer other than the taxpayer is based on all information of which the preparer has any knowledge.

Print Name	Title	
Authorized signature	Date	Telephone Number

This Section is Completed by DRS

Request Approved by DRS

Official Approval/DRS

Date Approved

Request Disapproved by DRS

- \Box Exempt entity did not provide proof of exempt status. (Connecticut exemption permit number or I.R.C. §501(c)(3), (4), or (13) determination letter and the license issued by the Department of Public Health, if applicable.)
- \Box Exempt entity was not directly invoiced and charged by the retailer of the meals or lodging.
- Exempt entity did not directly pay the retailer of the meals or lodging with a check drawn on its own checking account or with a credit card issued in its own name (and not in the name of one of its members, employees, or officers).
- Exempt entity was or will be reimbursed, in whole or in part, for its payment for the meals or lodging by those consuming the meals or lodging.
- □ Certificate was not timely filed.

Official Disapproval/DRS

Date Disapproved

For More Information: For other information, call the *Exempt Organization Coordinator* at **1-800-382-9463** (in-state) and choose Option 0 or **860-297-5962** (from anywhere). **TTY, TDD, and Text Telephone users** only may transmit inquiries anytime by calling **860-297-4911**. Preview and download forms and publications from the DRS Web site at **www.ct.gov/DRS**

Submit	this	certificate	for	approval	to:
Submit	uno	continuate	101	approvar	w.

Department of Revenue Services Taxpayer Services Division - Exempt Organization Coordinator 25 Sigourney Street Hartford CT 06106-5032 (Rev. 01/05)

CERT-123

Blanket Certificate for Exempt Qualifying Purchases of Meals or Lodging by an Exempt Organization or Qualifying Governmental Agency

General Purpose: Exempt organizations or qualifying governmental agencies should use this certificate to establish that their purchases of meals or lodging are exempt from sales and use taxes. This certificate may be used **only** if these four conditions are met:

- 1. The retailer directly invoices and charges the exempt organization or qualifying governmental agency for the meals or lodging;
- 2. The exempt organization or qualifying governmental agency directly pays the retailer with a check drawn on its own account or with a credit card issued in its own name;
- 3. The exempt organization or qualifying governmental agency is not reimbursed, in whole or in part, by donation or otherwise, for its payment for the meals or lodging by those consuming the meals or lodging; **and**
- 4. The purchase of the meals or lodging occurs before the expiration date specified on the blanket certificate.

Statutory Authority: Conn. Gen. Stat. §12-412(1)(A), (8) and (94).

Credit Card Purchases: If a credit card is used to pay the retailer of meals or lodging, the card must be issued in the name of the exempt organization or qualifying governmental agency. The credit card must be used exclusively to make purchases for the use of the exempt organization or qualifying governmental agency (not for the convenience of its officers, employees or members). The credit card charges must be paid by a check drawn on the organization's or agency's own checking account.

Nonqualifying Purchases: This certificate may not be used (and tax must be paid) on the purchase of meals or lodging not meeting all four of the conditions above. Nonqualifying purchases include fund raisers where those who attend are charged or are required to make any payment and seminars or conferences where meals or lodging are provided at no extra charge to those paying the conference or seminar registration fee.

However, a qualifying exempt organization may purchase meals exempt from tax using **CERT-119**, *Purchases of Tangible Personal Property and Services by Qualifying Exempt Organizations*, or **CERT-134**, *Exempt Purchases by Qualifying Governmental Agencies*, and does not have to get prior approval from the Department of Revenue Services (DRS), when the organization will resell the meals at one of five fundraising or social events per year that is exempt from tax under Conn. Gen. Stat. §12-412(94). See Special Notice **98(11)**, *Exemption From Sales and Use Taxes of Sales by Nonprofit Organizations at Fundraising or Social Events*.

Purchases Not Requiring Preapproval: The federal government recently implemented the "GSA SmartPay" program, which uses four categories of credit cards: Fleet, Purchase, Travel, and Integrated cards. Federal employees may purchase meals and lodging tax exempt by using certain GSA SmartPay cards when the purchases are billed to and paid by the federal government. U.S. government agencies making tax-exempt purchases of meals and lodging using GSA SmartPay cards are not required to get preapproval for these purchases from DRS and are not required to provide the retailer with CERT-112, *Exempt Purchases of Meals or Lodging by Exempt Entities*. See Policy Statement 2000(1.1), *Retailer's Acceptance of U.S. Government "GSA SmartPay" Credit Card for Exempt Purchases*.

Instructions for the Purchaser: An officer of an exempt organization or qualifying governmental agency must complete and sign this certificate and submit it to DRS for qualifying exempt purchases of meals or lodging during a one year period. If the purchaser is an exempt organization, it must attach **either** a copy of its I.R.C. \$501(c)(3) or (13) determination letter issued by the U.S. Treasury Department **or**, if it was issued an exemption permit by DRS, enter its exemption permit number on CERT-123. If the purchaser is a

qualifying governmental agency, no attachment is required. If DRS concludes that qualifying exempt purchases are being made, the certificate, with DRS official approval noted, will be returned to the exempt organization or qualifying governmental agency. The exempt organization or qualifying governmental agency must then provide the approved CERT-123 to the retailer of meals or lodging. Keep a copy of this certificate, documents attached, and records that substantiate the information on this certificate for at least six years from the date it is issued.

Events That Qualify for Refund Only: If the exempt organization or qualifying governmental agency will be paying (and will not be reimbursed, in whole or in part) for the meals or lodging of some of the attendees but will be reimbursed in whole or in part for the meals or lodging of others, a preapproved exemption will **not** be issued. The exempt organization or qualifying governmental agency must pay tax on **all** the meals or lodging at the time of the purchase. However, DRS will refund the tax on those meals or lodging that were paid for by the exempt organization or qualifying governmental agency must file, and DRS must approve, **CERT-122**, *Refund of Sales Tax Paid on Purchases of Meals or Lodging by Exempt Entities.* The exempt organization or qualifying governmental agency is not eligible for refund of tax paid on those meals or lodging for which it received full or partial reimbursement. See **Policy Statement 2003(4)**, *Purchases of Meals or Lodging by Exempt Entities*, for additional information.

Example 1: B, an exempt organization, sponsors a dinner at a restaurant to honor one of its members. The restaurant charges B \$50 per meal and B sells tickets for \$50 per person. The honoree and members of the immediate family attend as guests of the exempt organization. B must pay sales tax on all meals purchased. It may, however, complete and file CERT-122 to claim a refund of the taxes paid only on meals consumed by the honoree and members of the immediate family.

Example 2: C, an exempt organization, sponsors a retirement dinner at a restaurant to honor one of its employees. The restaurant charges C \$60 per meal. C sells tickets for \$50 per person and pays the \$10 difference to the restaurant from its own funds. C must pay sales tax on the full price of all meals purchased. Because the organization received partial reimbursement for all of the meals, C is not eligible for a refund of any of the tax paid.

Instructions for Retailer of Meals or Lodging: Accept this certificate only if you directly invoice and charge the exempt organization or qualifying governmental agency for the meals or lodging. Accept the certificate only if you are directly paid by the exempt organization or qualifying governmental agency with a check drawn on the exempt organization's or qualifying governmental agency's own checking account or with a credit card issued in the organization's or agency's name (not in the name of one of its members, employees or officers). Cash payments will not satisfy this condition, regardless of the cost of the meals or lodging.

Acceptance of this certificate, when properly completed and with DRS official approval noted, relieves the retailer from the burden of proving the sale of meals or lodging is not subject to sales and use taxes. This certificate is valid only if taken in good faith from an exempt organization or qualifying governmental agency.

Keep a copy of this certificate, the attached documents, and bills or invoices to the purchaser for at least six years from the date the meals or lodging were purchased. The bills, invoices or records covering the purchase made under this certificate must be marked "Exempt Under CERT-123" to indicate an exempt purchase has occurred.

Name of: (<i>Check one box</i>) Exempt Organization Qualifying Governmental Agency			Federal Employer Identification Number		
Address of Exempt Organization or Qualifying Governmental Agency			Connecticut Exemption Permit Number (If any)		
(If the exempt organization was not issued a Connecticut exemption permit (E-number), at	tach a copy of the exempt organization's	I.R.C. §501	(c)(3) or (13) dete	ermination letter.)	
Name of Retailer			Check Appropria	te Box(es)	
Address of Retailer					
Describe Purpose or Reason for Events: (Be specific. For example, meeting of board of truster	ees, or luncheon to honor volunteers)				
Will the exempt organization or qualifying agency receive reimbursement, full or partial, for any or all of the meals or lodging?	Will the retailer of the meals or le or organization for the meals or	00		nd charge the agency as \square No	
Will a charge, by whatever name called, be made for the meals or lodging by the exempt organization or qualifying governmental agency to those who will consume the meals or lodging?	Will the agency or organization of with a check drawn on its own ch own name (and not in the name	necking ac	count or with a	a credit card issued in its	
□ Yes □ No			□ Ye	s 🗆 No	

Declaration by Exempt Organization or Qualifying Governmental Agency

I declare that the exempt organization or qualifying governmental agency:

- Is being directly invoiced and charged by the retailer;
- Is directly paying the retailer with a check drawn on its own account or with a credit card issued in its own name; and
- Will not be reimbursed, directly or indirectly, by donation or otherwise, for all or a portion of the cost of the meals or lodging by those consuming the meals or lodging.

I also declare that any exemption permit noted on this certificate or any determination letter or group exemption letter (as the case may be) attached to this certificate has not been canceled or revoked. I declare under penalty of law that I have examined this document (including any accompanying schedules and statements) and, to the best of my knowledge and belief, it is true, complete, and correct. I understand the penalty for willfully delivering a false return or document to DRS is a fine of not more than \$5,000, or imprisonment for not more than five years, or both. The declaration of a paid preparer other than the taxpayer is based on all information of which the preparer has any knowledge.

Signature of Authorized Person	Date	Telephone Number
Print or Type Name	Print or Type Title	e

Notice to Retailers: Do not accept this certificate if the following section has not been completed and DRS official approval has not been noted.

This Section is Completed by the Department of Revenue Services

Request Approved by the Department

Official Approval/Department of Revenue Services

Expiration of Blanket Certificate: This certificate expires on _

Request Disapproved by the Department

- Exempt organization did not provide proof of exempt status. (Connecticut exemption permit number or I.R.C. §501(c)(3) or (13) determination letter.)
- Exempt organization or qualifying governmental agency will not be directly invoiced and charged by the retailer of the meals or lodging.
- Exempt organization or qualifying governmental agency will not directly pay the retailer of the meals or lodging with a check drawn on its own checking account or with a credit card issued in its own name (and not in the name of one of its members, employees or officers).
- Exempt organization or qualifying governmental agency will be reimbursed, in whole or in part, for its payment for the meals or lodging by those consuming the meals or lodging.

Official Disapproval/Department of Revenue Services

Date Disapproved

For More Information: For other information, call the Exempt Organization Coordinator at 1-800-382-9463 (in-state) and choose Option 0 or 860-297-5962 (from anywhere). TTY, TDD, and Text Telephone users only may transmit inquiries anytime by calling 860-297-4911. Preview and download forms and publications from the DRS web site at www.ct.gov/DRS

Submit this certificate for approval to: Department of Revenue Services Taxpayer Services Division Exempt Organization Coordinator 25 Sigourney Street Hartford CT 06106-5032

Date Approved

Department of Revenue Services State of Connecticut 25 Sigourney Street Hartford CT 06106-5032

(Rev. 01/05)

CERT-124

Purchases of Tangible Personal Property Incorporated Into or Consumed in Water Pollution Control Facilities

General Purpose: The purchaser uses this certificate to claim exemption from sales and use taxes under Conn. Gen. Stat. §12-412(21). The exemption is for purchases of tangible personal property acquired for incorporation into or used and consumed in the operation of facilities for the treatment of industrial waste before the discharge of industrial waste into any waters of the state or into any sewerage system emptying into the waters, the primary purpose of which is the reduction, control, or elimination of water pollution, certified as approved for the purpose by the Commissioner of the Department of Environmental Protection. The Commissioner may certify to a portion of the tangible personal property acquired for incorporation into the facilities to the extent that the portion has as its primary purpose the reduction, control, or elimination of water pollution.

This certificate may also be used to certify that for purposes of the municipal property tax exemption under Conn. Gen. Stat. §12-81(51), the tangible personal property has been approved for incorporation into or used and consumed in the operation of water pollution abatement facilities. For information on either of these provisions, see **Policy Statement 99(3)**, *Tax Exemptions for Certain Water Pollution Control Equipment*.

Statutory Authority: Conn. Gen. Stat. §§12-412(21) and 12-81(51)

Repeal of the Corporation Business Tax Credit: Effective for income years beginning on or after January 1, 1998, the corporation business tax credit under Conn. Gen. Stat. §12-217d for certain expenses for treating industrial waste is repealed. Any corporation eligible for this tax credit may carry any remaining tax credit forward as the provisions of this section would have allowed prior to repeal.

Purchases of Items Not Listed in PS 99(3): The purchaser must obtain and attach to this certificate written approval from the Commissioner of the Department of Environmental Protection indicating that an item of tangible personal property is approved for use in a water pollution control facility. For information on how to obtain written approval from the Department of Environmental Protection (DEP), see PS 99(3).

Instructions for the Purchaser: An owner or officer of a business that purchases tangible personal property to be incorporated into or consumed in the operation of facilities for the treatment of industrial waste before the discharge of industrial waste into any waters of the state or into any sewerage system emptying into the waters, the primary purpose of which is the reduction, control, or elimination of water pollution, certified as approved for such purpose by the Commissioner of the Department of Environmental Protection issues and signs this certificate. To qualify for the exemption from sales and use taxes under Conn. Gen. Stat. §12-412(21), the purchaser must present this certificate to the retailer at the time of purchase of the qualifying tangible personal property.

To obtain the municipal property tax exemption under Conn. Gen. Stat. §12-81(51) which may be available for qualifying structures or equipment, the taxpayer must file a properly completed copy of this certificate with the assessor of the municipality in which the structures or equipment are located after confirming that municipality's procedures for qualifying for the exemption.

Instructions for the Seller: Acceptance of this certificate, when properly completed, shall relieve the seller from the burden of proving the sale of tangible personal property is not subject to sales and use taxes when the tangible personal property will be used or consumed in the operation of facilities for the treatment of industrial waste before the discharge of industrial waste into any waters of the state or into any sewerage system emptying into any waters, the primary purpose of which is the reduction, control, or elimination of water pollution, and is certified as approved for the purpose by the Commissioner of the Department of Environmental Protection.

The certificate is valid only if taken in good faith from a person who is an owner or officer of a business that will use tangible personal property being purchased as provided in Conn. Gen. Stat. §12-412(21). For example, the good faith of the seller will be questioned if the seller knows of facts that suggest the purchaser will not use the tangible personal property for water pollution abatement or that the tangible personal property has not been approved by DEP. This certificate together with proof that the tangible personal property is approved for use or consumption in water pollution abatement, and bills or invoices to the purchaser, must be maintained by the seller for at least six years from the date on which the items were purchased. The bills, invoices, or records covering purchases made under this certificate must be appropriately marked to indicate an exempt purchase has occurred. The words "Exempt Under CERT-124" satisfy the requirement.

This certificate may be used for individual exempt purchases, in which event the box marked "Certificate for One Purchase Only" must be checked. This certificate may also be used for a continuing line of exempt purchases, in which event the box marked "Blanket Certificate" must be checked. A blanket certificate remains in effect for three years unless the purchaser revokes it in writing before the period expires.

Name of Purchaser	Address	CT Tax Registration Number (If none, explain)	Federal Employer ID Number
Name of Seller	Address	CT Tax Registration Number (If none, explain)	Federal Employer ID Number
Check One Box:	Blanket Certificate	Certificate for One Purcha	ase Only
Check Applicable Box(es):	Water Pollution Equipment	Supplies/Consumables	

Itemized description of items purchased (For the municipal property tax exemption include date acquired, date installed, and purchase price. These items must also be included on the *Declaration of Personal Property*):

Declaration by Purchaser

The item(s) described above are tangible personal property to be used or consumed by a business in the operation of facilities for the treatment of industrial waste before the discharge of industrial waste into any waters of the state or into any sewerage system emptying into the waters, the primary purpose of which is the reduction, control, or elimination of water pollution, certified as approved for the purpose by the Commissioner of the Department of Environmental Protection.

In accordance with Conn. Gen. Stat. §12-412(21), the purchase of these item(s) is exempt from sales and use taxes.

In accordance with Conn. Gen. Stat. §12-81(51), these items may be exempt from municipal property tax. Describe the items above and include on the *Declaration of Personal Property*.

Declaration: I declare under penalty of law that I have examined this return or document (including any accompanying schedules and statements) and, to the best of my knowledge and belief, it is true, complete, and correct. I understand the penalty for willfully delivering a false return or document to DRS is a fine of not more than \$5,000, or imprisonment for not more than five years, or both.

Name of Purchasing Business

BY:

Authorized Signature of Owner or Officer

Title

State of Connecticut Department of Revenue Services 25 Sigourney Street Hartford CT 06106-5032 (Rev. 01/06)

CERT-125

Sales and Use Tax Exemption for a Motor Vehicle Purchased by a Nonresident of Connecticut

Part I Instructions

Conn. Gen. Stat. §12-412(60) exempts from sales and use taxes the sale of any motor vehicle in this state:

- When the purchaser of the motor vehicle is not a resident of this state and does not maintain a permanent place of abode in this state; **and**
- The motor vehicle is not presented, or is not required to be presented, for registration with the Department of Motor Vehicles (DMV) in this state.

General Purpose: A nonresident purchaser should use this certificate in connection with the purchase of a motor vehicle exempt from sales and use taxes from a licensed Connecticut motor vehicle dealer (retailer) when the vehicle will not be presented, or is not required to be presented, for any form of registration in Connecticut except to obtain an in-transit plate.

This certificate is not valid unless it is wholly and correctly completed and acknowledged. Any misrepresentation will result in the imposition of use tax liability and statutory interest and penalties on the purchaser or sales tax liability and statutory interest and penalties on the retailer. The information in this certificate will be furnished to other states and is subject to verification by the State of Connecticut. If the purchaser is a corporation, an officer or authorized representative must sign the Purchaser's Declaration.

Instructions for the Purchaser: Use this certificate only if you do not maintain a permanent place of abode in Connecticut and will not present, or are not required to present, the motor vehicle for any form of registration in Connecticut except to obtain an in-transit plate.

Do **not** use this form if you maintain a permanent place of abode in Connecticut. A *permanent place of abode* is a dwelling place permanently maintained by an individual, whether or not owned by, rented, or leased to the individual and generally includes a dwelling place owned by or leased to his or her spouse. Generally, a barracks, motel room, or any construction that does not contain facilities ordinarily found in a dwelling, such as facilities for cooking, bathing, etc., are not deemed a permanent place of abode. Also, a place of abode is not deemed permanent if it is maintained only during a temporary stay for the accomplishment of a particular purpose. A corporation, partnership, limited liability company, or other business entity may qualify for this exemption only if:

- The entity maintains no Connecticut situs and owns no fixed assets located in this state;
- No partner, officer, or member of the entity or its affiliates, and no operator or user of the motor vehicle with an ownership interest in the entity or its affiliates, is a resident of Connecticut or is a nonresident that maintains a permanent place of abode in Connecticut; **and**
- The motor vehicle is not presented, or is not required to be presented, for registration with DMV.

Instructions for the Retailer: You must keep a copy of the certificate and a bill or invoice for at least six years from the date the item is purchased. The certificate is valid only if taken in good faith from a person who does not maintain a permanent place of abode in this state or a business entity that meets the requirements set forth above and will not present, or is not required to present, this motor vehicle for any form of registration in Connecticut except to obtain an in-transit plate. The good faith of the retailer will be questioned if the retailer knows or has knowledge of facts that give rise to a reasonable inference that the purchaser is a resident of Connecticut, maintains a permanent place of abode here, intends to present, or is required to present, the motor vehicle for registration with DMV in this state except to an obtain in-transit plate. The bill, purchase invoice, or records covering the purchase made under this certificate must be appropriately marked to indicate that an exempt purchase has occurred. The words "Exempt under CERT-125" satisfy this requirement.

For More Information: See Informational Publication 2004(27), *Q* & *A* on Purchases of Motor Vehicles by Nonresidents. Call Taxpayer Services at 1-800-382-9463 (in-state) or 860-297-5962 (from anywhere). TTY, TDD, and Text Telephone users only may transmit inquiries anytime by calling 860-297-4911.

Part II Retailer and Purchaser - R	lead instructions first	, then complete Parts II, III,	, IV, and V.	
Retailer Information				
Name of retailer			x Registration No	
Street address			f sale	
City or town, State, ZIP Code		Teleph	one No	
Purchaser Information				
Name of Purchaser		Daytime Telephone No		
If an individual: Home address		Business address	ited liability company, or other business entity:	
Name and address		Name and address of partners, officers, members, and		
	eets if necessary for the nam	Driver's License Number nes, addresses, and license numbers of	State Expiration Date of additional drivers.)	
Part III Motor Vehicle Identificatio				
Year Model				
Vehicle identification number		_ State of registration and number		
Computation of P	rice	Trade-in	Data	
Gross sales price*	Year	Make	Model	
Trade-in allowance				
Net sales price			fication number	
* Do not deduct manufacturer's rebates fi				
	bode as defined in Part I (on e of abode in Connecticut.	the requirements for business entiti	veldge that the retailer has explained to me the es as described in Part I) and I declare that I do sed the motor vehicle described in Part III from	
the retailer named in Part II. The purchaser is no meets the requirements described in Part I. The vehicle will not be presented, or is not required have examined this certificate and to the best of	ot a Connecticut resident and e purchaser is a resident of (to be presented, for registra	l does not maintain a permanent place (or the business entity is located in) tion with the Connecticut DMV. I d	e of abode in Connecticut, or the business entity the State of This motor leclare under the penalty of false statement that	

Thave examined this certificate and to the best of m	y knowledge and benef it is true, complete, and correct.	i understand the penalty for winting derivering a faise
return or document to the Department of Revenue	Services (DRS) is a fine of not more than \$5,000, or	imprisonment for not more than five years, or both.
Signature of purchaser		
or authorized person	Social Security Number	•

If corporation, partnership, limited liability company, or other business entity:		
Print name of purchaser or authorized person	_Title	Date
If jointly purchased, signature of other purchaser	Social Security Number	
Print name of other purchaser	_ Date	

Part V Retailer's Declaration

Please initial:

I, an authorized agent of the retailer named in Part II, declare that I have explained to the purchaser that owning, leasing or otherwise maintaining a permanent place of abode in Connecticut, even if it is not permanently occupied by the purchaser, subjects this purchase to Connecticut sales tax and prohibits the use of this certificate. If the purchaser is a business entity, I have explained the exemption requirements for business entities set forth in Part I, or if pertinent, I have explained the requirement for business entities to use this certificate as described in Part I.

Date

I, an authorized agent of the retailer named in Part II, declare under the penalty of false statement that I have examined this certificate and to the best of my knowledge and belief it is true, complete, and correct. I understand the penalty for wilfully delivering a false return or document to DRS is a fine of not more than \$5,000, or imprisonment for not more than five years, or both.

Print name of retailer's authorized agent

Signature of retailer's authorized agent Title CERT-125 (Back) (Rev. 01/06)

Department of Revenue Services State of Connecticut 25 Sigourney Street Hartford CT 06106-5032

(Rev. 01/05)

CERT-126

Exempt Purchases of Tangible Personal Property or Services for Low and Moderate Income Housing Facilities

General Purpose: Sponsors, owners, or operators of low and moderate income housing facilities, as well as contractors for the construction, renovation, repair, maintenance, or operation of these facilities, should use this certificate to purchase tangible personal property or services to be incorporated into or to be used and consumed exclusively in the operation of the facilities. The tangible personal property may be materials that will be physically incorporated into a construction project or supplies or equipment that will be used and consumed in the operation of the facility after its construction. The services may be renovation, repair, maintenance, janitorial, landscaping, or other services.

If the tangible personal property or services are not used in the manner described above, a purchaser who claimed an exemption owes use tax on the total price of the property.

Statutory Authority: Conn. Gen. Stat. §12-412(29).

Instructions for the Purchaser: Use this certificate for purchases of tangible personal property or services to be incorporated into or used and consumed exclusively in the operation of a low and moderate income housing facility. To qualify for the exemption from sales and use taxes afforded by Conn. Gen. Stat. §12-412(29), you must present this certificate to the retailer at the time of the purchase of the qualifying tangible personal property or services together with a signed and dated copy of the Facility Approval Letter from the Department of Revenue Services (DRS) identifying the low and moderate income housing facility named in this certificate and acknowledging that the facility is entitled to the exemption. Keep a copy of this certificate and records that substantiate the information entered on this certificate for at least six years from the date it is issued.

Instructions for the Seller: Acceptance of this certificate, when properly completed, relieves the seller from the burden of proving that tangible personal property or services are not subject to sales and use taxes when the tangible personal property or services will be incorporated into or used and consumed exclusively in the operation of a low and moderate income housing facility. The certificate is valid only if taken in good faith from a sponsor, owner, or operator of a low and moderate income housing facility, as described in Conn. Gen. Stat. §12-412(29), or from a contractor under contract with a sponsor, owner, or operator of the facility. Attach a signed and dated copy of the Facility Approval Letter from DRS identifying the low and moderate income housing facility named in the certificate and acknowledging that the facility is entitled to the exemption. The good faith of the seller will be questioned if the seller knows of facts that suggest the purchaser does not intend to use the property or services in connection with the low and moderate income housing facility identified in the Facility Approval Letter, or that the purchaser is not the sponsor, owner, or operator of the facility, or a contractor under contract with the sponsor, owner, or operator. Keep this certificate and bills or invoices to the purchaser for at least six years from the date of purchase. The bills, invoices, or records covering the purchase made under this certificate must be marked to indicate an exempt purchase was made. The words "Exempt under CERT-126" satisfy the requirement.

This certificate may be used for individual purchases, in which case the box marked "Certificate for One Purchase Only" must be checked. This certificate may also be used for a continuing line of exempt purchases, in which case the box marked "Blanket Certificate" must be checked. A blanket certificate remains in effect for three years unless the purchaser revokes it in writing before the period expires.

Name of Purchaser	Address	Connecticut Tax Registration # (If none, explain)	Federal Employer ID #
Name of Seller	Address	Connecticut Tax Registration # (If none, explain)	Federal Employer ID #
Purchaser is: Check Appropriate	Box(es) Contractor	of the facility named above.	- ·
If purchaser is a contractor, desc	ribe the purpose of the contract and	d identify the other contracting party or parties	
Provide written description of ea	ch item or service purchased.		

You must attach a signed and dated copy of the DRS Facility Approval Letter identifying the housing facility to this certificate.

Declaration by Purchaser

The item(s) described above are tangible personal property or services to be incorporated into or used and consumed exclusively in the operation of the low and moderate income housing facility identified above and in the attached Facility Approval Letter. I declare that the purchaser named above is the sponsor, owner, or operator of the facility or a contractor under contract with the sponsor, owner, or operator of the facility. I acknowledge that the purchaser will be liable for Connecticut use tax, plus applicable penalty and interest as of the date of purchase, on the total purchase price of the property or services if any of the requirements for the exemption under Conn. Gen. Stat. §12-412(29) are not present or are not met.

Declaration: I declare under penalty of law that I have examined this return or document (including any accompanying schedules and statements) and, to the best of my knowledge and belief, it is true, complete, and correct. I understand the penalty for willfully delivering a false return or document to DRS is a fine of not more than \$5,000, or imprisonment for not more than five years, or both.

Name of Purchaser

By:

Authorized Signature

Title

(Revised 01/05)

CERT-127

Exempt Purchases by an Enrolled Member or by the Tribal Government of the Mashantucket Pequot Tribe or Mohegan Tribe

General Purpose: An enrolled member or an agent of the Mashantucket Pequot Tribe or Mohegan Tribe uses this certificate for purchases or rentals of tangible personal property or purchases of services in Indian country of the tribe.

The purchaser who claims this exemption will owe use tax on the total purchase price of the tangible personal property or services if, at the time of purchase, the purchaser does not intend to use the tangible personal property or services exclusively in Indian country of the tribe and subsequently uses the tangible personal property or services outside of Indian country of the tribe.

Statutory Authority: Conn. Gen. Stat. §§12-407(a)(6), 12-408c, and 12-412(2).

Instructions for the Purchaser: An enrolled member or an agent of the Mashantucket Pequot Tribe or Mohegan Tribe signs and issues this certificate for purchases or rentals of tangible personal property or purchases of services in Indian country of the tribe with which the purchaser is affiliated.

Tangible personal property

- Sales and purchases of tangible personal property take place in Indian country of the tribe if title to the property passes to the purchaser in Indian country of the tribe.
- Rentals of tangible personal property take place in Indian country of the tribe if delivery of the property occurs in Indian country of the tribe.

Purchases or rentals of tangible personal property **are not exempt**, and sales and use taxes apply to the purchases, where title to the property or delivery of the rented property is taken by the purchaser outside of Indian country of the tribe even if the purchaser immediately transports the property into Indian country of the tribe.

Under the Buy Connecticut provision described in Conn. Gen. Stat. §12-408c, a business may apply to the Department of Revenue Services (DRS) for a refund of sales and use taxes paid on tangible personal property purchased from a Connecticut retailer when those goods will be:

- Shipped outside of Connecticut by common or contract carrier for exclusive use outside of Connecticut; or
- Incorporated into other property to be shipped outside of Connecticut for exclusive use outside of Connecticut.

The Buy Connecticut provision also allows the Commissioner of Revenue Services to issue permits that enable qualified purchasers to purchase property without payment of sales and use taxes. DRS considers Indian country of the tribe to be outside of Connecticut for purposes of the Buy Connecticut provision. (See **Special Notice 2001(5)**, *The "Buy Connecticut" Provision.*)

In addition, Conn. Gen. Stat. §12-407(6) excludes from use tax the exercise of any right or power over tangible personal property shipped or brought into Connecticut for the purpose of subsequently transporting it outside the state for use solely outside Connecticut, or to be processed, fabricated, or manufactured into, attached to, or incorporated into other tangible personal property to be transported and used solely outside Connecticut.

Services

The sale, storage, use, or other consumption of a service occurs where the benefit of the service is realized in accordance with Chapter 219 of the Connecticut General Statutes and related regulations. For example, certain

services, such as business management services, rendered for the benefit of a tribal business operating exclusively in Indian country of the tribe are realized in Indian country of the tribe even if the services are performed by a service provider located outside Indian country of the tribe. Services to real property, such as services to industrial, commercial, or income producing real property, are considered to be realized where the real property is located. Services to tangible personal property, such as repairs to motor vehicles or appliances, are also generally considered to occur at the location where the services are rendered. Purchasers of services should inquire with the DRS if they are uncertain of the taxability of the service.

Keep a copy of the certificate and records that substantiate the information entered on this certificate for at least six years from the date it is issued.

Instructions for the Seller: Acceptance of this certificate, when properly completed, relieves the seller from the burden of proving the sale, storage, use, or other consumption of tangible personal property or services is not subject to sales and use taxes. The certificate is valid only if taken in good faith from an enrolled member or an agent of the Mashantucket Pequot Tribe or Mohegan Tribe for sales where:

- Title to the tangible personal property passes to the purchaser in Indian country of the tribe (unless a Buy Connecticut permit is provided);
- The delivery of rented tangible personal property takes place in Indian country of the tribe; **or**
- The benefit of the service is realized in Indian country of the tribe under Connecticut law.

The good faith of the seller will be questioned if the seller knows of facts that suggest:

- Title to the property will not pass in Indian country of the tribe;
- Delivery of rented property will not take place in Indian country of the tribe;
- The benefit of the services rendered will be realized outside Indian country of the tribe;
- The purchaser does not intend to use the tangible personal property exclusively in Indian country of the tribe; or
- The purchaser is not an enrolled member or agent of the tribal government.

Sellers of services should inquire with DRS if they are uncertain of the taxability of the service being sold.

Keep this certificate and bills or invoices to the purchaser for at least six years from the date of the purchase. The bills, invoices, or records covering all purchases made under this certificate must be marked to indicate this was an exempt purchase. The words "Exempt under CERT-127" satisfy the requirement.

This certificate may be issued annually as a blanket certificate for a line of continuing purchases.

Name of Seller		Address		CT Tax Registration Number (<i>If none, explain</i>)	Federal Employer ID #
Check One Box	Blanket Certifi	cate	Certificate for On	e Purchase Only	
Check One Box	Property Purch	nased	Property Rented	Services Purchased	
Description					

Declaration by Purchaser

I declare that:

- I am either an enrolled member or agent of the Mashantucket Pequot Tribe or the Mohegan Tribe purchasing tangible personal property or services in Indian country of the tribe;
- Title to the property or delivery of rented property will be taken in Indian country of the tribe (unless a Buy Connecticut permit is provided); and
- The property purchased or rented or the benefit of services purchased is realized in Indian country of the tribe and will be used exclusively in Indian country of the tribe.

If, however, the tangible personal property purchased or rented under this certificate is intended to be used outside of Indian country of the tribe or the benefit of services purchased under this certificate will be realized outside of Indian country of the tribe, I acknowledge that the enrolled member or tribal government will be liable for Connecticut use tax on the total purchase price of the tangible personal property or services if and when the tangible personal property is actually used or the benefit of the services are realized outside Indian country of the tribe.

I declare under penalty of law that I have examined this document (including any accompanying schedules and statements) and, to the best of my knowledge and belief, it is true, complete, and correct. I understand the penalty for willfully delivering a false return or document to DRS is a fine of not more than \$5,000, or imprisonment for not more than five years, or both.

Print Name of Purchaser		Name of Tribe With Which the Purchaser	Is Affiliated	
By:	Signature		Title	Date
	Enrolled Member	Agent of the Tribal Government		

(Rev. 01/05)

CERT-128

Exempt Purchases by Contractors in Connection With Construction Projects in Indian Country of the Mashantucket Pequot or Mohegan Tribes

General Purpose: A construction contractor uses this certificate to purchase or rent tangible personal property for use exclusively in connection with construction projects performed for the Mashantucket Pequot Tribe or Mohegan Tribe or their enrolled members in Indian country of those tribes.

The tangible personal property may consist of materials and supplies to be physically incorporated into the construction project or equipment purchased or rented by the contractor to be used in Indian country of those tribes in fulfilling the contract if:

- The equipment is used exclusively and permanently in Indian country of the tribes; **and**
- The entire cost of the purchase is passed on to the tribe or an enrolled member of the tribe.

The exemption applies **only** when title to tangible personal property passes to the contractor or delivery of rented property is taken by the contractor in Indian country of the tribe.

Statutory Authority: Conn. Gen. Stat. §§12-407(a)(6), 12-408c, and 12-412(2).

Instructions for the Purchaser: A construction contractor signs and issues this certificate for purchases or rentals of tangible personal property used in connection with a construction contract performed for the Mashantucket Pequot Tribe or Mohegan Tribe or an enrolled member of the tribe in Indian country of the tribe when:

- Title to the property passes or the delivery of the rented property is taken in Indian country of the tribe (unless a Buy Connecticut permit is provided);
- The entire cost of the purchase or rental of the property is passed on to the tribe or an enrolled member of the tribe; **and**
- The equipment will be used exclusively and permanently (or for the entire rental period in the case of rented property) in Indian country of the tribe.

Purchases or rentals of tangible personal property **are not exempt**, and sales and use taxes apply to the purchases by a construction contractor, where title to the property or delivery of the rented property is taken by the purchaser outside of Indian country of the tribe even if the purchaser immediately transports the property to Indian country of the tribe.

However, under the Buy Connecticut provision as described in Conn. Gen. Stat. §12-408c, a business may apply to the Department of Revenue Services (DRS) for a refund of sales and use taxes paid on tangible personal property purchased from a Connecticut retailer when those goods will be:

- Shipped outside of Connecticut by common or contract carrier for exclusive use outside of Connecticut; **or**
- Incorporated into other property to be shipped outside of Connecticut for exclusive use outside of Connecticut.

The Buy Connecticut provision also allows the Commissioner of Revenue Services to issue permits that enable qualified purchasers to purchase property without payment of sales and use taxes. DRS considers Indian country to be outside of Connecticut for purposes of the Buy Connecticut provision. (See **Special Notice 2001(5**), *The "Buy Connecticut" Provision.*)

In addition, Conn. Gen. Stat. §12-407(6) excludes from use tax the exercise of any right or power over tangible personal property shipped or brought into Connecticut for the purpose of subsequently transporting it outside the state for use solely outside Connecticut, or to be processed, fabricated, or manufactured into, attached to, or incorporated into other tangible personal property to be transported, and used solely, outside Connecticut (such as into Indian country).

If title to property or delivery of rented property is taken outside of Indian country of the tribe and the purchaser intends to use the property outside of Indian country of the tribe and subsequently uses it outside of Indian country of the tribe, or if the entire cost of the purchase or rental is not passed on to the tribe or an enrolled member of the tribe, the purchaser is liable for use tax on the purchase price of the property.

Keep a copy of the certificate and records that substantiate the information entered on this certificate for at least six years from the date it is issued.

Instructions for the Seller: Acceptance of this certificate, when properly completed, relieves the seller from the burden of proving the sale, storage, use, or other consumption of tangible personal property is not subject to sales and use taxes. The certificate is valid only if taken in good faith from a contractor for sales or rentals or property that take place in Indian country of the tribe in connection with a construction contract that will be performed for the Mashantucket Pequot Tribe or Mohegan Tribe or an enrolled member of the tribe in Indian country of the tribe. Sales of property take place at the location where title to the property passes or where the rented property is delivered. The good faith of the seller will be questioned if the seller knows of facts that suggest:

- Title to the property does not pass or the delivery of rented property does not take place in Indian country of the tribe (unless a Buy Connecticut permit is provided);
- The purchaser does not intend to use the property, permanently and exclusively in Indian country of the tribe, in connection with a construction contract for the tribe or their enrolled members in Indian country of the tribe; **or**
- The entire cost of the purchase will not be passed on to the tribe or one of its enrolled members.

Keep this certificate and bills or invoices to the purchaser for at least six years from the date of the purchase. The bills, invoices, or records covering all purchases made under this certificate must be marked to indicate this was an exempt purchase. The words "Exempt under CERT-128" satisfy the requirement.

This certificate may be issued annually as a blanket certificate for a line of continuing purchases.

Name of Seller		Address		CT Tax Registration Number (<i>If none, explain</i>)	Federal Employer ID #
Name of Purchaser		Address		CT Tax Registration Number (<i>If none, explain</i>)	Federal Employer ID #
Check One Box	Blanket Cert	ficate	Certificate for One P	urchase Only	·
Check One Box	D Purchased		Rented		
Description					

Declaration by Purchaser

I declare that:

- The purchaser is a construction contractor purchasing or renting tangible personal property for use in connection with a construction contract with the Mashantucket Pequot Tribe or the Mohegan Tribe or an enrolled member of the tribe performed in the Indian country of the tribe;
- Title to the property or delivery of rented property will be taken in Indian country of the tribe (unless a Buy Connecticut permit is provided);
- The property will be used exclusively and permanently (in the case of rented property, for the entire rental period) by the contractor in Indian country of the tribe; **and**
- The entire cost of the property or entire cost of the rental of the property during the rental term will be passed on to the tribe or an enrolled member of the tribe.

I acknowledge that the contractor will be liable for Connecticut use tax, plus penalty and interest, on the total purchase price of the property if the contractor does not meet the conditions listed above.

I declare under penalty of law that I have examined this document (including any accompanying schedules and statements) and, to the best of my knowledge and belief, it is true, complete, and correct. I understand the penalty for willfully delivering a false return or document to DRS is a fine of not more than \$5,000, or imprisonment for not more than five years, or both.

Name of Tribe or Enrolled Member

Location of Construction Project

By:

Signature of Purchaser

Title

(Rev. 01/05)

CERT-129

Exemption for Items Used Directly in the Biotechnology Industry

General Purpose: The purchaser of machinery, equipment, tools, materials, supplies, and fuel uses this certificate to establish the item(s) being purchased will be used directly in the biotechnology industry.

If the machinery, equipment, tools, materials, supplies, and fuel are not used in the manner described above, a purchaser who claimed an exemption owes use tax on the total price of any items purchased under this exemption.

Statutory Authority: Conn. Gen. Stat. §12-412(89).

Instructions for the Purchaser: An owner or officer of a business involved in the application of technologies in biotechnology can sign and issue this certificate to advise the seller of machinery, equipment, tools, materials, supplies, and fuel that the purchase is exempt. Issue this certificate only for machinery, equipment, tools, materials, supplies, and fuel as defined in Conn. Gen. Stat. §12-412(89). Biotechnological applications include: recombinant DNA techniques, biochemistry, molecular and cellular biology, genetics and genetic engineering, biological cell fusion techniques, and new bioprocesses using living organisms, or parts of organisms, to produce or modify products, to improve plants or animals, to develop microorganisms for specific uses, to identify targets for small molecule pharmaceutical development, and to transform biological systems into useful processes and products.

Keep a copy of the certificate and records that substantiate the information entered on this certificate for at least six years from the date it is issued. If you do not have a Connecticut tax registration number, enter the tax registration number assigned by another state and identify the state. **Instructions for the Seller:** Acceptance of this certificate, when properly completed, relieves the seller from the burden of proving the sale and storage, use, or other consumption of the machinery, equipment, tools, materials, supplies, and fuel is not subject to sales and use taxes. The certificate is valid only if taken in good faith from a person who is engaged in the application of technologies in biotechnology. The good faith of the seller will be questioned if the seller knows of facts that suggest the purchaser is not engaged in applying technologies in biotechnology or that the item(s) purchased will not be used directly in these activities.

Keep this certificate and bills or invoices to the purchaser for at least six years from the date of the purchase. The bills, invoices, or records covering all purchases made under this certificate must be marked to indicate this was an exempt purchase. The words "Exempt under CERT-129" satisfy the requirement.

This certificate can be used for individual exempt purchases, in which event the purchaser must check the box marked "Certificate for One Purchase Only." The certificate can also be used for a continuing line of exempt purchases, in which event the purchaser must check the box marked "Blanket Certificate." A blanket certificate remains in effect for three years unless the purchaser revokes it in writing before the period expires.

Name of Purchaser	Address	CT Tax Registration Number (<i>If none, explain</i>)	Federal Employer ID #
Name of Seller	Address	CT Tax Registration Number (<i>If none, explain</i>)	Federal Employer ID #
Check One Box	-		
🗖 Blanket Certifi	cate Certificate for Or	e Purchase Only	
Check Appropriate Box and Provide Write	en Description of Each Item Purchase	ed	
□ Machinery	Equipment Tools	□ Materials □ Supplies □	☐ Fuel
Description			

Declaration by Purchaser

The item(s) described on the front are machinery, equipment, tools, materials, supplies, or fuel as defined in Conn. Agencies Regs. §12-412(89).

In accordance with Conn. Agencies Regs. §12-412(89), the purchase of these item(s) is exempt from sales and use taxes.

Declaration: I declare under penalty of law that I have examined this return or document (including any accompanying schedules and statements) and, to the best of my knowledge and belief, it is true, complete, and correct. I understand the penalty for willfully delivering a false return or document to DRS is a fine of not more than \$5,000, or imprisonment for not more than five years, or both.

Name of Purchasing Company

By:-

Authorized Signature of Owner or Officer

Title

CERT-130

Sales and Use Tax Exemption for Purchases by Water Companies

General Purpose: A purchaser of tangible personal property or services uses this certificate to establish the item(s) are being purchased by a water company for use in maintaining, operating, managing, or controlling a water source or distributing plant or system employed for the purpose of supplying water to 50 or more consumers.

Statutory Authority: Conn. Gen. Stat. §12-412(90).

Instructions for the Purchaser: An owner or officer of a water company, as the term is defined in Conn. Gen. Stat. §16-1(10), signs and issues this certificate to advise the seller of tangible personal property or services that sales and use taxes do not apply to charges for the purchase. This certificate may be issued only for purchases exempted under Conn. Gen. Stat. §12-412(90).

If the tangible personal property or services are not used in the manner described in this certificate, a purchaser who claimed the exemption owes a use tax on the total price of the item(s) purchased under the exemption.

Keep a copy of this certificate and records to substantiate the information entered on this certificate for at least six years from the date it is issued.

Instructions for the Seller: Acceptance of this certificate, when properly completed, relieves the seller from the burden of proving the sale to, and the storage, use, or other consumption by a water company of tangible personal property or services is not subject to sales and use taxes. This certificate is valid only if taken in good faith from a person who is an owner or

officer of a water company, as the term is defined in Conn. Gen. Stat. §16-1(10). The good faith of the seller will be questioned if the seller knows of facts that suggest the purchaser is not the water company or the tangible personal property or services purchased will not be used in maintaining, operating, managing, or controlling a water source or distributing plant or system employed for the purpose of supplying water to 50 or more consumers.

Keep this certificate and bills or invoices to the purchaser for at least six years from the date on which the items were purchased. The bills, invoices, or records covering all purchases made under this certificate must be appropriately marked "Exempt Under CERT-130" to indicate the purchase was not taxable.

This certificate may be used for a single purchase, in which event the box marked "Certificate for One Purchase Only" must be checked. This certificate may also be used for a continuing line of purchases, in which event the box marked "Blanket Certificate" must be checked. A blanket certificate remains in effect for three years unless the purchaser revokes it in writing before the period expires.

Name of Purchaser	Address	CT Tax Registration Number (If None, <i>explain)</i>	Federal Employer ID Number		
Name of Seller	Address	CT Tax Registration Number (If None, <i>explain)</i>	Federal Employer ID Number		
Check One Box	Blanket Certificate	Certificate for One Purchase Only			
Check Appropriate Box(es) and Provide a Written Description of Each Item Purchased					
	Tangible Personal Property	☐ Services			
Description					

Declaration by Purchaser

The item(s) described on this certificate are tangible personal property or services being purchased by a water company under the exemption provided in Conn. Gen. Stat. §12-412(90).

In accordance with Conn. Gen. Stat. §12-412(90), the purchase of the described item(s) is exempt from sales and use taxes.

I, the authorized representative of the **purchaser** named above, declare under penalty of law that I have examined the information in this certificate and to the best of my knowledge and belief it is true, complete, and correct. I understand the penalty for willfully delivering a false return to DRS is a fine of not more than \$5,000, or imprisonment for not more than five years, or both.

Name of Purchaser

By:

Signature

Title

(Revised 08/03)

CERT-131

Exemption for Projects of the Connecticut Resources Recovery Authority and Solid Waste-To-Energy Facilities

General Purpose: A purchaser of tangible personal property or services uses this certificate to establish the item(s) are being purchased to be incorporated into or used or consumed in the operation of a project of the Connecticut Resources Recovery Authority (CRRA) or in a solid waste-to-energy facility.

Statutory Authority: Conn. Gen. Stat. §12-412(92) and (95).

Instructions for the Purchaser: An owner or officer of the following signs and issues this certificate:

- CRRA;
- A lessee or operator of a project of CRRA where the purchases will be reimbursed by CRRA;
- An authority or operating committee of a solid waste-toenergy facility that holds a permit issued by the Commissioner of Environmental Protection under Conn. Gen. Stat. §22a-208a; or
- A lessee or operator of a solid waste-to-energy facility where the purchaser will be reimbursed by an authority or operating committee.

This certificate advises the seller of tangible personal property or services that sales and use taxes do not apply to charges for the purchase. This certificate may be issued only for purchases exempted under Conn. Gen. Stat. §12-412(92) or (95).

If the tangible personal property or services are not used in the manner described in this certificate, the purchaser who claimed the exemption owes a use tax on the total price of the item(s) purchased under the exemption.

Keep a copy of this certificate and records to substantiate the information entered on this certificate for at least six years from the date it is issued. If no Connecticut registration number has been assigned to the purchaser, enter the tax registration number assigned by another state and identify the state. **Instructions for the Seller:** Acceptance of this certificate, when properly completed, relieves the seller from the burden of proving the sale to, and the storage, use, or other consumption by a purchaser, as identified on the certificate, of tangible personal property or services is not subject to sales and use taxes. This certificate is valid only if taken in good faith from a person who is an owner or officer of the purchaser identified on the certificate. The good faith of the seller will be questioned if the seller knows of facts that suggest the purchaser is not a purchaser as identified on the certificate or item(s) purchased will not be incorporated into or used or consumed in the operation of a project of the CRRA or in a solid waste-to-energy facility.

Keep this certificate and bills or invoices to the purchaser for at least six years from the date on which the items were purchased. The bills, invoices, or records covering all purchases made under this certificate must be appropriately marked "Exempt Under CERT-131" to indicate the purchase was not taxable.

This certificate may be used for a single purchase, in which event the box marked "Certificate for One Purchase Only" must be checked. This certificate may also be used for a continuing line of purchases, in which event the box marked "Blanket Certificate" must be checked. A blanket certificate remains in effect for three years unless the purchaser revokes it in writing before the period expires.

Name of Purchaser	Address	CT Tax Registration Number (If None, <i>explain)</i>	Federal Employer ID Number		
Name of Seller	Address	CT Tax Registration Number (If None, <i>explain)</i>	Federal Employer ID Number		
Check One Box	Blanket Certificate	Certificate for One Purchase Only			
Address of CRRA Project or Solid Was	ste-To-Energy Facility				
Name of Owner (If purchaser is lessed	e or operator)	Address of Owner			
Check Appropriate Box(es) and Provide a Written Description of Each Item Purchased					
	Tangible Personal Property	Services			
Description					

Declaration by Purchaser

The item(s) described on this certificate are tangible personal property or services being purchased under the exemption provided in Conn. Gen. Stat.§12-412(92) and (95).

In accordance with Conn. Gen. Stat. §12-412(92) or (95), the purchase of the described item(s) is exempt from sales and use taxes.

I, the authorized representative of the **purchaser** named above, declare under penalty of law that I have examined the information in this certificate and to the best of my knowledge and belief it is true, complete, and correct. I understand the penalty for willfully delivering a false return to DRS is a fine of not more than \$5,000, or imprisonment for not more than five years, or both.

Name of Purchaser

By:

Signature

Title

Department of Revenue Services State of Connecticut Taxpayer Services Division 25 Sigourney Street Hartford CT 06106-5032

(Rev. 01/05)

CERT-132

Sales and Use Tax Exemption for Purchases Made Under the Buy Connecticut Provision

General Purpose: The holder of a *Buy Connecticut Provision Exemption Permit* uses this certificate to purchase tangible personal property in Connecticut without payment of tax, for use in carrying on a trade, occupation, business, or profession, when the property will be shipped out of the state for exclusive use by the purchaser outside the state.

Statutory Authority: Conn. Gen. Stat. §12-408c.

Instructions for the Purchaser: An owner or officer of an entity carrying on a trade, occupation, business, or profession in Connecticut that holds a valid *Buy Connecticut Provision Exemption Permit* from the Department of Revenue Services (DRS) must sign and issue this certificate to advise the seller of tangible personal property that sales and use taxes do not apply to the charges for the purchase. You may issue this certificate only for purchases exempted under the Buy Connecticut provision. Attach a copy of your valid Buy Connecticut Provision Exemption Permit to this certificate.

You may store tangible personal property purchased with this certificate in Connecticut or process, fabricate, manufacture, or incorporate it into other tangible personal property in Connecticut. You may make no other use of the property. Within three years after purchase, you must transport the tangible personal property or the item into which the property has been incorporated outside Connecticut for exclusive use outside the state.

Keep a copy of this certificate and records that substantiate the information entered on this certificate for at least six years from the issue date.

Instructions for the Seller: Acceptance of this certificate, when properly completed, relieves the seller from the burden of proving the sale to or use of the tangible personal property described on the back of this document is not subject to sales and use taxes.

This certificate is valid only if the seller takes it in good faith from a person who is an owner or officer of an entity carrying on a trade, occupation, business, or profession in Connecticut that holds a valid *Buy Connecticut Provision Exemption Permit* from DRS. Do not accept this certificate unless the purchaser attached a copy of its valid *Buy Connecticut Provision Exemption Permit* to the certificate.

DRS will question the good faith of the seller if the seller knows, or could reasonably infer that:

- The purchaser is not carrying on a trade, occupation, business, or profession; **or**
- The tangible personal property will not eventually be transported outside Connecticut for exclusive use outside the state after being either stored or incorporated into other tangible personal property by the purchaser.

Keep this certificate and bills or invoices to the purchaser for at least six years from the date on which the items were purchased. Mark the bills, invoices, or records covering all purchases made under this certificate to show that the purchase was exempt. The words "Exempt Under CERT-132" satisfy the requirement.

You may use this certificate for individual exempt purchases. Check the box marked "Certificate for One Purchase Only." You may also use this certificate for a continuing line of exempt purchases, in which event you must check the box marked "Blanket Certificate." A blanket certificate for this exemption remains in effect from the date of the first purchase in a calendar year until the end of the calendar year unless the purchaser revokes it in writing before the period expires.

For More Information: See **Special Notice 2001(5)**, *The "Buy Connecticut" Provision.* Call Taxpayer Services at 1-800-382-9463 (in-state) or 860-297-5962 (from anywhere). **TTY, TDD, and Text Telephone users** only may transmit inquiries anytime by calling 860-297-4911. Preview and download forms and publications from the DRS Web site at **www.ct.gov/DRS**

Name of Purchaser	Address	Connecticut Tax Registration # (If none, explain)	Federal Employer Identification #	
Name of Seller	Address	Connecticut Tax Registration # (If none, explain)	Federal Employer Identification #	
Check One Box: Blanket Certificate (Through end of calendar year) Certificate for One Purchase Only				

Describe the Tangible Personal Property Purchased:

Declaration by Purchaser

The item(s) described on this certificate are tangible personal property being purchased exempt from sales and use taxes by an entity carrying on a trade, occupation, business, or profession in Connecticut with a valid *Buy Connecticut Provision Exemption Permit.* A copy of the permit is attached to this certificate.

Declaration: I declare, under the penalty of false statement, that I am an owner or officer of the purchaser, and that I have personal knowledge about the information contained in this certificate. I declare under penalty of law that I have examined this return or document (including any accompanying schedules and statements) and, to the best of my knowledge and belief, it is true, complete, and correct. I understand the penalty for willfully delivering a false return or document to DRS is a fine of not more than \$5,000, or imprisonment for not more than five years, or both.

Name of Purchaser

By:

Authorized Signature

Title

Department of Revenue Services State of Connecticut 25 Sigourney Street Hartford CT 06106-5032

(Rev. 01/05)

CERT-133

Date:

Date:

Contractor's Exempt Purchase Certificate for a Renovation Contract With a Direct Payment Permit Holder

(This certificate may not be used for new construction.)

I declare I am engaged in performance of a renovation construction contract for the following Direct Payment Permit holder:

Connecticut Tax Registration Number of Direct Payment Permit Holder:

Name of Direct Payment Permit Holder: _____

Address: ____

Project Name and Address: ____

The contractor or subcontractor must attach a copy of the direct payment permit to this certificate.

Construction Contracts Entered Into With Direct Payment Permit Holders: The contractor must purchase materials and supplies that are to be installed or placed in a project performed under this renovation contract and that will **remain** in the project after its completion without payment of sales and use tax. The contractor will not charge the Direct Payment Permit holder any sales or use tax on the materials and supplies. This includes tangible personal property that remains tangible personal property after its installation or placement. For such exempt purchases, the contractor must furnish the contractor's suppliers a completed certificate for each project. Note: The General Contractor's Information and Declaration Section must be completed in full. **Notice to Nonresident Contractors**: This certificate **does not** supersede any bonding requirements previously established by the Department of Revenue Services (DRS).

For More Information: Call Taxpayer Services at 1-800-382-9463 (in-state) or 860-297-5962 (from anywhere). TTY, TDD, and Text Telephone users only may transmit inquiries anytime by calling 860-297-4911. Preview and download forms and publications from the DRS Web site at www.ct.gov/DRS

General Contractor's Information and Declaration Section: I declare under penalty of law that I have examined this return or document (including any accompanying schedules and statements) and, to the best of my knowledge and belief, it is true, complete, and correct. I understand the penalty for willfully delivering a false return or document to DRS is a fine of not more than \$5,000, or imprisonment for not more than five years, or both.

Connecticut Tax Registration Number of General Contractor:

Name of General Contractor: _____

Authorized Signature:

Address: _____

Description of Work Performed:

Subcontractor's Information and Declaration Section: I declare under penalty of law that I have examined this return or document (including any accompanying schedules and statements) and, to the best of my knowledge and belief, it is true, complete, and correct. I understand the penalty for willfully delivering a false return or document to DRS is a fine of not more than \$5,000, or imprisonment for not more than five years, or both.

Connecticut Tax Registration Number of Subontractor:

Name of Subcontractor: ____

Authorized Signature:

Address: ____

Description of Work Performed: _____

Name of Contractor You Are Directly Subcontracted to, if Different from Above: ______

Notice to Nonresident Contractors: This certificate does not supersede any bonding requirements previously established by DRS.

Department of Revenue Services State of Connecticut Taxpayer Services Division 25 Sigourney Street Hartford CT 06106-5032 (Rev. 06/04)

CERT-134

Exempt Purchases by Qualifying Governmental Agencies

General Purpose: Qualifying governmental agencies must issue this certificate to retailers when purchasing tangible personal property or enumerated services. For purposes of this certificate, qualifying governmental agencies include:

- The United States and its agencies;
- The State of Connecticut or its political subdivisions or their agencies;
- · Certain other entities exempt under Connecticut law;
- Any entity that Connecticut is prohibited from taxing under the constitution or laws of the United States; and
- Persons acting as agents for any of these entities.

A qualifying governmental agency may use this certificate to purchase any tangible personal property for resale at any of one five fundraising or social events of a day's duration during any calendar year. The event must be exempt from tax under Conn. Gen. Stat. §12-412(94). Otherwise, governmental agencies are not allowed to purchase tangible personal property for resale with this certificate. See **Special Notice 98(11)**, *Exemption From Sales and Use Taxes of Sales by Nonprofit Organizations at Fund-raising or Social Events*.

Statutory Authority: Conn. Gen. Stat. §12-412(1)(A) and §12-412(2)

Instructions for the Purchaser: An authorized person acting on behalf of a qualifying governmental agency must issue and sign this certificate to advise the seller of tangible personal property or taxable services that sales and use taxes do not apply to the purchase. The purchases must be made by the qualifying governmental agency using the agency's own funds.

Purchases made by individual employees who will be reimbursed by a qualifying governmental agency **do not** qualify for exemption under any circumstances, even if the purchases are made in the employee's official capacity.

If a purchaser other than an agency of the U.S. or the State of Connecticut, not named on the reverse of this certificate, is expressly exempted from state sales and use taxes by a federal or Connecticut statute, the purchaser must identify the exempting statute on the reverse of this certificate. If a purchaser is not expressly exempted by a federal statute, but believes it is exempt by reason of federal law, it must request a letter from DRS (see address above) acknowledging the exempt status, and attach a copy of the letter to this certificate.

Purchases of Meals and Lodging: In general, qualifying governmental agencies may **not** use this certificate to purchase meals and lodging, but must get preapproval from DRS for these purchases, and use **CERT-112**, *Exempt Purchase of Meals and Lodging by Exempt Entities*, or **CERT-123**, *Blanket Certificate for Exempt Qualifying Purchases of Meals or Lodging by an Exempt Entity*.

However, a qualifying governmental agency may purchase meals tax exempt using this certificate, without prior approval from DRS, when it will resell the meals at one of five fundraising or social events per year exempt under Conn. Gen. Stat. §12-412(94). See **Policy Statement 2003(4)**, *Purchases of Meals or Lodging by Exempt Entities*.

Federal Government Purchases Not Requiring This Certificate: The federal government has implemented the "GSA SmartPay" program, which uses four categories of cards: Fleet, Purchase, Travel, and Integrated Cards. Federal employees may purchase tangible personal property and services, including meals and lodging, tax exempt when using GSA SmartPay cards, if the purchases are billed to and paid by the federal government. U.S. government agencies making tax-exempt purchases using GSA SmartPay cards are not required to use any DRS certificates or to get preapproval for purchases. Some GSA SmartPay purchases do **not** qualify for exemption. See **Policy** **Statement 2000(1.1)**, *Retailer's Acceptance of U.S. Government "GSA SmartPay" Credit Card for Exempt Purchases.*

Instructions for Agents Making Purchases for Qualifying Governmental Agencies: A person acting as the agent of a qualifying governmental agency making purchases of tangible personal property or enumerated services must issue this certificate to notify the seller sales and use taxes do not apply to the charges for the purchases.

The agent must:

- Complete and sign this certificate as the purchaser;
- Attach a copy of the document from the qualifying governmental agency that expressly designates the person as the agent for purchasing the types of goods or services being purchased; and
- Claim an exemption only on purchases of goods or services used exclusively by the qualifying governmental agency.

Keep a copy of this certificate, the documents attached, and records that substantiate the information entered on this certificate for at least six years from the date this certificate is issued.

Instructions for the Seller: Acceptance of this certificate, when properly completed and accompanied by any other required documents, relieves the seller from the burden of proving the sale and the storage, use, or consumption of the tangible personal property or taxable services are not subject to sales and use taxes. This certificate is valid only if taken in good faith from a person who is authorized to furnish it to the seller on behalf of a qualifying governmental agency. The good faith of the seller will be questioned if the seller has knowledge of facts that give rise to a reasonable inference the purchaser is not a qualifying governmental agency or an agent of a qualifying governmental agency or on behalf of the qualifying governmental agency.

Keep this certificate, the documents attached, and bills or invoices to the purchaser for at least six years from the date the items or services were purchased. The bills, invoices, or records covering the purchase made under this certificate must be marked "Exempt Under CERT-134" to indicate an exempt purchase has occurred.

This certificate may be used for a single exempt purchase, in which case the box marked "Certificate for One Purchase Only" must be checked. This certificate may also be used for a continuing line of exempt purchases, in which case the box marked "Blanket Certificate" must be checked. It remains in effect for three years unless the purchaser revokes it in writing before the three-year period expires. CERT-134 may not be used as a blanket certificate for purchases of tangible personal property for resale at any one of five fundraising or social events per calendar year exempt under Conn. Gen. Stat. §12-412(94).

A qualifying governmental agency must pay for its exempt purchases with a check drawn on its own account or with a credit card issued in its own name (and not in the name of any of its members or officers). An exempt purchase of \$10 or less may be made using cash, as long as the purchase is made with the qualifying governmental agency's own funds, except a blanket certificate may not be used for cash purchases.

Purchaser is:			
United States		_ State of Connecticut	
Name of Ag			of Agency (list exemption number, if any)
Federal Credit Union	redit Union	Connecticut Municipality	Town or District and Agency
_			Town of District and Agency
□ Other Entity Exempted by Connectic	ut Law N	ame of Entity	Exempting Connecticut Statute
□ Other Entity Exempted by Federal La			
		ame of Entity or check box if acknowledgment letter fro	Exempting Federal Statute
Connecticut Development Authority	,	or check box if acknowledgment letter if	
Agent of a Qualifying Governmental		ch documentation of appointment as agen	
Agent's CT Tax Registration Number	:	Agent's Federal Employer ID Nu	mber:
Name of Qualifying Governmental Ag	gency:		
Address of Purchaser:			
Name of Seller	Address		CT Tax Registration Number (If none, explain)
			Federal Employer ID Number
Check one box:			
	5	certificate for purchases of tangible pers Conn. Gen. Stat. §12-412(94). See below	sonal property for resale at any one of five (.)
			ior fundraising or social events during this
Check the appropriate box(es) and provide Tangible Personal Property	e a written description of ea	ich item purchased:	
Description:			
	Declara	tion by Purchaser	
The item(s) described above are tangible pe			rovided in Conn. Gen. Stat. §12-412(1)(A)
§12-412(2), or other applicable statute. The I declare under penalty of law that I have knowledge and belief, it is true, complete, \$5,000, or imprisonment for not more than	e examined this certificate and correct. I understand	(including any accompanying schedule	
Name of Purchaser			
Dur			
By:		Title	Date
If the purchaser is an entity exempted under	r Connecticut law other the	n Conn. Gen. Stat. §12-412(1)(A), I hav	e entered the citation of the exempting lay

above. If the purchaser is an entity exempted under Connecticut law other than Conn. Gen. Stat. §12-412(1)(A), I have entered the citation of the exempting law above, or, if there is no specific statutory authority, I have attached a copy of the letter from DRS acknowledging the exempt status.

If the purchaser is an agent of a qualifying governmental agency, I have attached a copy of the document from the qualifying governmental agency expressly designating the purchaser as agent.

(Rev. 01/05)

CERT-135

Reduced Sales and Use Tax Rate for Motor Vehicles Purchased by Nonresident Military Personnel and Their Spouses

Part I Instructions

General Purpose: A nonresident purchaser who is a member of the armed forces of the United States on full-time active duty in Connecticut, or the purchaser and the purchaser's spouse, should use this certificate in connection with the purchase of a motor vehicle from a licensed Connecticut motor vehicle dealer at the reduced rate of 4.5%. A purchase includes a lease of a motor vehicle. Whenever the term *purchase* is used, this includes a lease agreement.

This certificate is not valid unless it is wholly and correctly completed and acknowledged. Any misrepresentation will result in the imposition of use tax liability and statutory interest and penalties on the member of the armed forces or the member's spouse, or sales tax liability and statutory interest and penalties on the retailer. A member of the armed forces who purchases a vehicle from an out-of-state retailer must complete all parts of this certificate other than the declaration of the retailer and submit this certificate to the Department of Motor Vehicles if the vehicle is to be registered in this state.

Statutory Authority: Conn. Gen. Stat. §12-408(1)(B)

Instructions for the Purchaser: You must provide the motor vehicle dealer with the following documents to prove you have met the requirements to purchase a motor vehicle at the 4.5% sales and use tax rate:

- Military enlistment papers or a signed letter from a commanding officer on military letterhead. The letter must include the name and address of the member and must contain a statement that the member is on full-time active duty at a duty station in Connecticut;
- A copy of the last *Leave and Earnings Statement* issued showing the member's state of residence or home of record.

You can also use a copy of the most recent personal income tax return filed with your state of residence and a copy of a motor vehicle operator's license issued by your state of residence to substantiate permanent residency in another state. **Joint Purchases by the Member and the Member's Spouse:** A member of the armed forces and the spouse of the member must also provide the motor vehicle dealer with one of the following documents to jointly purchase a motor vehicle at the 4.5% rate:

- A copy of their marriage certificate; or
- A copy of their most recent federal income tax return filed with the Internal Revenue Service showing the box checked under filing status as married filing joint return or married filing separate return.

Instructions for the Retailer: You **must** file this form with **Form OS-114**, *Sales and Use Tax Return*, for the period in which the sale is reported. Keep a copy for your records and provide a copy of the executed certificate to the purchaser. Keep copies of the certificate, all documents accompanying the certificate, and the bill or invoice for at least six years from the date the motor vehicle was purchased. The certificate is valid only if taken in good faith from a nonresident member of the armed forces on full-time active duty in Connecticut or jointly from the member and the member's spouse.

The good faith of the retailer will be questioned if the retailer knows or has knowledge of facts that suggest the purchaser is a resident of Connecticut or is not a member of the armed forces on full-time active duty in Connecticut. The bill, purchase invoice, or records covering the purchase made under this certificate must be appropriately marked to indicate a purchase at the 4.5% sales and use tax rate has occurred. The words "Purchased under CERT-135" satisfy this requirement.

For More Information: See Special Notice 99(5), Sales of Motor Vehicles to Nonresident Military Personnel and Joint Sales of Motor Vehicles to Nonresident Personnel and Their Spouses. Call Taxpayer Services at 1-800-382-9463 (in-state) or 860-297-5962 (from anywhere). TTY, TDD, and Text Telephone users only may transmit inquiries anytime by calling 860-297-4911. Preview and download forms and publications from the DRS Web site at www.ct.gov/DRS

Part II Retailer and Purchaser - Read instructions first, then complete this Part and Parts III, IV, and V.

Retailer Information							
Name of Retailer		-					
Street Address							
City or Town, State, ZIP Code		Telephone					
Purchaser Information							
Name of Purchaser			Spouse's Name				
Resident of			Resident of				
Home Address			Home Address				
Telephone			Telephone				
Driver's License Number	State	Expiration Date	Driver's License	Number	State	Expiration Date	
Part III Motor Vehicle	e Identifi	cation					
Motor Vehicle Identifica	ation Data						
Make of Vehicle			Model		Y	ear	
Color			Vehicle Identif	Vehicle Identification Number			
State of Registration and Numl	ber						
Comp	outation of	Price		Tra	de-in Data	a	
Gross Sales Price*			Make		N	Iodel	
Trade-in Allowance			Year				
Net Sales Price			State of Regist				
* Do not deduct manufactur		Vehicle Identification Number					
Part IV Purchaser's I							
I, the purchaser, declare that I president of the State of (including any accompanying penalty for willfully delivering	schedules an	d statements) and, to the be	. I declare under pena st of my knowledge and	alty of law tha d belief, it is tr	t I have exai ue, complete	mined this return or documen e, and correct. I understand the	
Signature of Purchaser			Social Security	Social Security Number			
Print Name of Purchaser			Date			_	
If Jointly Purchased, Signature of Spouse			Social Security	Social Security Number			
-		Date					
Part V Retailer's De							
I, an authorized agent of the	retailer name						

accompanying schedules and statements) and, to the best of my knowledge and belief, it is true, complete, and correct. I understand the penalty for willfully delivering a false return or document to DRS is a fine of not more than \$5,000, or imprisonment for not more than five years, or both.

Print Name of Retailer's Authorized Agent	Date		
C			
Signature of Retailer's Authorized Agent	Title		

CERT-135 (Back) (Rev. 01/05)

(Rev. 05/04)

CERT-136

Purchases of Items by Eleemosynary Organizations and Schools That Will Be Resold Tax-Exempt for \$20 or Less

General Purpose: Connecticut eleemosynary organizations formed to sponsor and support youth activities and accredited elementary or secondary schools may sell items tax-exempt for \$20 or less when the sales are made for purposes of these youth activities or schools or organized activities of students enrolled in the school. This certificate may only be used by Connecticut eleemosynary organizations and schools **not** registered with the Department of Revenue Services (DRS) as retailers for the sole purpose of purchasing items intended to be resold tax-exempt for \$20 or less. See **Policy Statement 2002(3)**, *Sales and Use Tax Exemptions for Sales by Eleemosynary Organizations and Elementary and Secondary Schools*, for more information.

Statutory Authority: Conn. Gen. Stat. §12-412(26).

Instructions for the Purchaser: An officer of a qualifying eleemosynary organization formed to sponsor and support youth activities or an authorized person acting on behalf of an accredited elementary or secondary school must sign and issue this certificate to advise the seller of tangible personal property or taxable services that sales and use taxes do not apply to the purchase because the items being purchased are intended to be resold tax-exempt for \$20 or less under Conn. Gen. Stat. \$12-412(26). Keep a copy of the certificate and records that substantiate the information entered on this certificate for at least six years from the date this certificate is issued.

Instructions for the Seller: Acceptance of this certificate, when properly completed, relieves the seller from the burden of proving the sale and storage, use, or other consumption, of the tangible personal property or taxable services are not subject to sales and use taxes. The certificate is valid only if taken in good faith from a qualifying eleemosynary organization formed to sponsor and support youth activities or an accredited elementary or secondary school. For example, the good faith of the seller will be questioned if the seller knows of facts that suggest the purchaser is not a qualifying eleemosynary organization or an accredited elementary or secondary school.

Keep this certificate and bills or invoices to the purchaser for at least six years from the date the items or services were purchased. The bills, invoices, or records covering the purchases made under this certificate must be marked "Resale under CERT-136" to indicate the purchases were not taxable.

This certificate may be used for a single purchase, in which case the box marked "Certificate for One Purchase Only" must be checked. This certificate may also be used for a continuing line of purchases, in which event the purchaser must check the box marked "Blanket Certificate." A blanket certificate remains in effect for three years unless the purchaser revokes it in writing before the three-year period expires.

An eleemosynary organization formed to sponsor and support youth activities and an accredited elementary or secondary school must pay for its resale purchases with a check drawn on its own checking account or with a credit card issued in its own name (and not in the name of any of its members or officers). An eleemosynary organization or accredited elementary or secondary school may make a purchase of \$10 or less using cash from the organization's or school's own funds. However, a blanket CERT-136 may not be used for a cash purchase, and a properly completed CERT-136 must be issued to the retailer at the time of each cash purchase.

Name of Purchaser		Address of Purchase	r	Exemption Permit # (If any)			
				State Agency Exemption # (If any)			
				Federal Employer ID # (If any)			
Name of Seller		Address of Seller		CT Tax Registration # (If none, explain)			
				Federal Employer ID # (<i>If any</i>)			
Check one box:	Blanket Certif	icate	Certificate for One Purchase Or	lly			
Check the appropriate box(es) and provide a written description of each item purchased for resale under Conn. Gen. Stat. §12-412(26):							
	Tangible Personal Property		Taxable Services				
Description:							

Declaration by Purchaser

The eleemosynary organization formed to sponsor and support youth activities, the accredited elementary school, or the accredited secondary school declares the tangible personal property or taxable services described above are being purchased for the sole purpose of being resold tax-exempt for \$20 or less under Conn. Gen. Stat. §12-412(26). The sales of the tangible personal property or taxable services purchased with CERT-136 will be made by the eleemosynary organization to raise funds to sponsor and support the organization's youth activities. The sales of the tangible personal property or taxable services purchased with CERT-136 will be made by the accredited elementary school or accredited secondary school to support the school or organized activities of the students enrolled in the school.

According to Conn. Gen. Stat. \$12-412(26), the purchase of the item(s) will be resold tax-exempt for \$20 or less.

Declaration: I declare under penalty of law that I have examined this return or document and, to the best of my knowledge and belief, it is true, complete, and correct. I understand the penalty for willfully delivering a false return or document to DRS is a fine of not more than \$5,000 or imprisonment for not more than five years, or both.

Name of Purchaser

By: _______ Signature of Authorized Person

Title

CERT-137

Sales and Use Tax Certificate for Sale and Leaseback Arrangements

General Purpose: Retailers and purchasers use this certificate in connection with original sales of tangible personal property that are eligible for sales and use tax exclusions or refunds in connection with sale and leaseback arrangements under Conn. Gen. Stat. §12-407(a)(3)(B).

Original sales of tangible personal property are excluded from sales and use taxes, or are eligible for refunds of the taxes, if within 120 days of the purchase date the purchaser enters into a contract with a lessor to sell the property to the lessor and lease it back in a lease that is taxable at its inception in Connecticut.

Depending on the circumstances, a purchaser or a retailer may use this certificate in one of the following ways:

- 1. A purchaser may purchase tangible personal property from a retailer to be used in a sale and leaseback arrangement without paying sales and use taxes;
- 2. A purchaser may obtain a sales and use tax refund from a retailer for tangible personal property to be used in a sale and leaseback arrangement;
- A retailer that has refunded tax to a purchaser may claim a tax refund or credit from the Department of Revenue Services (DRS); or
- 4. A purchaser may obtain a sales and use tax refund directly from DRS for tangible personal property to be used in a sale and leaseback arrangement.

Statutory Authority: Conn. Gen. Stat. §12-407(a)(3)(B).

Tax Exclusion at Time of Original Sale: At the time of sale of an item of tangible personal property, if a purchaser has contracted with a lessor to sell the property to the lessor and lease it back from the lessor within one year of the date of purchase in a lease taxable at its inception in Connecticut, the original sale is excluded from sales and use taxes.

The purchaser must provide this certificate to the retailer, together with an executed copy of its sale and leaseback contract with the lessor **or** a copy of a binding agreement with the lessor to sell the property to the lessor and lease it back, signed by both the purchaser and the lessor.

A retailer must accept this certificate and the proper attachments in good faith. A retailer's good faith will be questioned if the retailer knows anything from which the retailer could reasonably infer that the purchaser is not entitled to the exclusion under Conn. Gen. Stat. \$12-407(a)(3)(B).

Refund From Original Retailer: Within 120 days of the date of an original sale on which tax was paid, the purchaser may present this certificate to the retailer and the retailer will immediately refund to the purchaser the tax collected on the original sale provided the purchaser has contracted to sell the item of tangible personal property to a lessor and lease it back from the lessor within one year of the date of purchase, in a lease taxable at its inception in Connecticut.

The purchaser must give this certificate to the retailer, with a signed copy of its sale and leaseback contract with the lessor **or** a copy of a binding agreement with the lessor to sell the property to the lessor and lease it back, signed by both the purchaser and the lessor. The purchaser must also attach a copy of its receipt or invoice showing sales and use taxes were paid on the original sale.

Retailer's Refund or Credit From DRS: If a retailer refunds tax to a purchaser within 120 days, the retailer may present a copy of this certificate and the attachments to the certificate to claim a tax refund or credit from DRS.

Purchaser's Refund From DRS: If a purchaser paid tax to a retailer on the original sale, or self-assessed use tax, the purchaser may provide this certificate directly to DRS for a refund. The purchaser may claim the refund within three years under Conn. Gen. Stat. §12-425.

Within 120 days of the date of an original sale on which tax was paid, the purchaser must have sold or contracted to sell the item of tangible personal property to a lessor and lease it back from the lessor within one year of the date of purchase in a lease that is taxable at its inception in Connecticut.

The purchaser must provide this certificate to DRS, together with an executed copy of its sale and leaseback contract with the lessor **or** a copy of a binding agreement with the lessor to sell the property to the lessor and lease it back, signed by both the purchaser and the lessor. If the purchaser paid tax to a retailer at the time of sale, the purchaser must also include a bill of sale so indicating and a copy of **Form AU-524**, *Assignment of Retailer's Rights for Refund*, signed by the retailer.

Notice to Purchasers and Retailers: Keep a copy of this certificate and all attachments for six years after the date of purchase.

For More Information: Call Taxpayer Services at 1-800-382-9463 (in-state) or 860-297-5962 (from anywhere). **TTY, TDD, and Text Telephone users** only may transmit inquiries anytime by calling 860-297-4911. Preview and download forms and publications from the DRS Web site at **www.ct.gov/DRS**

То	Be	Completed	by	the	Purchaser
----	----	-----------	----	-----	-----------

Name of Purchaser	CT Tax Reg. No
Address of Purchaser	
Name of Retailer	CT Tax Reg. No
Address of Retailer	
Name of Lessor	CT Tax Reg. No
Address of Lessor	
Description of Property Purchased	
Date of Original Sale Date of Sale and Leaseback Co (The sale and leaseback contract or binding agreement must be s	
Date of Sale by Purchaser to Lessor Sale:	□ Has □ Has Not Occurred
Date of Leaseback Commencement Leasel (The sale and leaseback must begin within one Attached:	

Declaration by the Purchaser

The item described above is tangible personal property that is being or has been purchased under the sale and leaseback exclusion or refund provisions of Conn. Gen. Stat. \$12-407(a)(3)(B). Check one of the following:

- □ The sale of this item is excluded from sales and use taxes because at the time of the original sale the purchaser provided the retailer with the required evidence that within 120 days from the sale date the purchaser will enter into a sale and leaseback agreement with a lessor;
- □ The sales and use taxes paid on the sale of this item are being refunded to the purchaser by the retailer because the purchaser provided the retailer with the required evidence that within 120 days from the sale date the purchaser will or has entered into a sale and leaseback agreement with a lessor; or
- □ The purchaser claims a refund from DRS of the sales and use taxes paid on the sale of this item because the purchaser provided DRS with the required evidence that within 120 days from the sale date the purchaser will or has entered into a sale and leaseback agreement with a lessor.

The sale of the item and the commencement of the leaseback have occurred or will occur within one year of the date of the original sale.

I, the authorized representative of the **purchaser** named above, declare under penalty of law that I have examined the information in this certificate and to the best of my knowledge and belief it is true, complete, and correct. I understand the penalty for willfully delivering a false return to DRS is a fine of not more than \$5,000, or imprisonment for not more than five years, or both.

By:

Signature of Authorized Person

Date

CERT-138

Purchases for Use in Audio or Video Production or Broadcasting

General Purpose: The purchaser of the items listed below uses this certificate to establish that the item(s) being purchased qualify for exemption under Conn. Gen. Stat. § 12-412(44):

- Any filmed and taped television and radio programs and any materials which become an ingredient or component part of films or tapes used directly in the production and transmission of finished programs: (1) broadcast to the general public by a television or radio station, or (2) used for purposes of accredited medical or surgical training, including any equipment used for that purpose;
- Sales of and the storage, use, rental, lease, or other consumption of any motion picture or video production equipment or sound recording equipment purchased or leased for use in this state for production activities which become an ingredient or component part of any master tapes, records, video tapes, or film produced for commercial entertainment, commercial advertising, or commercial educational purposes; **or**
- Equipment including, but not limited to, antennas used directly in the production or broadcast of programs to the general public by a television or radio station.

If the items listed above are not used in the manner described above, a purchaser who claimed an exemption owes use tax on the total price of any items purchased under this exemption.

Statutory Authority: Conn. Gen. Stat. §12-412(44).

Instructions for the Purchaser: An owner or officer of a business purchasing the items described above can sign and issue this certificate to advise the seller of these items that the purchase is exempt.

Keep a copy of the certificate and records that substantiate the information entered on this certificate for at least six years from the date it is issued.

If you do not have a Connecticut tax registration number, enter the tax registration number assigned by another state and identify the state. In addition, you must attach some documentation that includes a location and telephone number and demonstrates you are engaged in business (for example, a business card, brochure, or business stationery). If you have no tax identification number because your home state does not have a sales tax, you should provide the federal identification number. **Instructions for the Seller:** Acceptance of this certificate, when properly completed, relieves the seller from the burden of proving that the sale and storage, use, rental, lease, or other consumption of the items described above is not subject to sales and use taxes. The certificate is valid only if taken in good faith from a person who is purchasing the items described above. For example, the good faith of the seller will be questioned if the seller knows of facts that suggest the purchaser is not engaged in an activity described above or will not use the item being purchased in an activity described above. Keep this certificate and bills or invoices to the purchaser for at least six years from the date of the purchase. The bills, invoices, or records covering all purchases made under this certificate must be marked to indicate this was an exempt purchase. The words "Exempt under CERT-138" satisfy the requirement.

This certificate can be used for individual exempt purchases, in which event the purchaser must check the box marked "Certificate for One Purchase Only." The certificate can also be used for a continuing line of exempt purchases, in which event the purchaser must check the box marked "Blanket Certificate." A blanket certificate remains in effect for a three-year period unless the purchaser revokes it in writing before the period expires.

For More Information: Call Taxpayer Services at 1-800-382-9463 (in-state) or 860-297-5962 (from anywhere). **TTY, TDD, and Text Telephone users** only may transmit inquiries anytime by calling 860-297-4911. Preview and download forms and publications from the Department of Revenue Services (DRS) Web site at **www.ct.gov/DRS**

Name of Purchaser	Address	CT Tax Registration Number (<i>If none, explain</i>)	Federal Employer ID #		
Name of Seller	Address	CT Tax Registration Number (If none, explain)	Federal Employer ID #		
Check one box:	_				
Blanket Certif	icate Certificate for Or	ne Purchase Only			
Check the appropriate box and provid	e a written description of each iten	n purchased:			
Filmed and taped television and radio programs and any materials which become an ingredient or component part of films or tapes used directly in the production and transmission of finished programs: (1) broadcast to the general public by a television or radio station, or (2) used for purposes of accredited medical or surgical training, including any equipment used for that purpose.					
production activities which bec	☐ Motion picture or video production equipment or sound recording equipment purchased or leased for use in this state for production activities which become an ingredient or component part of any master tapes, records, video tapes, or film produced for commercial entertainment, commercial advertising, or commercial educational purposes.				
Equipment including, but not limited to, antennas used directly in the production or broadcast of programs to the general public by a television or radio station.					
Description					

Declaration by Purchaser

The item(s) described above qualify for exemption under Conn. Gen. Stat. §12-412(44).

Declaration: I declare under penalty of law that I have examined this return or document (including any accompanying schedules and statements) and, to the best of my knowledge and belief, it is true, complete, and correct. I understand the penalty for willfully delivering a false return or document to DRS is a fine of not more than \$5,000, or imprisonment for not more than five years, or both.

Name of Purchasing Company

By:.

Authorized Signature of Owner or Officer

Title

Date

STATE OF CONNECTICUT DEPARTMENT OF REVENUE SERVICES SALES & USE TAX RESALE CERTIFICATE Address Address Af Fim (Buyer) isengaged as aregistered Address or P.O. Box No. isengaged as aregistered Mathematication isengaged as aregistered State Zp improvements Mathematication City or State improvements State Registration City or State State Registration On Ll. No. On concounted by the firm as a stales or use tax we will pay the tax due direct ton				F CONNECTICU	TU
SALES & USE TAX RESALE CERTIFICATE Issued to (Seller) Address Icertify that Name of Firm (Buyer) Address Icertify that Name of Firm (Buyer) Non-Based Icertify that Name of Firm (Buyer) Non-Based Street Address or P.O. Box No. Is engaged as a registered Diff Street Address or P.O. Box No. Non-Based Diff State Zp Other (specify) Diff State Zp Other (specify) Diff State Zp Other (specify) Diff State City or State State Registration Diff State Registration City or State State Registration Diff State Registration City or State State Registration Diff Other (Lithen certify that if any property so purchased tax free is used or consumed by the firm as tax is ablected by the city or state State Registration Diff City or State State Registration Other (Lithen certify that if any property so purchased tax free is used or consumed by the city or state Diff State Registration City or State State Registration Diff			STATE O DEPARTMENT	OF REVENUE SI	ERVICES
Issued to (Seller) Address or P.O. Box No. Is engaged as aregistered Centrify that Name of Firm (Buyer) Is engaged as a registered Street Address or P.O. Box No. Is engaged as a registered The end of the end of the end of the within which your firm would deliver pur- chases to us and that any such purchases are for wholesale, resain, ingredients or components or the word that any such purchases are for wholesale, resain in the pusiness of wholesaling, retailing, manufacturing, leasing (renting) the following: City or state State Registration City or state State Registrate Registration Ci			SALES & USE TA	X RESALE CER	TIFICATE
Leartify that Name of Firm (Buyer) is engaged as a registered Street Address or P.O. Box No. () Wondstater City State Zp () Other (specify) City State Zp () Other (specify) and is registered with the below listed states and cities within which your firm would deriver purcenses to us and that any such purchases are for wholesale, resale, ingredients or components or corest and ore traiting and shall be parid or correct and	Issued to (S	eller)		Address	
Street Address or P.O. Box No. () Whelesater Street Address or P.O. Box No. () Whelesater City State () Other (specify) and is registered with the below listed states and cities within which your firm would deliver purcenses or wholesaling, retailing, manufacturing, leasing (renting) the following: () Other (specify) and is registered with the below listed states and cities within which your firm would deliver purcenses of wholesaling, retailing, manufacturing, leasing (renting) the following: () Other (specify) and is registered with the below listed states and cities within which your firm would deliver purcenses of wholesaling, retailing, manufacturing, leasing (renting) the following: () Other (specify) and is registered with the below listed states and cities within which your firm would deliver purcenses of wholesaling, retailing, manufacturing, leasing (renting) the following: () Other (specify) and is registered or or state State Registration () other (specify) () other (specify) City or state State Registration () or state State Registration () or state () other (specified) City or state State Registration () or state () or state () or state () or liD. No. City or state State Registration () or state () or state () or state () or liD. N	I certify that	Name of Fir	rm (Buyer)	.22	engaged as a registered
City State Zip () Other (specify) and is registered with the below listed states and cities within which your firm would deliver pur- chases to us and that any such purchases are for wholesale, resale, ingredients or components one w product bo are reacial, instand course of our business. We are in the business of wholesaling, retailing, manufacturing, leasing (renting) the following: () () () City or state State Registration City or State State Registration City or state State Registration City or State State Registration City or state State Registration City or State State Registration City or state State Registration City or State State Registration City or state State Registration City or State State Registration City or state State Registration City or State State Registration City or state State Registration Or I.D. No. City or state State Registration Or I.D. No. <tr< td=""><td></td><td>Street Addr</td><td>ess or P.O. Box No.</td><td></td><td> () Wholesaler () Retailer () Manufacturer </td></tr<>		Street Addr	ess or P.O. Box No.		 () Wholesaler () Retailer () Manufacturer
and is registered with the below listed states and cities within which your firm would deliver pur- chases to us and that any such purchases are for wholesale, resale, ingredients or components or new product to be resold, leased, or rented in the normal course of our businesss. We are in the business of wholesaling, retailing, manufacturing, leasing (renting) the following: City or state business of wholesaling, retailing, manufacturing, leasing (renting) the following: City or state State Registration or LD. No. City or state State Registration of products to be purchased tran fire statement that this certificate has been examined by me and I declare under the penalties of false statement that this certificate has been examined by me and to the best of my knowledge and belief is a true, correct and complete certificate.		City	State	Zip	() Other (specify)
City or stateState Registration or I.D. No.City or StateState Registration or I.D. No.I further certify that if any property so purchased tax free is used or consumed by the firm as tr make it subject to a sales or use tax we will pay the tax due direct to the proper taxing authori when state law so provides or inform the seller for added tax billing. This certificate shall be par teach order which we may hereafter give to you, unless otherwise specified, and shall be valid until cancelled by us in writing or revoked by the city or state.General description of products to be purchased from the seller:I declare under the penalties of false statement that this certificate has been examined by me to the best of my knowledge and belief is a true, correct and complete certificate.	City or state		State Registration or I.D. No.	City or State	State Registration or I.D. No.
City or stateState Registration or I.D. No.City or StateState Registration or I.D. No.I further certify that ifany property so purchased tax free is used or consumed by the firm as to or I.D. No.I further certify that if any property so purchased tax free is used or consumed by the firm as to make it subject to a sales or use tax we will pay the tax due direct to the proper taxing authoriI further certify that if any property so purchased tax free is used or consumed by the firm as to make it subject to a sales or use tax we will pay the tax due direct to the proper taxing authoriI further certify that if any property so purchased tax free is used or consumed by the firm as to make it subject to a sales or use tax we will pay the tax due direct to the proper taxing authoriI further certify that if any property so purchased tax free is used or consumed by the city or state.General description of products to be purchased from the seller:I declare under the penalties of false statement that this certificate has been examined by me an to the best of my knowledge and belief is a true, correct and complete certificate.	City or state		State Registration or I.D. No.	City or State	State Registration or I.D. No.
I further certify that if any property so purchased tax free is used or consumed by the firm as tamake it subject to a sales or use tax we will pay the tax due direct to the proper taxing authorit when state law so provides or inform the seller for added tax billing. This certificate shall be pareach order which we may hereafter give to you, unless otherwise specified, and shall be valid until cancelled by us in writing or revoked by the city or state. General description of products to be purchased from the seller: I declare under the penalties of false statement that this certificate has been examined by me an to the best of my knowledge and belief is a true, correct and complete certificate.	City or state		State Registration or I.D. No.	City or State	State Registration or I.D. No.
mined by me	I further commake it su when state each order cancelled	ertify that if bject to a s law so pro which we m by us in wri	f any property so purcl ales or use tax we wil vides or inform the sel nay hereafter give to yo iting or revoked by the	hased tax free is t I pay the tax due Iler for added tax b u, unless otherwist city or state.	used or consumed by the firm as to direct to the proper taxing authorit illing. This certificate shall be part specified, and shall be valid until
mined by me	General du	escription o	of products to be purch	lased from the sel	ler:
-	I declare u to the best	inder the pe	enalties of false statem vledge and belief is a t	lent that this certification of the correct and contract of the correct and contract and contrac	icate has been examined by me and omplete certificate.
		•)		

REG-19

Low and Moderate Income Housing Facilities Application for a Facility Approval Letter

Statutory Authority: Conn. Gen. Stat. §12-412(29)

Purpose: Use REG-19 to apply with the Department of Revenue Services (DRS) for qualification as an exempt low and moderate income housing facility.

1. Identification of the Facility:

Name and address of facility_

Attach a description of the housing facility including the number of dwelling units, the number of units occupied by low and moderate income persons or families, the policies instituted that ensure the facility will continue to qualify for the exemption, its location, its dates of construction, and commencement of operation.

2. Identification of Sponsoring Organization:

Full name of the organization (as shown on organizing document)	Name and daytime telephone number of person to be contacted for information
	()

Sponsoring organization's address: number and street, city or town, state, and ZIP code

Date incorporated or formed

State of incorporation or formation

Organizing documents: Submit a copy of the sponsoring organization's organizing document that states it has as one of its purposes the development, construction, sponsorship, or ownership of housing for low and moderate income families. The copy may be a photocopy of the signed and dated original document. (Do not send originals because all documents submitted become part of the application file.)

Corporation: Attach a copy of the articles of incorporation (including amendments and restatements) showing the stamp or seal of the Secretary of the State.

Unincorporated: Attach a copy of the constitution and bylaws.

3. Identification of Operating Organization: If the operating organization is different from the sponsoring organization, provide the information requested in addition to the full name and address of the operating organization.

Full name of the organization (as shown on organizing document)	Name and daytime telephone number of person to be contacted for information
	()

Operating organization's address: number and street, city or town, state, and ZIP code

Date incorporated or formed	State of incorporation or formation

Organizing documents. Submit a copy of the operating organization's organizing document. If the operating organization is a nonprofit housing organization, submit a copy of the organization's organizing document that states it has as one of its purposes the development, construction, sponsorship, or ownership of housing for low and moderate income families. The copy may be a photocopy of the signed and dated original document. (Do not send originals because all documents submitted become part of the application file.)

Corporation: Attach a copy of the articles of incorporation (including amendments and restatements) showing the stamp or seal of the Secretary of the State.

Unincorporated: Attach a copy of the constitution and bylaws.

4. Identification of Owner If the owner of the housing facility is different from the sponsoring or operating organization, provide the information requested in addition to the full name and address of the owner's organization.

Full name of the owner (as shown on organizing document)	Name and daytime telephone number of person to be contacted for information		
	()		
Owner's address: number and street, city or town, state, and ZIP code			
Date incorporated or formed	State of incorporation or formation		

Organizing documents: Submit a copy of the owner's organizing document. If the owner is a nonprofit housing organization, submit a copy of the owner's organizing document that states it has as one of its purposes the development, construction, sponsorship, or ownership of housing for low and moderate income families. The copy may be a photocopy of the signed and dated original document. (Do not send originals because all documents submitted become part of the application file.)

Corporation: Attach a copy of the articles of incorporation (including amendments and restatements) showing the stamp or seal of the Secretary of State.

Unincorporated: Attach a copy of the constitution and bylaws.

- 5. Internal Revenue Service determination letter: Attach the IRS determination letter(s) issued to the nonprofit housing organization(s) identified above.
- 6. Management and regulatory agreements: Attach documents that describe and establish the sponsorship and arrangements for financing, construction, and operation of the facility, such as management contracts, construction, or regulatory agreements with federal or state housing authorities. All attachments should be copies of signed and dated documents.

7. Declaration: An officer or other authorized signatory from the sponsoring organization named in Section 2 must sign this declaration.

I declare under penalty of law that I have examined this application and, to the best of my knowledge and belief, it is true, complete, and correct. I understand that the penalty for willfully delivering a false application to DRS is a fine of not more than \$5,000, or imprisonment for not more than five years, or both.

Name of sponsoring organization _

By:			
,	Authorized Signature	Title	Date

You must submit the required information and appropriate documents, or all documents may be returned to you.

Have you enclosed the following documents?

- 1. This form signed by an authorized person.
- 2. Description of the housing facility.
- 3. Organizing documents.
- 4. IRS determination letter(s)
- 5. Management or other agreements or contracts.

Mail the completed application and all required information to:

Department of Revenue Services Exemption Unit Taxpayer Services Division 25 Sigourney Street Hartford CT 06106-5032



DEPARTMENT OF REVENUE SERVICES

AUDIT DIVISION 25 SIGOURNEY STREET HARTFORD, CONNECTICUT 06106

ASSIGNMENT OF RETAILER'S RIGHTS FOR REFUND

				SCHEDULE NO	
NAME OF CLAIMAN	NAME OF CLAIMANT				SALES TAX PERMIT NO.
NAME OF RETAILE	NAME OF RETAILER				SALES TAX PERMIT NO.
STREET ADDRESS	, CITY OR TOWN				
DATE	INVOICE NUMBER	GROSS AMOUNT OF SALES EXCLUDING TAX	PORTION OF SALE SUBJECT TO REFUND CLAIM	TAX COLLECTED AND PAID ON PORTION SUBJECT TO REFUND CLAIM	ITEM SOLD

ATTACH ADDITIONAL WORKSHEETS AS NEEDED.

DECLARATION BY RETAILER

I am the authorized representative of the retailer listed above. I declare under penalty of false statement that the figures above are true and correct for the sales indicated; that the sales tax shown was collected from this claimant and was remitted to the Department of Revenue Services; and that this retailer disclaims any interest in these sales taxes remitted to the Department of Revenue Services for the period / / through / / . Any refunds due are assigned to the claimant. The retailer understands that by signing this declaration it does not necessarily agree with the refund claim. (The penalty for false statement is imprisonment not to exceed one year or a fine not to exceed two thousand dollars, or both.)

NAME OF RETAILER (PLEASE PRINT)

SIGNATURE OF AUTHORIZED REPRESENTATIVE

DATE

NAME OF AUTHORIZED REPRESENTATIVE (PLEASE PRINT)

TITLE (PLEASE PRINT)

THIS SCHEDULE SHALL BE ATTACHED AND MADE A PART OF SALES TAX CLAIM OF CLAIMANT

STATE OF CONNECTICUT DEPARTMENT OF REVENUE SERVICES 25 Sigourney Street Hartford, CT 06106-5032 Rev. 08/01

Form AU-526

Sales and Use Tax Refund Application for Purchases Made Under the "Buy Connecticut" Provision

Name	Connecticut Tax Registration Number	Federal Employer ID Number
Address Number and Street	PO Box	
City or Town	State	ZIP Code

General Instructions

Purpose: Use this form to claim a refund of sales and use taxes paid on tangible personal property that is purchased from Connecticut retailers under Conn. Gen. Stat. §12-408c (the "Buy Connecticut" provision) and is eventually shipped out of Connecticut for exclusive use outside the state. Any person carrying on a trade, occupation, business, or profession in Connecticut who purchases from a retailer tangible personal property for use or consumption in carrying on a trade, occupation, business, or profession a trade, occupation, business, or profession can file a refund claim. For more information, see **Special Notice 2001(5)**, *The "Buy Connecticut" Provision*.

Due Date: All claims for refund of taxes paid on tangible personal property purchased under the "Buy Connecticut" provision during a calendar year **must** be filed by April 1 of the next calendar year. No extensions are allowed by law. A refund claim is considered timely if the date shown by the U. S. Post Office cancellation mark is on or before the due date. If April 1 is a Saturday, Sunday, or legal holiday, the refund claim must be filed by the next succeeding day that is not a Saturday, Sunday, or legal holiday.

Complete **Schedule A** on Page 2 of this form. For each item listed, provide a copy of the purchase invoice or bill of sale along with documentation substantiating that the qualifying tangible personal property has been shipped outside the state by common or contract carrier. Attach additional sheets if necessary. If the tangible personal property has not been shipped outside Connecticut at the time the refund claim is filed, your signature on this claim attests to the fact that the property will be shipped outside the state by common or contract carrier within three years from the date of purchase for use solely outside Connecticut.

Complete all other lines on the face of this return. Sign and date the form.

Mail all refund applications to:

Department of Revenue Services Refunds, Clearances, and Adjustments Unit 25 Sigourney Street Hartford CT 06106

Special Note

Documentation: All applicants must supply substantiating documentation supporting the fact that the tangible personal property purchased under the "Buy Connecticut" provision has been shipped outside the State of Connecticut. If any of the tangible personal property has not been shipped outside

Connecticut when a refund claim is filed, the taxpayer must still complete this form attesting to that fact that the property will be shipped outside Connecticut within three years of the date the property was purchased.

For Further Information

Call the Department of Revenue Services Refunds, Clearances, and Adjustments Unit at **860-541-3253** during business hours, Monday through Friday, 8:00 a.m. to 5:00 p.m.,

Declaration: I certify under the penalty of false statement that the tangible personal property described in this refund application has been, or will be, shipped outside Connecticut by common or contract carrier, to be used or consumed solely outside the state thereafter, and that no other claim for refund or credit has been filed with the Commissioner of Revenue Services for this tangible personal property. (The penalty for false statement is imprisonment not to exceed one year or a fine not to exceed two thousand dollars, or both.)

Sign	Print Name of Taxpayer	Date
Here	Authorized Signature	Title

Schedule A: Qualifying Purchases for Refund Under the "Buy Connecticut" Provision

Please identify each qualifying purchase for which you are claiming a refund. For each item listed, provide a copy of the purchase invoice or bill of sale together with documentation substantiating that the qualifying tangible personal property has been shipped outside Connecticut by common or contract carrier. Attach additional sheets if necessary. For more information, see Special Notice 2001(5), The "Buy Connecticut" Provision.

			Claimed: \$	Fax Refund (Total Sales Tax Refund		AU-526 (BACK)
Destination of tangible personal property	Date Shipped (if already shipped)	Sales or Use Tax Paid	Invoice Amount	Invoice Number	Description of tangible personal property (including quantities)	Vendor (name and address)	Date of Purchase

AU-526 (BACK) (Rev. 08/01)

Form AU-72 Cash Bond

Purpose: A nonresident contractor working in Connecticut uses **Form AU-72** to post a cash bond with the Department of Revenue Services (DRS) for a specific project in the state. The cash bond ensures all taxes due to the State of Connecticut from the contractor are paid to DRS. Read the instructions on the reverse side before you complete this form. If you need help, call **860-541-7538**, Monday through Friday, during business hours.

Part I: Nonresident Contractor Information					
Name			Connecticut Tax Registration	No.	
Address (Street or PO	Box, City, State, and ZIP Code)	·			
Part II: Person Do	ing Business With a Nonresident C	ontractor Inform	mation		
Name			Connecticut Tax Registration	No., Federal ID No., or SSN	
Address (Street or PO	Box, City, State, and ZIP Code)				
Part III: Project In	formation	Check the	box if this bond is for a change	e order.	
Physical Location of P	roject (Street, City or Town)		Name of Project		
Commencement Date	Completion Date for Nonresident Contractor	Total Contract Pric	e or Amount of Change Order	Bond Amount	
Conditions of the oblig	ation for the project detailed above:				
The nonresident co	ntractor has entered into a contract related to	real property at a C	Connecticut location.		
	ntractor is posting a bond of 5% of the total co ne due and owing during the period of the cor		ing any change orders and add	d-ons, with DRS to ensure that	
A bond must be pos	sted within 120 days of the commencement of	f the contract or 30 c	days after the completion of the	contract, whichever is earlier.	
• The nonresident contractor must submit a written request to DRS to audit its records within three years from the last day of the month succeeding the reporting period for which the contractor posted the bond. DRS will return any excess of the cash bond over any taxes, interest, and penalties assessed.					
• This bond jointly and severally binds the nonresident contractor, the heirs, executors, administrators, successors, and assigns for payment of this obligation.					
to the best of my knowl	resident contractor named above or its author edge and belief it is true, complete, and correc an \$5,000, or imprisonment for not more thar	t. I understand the p	penalty for willfully delivering a f		
Print Name			Title		
Authorized Signature			Date		

General Instructions

A nonresident contractor must execute **Form AU-72**, *Cash Bond*, to post a cash bond with the Department of Revenue Services (DRS) for a specific project in Connecticut.

A nonresident contractor has the option of filing a cash bond or a guarantee bond instead of the customer making a deposit with DRS under Conn. Gen. Stat. §12-430(7)(B). Under this option, the nonresident contractor has 120 days from the commencement of the contract or 30 days after the completion of the contract, whichever is earlier, to file a cash bond or guarantee bond (Form AU-766) with DRS.

Return Form AU-72 to: Department of Revenue Services Discovery Unit 25 Sigourney Street Hartford CT 06106-5032

See **Special Notice 2005(12)**, *Nonresident Contractor Bonds and Deposits*, for more information.

Nonresident contractor means a contractor who does not maintain a regular place of business in Connecticut.

Regular place of business means:

- Any bona fide office, factory, warehouse, or other space in Connecticut at which a contractor is doing business in its own name in a regular and systematic manner; **and**
- Which place is continuously maintained, occupied, and used by the contractor in carrying on its business through its employees regularly in attendance to carry on the contractor's business in the contractor's own name.

A regular place of business does not include:

- A place of business for a statutory agent for service of process or a temporary office whether or not it is located at the site of construction;
- Locations used by the contractor only for the duration of the contract, such as short-term leased offices, warehouses, storage facilities, or facilities that do not have full time staff with regular business hours; **or**
- An office maintained, occupied, and used by a person affiliated with a contractor.

Contract price means the total contract price, including deposits, amounts held as retainage, costs for any change orders, or charges for add-ons.

Person doing business with a nonresident contractor means **any** person who makes payments of the contract price to a nonresident contractor, and includes, but is not limited to property owners, governmental, charitable or religious entities, and resident or nonresident general contractors or subcontractors. An owner or tenant of residential real property is not a person doing business with a nonresident contractor and is not required to comply with the provisions of Conn. Gen. Stat. §12-430(7). However, the nonresident contractor doing business with such an owner or tenant must comply with the bond requirements under Conn. Gen. Stat. §12-430(7)(F).

Commencement of the contract means the time when the nonresident contractor signs the contract, but, in any event, occurs no later than when the work under the contract actually starts. If a change order is made after the commencement of the original contract, the change order commences when it is signed by the nonresident contractor, but, in any event, occurs no later than when the work under the change order actually starts.

Completion of the contract means the time when the nonresident contractor makes the final periodic billing for the contract. The final periodic billing may be due before payment of any retainage becomes due. If a change order is made after the final periodic billing for the original contract, the change order is complete when the nonresident contractor bills for the change order.

Residential real property means real property used exclusively for residential purposes and consisting of three or fewer dwelling units in one of which the owner or tenant resides.

Specific Instructions

- **Part I:** Enter the name and complete address of the nonresident contractor furnishing the bond. Include the nonresident contractor's Connecticut tax registration number. The name and address of the nonresident contractor appearing on the bond must agree with the name and address on **Form REG-1**, *Business Taxes Registration Application*, filed with DRS. (If the information originally provided on Form REG-1 is now incorrect, you must notify the DRS Registration Unit in writing of the correct information.) If the nonresident contractor is a corporation, the corporate name appearing on the bond must be the same shown in the records of the Office of the Secretary of State, or similar agency of another state if the nonresident contractor is not a Connecticut corporation.
- **Part II:** Enter the name and complete address of the person doing business with the nonresident contractor. If the nonresident contractor is the general contractor, enter the name and address of the owner or tenant of the property who has entered the contract. If the nonresident contractor is a subcontractor, enter the name and address of the general contractor.

Enter the Connecticut tax registration number of the person doing business with the nonresident contractor. If the person doing business with the nonresident contractor does not have a Connecticut tax registration number, enter that person's Federal Employer Identification Number or Social Security Number.

Part III: Check the box if the bond is for a change order occurring after the bond for the initial contract was furnished to DRS.

Enter the name of the project and the complete address including the street address and the city or town where the project is physically located.

Enter the commencement date of this project or change order.

Enter the date by which the nonresident contractor is expected to complete work on this project or change order.

Enter, in words and figures, the total amount to be paid to the nonresident contractor under the contract. Indicate if this amount is an estimate.

Enter the amount of the cash bond (5% of the contract price).

Declaration: An authorized representative for the nonresident contractor must sign and date the declaration.

Form AU-766 Guarantee Bond

Purpose: A nonresident contractor working in Connecticut and a surety company licensed to do business in Connecticut use **Form AU-766** to post a guarantee bond with the Department of Revenue Services (DRS) for a specific project in the state. The guarantee bond ensures all taxes due to the State of Connecticut from the contractor are paid to DRS. Read the instructions on the reverse side before you complete this form. If you need help, call **860-541-7538**, Monday through Friday, during business hours.

Part I: Nonresident Contractor In	formation				
Name		Connecticut Tax Registration	on No.		
Address (Street or PO Box, City, State, and ZIP Code)					
Part II: Person Doing Business With a Nonresident Contractor Information					
Name		Connecticut Tax Registratio	on No., Federal ID No., or SSN		
Address (Street or PO Box, City, State, and	d ZIP Code)				
Part III: Surety Company Inform	ation				
Name		Bond No.	Amount of Bond		
Address (Street or PO Box, City, State, and ZIP Code)					
Part IV: Project Information	Check the box if this bond is for a ch	nange order.			
Physical Location of Project (Street, City of	or Town)	Name of Project			
Commencement Date	ommencement Date Completion Date for Nonresident Contractor Total Contract Price or Amount of Change Order				
 The nonresident contractor and the sur with DRS to ensure that all taxes that be A bond must be posted within 120 days If the nonresident contractor pays all take in which the contractor posted the bon This bond jointly and severally binds the assigns for payment of this obligation. Nonresident Contractor Declaration: I, examined Form AU-766 and, to the best of 	detailed above: ed into a contract related to real property at a C rety company are posting a bond of 5% of the t become due and owing during the period of th s of the commencement of the contract or 30 of xes, interest, and penalties within three years f d, the bond expires; otherwise the obligation he nonresident contractor and the surety com the nonresident contractor named above or its of my knowledge and belief it is true, complete of not more than \$5,000, or imprisonment for	otal contract price, including the contract will be paid. days after the completion of from the last day of the month remains in full force. pany, their heirs, executors, s authorized agent, declare u , and correct. I understand t	the contract, whichever is earlier. h succeeding the reporting period administrators, successors, and under the penalty of law that I have the penalty for willfully delivering a		
Print Name		Title			
Authorized Signature		Date			
Form AU-766 and, to the best of my know	orized agent of the surety company named ab wledge and belief it is true, complete, and co more than \$5,000, or imprisonment for not m	prrect. I understand the per	nalty for willfully delivering a false		
Print Name	Title				
Authorized Signature	Date				

General Instructions

A nonresident contractor and a surety company licensed to do business in Connecticut must execute **Form AU-766**, *Guarantee Bond*, to post a guarantee bond with the Department of Revenue Services (DRS) for a specific project in Connecticut. A power of attorney for the person signing the bond on behalf of the surety company **must** be attached to the bond, carry the corporate seal of the surety company, and bear the same date as the execution date of the bond.

A nonresident contractor has the option of filing a guarantee bond or a cash bond instead of the customer making a deposit with DRS under Conn. Gen. Stat. §12-430(7)(B). Under this option, the nonresident contractor has 120 days from the commencement of the contract or 30 days after the completion of the contract, whichever is earlier, to file a guarantee bond or a cash bond (Form AU-72) with DRS.

Return Form AU-766 to: Department of Revenue Services Discovery Unit 25 Sigourney Street Hartford CT 06106-5032

See **Special Notice 2005(12)**, *Nonresident Contractor Bonds and Deposits*, for more information.

Nonresident contractor means a contractor who does not maintain a regular place of business in Connecticut.

Regular place of business means:

- Any bona fide office, factory, warehouse, or other space in Connecticut at which a contractor is doing business in its own name in a regular and systematic manner; **and**
- Which place is continuously maintained, occupied, and used by the contractor in carrying on its business through its employees regularly in attendance to carry on the contractor's business in the contractor's own name.

A regular place of business does not include:

- A place of business for a statutory agent for service of process or a temporary office whether or not it is located at the site of construction;
- Locations used by the contractor only for the duration of the contract, such as short-term leased offices, warehouses, storage facilities, or facilities that do not have full time staff with regular business hours; or
- An office maintained, occupied, and used by a person affiliated with a contractor.

Contract price means the total contract price, including deposits, amounts held as retainage, costs for any change orders, or charges for add-ons.

Person doing business with a nonresident contractor means **any** person who makes payments of the contract price to a nonresident contractor, and includes, but is not limited to property owners, governmental, charitable or religious entities, and resident or nonresident general contractors or subcontractors. An owner or tenant of residential real property is not a person doing business with a nonresident contractor and is not required to comply with the provisions of Conn. Gen. Stat. §12-430(7). However, the nonresident contractor doing business with such an owner or tenant must comply with the bond requirements under Conn. Gen. Stat. §12-430(7)(F).

Commencement of the contract means the time when the nonresident contractor signs the contract, but, in any event, occurs no later than when the work under the contract actually starts. If a change order is made after the commencement of the original contract, the change order commences when it is signed by the nonresident contractor, but, in any event, occurs no later than when the work under the change order actually starts.

Completion of the contract means the time when the nonresident contractor makes the final periodic billing for the contract. The final periodic billing may be due before payment of any retainage becomes due. If a change order is made after the final periodic billing for the original contract, the change order is complete when the nonresident contractor bills for the change order.

Residential real property means real property used exclusively for residential purposes and consisting of three or fewer dwelling units in one of which the owner or tenant resides.

Any bond that bears an erasure or alteration, regardless of its nature, must have the change authenticated by a notation in the margin. The notation should describe the correction and be signed in the name of the surety company by the officer who executed the bond and must bear the corporate seal of the surety company.

Specific Instructions

- Part I: Enter the name and complete address of the nonresident contractor furnishing the bond. Include the nonresident contractor's Connecticut tax registration number. The name and address of the nonresident contractor appearing on the bond must agree with the name and address on Form REG-1, Business Taxes Registration Application, filed with DRS. (If the information originally provided on Form REG-1 is now incorrect, you must notify the DRS Registration Unit in writing of the correct information.) If the nonresident contractor is a corporation, the corporate name appearing on the bond must be the same shown in the records of the Office of the Secretary of State, or similar agency of another state if the nonresident contractor is not a Connecticut corporation.
- **Part II:** Enter the name and complete address of the person doing business with the nonresident contractor. If the nonresident contractor is the general contractor, enter the name and address of the owner or tenant of the property who has entered the contract. If the nonresident contractor is a subcontractor, enter the name and address of the general contractor.

Enter the Connecticut tax registration number of the person doing business with the nonresident contractor. If the person doing business with the nonresident contractor does not have a Connecticut tax registration number, enter that person's Federal Employer Identification Number or Social Security Number.

- Part III: Enter the name and complete address of the surety company that guarantees this bond. Include the bond number.
- **Part IV:** Check the box if the deposit is for a change order occurring after the bond for the initial contract was furnished to DRS.

Enter the name of the project and the complete address including the street address and the city or town where the project is physically located.

Enter the commencement date of this project or change order.

Enter the date by which the nonresident contractor is expected to complete work on this project or change order.

Enter, in words and figures, the total amount to be paid to the nonresident contractor under the contract. Indicate if this amount is an estimate.

Declarations: An authorized representative for the nonresident contractor and the surety company must sign and date the declaration on Form AU-766. The name of the nonresident contractor and the surety company must be exactly as it appears on the bond. The corporate seal of the surety company must be affixed by its signature on Form AU-766.

Form REG-1 Business Taxes Registration Application

4 5 6						
	or Filing Form				DRS Use O	Inly Connecticut Tax Registration Number
Please che	eck the applicable	e box:				
🗖 Openi	ng a new busine	ss, including:				
	-	ite business openi w, flea market, fair,	-	onnecticut, or Connecticut, or se	lling over the	e Internet.
🗖 Openi	ng a new location	. Enter your Conn	ecticut Tax Regis	stration No.:		
Regist	ering for addition	al taxes. Enter you	ur Connecticut Ta	x Registration No	.:	
	ning a closed b Connecticut Tax		of the closed busi	ness:		
owner	See Informatio	onal Publication 2	002(16), Success	•	s and Use Ta	for tax liabilities of the previous axes and Admissions and Dues Tax.)
🗖 Opera	ting a Passive In	vestment Company	y (PIC).			
	ing organization	vpe. Enter vour c	urrent Connectic	ut Tax Registratio	n No.:	
_		oyees and intend t		-		
_	-	-				
2. Business Type of Org						
🗖 So	e Proprietorship		Limited Liability	Company (LLC) ed as a corporation		S Corporation
🗖 Ge	neral Partnershi	D 🗖	Single Member I	LC (SMLLC)		Corporation
🗖 Lin	nited Partnership		Limited Liability	Partnership (LLP)		Other (explain):
3. Nature of Business Activity Check the box(es) that best describe your business: Retailer Wholesaler Manufacturer Service Provider Other (explain):						
4. Major Bus	siness Activity					
Describe y	our major busin	ess activities:				
5. Business	Name and Add	ress				
Organization Na	ne (Enter Name of S	Sole Proprietor, Partne	ership, Corporation, o	r LLC)		FEIN
Business Trade	Name					
		address of the busine nter home address.	ess. A post office bo	x or rural route numb	er is not acce	ptable. Home-based businesses and flea
Address Line 1				Address Line 2		
City				State		ZIP Code
	Line 1 (Street or PC	Box)		Address Line 2		
City				State		ZIP Code
Business Teleph ()	one Number	E-mail Address			Bank Name	

6. List All Owners, Partners, Corporate	Officers, or	LLC Membe	ers (attach a separate	sheet if neede	d)	
Name (Last, First, Middle Initial)				Title		
Home Address Line 1 (Street)			Home Address Line 2			
City		State	ZIP Code	Home Telephon ()	e Number	
SSN	Date of Birth /	/	Bank Name			
Name (Last, First, Middle Initial)				Title		
Home Address Line 1 (Street)			Home Address Line 2	I		
City		State	ZIP Code	Home Telephon ()	e Number	
SSN	Date of Birth /	/	Bank Name	I		
Name (Last, First, Middle Initial)				Title		
Home Address Line 1 (Street)			Home Address Line 2	I		
City		State	ZIP Code	Home Telephon	e Number	
SSN	Date of Birth /	/	Bank Name			
Name (Last, First, Middle Initial)				Title		
Home Address Line 1 (Street)			Home Address Line 2			
City		State	ZIP Code	Home Telephon	e Number	
SSN	Date of Birth /	/	Bank Name	I		
7. Income Tax Withholding						
Are you an employer that transacts bu Connecticut and intends to pay wages If you have a Connecticut tax registrati location and intend to file withholding f enter that number: and skip to Section 8; otherwise contin Are you an out-of-state company volur	? on number for or this new loc	withholding cation under	for another that number,		🗖 Yes	🗖 No
income tax for your Connecticut reside	ent employees	s?			🗖 Yes	🗖 No
Do you intend to withhold Connecticut						
retirement distributions, or gambling di						No No
Do you pay nonresident athletes or en Do you only have household employe		-				
Do you only have agricultural employed						
If Yes, do you file federal Form 943, Er and wish to file Form CT-941 , <i>Connec</i>	nployer's Ann	ual Tax Retu	rn for Agricultural Em	ployees,	Yes	
If you use a payroll service, enter the r	me tax withho ng Connectic	Iding questic ut income tax	ons, x:		<u>m m -</u>	

8.	Sales and Use Taxes		
	Do you sell, or will you be selling, goods in Connecticut (either wholesale or retail)?	Yes	🗖 No
	Do you rent equipment or other tangible personal property to individuals or businesses in Connecticut?	🗖 Yes	🗖 No
	Do you serve meals or beverages in Connecticut?	Yes	🗖 No
	Do you provide a taxable service in Connecticut? (See the Informational Publication, <i>Getting Started in Business</i> , for a list of taxable services.)	🗖 Yes	🗖 No
	If you answered Yes to any of the sales and use taxes questions,		
	enter the date you will start selling or leasing goods or taxable services:	m m d	d y y
9.	Room Occupancy Tax		
	Do you rent lodging rooms in a hotel, motel, or rooming house in Connecticut for 30 consecutive days or less?		🗖 No
	If you answered Yes enter the date you will start to rent rooms		
	for lodging purposes in Connecticut:	m m - d	
10	. Business Entity Tax		
10	 The business entity tax applies to the following business types that are required to file an annual report with the Connecticut Secretary of the State: S corporations; Limited liability companies (LLCs or SMLLCs) — any limited liability company that is, for federal income tax purposes, either: 		
	 Treated as a partnership, if it has two or more members; or Disregarded as an entity separate from its owner, if it has a single member; Limited liability partnerships (LLPs); and Limited partnership (LPs). 		
	Are you a business entity as described above?	Yes	🗖 No
	If you answered Yes to the business entity tax question, enter the date of organization:		
	Enter the month of your fiscal year end:	m m a	a yy
11	. Corporation and Unrelated Business Taxes		
	Corporation Business Tax		
	Are you a corporation or other association taxed as a corporation?	🗖 Yes	🗖 No
	Do you have a federal corporate income tax exemption? If Yes , enclose a copy of your Internal Revenue Services (IRS) letter of determination.		🗖 No
	Enter state you are organized under: Enter date of organization:		
	If not a Connecticut corporation, enter date registered with Connecticut Secretary of the State: Enter the month the corporate year closes:	m m d	d y y
	Unrelated Business Income Tax		
	Are you a federally exempt organization that has unrelated business income attributable to a trade or business in Connecticut?	🗖 Yes	🗖 No
	If you answered Yes to the unrelated business income tax question, enter the tax liability start date:	_	
	Passive Investment Company (PIC)	u	u yy
	Are you a passive investment company as defined in Conn. Gen. Stat.§12-213(a)(27)?	🗖 Yes	🗖 No
	If you answered Yes to the passive investment company question, enter tax liability start date:		
	Enter Connecticut tax registration number of the related financial service or insurance company:		

12	2. Busin	ess Use Tax						
	-	are registered for or are registering for sales and use taxes, yo ete this section.	ou do not need to					
	Business use tax is due when a business purchases taxable goods or services, including the purchase or lease of assets, consumable goods, and promotional items, for use in Connecticut without paying Connecticut sales tax.							
	-	u be purchasing taxable goods or services for use in Connecti Connecticut sales tax?			🗖 Yes	🗖 No		
	lf you	answered Yes to the business use tax question, enter the ta	x liability start da	te:				
		answered No , you must complete the Business Use Tax Dec						
	that yo	ess Use Tax Declaration: By registering for any of the taxes u may have a business use tax liability. Therefore, based on y business use tax unless you complete the following declaration	our application, yo					
I, (name of taxpayer or authorized representative of								
		er), acknowledge I have read and understand the informatior liable for business use tax. Please initial here.	n concerning the bu	usiness us	e tax and c	leclare I will		
13	3. Regis	tration Fee Schedule						
	adden	ete this section after you have reviewed Sections 7 through 1 dum. Enter the registration fee amount indicated in the amoun e with Form REG-1 or your registration application will not be	t due column. You	must inclu	de the total			
Make your check payable to: Commissioner of Revenue Services . If you are registering by mail, send Form REG-1 with your payment to: Department of Revenue Services, PO Box 2937, Hartford CT 06104-2937								
					Amo	unt Due		
	a. If reg	istering for Sales and Use Taxes or Room Occupancy Tax,	* enter \$50.00		a.			
	b. If registering for Cigarette Tax, see Addendum A				b.			
c. Total Registration Fee Due (add Line a and Line b)								
* No fee is required for room occupancy tax if you are registered or are registering for sales and use taxes.								
					c. se taxes.			
14	* No fe							
14	* No fe 4. All Ap I decla compl	e is required for room occupancy tax if you are registered or a	re registering for sand, to the best of	ales and u	edge and b			
	* No fe 4. All Ap I decla compl	e is required for room occupancy tax if you are registered or a plicants Must Sign the Following Declaration re under penalty of law that I have examined this application a ete, and correct. I understand the penalty for willfully delivering	re registering for sand, to the best of	ales and u	edge and be			
s	* No fe 4. All Ap I decla compl \$5,000	e is required for room occupancy tax if you are registered or a plicants Must Sign the Following Declaration re under penalty of law that I have examined this application ete, and correct. I understand the penalty for willfully deliverin b, or imprisonment for not more than five years, or both.	and, to the best of a gamma for same the second sec	ales and u my knowle	edge and be			

How to Register

On-line Registration

Save time and register for a Connecticut tax registration number at your convenience when you file **Form REG-1**, *Business Taxes Registration Application*, on-line at the Department of Revenue Services (DRS) Web site at **www.ct.gov/DRS** You will receive your tax registration number in the mail in about **six days**. If you owe a registration fee, you must pay the fee electronically by entering the account number and routing number for your checking or savings account.

If you are registering for a tax type that requires you attach Addendum B to the REG-1 or if you are registering as a cigarette retailer (included on Addendum A), you may register on-line. If you are registering for another tax type that requires you attach Addendum A, C, D, or E to the REG-1, you must register by mail or in person at any DRS office.

Mail in Registration

Complete Form REG-1 and mail it to DRS at:

Department of Revenue Services PO Box 2937 Hartford CT 06104-2937

If you owe a registration fee, you must include payment by check or money order with the application. You will receive your Connecticut tax registration number in the mail in **5 to 6 weeks**.

Walk-in Registration

You may file Form REG-1 in person at any DRS office. You will be issued a Connecticut tax registration number **immediately**. Bring a photo identification, such as a driver's license, and a check or money order if you owe a registration fee. (Cash is accepted at the Hartford location only.)

DRS offices are located in:

Bridgeport 10 Middle St. 203-336-7890	Hamden 3074 Whitney Ave. 203-287-8243	Hartford 25 Sigourney St. 860-297-5962
Norwich	Waterbury	
2 Cliff St.	55 West Main St., Su	ite 100
860-889-2669	203-805-6789	

The application must be signed by the individual owner, partner, officer of the corporation, member of the limited liability company, or another who has written authorization to sign in the form of a Power of Attorney. If anyone other than the owner brings the signed application to the office and wants to obtain the registration for the owner, he or she must have written authorization from the owner to obtain the registration on his or her behalf.

Purpose of Form REG-1

Use Form REG-1 to obtain a Connecticut tax registration number or to register for additional tax types under your current Connecticut tax registration number.

Use Form REG-1 to register for any of these taxes:

- Business entity tax
- Business use tax
- Corporation business tax (including PIC)
- Income tax withholding
- Room occupancy tax
- Sales and use taxes
- Unrelated business income tax

In addition to Form REG-1, you must complete and attach the appropriate addendum as noted to Form REG-1 to register for any of these taxes. The forms are available on the DRS Web site at www.ct.gov/DRS

REG-1 Addendum A:

- Cigarette taxes
- Tobacco products tax

REG-1 Addendum B:

- Admissions and dues taxes
- Dry cleaning surcharge
- Motor vehicle rental surcharge
- Tourism surcharge

REG-1 Addendum C:

- Motor fuels tax
- Petroleum products gross earnings tax

REG-1 Addendum D:

• Alcoholic beverages tax

REG-1 Addendum E:

- Community antenna television system companies tax
- Railroad companies tax
- Satellite companies tax
- Solid waste assessment
- Suppliers of natural gas
- Utility companies tax

Registering for Other Tax Types

To register for these taxes, use the form listed:

- Authority to Collect Use Tax REG-7
- International Fuel Tax Agreement (IFTA) CT-IFTA-2
- Motor Carrier Road Tax REG-3MC

For more information on registering with the Department of Revenue Services (DRS), visit DRS Web site at **www.ct.gov/DRS** or call **1-800-382-9463** (in-state) or **860-297-5962** (from anywhere).

Who Needs to Complete Form REG-1

Businesses must register with the Connecticut DRS if they:

- Have people working in Connecticut
- Withhold Connecticut income tax
- Operate a business in Connecticut
- Are required to file an annual report with the Connecticut Secretary of the State and are subject to the business entity tax
- Provide taxable services in Connecticut
- Sell, rent, or lease goods in Connecticut (wholesale or retail)
- Furnish space for storage of tangible personal property
- Have a manufacturing facility in Connecticut
- Serve meals or beverages in Connecticut
- Purchase taxable goods or services for use in Connecticut
- Provide lodgings in Connecticut subject to the room occupancy tax
- Carry on a business as a corporation in Connecticut
- Distribute alcoholic beverages in Connecticut
- Distribute motor fuel used to propel motor vehicles on public highways or roads in Connecticut
- Sell petroleum products in Connecticut
- Operate a place of amusement, entertainment, or recreation in Connecticut
- Operate a social, health, athletic, or sporting club in Connecticut
- Sell or distribute cigarettes or tobacco products in Connecticut
- Own, lease, maintain, operate, manage, or control a community antenna television system in Connecticut
- Provide satellite television services to Connecticut
- Operate a railroad in Connecticut on a for-profit basis
- Are a resources recovery facility in Connecticut
- Market natural gas to an end user in Connecticut
- Provide distribution or transmittion services for electricity in Connecticut
- Sell electricity as a municipality to customers in Connecticut
- Manufacture, sell, or distribute gas to be used for light, heat, or power in Connecticut
- Operate a dry cleaning establishment in Connecticut

Registration Fees

Sales and use taxes\$ 50Room occupancy tax*\$ 50Cigarette dealer's license\$ 25Cigarette distributor's license\$ 1,000
Cigarette distributor chain operator
5 to 14 retail locations \$250
15 to 24 retail locations \$500
25 or more retail locations\$1,000
Cigarette manufacturer/importer\$5,000
Distributor of tobacco products \$100
* No fee is required for room occupancy tax if you are

* No fee is required for room occupancy tax if you are registered or are registering for sales and use taxes.

Once you are registered with DRS, you may file certain tax forms by Internet or telephone using the DRS *Fast-File* program. Look for this logo.



Filing Requirements for State Taxes

See Informational Publication 2003(28), Getting Started in Business, available on the DRS Web site at www.ct.gov/DRS

Other Connecticut Licensing Requirements

For information on other Connecticut licensing requirements, visit: www.ct-clic.com

How to Get Help

Visit the DRS Web site at **www.ct.gov/DRS** and click on *Businesses.*

Personal assistance is available by telephone or at any DRS office locations, Monday through Friday, during business hours.

CONN-TAX, the DRS telephone information line, is available anytime.

- 1-800-382-9463 (in-state) or
- 860-297-5962 (from anywhere).

TTY, TDD, and Text Telephone users only may transmit inquiries anytime by calling 860-297-4911.

Additional forms and publications are available anytime:

- Internet: Visit the DRS Web site at www.ct.gov/DRS
- DRS TAX-FAX: Call 860-297-5698 from the handset attached to your fax machine and select from the menu. Only forms (not publications) are available through TAX-FAX; or
- Telephone: Call 1-800-382-9463 (in-state) and select Option 2 from a touch-tone telephone, or 860-297-4753 (from anywhere).

Application Instructions

Complete the entire application unless the section instructions indicate otherwise. Answering **Yes** to any question in Sections 7 through 12 means you may have a Connecticut tax liability for that tax. In each section where you answer Yes to any question, you must indicate the date you first incurred a tax liability in Connecticut for that tax type.

Exceptions:

- Taxpayers with a valid Connecticut tax registration number who wish to register for another tax must complete Sections 1 through 6, Section 14, and the section for the specific tax type(s) for which you wish to register. See the section *Purpose* of *Form REG-1* on Page 1 of these instructions to determine if you have to complete an addendum to Form REG-1.
- Household employers who pay wages to and intend to withhold Connecticut income tax for housekeepers, nannies, health aides, caretakers, etc. – complete Sections 1 through 7 and 14 only.

Department of Revenue Services State of Connecticut	REG-1 Addendum A	Connecticu	It Tax Registration Number			
(New 12/04)	Cigarette and Tobacco Products Taxes					
Instructions						
 This addendum must be submitted with Form REG-1, Business Taxes Registration Application. If you have previously been issued a Connecticut Tax Registration Number by the Department of Revenue Services (DRS), enter the number in the space provided and only complete Sections 1 through 6 and Section 14 of Form REG-1. If you are applying for a cigarette distributor license and will be purchasing cigarettes to which Connecticut cigarette tax stamps are not affixed, you will be required to provide additional information. Contact the DRS Registration Unit at 860-297-5770 during business hours. See the back of this form for fee information. This application will not be processed without the correct accompanying fees. 						
Definitions: Read the definitions below and	check all the boxes that apply to you.					
Part I: Cigarettes Cigarette licenses expire	September 30 of each year.					
Dealer						
Over-the-counter retailer: Any person se	elling cigarettes at a retail store, such as a grocery or drug store	ə 🗖	Retailer			
Vending machine dealer: Any person ope	erating and servicing 24 or less cigarette vending machines		Vending machine dealer			
	ealer, enter the number of vending machines you will own and a storage. (Complete Schedule A on the back of this form.)	No.	of machines:			
Distributor						
Do you intend to purchase cigarettes to whic	h you will affix Connecticut cigarette tax stamps?	🗖	Yes 🗖 No			
Address at which stamps are to be affixed of	r cigarettes stored:					
or other distributors for sale to licensed dea facilities in which a substantial stock of cigar who sells at least 75% of the cigarettes to	ng pool, who purchases cigarettes at wholesale from manufactu alers and who maintains an established place of business which rettes and related merchandise for resale can be kept at all times, retailers who, at no time will own any interest in the business of tee.	has and f the	Wholesaler			
operators must attach a list showing the phy	e or more retail stores in this state for the sale of cigarettes. Clysical location of all retail stores operated in Connecticut. (Comp	olete	Chain operator			
state who buys the cigarettes at wholesale a	perating and servicing 25 or more cigarette vending machines in nd sells them in vending machines. Vending machine operators r ion of all vending machines owned and operated within Connecti	must	Vending machine operator			
	operator, enter the number of vending machines you will own a storage. (Complete Schedule A on the back of this form.)		of machines:			
	s state unstamped cigarettes, at least 75% of which are to be so		Importer			
Storage facility operator: Any person ope	erating storage facilities for unstamped cigarettes in this state		Storage facility operator			
	ngaged in the business of manufacturing cigarettes or any person ed in Conn. Gen. Stat. §4-28h(9)		Manufacturer			
If you check any of the boxes in Part I, enter	the date that you will start selling cigarettes:	<u>m</u>				
Part II: Tobacco Products Tobacco product	ts licenses expire June 30 of each year.					
purchases tobacco products at wholesale fr	ngaged in the business of manufacturing tobacco products, (b) om manufacturers or other distributors for sale, or (c) imports into ich are to be sold	this 🔲	Distributor			
	han a distributor, who imports, receives, or acquires tobacco prod ion in this state		Unclassified importer			
If you check any of the boxes in Part II, ente	r the date that you will start selling tobacco products:	m				
For DRS Use Only						

Authorized Signature

Bond Amount

Sche	dule A: Schedu	ule of Vending	g Machine Locations (A	Attach list if necessary)		
	Make of Mac	hine	Model Number	Name and Address of Prem	nises Where Mac	hines Are Located
Sche	dule B: Schedu	ule of Retail S	tore Locations of Chai	n Operators (Attach list if nec	essary)	
	Tax Registration	Number		Location		
Regs. CT-15 Distrib I attest to acq immed	§12-293a(a)-1, the , <i>Monthly Tax Star</i> <i>putor</i> , for a period co t: (a) I will not acquir uire unstamped cig	e undersigned ap <i>mp and Cigarette</i> prresponding wit re unstamped cig garettes or cigar mmissioner of Re	plicant for a cigarette distribute Report, Resident Distribute In the license. arettes or cigarettes bearing ta ettes bearing tax stamps of o evenue Services, and that any	stamped Cigarettes: In accordance itor's license requests permission fro or, or Form CT-15a, <i>Monthly Tax Si</i> ax stamps of other states in the condu- other states during the period this d privileges granted to me by this decl	om DRS to be exer tamp and Cigarett uct of my business; eclaration is in eff	npted from filing Form e Report, Nonresident and (b) should I desire ect, I know that I must
Author	rized Signature			Title		Date
				rchase Tax-Paid Tobacco Product ax has previously been paid on all tob		
Authorized Signature Title Date					Date	
Declaration for All Taxpayers: I declare under penalty of law that I have examined this application (including any accompanying schedules and statements) and, to the best of my knowledge and belief, it is true, complete, and correct. I agree to comply, and I attest that I have complied with, the provisions of Chapter 214 of the Connecticut General Statutes, including the prohibition against selling cigarettes below cost, placement of vending machines where accessible to minors, and with all rules and regulations made under Chapter 214, and have complied with all laws of the State of Connecticut related to cigarette taxes. I understand the penalty for willfully delivering a false application to DRS is a fine of not more than five years, or both.						
Autho	rized Signature			Title		Date
					Fee	Remitted
	Cigarette Dealer	r's License - ret	ailer		\$25.00	\$
	Cigarette Dealer	r's License - vei	nding machine dealer (1 to	24 vending machines)	\$25.00	\$
	Cigarette Distrib	utor's License -	vending machine operator	r (25 or more vending machines)	\$1,000.00	\$
L L	Cigarette Distrib	utor's License -	wholesaler, importer, stora	age facility operator	\$1,000.00	\$
natic	Cigarette	5 to 14 retail lo	ocations under same owner	rship	\$250.00	\$
Fee Information	Distributor Chain Operator	15 to 24 retail	locations under same own	ership	\$500.00	\$
e Inf		25 or more ret	ail locations under same ov	wnership	\$1,000.00	\$
Ŭ Ŭ Ŭ	Penalty for failu	re to secure cig	arette license \$5 per	day X days	\$5 per day	\$
	Cigarette Manuf	acturer as defir	ned in Conn. Gen. Stat. §4	-28h(9)	\$5,000.00	\$
	Distributor of To	bacco Product	3		\$100.00	\$
	Tobacco Produc	cts Unclassified	Importer		\$0.00	\$
	Total Remitted (Carry total amo	unt due to Section 13 of R	EG-1)		\$

REG-1 Addendum A (New 12/04) Page 2 of 2

Department of Revenue Services State of Connecticut (Rev. 09/05)	REG-1 Addendum B Admissions and Dues Tax Dry Cleaning Surcharge Tourism Surcharge Rental Surcharge	Connecticut Tax Registration Number
Instructions		
2. If you have previously been issued a	th Form REG-1 , <i>Business Taxes Registration Application</i> Connecticut Tax Registration Number by the Department ed and only complete Sections 1 through 6 and Section 1 gister for any of the following taxes.	of Revenue Services (DRS),
Part I: Admissions and Dues Taxe	25	
Admissions Tax		
	ment, entertainment, or recreation in Connecticut	🗆 Yes 🗖 No
Dues Tax		
in Connecticut and impose dues o	ing club (owned or operated by its members) on each member of more than \$100 annually?	🗆 Yes 🗖 No
in Connecticut and impose an initi	ing club (owned or operated by its members) ation fee on each member of more than \$100 annu	ally? 🛛 Yes 🗖 No
If you answered Yes to either of th enter tax liability start date:	ne admissions or dues tax questions,	m
For admissions and dues taxes, che	eck the appropriate box. Business is active: 🗖 All Y	ear 🗖 Seasonal 🗖 One Time
	Seasonal or One Time): Check all appropriate bo pr □ May □ Jun □ Jul □ Aug □ Sep □	
Part II: Dry Cleaning Surcharge		
Are you a dry cleaning establishme clothes or other fabrics?	ent in Connecticut and use chemicals to dry clean	🗆 Yes 🗖 No
Do you accept clothing or other fal	brics to be cleaned by other establishments using cl	hemicals? 🗖 Yes 🗖 No
	e dry cleaning surcharge questions, enter the date a dry cleaning establishment in Connecticut:	
Part III: Tourism Surcharge		
A tourism surcharge is imposed, by	y the rental or leasing company, on the rental or lean necticut (regardless of where the vehicle is used) for	
Do you rent or lease passenger me	otor vehicles in Connecticut for 30 consecutive days	s or less? 🗖 Yes 🗖 No
If you answered Yes to the tourism you started or will start renting or le	surcharge question above, enter the date easing passenger motor vehicles in Connecticut:	
Part IV: Rental Surcharge		
A rental surcharge is imposed, by the passenger motor vehicle, rental true mining, or forestry in Connecticut (the rental or leasing company, on the rental or lease uck, or machinery that may be used for construction (regardless of where the vehicle or machinery is use then the company is primarily engaged in renting or es, rental trucks, or machinery.	,
rental trucks, or machinery in Conr	business of renting or leasing passenger motor veh necticut for 30 consecutive days or less?	
will start renting or leasing passeng	surcharge question, enter the date you started or ger motor vehicles, rental trucks, or machinery	
		m

Department of Revenue Services					
State of Connecticut					
(New 12/04)					

REG-1 Addendum C Motor Vehicle Fuels Tax Petroleum Products Gross Earnings Tax

Connecticut Tax Registration Number

 Instructions This addendum must be submitted with Form REG-1, <i>Business Taxes Registration Application</i>. If you have previously been issued a Connecticut Tax Registration Number by the Department of Revenue Services (DRS), enter the number in the space provided and only complete Sections 1 through 6 and Section 14 of Form REG-1. If you are registering for the motor vehicle fuels tax, you may be required to provide additional information and post a surety bond. Contact the DRS Excise Taxes Unit at 860-541-3224 during business hours. Fee information: There is no fee to register for motor vehicle fuel tax or petroleum gross earnings tax. 					
Definitions: Read the definitions below a	nd check all the boxes th	at apply to you.			
Part I: Motor Vehicles Fuels Tax					
 Distributor: Any person who: Wherever resident or located, import sale or use; 		•			
Produces, refines, manufactures, or		this state;			
 Distributes fuels by tank wagon in th Stores fuels in this state in a tank or 100,000 gallons. 		capacity equaling or exceeding			
Diesel Fuel Distributor: Any person distributor or biodiesel.				Diesel fuel distributor	
Motor Vehicle Fuels Distributor: Any per based gasoline.				Motor vehicle fuels distributor	
Tax-Paid Motor Vehicle Fuels Distrib vehicle fuels that includes the state excise				Tax-paid motor vehicle fuels	
Heating Oil Declaration Distributor: Ar via tank wagon, to be sold for heating pu				distributor Heating oil declaration	
Declaration for Heating Oil Only Distri knowledge and belief, all fuel sold by the				distributor	
Authorized Signature	Title	Date			
Exporter: Any person, not licensed as a di export outside the State of Connecticut an	stributor in Connecticut w	ho purchases fuel exclusively for			
Motor Vehicle Fuels Exporter: Any per gasoline, aviation gas, or gasohol				Motor vehicle fuels exporter	
Provide state of destination:	Distributor's license no. ir	that state:			
Aviation Fuel Dealer: Any person whose within this state and who purchases fuel fr of any aircraft or aircraft engine	om a licensed distributor	for sale directly into the fuel tank		Aviation fuel dealer	
If you check any of the boxes in Part I, en	ter the date you will start	selling motor vehicle fuels:		<u>m</u> m d d y y	
Part II: Petroleum Products Gross Earn	ing Tax				
Petroleum Products Gross Earnings: A earnings are derived from the first sale of imports, or causes to be imported, petroleu in Connecticut.	petroleum products in Co um products into Connecti	onnecticut, or any company that cut for sale, use, or consumption		Petroleum products gross earnings	
If you check the box in Part II, enter the d	l ate you will start selling p	etroleum products:		<u>m</u> m <u>d</u> <u>y</u> <u>y</u>	
Number of gallons of motor vehicle fuel or diesel fuel you expect to sell each month in Connecticut:					
For DRS Use Only					
Authorized Signature	Date	Effective Date		Bond Amount	

REG-1 Addendum D Alcoholic Beverages Tax

Connecticut Tax Registration Number

Instructions for Addendum D

- 1. You must submit this addendum with **Form REG-1**, *Business Taxes Registration Application*, if your business is applying to be issued a distributor's license for alcoholic beverages tax purposes.
- 2. If your business has previously been issued a Connecticut Tax Registration Number by the Department of Revenue Services (DRS), enter the number in the space provided and complete only Sections 1 through 6, inclusive, and Section 14 of Form REG-1.
- 3. While there is no fee for being issued a distributor's license for alcoholic beverages tax purposes, your business will be required to post a surety bond or cash bond. Contact the DRS Excise Taxes Unit at **860-541-3224** during business hours for more information about the bond.

If your business produced not more than 55,000 wine gallons of still wine containing not more than 21% of absolute alcohol during a calendar year, your business may apply to be issued a Small Winery Certificate by DRS for the 12-month period beginning on the following July 1st. Apply by filing **Form REG-15**, *Application for Small Winery Certificate*. The alcoholic beverage tax rate on still wine containing not more than 21% of absolute alcohol and produced by a winery to which a Small Winery Certificate has been issued is 15¢ per wine gallon (rather than the regular tax rate of 60¢). You may download Form REG-15 from the DRS Web site at www.ct.gov/drs

Check the category or categories below	that apply to y	our business:						
Wholesaler: Your business has been issued a wholesaler's permit by the Department of Consumer Protection, Liquor Control Division (DCP) and will purchase alcoholic beverages from manufacturers or importers and sell those beverages to retail establishments.						aler		
Manufacturer or Farm Winery: Your business has been issued a manufacturer's permit under Conn. Gen. Stat. §30-16 by DCP.							or Farm W	/inerv
Out-of-State Shipper or Out-of-State Winery Shipper : Your business has been issued a permit under either Conn. Gen. Stat. §30-18 or 30-18a by DCP and produce wine. If your business intends to sell and ship wine either to retailers located in Connecticut or to consumers located in Connecticut, you must sign the declaration below.					-of-Si	tate S	Shipper or Vinery Ship	·
Brewpub : Your business has been issued allowing the manufacture, storage, and bott				Bre	wpub	С		
Microbrewer : Your business has been is storage, and bottling of beer.				Mic	robre	wer		
Enter the date your business will start acquir	ing or manufactur	ing alcoholic beverages:	m		-		<u>y</u> <u>y</u>	
Location of Connecticut business office:								
(If applicable) -	Street address			(City			
Location of Connecticut warehouse: (If applicable) -	Street address			(City			
Location of Connecticut bonded warehouse:	Offeet address				Jity			
(If applicable) -	Street address			C	City			
Approved by U.S. Treasury, Tax, and Trade Bu	ıreau			J Ye	s		No	
If yes, pleas	e provide valid pe	ermit number:						
Approved by Connecticut Department of Const	sumer Protection,	Liquor Control Division		J Ye	s		No	
lf yes, pleas	e provide valid pe	ermit number:						
Declaration of Out-of-State Shipper or C that I have been authorized by the applicant to p effect as if the applicant provided the answer jurisdiction of the State of Connecticut, its agenc of 2005 Conn. Pub. Acts 274 and any related examined this Addendum D and, to the best of m delivering a false application to DRS is a fine or	provide the answe s itself. The app ies and instrumen laws, rules or reg ny knowledge and	rs in this Addendum D on behalf of th licant, by the submission of this Add talities, and the courts of the State of C gulations, including tax laws, rules of belief, it is true, complete and correct.	ie ap dend Conn r reg I un	plicar um D ecticu ulatio dersta	nt with), her ut cor ons. and th	h the reby o ncerni I dec he pe	same force consents to ing enforce lare that I enalty for wi	e and to the ement have
Authorized Signature		Title				Da	ate	
For DRS Use Only								
Authorized Signature	Date	Effective Date				B	ond Amount	t

Department of Revenue Services	
State of Connecticut	

REG-1 Addendum E

(New 12/04)	Community Antenna Television Company Satellite Company Railroad Companies Solid Waste Assessment Suppliers of Natural Gas Utility Companies	
Instructions		
2. If you have previously been issued enter the number in the space prov	d with Form REG-1 , <i>Business Taxes Registration Application</i> . d a Connecticut Tax Registration Number by the Department of vided and only complete Sections 1 through 6 and Section 14 of pregister for any of the following taxes.	
managing, or controlling a community for hire and includes any municipality distribution of electricity and seeks to	Ompany: Any person owning, leasing, maintaining, operating, antenna television system for the purpose of providing the servi- which owns or operates one or more plants for the manufacture obtain or obtains a certificate of public convenience and necessina antenna television system.	or ty
Satellite Company: Any person that	transmits video programming by satellite to Connecticut	🗖 Satellite Company
any railroad, or any cars or other equi	wning, leasing, maintaining, operating, managing, or controlling ipment employed on or connected with a railroad, for public or	🗖 Railroad Company
	on owners of mixed municipal solid waste landfills for all solid wa	
Suppliers of Natural Gas: Any perso	on that sells natural gas to an end user in Connecticut	D Suppliers of Natural Gas
Utility Companies		
Electric Distribution Company: A	Any person providing electric distribution services within Connecti	cut. D Electric Distribution Company
leased, maintained, operated, mana	Utility: A municipal electric utility or any other electric utility owne aged, or controlled by any unit of local government to provide ele tomers outside its service area.	ctric
pipes, or other fixtures, in public hig sale for heat or power within Conne	g, leasing, maintaining, operating, managing, or controlling mains ghways or streets, for the transmission or distribution of gas for ecticut or engaged in the manufacture of gas to be transmitted or	
If you checked any of the boxes a	above, enter the start date:	<u>m m - d d y y</u>
If you are registering for more that	n one tax type, complete and submit one Addendum E for	each tax type.

Part I: Who is Gi	iving a Power of Attori	ney to An	other Person?		
Taxpayer's Name Spouse's Name (Personal income tax only)			Social Security Number		
				Social Security Number	
Mailing Address				CT Tax Registration	n Number
City State		State	Zip Code	Federal Employer I	D Number
Taxpayer is:					
□ Individual (for an	income or individual use tax	return filed	by that individual or a joint	income tax return filed by	the individual and his or her spouse)
Corporation	Partnership	🗖 Sol	le Proprietorship	Trust (other tha	n a business trust)
Estate	Business Trust	🗖 Lir	nited Liability Company	□ Other (specify)	
Part II: To Whom	n is a Power of Attorne	ey Given?	2		
	ed above appoints the following tax matters. Specific specific sectors and the following tax matters.	-			before the Department of Revenue succession and estate taxes.
1	Name		Addr	ess	Telephone Number
Type of Tax (Corporation Business Tax, Admissions Tax, etc.)		Tax, etc.)	Year(s) or Period(s)		

Part III: What Powers Are Given to Another Person?

Any of the attorney(s)-in-fact are authorized, subject to revocation, to receive confidential information and to perform on behalf of the taxpayer(s) the following acts for the tax matters described above. The authority does not include the power to sign certain returns unless specifically stated below. (See instructions.)

Check the boxes for the powers given	Taxpayer's Signature	Spouse's Signature
\Box To receive, but not to endorse and collect, checks (made payable to the taxpayer		
mentioned above) in payment of any refund of Connecticut taxes, penalties or interest.		
To execute waivers (including offers of waivers) of restrictions on assessment or collection		
of deficiencies in tax and waivers of notice of disallowance of a claim for credit or refund.		
\Box To execute consents extending the statutory period for assessment or collection of tax.		
□ To execute closing agreements under Conn. Gen. Stat. §12-2e.		
\Box To delegate authority or to substitute another representative.		
\Box To represent the taxpayer(s) named above before DRS.		
To sign returns (See instructions.)		

This power of attorney revokes all previous powers of attorney on file with DRS for the same tax matters and years or periods covered by this power of attorney, except the following:

(Specify to whom granted and date, or refer to attached copies of previous powers)

Name	Date		
Dart IV/ Declaration of Derson Other Than the Texney or			

Part IV: Declaration of Person Other Than the Taxpayer

I am not the taxpayer identified in Part I. I have been authorized by the taxpayer to execute this power of attorney on behalf of the taxpayer and I am permitted by the instructions on this **Form LGL-001** to execute this power of attorney.

I declare under the penalty of false statement that I have examined this document and that to the best of my knowledge and belief it is true, complete, and correct. (The penalty for false statement is imprisonment not to exceed one year or a fine not to exceed two thousand dollars, or both.)

Instructions

Use **Form LGL-001**, *Power of Attorney*, to authorize one or more individuals to represent you before the Department of Revenue Services (DRS). Your authorization allows your representative(s) to receive and inspect confidential tax information and to act on your behalf in matters before DRS.

Part I: Who is Giving a Power of Attorney to Another Person?

Provide your name and address, and either your Social Security Number or CT Tax Registration Number and Federal Employer Identification Number. Do not use your representative's address as your own. **Your spouse's name is not required except for personal income tax returns.** If you are filing a joint personal income tax return and you and your spouse have the same representative(s), include your spouse's name and Social Security Number in the space provided. Otherwise, each spouse is required to file an LGL-001 on their own behalf.

Check the box that describes the taxpayer.

Part II: To Whom is a Power of Attorney Given?

Provide the name, address, and telephone number of the person(s) designated by you to be your attorney(s)-in-fact.

Enter the tax type and the tax periods or tax years that are the subject of this power of attorney. Be specific about the type of tax at issue. Please refer to the following examples:

- Withholding Tax
- Income Tax
- Sales and Use Taxes
- Corporation Business Tax
- Admissions, Dues, and Cabaret Tax
- Succession Tax
- Gift Tax
- Motor Vehicle Fuels Tax
- Gross Earnings Tax (petroleum, gas, hospital, CATV)
- Cigarette Tax Distributor
- Individual Use Tax

The terms *years* and *periods* can indicate various time frames. For example, a *tax year* may be a calendar year of 1/1/99 through 12/31/99 or a fiscal year of 7/1/98 through 6/30/99 for corporation tax. A *tax period* may have one or more monthly or quarterly periods. For example, a sales and use tax period of 1/1/97 through 12/31/99 may contain 36 monthly or 12 quarterly periods. Please be specific.

Part III: What Powers Are Given to Another Person?

You must check **each** act that you are granting your attorneyin-fact to perform in matters before DRS. You or an authorized individual (for example, a principal officer in the case of a corporation) **must sign** the form in the space provided confirming each act that your attorney-in-fact will perform. If a tax matter concerns a joint return, **both** husband and wife must sign in the space provided if they wish the same representative(s).

Authority to sign your return: Conn. Agencies Regs. §12-725-1(b) allows an agent, or a fiduciary charged with the care of the person or property of the taxpayer to make and sign a return only when illness, absence, minority or other good cause prevents the person required or permitted to make or file any Connecticut return from doing so. You **must** state a reason why the taxpayer cannot sign the return.

Who may execute this Power of Attorney?

- Any individual, if the request pertains to a personal income or individual use tax return filed by that individual (or by an individual and his or her spouse if the request pertains to a joint income tax return);
- A limited liability company (LLC) member, if the taxpayer is an LLC and there is no manager, or a manager, if the taxpayer is an LLC and there are managers;
- The sole proprietor, if the taxpayer is a sole proprietorship;
- A general partner, if the taxpayer is a partnership or a limited partnership;
- The administrator or executor, if the taxpayer is an estate;
- The trustee, if the taxpayer is a trust;
- If the taxpayer is a corporation, a principal officer or corporate officer who has legal authority to bind the corporation; any person who is designated by the board of directors or other governing body of the corporation; any officer or employee of the corporation upon written request signed by a principal officer of the corporation and attested by the secretary or other officer of the corporation; or any other person who is authorized to receive or inspect the corporation's return or return information under I.R.C. §6103(e)(1)(D);
- The successor, receiver, guarantor or any assignee of the taxpayer;
- The authorized representative of any of the above.

Part IV: Declaration of Person Other Than the Taxpayer

This section must be signed only if the person **executing the power of attorney** in Part III is an individual other than the taxpayer identified in Part I. For example, the taxpayer is other than a natural person (an estate) and an individual is executing the power of attorney in Part III (the executor). In that case, DRS requires the signature of the individual who is the authorized representative of the taxpayer. Otherwise, no signature is required for this section.

LGL-002 Request for Disclosure of Tax Return or Tax Return Information

Part 1 — Who Is Entitled to Make This Request?

- The sole proprietor, if the taxpayer is a sole proprietorship;
- A general partner, if the taxpayer is a partnership or a limited partnership;
- The administrator or executor, if the taxpayer is an estate;
- The trustee, if the taxpayer is a trust;
- A member, if the taxpayer is a limited liability company that is not managed by managers; or a manager, if the taxpayer is a limited liability company that is managed by managers;
- A principal officer, if the taxpayer is a corporation (See Part 6 below);
- The successor, receiver, guarantor or assignee of the taxpayer;
- The authorized representative of any of the above; and
- Any individual, if the request is for an income tax return filed by that individual (or filed by that individual and his or her spouse if the request is for a joint income tax return). (Check the applicable box in Part 2 and Part 3.)

Mail or hand-deliver this request to the address above, Attn: Director, Taxpayer Services Division. Please put the caption **Request for Tax Return or Tax Return Information** on the envelope.

Part 2 — Whose Ret	urns Are You Requesti	ng?			
Taxpayer Name				Social Security Number	
Business Name				CT Tax Registration Number	
Street Address	City	State	ZIP Code	Federal Employer ID Number	
Taxpayer is: (Check box)				1	
Corporation	Partnership	Sole Proprietorship	Trust (other than	a business trust) 🗖 Estate	
Individual	Limited Liability Comp	any 🗖 Business T	Trust D Other	r (Specify.)	
Part 3 — Information	n Requested: (Copy of R	eturn) For Tax Period	s:		
Income Tax	Sales and Use Tax	Corporation Tax	Copy of Audit W	orkpapers Account Reconciliation (See instructions.)	
Gift Tax Other Return Type Other (Specify.)					
Part 4 — What Is You	ur Status?				
Check a box					
Sole Proprietor (Check box in Part 2.)		Partner (Check box for p Part 2; attach partnership		Guarantor (Attach guaranty.)	
Receiver (Attach certificate of a		Trustee (Check appropri trusts in Part 2; attach tr		Other (Specify.)	
Successor Assignee (Attach agreement.) (Attach assignment.)				Individual	
Authorized Representative (Attach LGL-001, <i>Power of Attorney.</i>) Executor or Administrator (Check box for estate in P attach Certificate of Appoint)		Part 2;	Principal Officer (Check box for corporation in Part 2; attach last annual report filed with Secretary of the State.)		
 Member of a limited liability company that is not managed by managers (Check box for limited liability company in Part 2.) Manager of a limited liability company that is managed by managers. (Check box for limited liability company in Part 2.) 					
Part 5 — What Is You	r Name and Mailing Ad	ddress?			

Name of Person Making Request	Telephone Number	Email Address, if available	
Street Address	City	State	ZIP Code

Part 6 — Declaration

I declare that if I am not the taxpayer identified above, I have been authorized by that taxpayer to execute this request on behalf of the taxpayer, and I am permitted by the instructions on this form to make this request. (Attach LGL-001, *Power of Attorney.*)

I declare under penalty of law that I have examined this return (including any accompanying schedules and statements) and, to the best of my knowledge and belief, it is true, complete, and correct. I understand the penalty for willfully delivering a false return to DRS is a fine of not more than \$5,000, or imprisonment for not more than five years, or both. The declaration of a paid preparer other than the taxpayer is based on all information of which the preparer has any knowledge.

Instructions

Use **Form LGL-002**, *Request for Disclosure of Tax Return or Tax Return Information*, to request copies of tax returns, tax return information, or certain other documents, such as audit workpapers, from the Department of Revenue Services (DRS).

Part 1: Who Is Entitled to Make This Request?

- Any individual, if the request is for an income tax return filed by that individual (or filed by that individual and his or her spouse if the request is for a joint income tax return);
- A limited liability company (LLC) member, if the taxpayer is an LLC and has no manager, or a manager, if the taxpayer is an LLC and has managers;
- The sole proprietor, if the taxpayer is a sole proprietorship;
- A general partner, if the taxpayer is a partnership or a limited partnership;
- The administrator or executor, if the taxpayer is an estate;
- The trustee, if the taxpayer is a trust;
- If the taxpayer is a corporation, a principal officer or corporate officer who has legal authority to bind the corporation; any person who is designated by the board of directors or other governing body of the corporation; any officer or employee of the corporation upon written request signed by a principal officer of the corporation and attested by the secretary or other officer of the corporation; or any other person who is authorized to receive or inspect the corporation's return or return information under I.R.C. §6103(e)(1)(D);
- The successor, receiver, guarantor, or any assignee of the taxpayer; **or**
- The authorized representative of any of the above.

Part 2: Whose Returns Are You Requesting?

Provide the taxpayer's name, business name (dba), address, Social Security Number, Connecticut Tax Registration Number, and Federal Employer Identification Number, if applicable.

Check the box that indicates the type of taxpayer for which a tax return or tax return information is being requested.

Part 3: Information Requested

Check the tax type and enter the tax periods or tax years for which you are requesting a tax return or tax return information. The terms *years* and *periods* can indicate various time frames. For example, a *tax year* may be a calendar year of 1/1/99 through 12/31/99 or a fiscal year of 7/1/98 through 6/30/99 for corporation tax. A *tax period* may have one or more monthly or quarterly periods. For example, a sales and use tax period of 1/1/97 through 12/31/99 may contain 36 monthly or 12 quarterly periods. Please be specific.

Account Reconciliation: DRS will generally provide an account reconciliation only when there is a specific discrepancy between DRS and the taxpayer's records. When requesting an account reconciliation, you **must** provide a short explanation indicating the tax type and specific tax periods in question. Attach any documentation, such as copies (front and back) of cancelled checks, that will help us in resolving any differences.

Part 4: What Is Your Status?

Check the box that indicates your relationship to the taxpayer for whom you are requesting a copy of a tax return or tax return information. You must also attach the requested documentation to support the status that entitles you to make this request.

Part 5: What Is Your Name and Mailing Address?

Provide the requested information so a DRS representative can contact you if we need additional information.

Part 6: Declaration

You must sign the declaration section of LGL-002. Only the taxpayer or an authorized representative listed in Part 1 can sign this section. For example, the taxpayer is other than a natural person (an estate), DRS requires the signature of the individual who is the authorized representative of the taxpayer.

Limited Power of Attorney LGL-003

LGL-003 gives another person authority to receive blank tax returns, return information and refund checks for a taxpayer.

Who is Giving a Limited Power of Attorney to Another Person?					
Taxpayer's Name			Social Security Number		
Spouse's Name			Social Security Number		
Street Address			CT Tax Registration Number		
City	State	Zip Code	Federal Employer Identification Number		
Taxpayer is: Any individual (for an income	or individual use tax return file	ed by that individual or	a joint income tax return filed by the individual and his or her		

spouse)			
Corporation	Partnership	□ Sole Proprietorship	T rust (other than a business trust)
Estate	Business Trust	Limited Liability Company	Other (specify)

To Whom is a Limited Power of Attorney Given?

The above-named taxpayer hereby appoints the following individual(s) as attorney(s)-in-fact to be mailed blank tax returns, return information, including notices of assessment, billing statements, credit notices, refund checks (made payable to the above-named taxpayer), and other items that pertain to the taxpayer and that would otherwise be mailed directly to the taxpayer.

Name	Address	Telephone Number
Type of Tax (Corporation Busin	Year(s) or Period(s)	

Any of the attorney(s)-in-fact are authorized, subject to revocation, to receive blank returns and the information specified above, but are not authorized to represent the above-named taxpayer before any division of the Department of Revenue Services (DRS). This limited power of attorney revokes all earlier similar powers on file with DRS for the same tax matter and years or periods covered by this power of attorney.

Who May Execute This Limited Power of Attorney?

- Any individual, if the request pertains to an income or individual use tax return filed by that individual (or by an individual and his or her spouse if the request pertains to a joint income tax return)
- A limited liability company (LLC) member, if the taxpayer is an LLC that is not managed by managers, or a manager, if the taxpayer is an LLC that is managed by managers
- The sole proprietor, if the taxpayer is a sole proprietorship
- A general partner, if the taxpayer is a partnership or a limited partnership
- The administrator or executor, if the taxpayer is an estate
- The trustee, if the taxpayer is a trust
- A principal officer, if the taxpayer is a corporation
- The successor, receiver, guarantor or assignee of the taxpayer
- The authorized representative of any of the above

Declaration

I hereby declare that if I am not the taxpayer identified above, I have been authorized by that taxpayer to execute this power of attorney on behalf of the taxpayer and I am permitted by the instructions on this form (LGL-003) to execute this power of attorney.

I understand that I am authorizing DRS to mail blank tax returns, not to the taxpayer, but to the person(s) that I have appointed in this limited power of attorney, and I acknowledge that the taxpayer's duty to file timely tax returns is in no way diminished.

I understand that I am authorizing DRS to mail return information, including but not limited to notices of assessment and billing statements, and other correspondence, not to the taxpayer, but to the person(s) that I have appointed in this limited power of attorney. I acknowledge that the period within which the taxpayer is permitted to file any petition for reassessment begins to run once DRS mails the notice of assessment to the person(s) that I have appointed in this limited power of attorney.

I declare under the penalty of false statement that I have examined this document and, to the best of my knowledge and belief it is true, correct and complete. (The penalty for false statement is imprisonment not to exceed one year or a fine not to exceed two thousand dollars.)

Print your name

Print your title

Signature

Date

STATE OF CONNECTICUT DEPARTMENT OF REVENUE SERVICES Legal Division 25 Sigourney Street Hartford, CT 06106-5032

Name of taxpayer

Address of taxpaver

(Rev. 9/97)

REQUEST FOR ISSUANCE OF A RULING



LGL-006

Cor	nnecticut tax registration number, if any Federal employer identification number or social sec	curity number	
		YES	NO
1.	Does this request involve a prospective (as opposed to a consummated) transaction?		
2.	Does this request involve an issue that is the same or similar to one:		
	A. being considered by the Department in connection with an audit examination of this taxpayer?		
	B. being appealed to the Appellate Division of the Department by this taxpayer?		
	C. being litigated in the Connecticut courts by this taxpayer?		
	D. being considered by the Department in connection with a claim for refund made by this taxpayer?		
3.	Is this taxpayer undergoing an audit examination by the Department with respect to any issue or tax?		
4.	Has this taxpayer been notified concerning a pending audit examination by the Department with respect to an issue or tax?	y 🗖	
5.	Does this request involve an issue that is clearly and adequately addressed by a statute, regulation or decision of the Connecticut or federal courts or by a declaratory ruling, ruling, Special Notice, Policy Statement or tax return instruction that has been issued by the Department?	on 🗖	
6.	Has the taxpayer previously been issued a ruling on the same or a similar issue by the Department? (If "yes", attach a copy of the ruling)		
7.	Has a representative been authorized to request the issuance of a ruling on behalf of this taxpayer? (If "yes" enter the name and address of the representative. The representative must be an individual or individuals and may not sign declaration below.)		
8.	Enter name and address to which the original of the ruling and other correspondence is to be mailed.		

DECLARATION

Only an individual having personal knowledge of the facts may sign the declaration below. An authorized representative may not sign the declaration. If this taxpayer is a corporation, partnership or trust or estate, the individual signing the declaration on behalf of the taypayer must be a corporate officer, general partner or fiduciary, as the case may be.

Under the penalty of false statement, I declare that I have personal knowledge of the facts involved in this request and that I have examined this request, including accompanying documents, and, to the best of my knowledge and belief, the facts presented in support of this request are true, correct and complete.

Signature

Date

Print or Type Name

Print or Type Title

The procedures that a taxpayer or authorized representative must comply with in requesting the issuance of a ruling and the procedures that the Department follows in issuing a ruling are described in PS 91(6.2). To obtain a copy call 860-297-5962 or 1-800-382-9463 (in-state). Telecommunications Device for the Deaf (TDD/TT) users only call 860-297-4911.

FORM CT-8822

(

(Rev. 12/01)		Change of Address						
	Please type or print.	See	instructions on reverse.	Do not atta	ach this form to your return.			
Part I			e Individual Income Tax a	and Gift Tax A	Address Information			
	L boxes this change a							
			rns (Forms CT-1040, CT-10 4					
	•	•	n and you are now establishin neck here	•				
	nnecticut gift tax return	•	/09)					
3a. Your First	t Name, Middle Initial, and L	Last Name			3b. Your Social Security Numbe	, r		
4a. Spouse's	a. Spouse's First Name, Middle Initial, and Last Name 4b. Spouse's Social Security Num							
5. Prior Nam	ne(s). (See instructions)				L			
6a. Your Old Address (No., Street, City or Town, State, and ZIP Code). If a PO Box or foreign address, see instructions.					Apt. No.			
6b. Spouse's (Old Address, if different from	n Line 6a (No., S	Street, City or Town, State, and ZIP Co	ide). If a PO Box of	r foreign address, see instructions.	Apt. No.		
7. New Address (No., Street, City or Town, State, and ZIP Code). If a PO Box or foreign address, see instructions.						Apt. No.		
	Date of Address Change:	9. Reason for	r Address Change:					
Part II	Complete This Part	to Change Bu	usiness Mailing Address or E	Jusiness Loca	tion, Including Trusts and E	states		
10. □C 11. □E	L boxes this change a Other income tax return Business returns Business location		CT-1041, CT-1065, CT-1120	SI, etc.)				
13a. Business	Name		13b. CT Tax Registration Number	r 13c. Fedr	deral Employer ID Number			
14. Old Maili	ing Address (No., Street, City	y or Town, State,	and ZIP Code). If a PO Box or forei	ign address, see ir	nstructions. Roo	om or Suite No.		
15. Old Busir	ness Location (No., Street, Ci	ity or Town, State	e, and ZIP Code). If a foreign address	s, see instructions.	Roo	om or Suite No.		
16. New Mai	iling Address (No., Street, Cit	ty or Town, State,	, and ZIP Code). If a PO Box or forei	ign address, see in	Istructions. Roo	om or Suite No.		
17. New Bus	siness Location (No., Street,	City or Town, Stat	ate, and ZIP Code). If a foreign addres	ss, see instructions	3. Roo	om or Suite No.		

18. Effective Date of Address Change:

Part III Signature Your Signature Spouse's Signature (if joint return) Date Date Please Sign (If Part II completed) Signature of Owner, Officer, or Representative Date Title Here Daytime Telephone Number (Optional) (

19. Reason for Address Change:

FORM CT-8822 Instructions

Purpose

Use **Form CT-8822** to notify the Connecticut Department of Revenue Services (DRS) that you changed your home or business mailing address, or the physical location of your business.

If this change affects the mailing address of your children who filed Connecticut income tax returns, complete and file a separate **Form CT-8822** for each child.

If you received a Connecticut tax return with an incorrect address on the preprinted mailing label, and a return has not yet been filed, note the new address on the return. There is no need to file this form. If a return is not due at this time or a return with the corrected address information was not filed, use this form to notify DRS of the new address.

NOTE: If the change of address occurred after the return was filed and a refund is expected, also notify the post office serving the old address. This will help forward the refund to the proper address.

Prior Name(s)

If you or your spouse changed your name due to marriage, divorce, etc., complete Line 5.

PO Box

If the post office does not deliver mail to your street address, show the PO box number instead of the street address.

Apartment Number or Suite

Be sure to include any apartment, room, or suite number in the space provided.

Foreign Address

If the address is outside the United States or its possessions or territories, enter the information in the following order: Number, Street, City, Province or State, Postal Code, and Country. **Do not** abbreviate the country name.

Signature

If you are completing Part I, you must sign this form and in the case of a joint return, both you and your spouse must sign this form. In the case of gift tax, the donor must sign this form.

Part II requires the owner, an officer, or a representative of the business entity to sign this form. An officer is the president, vice president, treasurer, chief accounting officer, etc. A representative is a person who has a valid Power of Attorney to handle tax matters. If you are a representative signing for the taxpayer, attach a copy of your Power of Attorney to **Form CT-8822**. In the case of trusts and estates, the fiduciary or an officer representing the fiduciary must sign this form.

Where to File

Mail to: Department of Revenue Services State of Connecticut Registration Unit PO Box 2937 Hartford CT 06104-2937

Connecticut Fast-File Program

Did you know that businesses may be able to *Fast-File* their sales and use tax, business use tax, room occupancy tax, or income tax withholding returns?



DRS Fast-File is a fast, easy, secure, and paperless way to file and

pay certain business taxes electronically over the Internet or by touch-tone telephone. For information about the Connecticut *Fast-File* Program, visit the DRS Web site at: *www.drs.state.ct.us*, or call 1-800-382-9463 (toll-free from within Connecticut) or 860-297-5962 (from anywhere). If you are already registered for sales and use tax, business use tax, income tax withholding, or room occupancy tax, you can make a change to your business name, trade name, mailing address, or physical location using *Fast-File* on the internet. Log on to the DRS Web site and click on the *Fast-File Program* button.